Verification of Maxwell-Boltzmann distribution with Big-Bang Nucleosynthesis theory

S.Q. $Hou^{1,2,3}$, J.J. $He^{1,*}$ and other collaborators⁶

¹Key Laboratory of High Precision Nuclear Spectroscopy and Center for Nuclear Matter Science,

Institute of Modern Physics, Chinese Academy of Sciences, Lanzhou 730000, China

²University of Chinese Academy of Sciences, Beijing 100049, China

³China Institute of Atomic Energy, Beijing 102413, China and

 $^{6}International\ collaboration$

(Dated: December 5, 2021)

The current Big-Bang Nucleosynthesis (BBN) model has been constructed based on a nuclear reaction network operating with thermal reactivities of Maxwell-Boltzmann (MB) distribution plasma. However, does the classical MB distribution still hold for the extremely high-temperature (in order of 10^9 K) plasma involved in the Big-Bang environment? In this work, we have investigated the impact of non-extensive Tsallis statistics (in *q*-Guassian distribution) on the thermonuclear reaction rates. We show for the first time that the reverse rates are extremely sensitive to the non-extensive *q* parameter. Such sensitivity does not allow a large deviation of non-extensive distribution from the usual MB distribution. With a newly developed BBN code, the impact of primordial light-element abundances on *q* values has been studied by utilizing the most recent BBN cosmological parameters and the available nuclear cross-section data. For the first time, we have accurately verified the microscopic MB distribution with the macroscopic BBN theory and observation. By comparing the recent observed primordial abundances with our predictions, only a tiny deviation of $\pm 6 \times 10^{-4}$ at most can be allowed for the MB distribution. However, validity of the classical statistics needs to be studied further for the self-gravitating stars and binaries of high-density environment, with the extreme sensitivity of reverse rate on *q* found here.

PACS numbers: 26.35.+c, 05.20.-y, 02.50.-r, 52.25.Kn

The Big-Bang theory is one of the pillars in the cosmological models, and the Big-Bang nucleosynthesi (BBN) model can test the fundamental physics as one of the most powerful tools. Currently, the huge number of data coming from the astronomical observations and nuclear physics terrestrial experiments represent that we have entered an era called precision cosmology. The key parameter, baryon-to-photon ratio η , in the standard BBN model has been accurately constrained based on the observed anisotropy of the Cosmic Microwave Background (CMB) radiation from the Wilkinson Microwave Anisotropy Probe (WMAP) satellite. The latest WMAP 9-years data [1] suggest $\Omega_B h^2 = 0.02264 \pm 0.0005$, indicating an accurate value of $\eta = (6.203 \pm 0.137) \times 10^{-10}$. The primordial abundances of the relic nuclei depend also on the early-Universe expansion rate [2]. Any lepton asymmetry among neutral lepton (the neutrinos) can increase the neutrino energy densities and the expansion rate. In the standard model of particle physics, the number of light neutrino families, $N_{\nu}=2.9840\pm0.0082$, was determined by the recent CERN LEP experiments [3]. Therefore, $N_{\nu} = 3$ has been adopted in the current standard cosmology. In addition, the observational data of BBN relics have also been updated in recent years [4–7].

In BBN model, the major nuclear-physics inputs are the thermonuclear rates (or cross sections) of those reactions involving in the Big-Bang epoch. In the past decades, great efforts have been undertaken to determine these data with high accuracy. The pioneering compilation of Fowler et al. in 1967 [8] led to the subsequent compilations [9–13] and a comprehensive compilation from the NACRE Collaboration [14]. Later, the astrophysical S-factors and rate parameters for those reactions of particular importance in BBN were compiled by Descouvemont et al. [15] and Serpico et al. [16]. Most recently, a newer reaction rate compilation similar to NACRE, called NACRE II, has been updated [17].

BBN begins in earnest when the universe is 3-minutes old and ends less than half an hour later when the nuclear reactions are quenched by the low temperature and density conditions in the expanding universe. Only those lightest nuclides (D, ³He, ⁴He, and ⁷Li) were synthesized in the amounts of astrophysical interest. These relics provide us an unique window on the early universe. By comparing the predicted primordial abundances with those inferred from the observational data, one can verify our standard models of cosmology and particles physics and, perhaps, discover clues to modifications or extensions beyond them. Currently, the η -based BBN simulations give acceptable agreement between theoretical and observed abundances of D and ⁴He, but it is still difficult to reconcile the predicted ⁷Li abundance with the observation. The BBN model overestimates the primordial ⁷Li abundance by about a factor of three [5, 18]. Such discrepancy has promoted a wealth of experimental inquiries, and the accuracy of nuclear data used in the BBN reaction network has been greatly improved in recent years [19]. The conclusion is no clear nuclear physics resources capable of resolving the ⁷Li *puzzle* within the standard BBN model.

In the current BBN network, thermonuclear reaction

^{*}Electronic address: jianjunhe@impcas.ac.cn

rates depend on the weighted thermal averages of the cross sections. The ion velocity distribution in the rate calculation is always assumed to be the classical Maxwell-Boltzmann (MB) distribution [20, 21]. This distribution was first derived by James Clerk Maxwell [22] in 1860, and later Ludwig Boltzmann [23] carried out significant investigations into the physical origins of this distribution in 1910. It is well-known that MB distribution was derived for describing the thermodynamic equilibrium properties of the ideal gas (with mass density about order of 10^{-3} g/cm³), where the particles move freely without interacting with one another, except for very brief collisions in which they exchange energy and momentum with each other or with their thermal environment. This classical distribution was ultimately verified with a highresolution experiment by Miller and Kusch [24] at temperatures around 900 K in 1955. However, in real gases, there are various effects (e.g., van der Waals interactions, relativistic speed limits, etc.) that make their speed distribution sometimes very different from the Maxwell-Boltzmann form. Therefore, does the MB distribution still hold for the extremely high-temperature (in order of 10^9 K) plasma involved in the Big-Bang?

The particle distribution in the space plasma is not purely Maxwellian, and Voronchev et al. [25] supported the distribution of a fat tail. In addition, the collisions between the energetic reaction products and thermal particles in the plasma, governed mainly by the nuclear force, can transfer for a single event a large amount of energy and produce fast knock-on particles. Such collisions can enhance the high-energy tail of the respective distributions, and such feature indeed exists in the hot plasma as demonstrated by Nakamura et al. [26]. Clayton et al. [27] once attempted to use the ion distribution in the solar with a depleted Maxwellian tail to solve the famous solar neutrino problem, although which was later solved by the neutrino oscillations. Later, Degl'Innocenti et al. [28] derived strong constraints on such deviations by using the detailed helioseismic information of the solar structure, and found the small deviation lying between $-0.5\% \sim 0.2\%$. Recently, Bertulani et al. [29] has shown that only small deviation $(-12\% \sim 5\%)$ from the Maxwellian distribution is allowed for the BBN based on the Tsallis statistics introduced below.

C. Tsallis introduced the concept of generalized nonextensive entropy and set up a new framework of statistics, called non-extensive statistics or Tsallis statistics [30-32]. It includes the Boltzmann-Gibbs (BG) statistics as a special limit of a more general theory. Nowadays, Tsallis statistics has been applied in a quite wide area, including physics, astronomy, biology, economics, etc. Especially, it has made the great success in the following aspects: (i)the negative nature of heat capacity of thermaodynamically isolated self-gravitating systems depends on the non-extensive parameter q [33]; (ii)the velocity distribution of space plasmas can be well described by the non-Maxwellian distribution [34, 35]; (iii)the cosmic microwave background radiation of the universe can be fit better by non-extensive distribution than Gaussian distribution [32]; (iv)in particular, the non-extensive statistical effects are extremely relevant at the large baryon and energy densities as shown in the high-energy heavy-ion collisions [36].

The nuclear reaction events occurring in the astrophysical environments are usually assumed to be independent and non-correlated. The equilibrium properties of such a system are described by the equation-of-state of an ideal gas. In fact, the classical MB distribution holds when the range of microscopic interactions and memory are short. However, the stellar systems are generally subject to spatial long-range interactions, making thermodynamics of many-body gravitating systems showing some peculiar features, such as negative specific heat and the absence of global entropy maxima, which are greatly different from the usual thermodynamic systems. It has been thought that the BG statistics may be inappropriate to describe such systems. In order to deal with such a problem, Tsallis proposed the generalization of the BG entropy, and introduced a parameter q, quantifying the degree of non-extensivity of the system (commonly referred to as the entropic index). q>1 leads to an entropy decreases, providing a state of higher order, whereas for q < 1 the entropy increases, and the system evolves into disorder. Here, a q-Guassian ion-velocity distribution replaced the classical MB distribution in the frame work of Tsallis statistics.

In this Letter, we have investigated the impact of Tsallis q-Guassian distribution on the primordial BBN lightelements abundances. A series of new reaction (forward and reverse) rates for those important reactions of BBN interest have been calculated numerically by using q-Guassian and usual MB distributions without any approximations. We have implemented the reverse rate calculations with the q-Guassian distribution, and found for the first time that the reverse rates are extremely sensitive to the parameter q. Such feature does not allow the Tsallis distribution to deviate very much from the classical MB distribution. By comparing the predicted BBN abundances with the recent astronomical observational data, we are aiming to verify the classical Maxwell-Boltzmann distribution, inaccessible to terrestrial experiment, by the BBN theory.

In Tsallis statistics, the q-Guassian three-dimensional velocity distribution is given by the formula [34, 37]

$$f_q(\mathbf{v}) = B_q \left(\frac{m}{2\pi kT}\right)^{3/2} \left[1 - (q-1)\frac{m\mathbf{v}^2}{2kT}\right]^{\frac{1}{q-1}}$$
(1)

where k is the Boltzmann constant. Here, B_q denotes the q-dependent normalization constant given by

$$B_q = (q-1)^{1/2} \times \frac{3q-1}{2} \times \frac{q+1}{2} \times \frac{\Gamma(\frac{1}{2} + \frac{1}{q-1})}{\Gamma(\frac{1}{q-1})} \quad (2)$$

for q > 1, and

$$B_q = (1-q)^{3/2} \times \frac{\Gamma(\frac{1}{1-q})}{\Gamma(\frac{1}{1-q} - \frac{3}{2})}$$
(3)

for $q \leq 1$. Note that there exists a thermal cutoff on the maximum velocity allowed for a particle in the q>1 case, i.e., $v_{\max} = \sqrt{2kT/m(q-1)}$. In the limit of $q \to 1$, f_q reduces to the standard MB distribution

$$f(\mathbf{v}) = \left(\frac{m}{2\pi kT}\right)^{3/2} \exp\left(-\frac{m\mathbf{v}^2}{2kT}\right). \tag{4}$$

Utilizing $E = \frac{1}{2}mv^2$, we can convert the non-extensive velocity distribution function $f_q(v)$ into energy distribution function $f_q(E)$,

$$f_q(E) = 2B_q \left[\frac{E}{\pi (kT)^3}\right]^{1/2} \left[1 - (q-1)\frac{E}{kT}\right]^{\frac{1}{q-1}} \xrightarrow{q \to 1} 2 \left[\frac{E}{\pi (kT)^3}\right]^{1/2} \exp\left(-\frac{E}{kT}\right).$$

It is well-known that thermonuclear rate for a typical $1+2 \rightarrow 3+4$ reaction can be calculated by folding the cross section $\sigma(E)$ with a MB distribution [21]

$$\langle \sigma v \rangle_{12} = \sqrt{\frac{8}{\pi \mu_{12} (kT)^3}} \int_0^\infty \sigma(E)_{12} E \exp\left(-\frac{E}{kT}\right) dE,$$
(6)

with μ_{12} the reduced mass of particles 1 and 2, and $\sigma(E)_{12}$ the corresponding cross section. With the nonextensive distribution, the reaction rate becomes

$$\langle \sigma v \rangle_{12} = B_q \sqrt{\frac{8}{\pi \mu_{12}}} \times \frac{1}{(kT)^3} \int_0^{E_{\text{max}}} \sigma_{12}(E) E \left[1 - (q-1)\frac{E}{kT} \right]^{\frac{1}{q-1}} dE.$$
 (7)

with $E_{\max} = \frac{kT}{q-1}$ for q > 1, and $+\infty$ for 0 < q < 1. Here, we exclude the situation of q < 0 according to the maximumentropy principle [30, 32].

In MB distribution frame, the ratio between reverse rate and forward one is found to be $\langle \sigma v \rangle_{34} / \langle \sigma v \rangle_{12} = c \times \exp(-\frac{Q}{kT})$, with a constant factor defined as c = $\frac{(2J_1+1)(2J_2+1)(1+\delta_{34})}{(2J_3+1)(2J_4+1)(1+\delta_{12})} \left(\frac{\mu_{12}}{\mu_{34}}\right)^{3/2}$. In fact, the Tsallis distribution (rather than the MB distribution) should be coherently applied to the reverse rate calculation. Here, we have calculated the reverse rate numerically with the Tsallis distribution by the following equation:

$$\langle \sigma v \rangle_{34} = c \times B_q \sqrt{\frac{8}{\pi \mu_{12}}} \times \frac{1}{(kT)^3} \int_0^{E_{\text{max}} - Q} \sigma_{12}(E) E \left[1 - (q-1)\frac{E+Q}{kT} \right]^{\frac{1}{q-1}} dE.$$
(8)

We show below the impact of q values on the forward and reserve rates of two types of reactions. Here, ²H(d,p)³H is taken as an example of the charged-particleinduced reaction, and ³He(n,p)³H as that of the neutroninduced reaction. Both are among the most important reactions involved in the BBN. The ratios (*R*) between reaction rates operated with the Tsallis-distribution and MB-distribution are calculated for these two reactions. Figs. 1 and 2 show the results of forward and reverse rates as functions of temperature and q value, i.e., in unit of the usual MB rates. Here, the cross section data for these two reaction are compiled in Refs. [14, 15]. In region of $0.1 \le T_9 \le 1.0$ and $0.91 \le q \le 1.1$, the forward rates calculated with the Tsallis-distribution deviate from the MB rates by about factors of 2 and 2% (at maximum) for the ²H(d,p)³H and ³He(n,p)³H reactions, respectively. It means that the changes in the forward rates are "moderate" within a small deviation of $\pm 10\%$. However, the reverse rates of both types of reaction are extremely sensitive to q value. For $0.91 \le q \le 1$ (i.e., q < 1), the corresponding reverse rates (with Tsallis-distribution) deviate tremendously from those MB rates by about 200 and 30

(5)

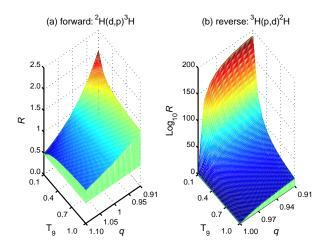


FIG. 1: Ratio between the Taslli and MB distributions for the ${}^{2}\text{H}(d,p){}^{3}\text{H}$ reaction as functions of temperature T_{9} and q values, (a) for forward reaction (in linear scale), and (b) for reverse reaction (in logarithm scale).

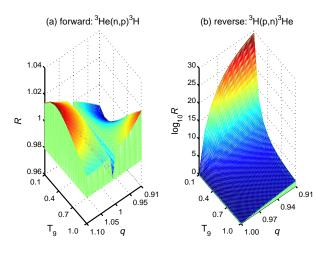


FIG. 2: Results for the ${}^{3}\text{He}(n,p){}^{3}\text{H}$ reaction, see caption of Fig. 1.

orders of magnitude for ${}^{2}H(d,p){}^{3}H$ and ${}^{3}He(n,p){}^{3}H$ reactions, respectively. For instance, even with a very small deviation (q=0.999), the reverse rates of ${}^{2}H(d,p){}^{3}H$ deviates from the MB ones by about factors of 4×10^{10} at 0.2 GK, and 3.3 at 1.0 GK. Here, the reverse rates with q>1are not shown because they are negligible in comparison with the MB rates. Fig. 3 shows schematically the q sensitivity to reverse rate of the ${}^{2}H(d,p){}^{3}H$ reaction. The probability distribution shown is defined as $P_q(E) = [1 - 1]$ $(q-1)\frac{E+Q}{kT}$ ^{$\frac{1}{q-1}$}, which contains in the integral of Eq. 8. The sensitivity of $P_q(E)$ (i.e., the tail of distribution) on q results in the huge deviations for the reverse rates comparing to those MB rates. The extreme sensitivity of reverse rate on parameter q has an very important impact: for q < 1, the reverse rates are greatly increased comparing to the forward ones, meaning that the nucleus can

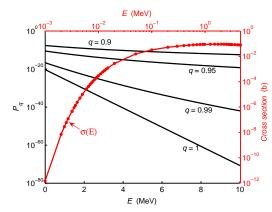


FIG. 3: Illustration of q sensitivity to reverse rate of the ${}^{2}\mathrm{H}(\mathrm{d},\mathrm{p}){}^{3}\mathrm{H}$ reaction.

be destructed very effectively and BBN cannot go further; while for q>1, the reverse rates become negligible comparing to the forward ones, an opposite effect to q<1.

Recently, a new BBN code [38] has been developed on the base of refs. [9, 10]. As we know that there are totally 11 reactions [13] are of primary importance in the primordial light-element production. Therefore, the present reaction network only involves those nuclides of $A \leq 9$ (see Table I), quite different from the previous big one [51]. In addition, the sub-leading reactions indicated in ref. [16] are also included. Thus, our network is sufficient to study the primordial abundances of D, ³He, ⁴He and ⁷Li. In order to save the computational cost, we have only performed the non-extensive operation for those important reactions (with a bold face in Table I), and the available compiled MB rates are adopted for the remaining reactions. In addition, the updated neutron lifetime of $\tau_n = 887.7 \text{ s} [39]$ is utilized in our model calculation. Our predicted primordial BBN abundances with the usual MB distribution (i.e. q=1) are listed in Table II. The predictions by Bertulani et al. [29] (with MB distribution) and Coc. et al. [51], as well as the recent observational data are listed for comparison. Our results are well consistent with those previous predictions, and also agree well with the observations, except for the ⁷Li abundance. This consistency ensures the correctness of the present BBN calculations.

The chi-square (χ^2) fit has been performed to search for an appropriate q value with which one can well reproduce the observed primordial abundances. Here, the abundances data observed for the D/H, ³He/H and ⁴He nuclides listed in Table II are adopted, while the ⁷Li data are excluded since the current BBN model yet solves the lithium *puzzle*. The χ^2 is defined by the minimization of

$$\chi^2 = \sum_i \left[\frac{Y_i(q) - Y_i(obs)}{\sigma_i} \right]^2, \tag{9}$$

where $Y_i(q)$ is the abundance (of nuclide *i*) predicted with a non-extensive parameter *q*, and $Y_i(obs)$ is the observed ones with σ_i the observational error. χ^2 is plotted in

TABLE I: Nuclear reactions involved in the present BBN network. The non-extensive Tsallis distribution is implemented for 17 reactions shown in the bold face (11 of primary importance in italic and 6 of secondary importance). The references for the reaction data adopted are also listed.

Reaction	Ref.	Reaction	Ref.
(1) $n \rightarrow p$	[39]	(18) ${}^{2}{\rm H}(\alpha,\gamma){}^{6}{\rm Li}$	[14, 17]
(2) $^{3}\mathrm{H} \rightarrow ^{3}\mathrm{He}$	[40]	(19) ${}^{3}\boldsymbol{H}(\alpha,\gamma)^{7}\boldsymbol{L}\boldsymbol{i}$	[15]
(3) $^{8}\text{Li}{\rightarrow}2^{4}\text{He}$	[41]	(20) ${}^{3}He(\alpha,\gamma)^{7}Be$	[15]
(4) $^{6}\text{He}\rightarrow^{6}\text{Li}$	[42]	(21) ${}^{2}H(d,n){}^{3}He$	[15]
(5) ${}^{1}H(n,\gamma)^{2}H$	[43]	(22) ${}^{2}H(d,p){}^{3}H$	[15]
(6) ${}^{3}\text{He}(n,\gamma){}^{4}\text{He}$	[10]	(23) ${}^{3}H(d,n){}^{4}He$	[15]
(7) ${}^{6}\text{Li}(n,\gamma){}^{7}\text{Li}$	[44]	$(24)^{3}He(d,p)^{4}He$	[15]
(8) ${}^{3}He(n,p){}^{3}H$	[15]	(25) ³ He(³ He,2p) ⁴ He	[12]
(9) ${}^{7}Be(n,p){}^{7}Li$	[15]	(26) 7 Li(d,n) 2^{4} He	[12]
(10) $^{2}H(n,\gamma)^{3}H$	[10]	(27) 7 Be(d,p)2 4 He	[12, 47]
(11) ${}^{6}\text{Li}(n,\alpha){}^{3}\text{H}$	[12]	(28) ${}^{7}{\rm Li}({\rm n},\gamma)^{8}{\rm Li}$	[10]
(12) 7 Be(n, α) 4 He	[45]	(29) ${}^{9}\text{Be}(p,\alpha){}^{6}\text{Li}$	[12]
(13) ${}^{2}H(p,\gamma){}^{3}He$	[15]	(30) $2^4 \text{He}(n,\gamma)^9 \text{Be}$	[12]
(14) ${}^{3}\mathbf{H}(\mathbf{p},\gamma){}^{4}\mathbf{H}\mathbf{e}$	[46]	(31) ⁸ Li(p,n)2 ⁴ He	[10]
(15) ${}^{6}\text{Li}(p,\gamma){}^{7}\text{Be}$	[17]	(32) ⁹ Be(p,d)2 ⁴ He	[12]
(16) ${}^{6}Li(\mathbf{p},\alpha){}^{3}He$	[14, 17]	(33) ${}^{8}\text{Li}(n,\gamma){}^{9}\text{Li}$	[49]
(17) $^{7}Li(p,\alpha)^{4}He$	[15]	(34) ${}^{9}\text{Li}(p,\alpha)^{6}\text{He}$	[50]

TABLE II: The predicted abundances for the BBN primordial light elements with the usual MB distribution (i.e. q=1). The observational data are listed for comparison.

Abundance	Present	Ref. [29]	Ref. [51]	Observation
⁴ He	0.2485	0.249	0.2476	0.2464 ± 0.0097 [6]
$D/H(\times 10^{-5})$	2.54	2.62	2.59	2.53 ± 0.04 [7]
$^{3}\text{He/H}(\times 10^{-5})$	1.01	0.98	1.04	1.1 ± 0.2 [4]
$^{7}{\rm Li/H}(\times 10^{-10})$	5.34	4.39^{a}	5.24	1.58 ± 0.31 [5]

^aThis value deviates considerably with that in Ref. [51] and ours.

Fig. 4 as a function of parameter q varying from 0.94 to 1.06 (i.e., deviation of $\pm 6\%$). For the extreme case of q=0.5 and 2.0 used in the work of Bertulani et al., the BBN results are meaningless. The range of q selected here is owing to the sensitive of the reverse rate discussed above. The sensitive found here has a very interesting consequence: the Tsallis distribution cannot be allowed to deviate very much from the classical MB distribution for the Big-Bang plasma. It shows gracefully that the χ^2 function is minimized at unity (i.e., q=1). The D/H, ³He/H and ⁴He abundances fall into the observational regions (1σ error), at most with deviations of $(-0.06 \sim 0.01)\%$, $(-0.8 \sim 0.5)\%$ and $\pm 0.2\%$, respectively. With the strongest observational constraint on deuteron abundance, it can be concluded that the deviation from the MB distribution can be at most $\pm 0.06\%$ for the Big-Bang plasma. Comparing to the possible deviation $(-12\% \sim 5\%)$ estimated by Bertulani et al. [29], our constraint is much more stringent. Thus, we have accurately verified the classical MB distribution for the extreme environment of Big-Bang plasma, and a level of $\pm 6 \times 10^{-4}$ at most can be allowed for the deviation.

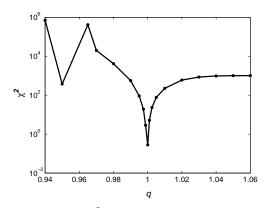


FIG. 4: Calculated χ^2 as a function of non-extensive parameter q by using the observed abundance data of D/H, ³He/H, and ⁴He.

The present results are different from those of Bertulani et al. in three aspects: (i) the forward rates are different. They operated the integral in a narrow energy region $(\pm 5\Delta E_0)$ which is not sufficient for a big q value (e.g., 0.5 and 2.0), while we have integrated the cross section up to the maximum energy experimentally achieved; (ii) the constraints on q are different, mainly because they did not operate the reverse rate calculations with the non-extensive distribution coherently; (iii) the evolving times (t_{peak}) for the D/H, ³He/H and ⁴He abundances reaching the maximum are considerably different. The presently calculated primordial abundances (with q=1) with respect to the evolving time agree very well with those of Coc et al. [51]. However, for example, the t_{peak} for D/H calculated by Bertulani et al. is earlier about 80 s comparing with that of Coc et al. and ours. There might be some problems in the previous work of Bertulani et al. The detailed comparison and explanation will be published elsewhere [52].

In fact, massive objects usually occur Gravothermal catastrophe, i.e. thermodynamic instability due to negative specific heat [53], forming a core-halo structure, well known from the observations. Such a stellar plasma system with a velocity space structure generally characterized by the different densities and temperatures of core and halo populations, approaching a superposition of two equilibrium distributions [34]. A typical feature is that the leptokurtic and long-tailed probability distribution functions subject to a non-Gaussian core and a pronounced suprathermal halo. Here, the core corresponds to the q>1 case, and halo to the q<1 case. However, the results from the 2dF Galaxy Redshift survey [54] and recent CMB temperature from the WMAP-7 years data [55], which show the matter distribution in the universe is uniform and isotropic, rule out the probability of core-halo structure in the Big-Bang. Therefore, unlike self-gravitating stars the primordial plasma fits well the MB distribution, notwithstanding both of them are belonging to the self-gravitating systems. The reason is summarized as below: BBN occurs in a high entropy and

low density (baryon density about $10^{-5}-10^{-8}$ g/cm³ [10]) environment, where particles are energetic and interact very frequently. The driving power for the expansion is extremely strong relative to the gravitation in spite of knowing nothing about the origin of this power. Facing so rapid expansion, the gravitation can not induce particle cluster, and no violent change takes place in gravity field as occurs in stars. In BBN environment, the relax time is so short that the system is extremely easy to achieve thermal equilibrium, and the baryon distribution is also perfectly homogenous (no core) relative to that in stars. However, validity of the classical statistics still needs to be studied further for the self-gravitating stars (e.g., den-

- [1] G. Hinshaw et al., Astrophys. J. Suppl. 208, 19 (2013).
- [2] G. Steigman, Ann. Rev. Nucl. Part. Sci. 57, 463 (2007).
- [3] LEP Collaboration, Phys. Rep. 427, 257 (2006).
- [4] T.M. Bania, R.T. Rood and D.S. Balser, Nature 415, 54 (2002).
- [5] L. Sbordone *et al.*, Astron. Astrophys. **522**, A26 (2010).
- [6] E. Aver *et al.*, J. Cosmol. Astropart. Phys. **11**, 017 (2013).
- [7] R.J. Cooke *et al.*, Astrophys. J. **781**, 31 (2014).
- [8] W.A. Fowler, G.R. Caughlan and B.A. Zimmerman, Ann. Rev. Astron. Astrophys. 5, 525 (1967).
- [9] R.V. Wagoner, W.A. Fowler and F. Hoyle, Astrophys. J. 148, 3 (1967).
- [10] R.V. Wagoner, Astrophys. J. Suppl. 18, 247 (1969).
- [11] W.A. Fowler, G.R. Caughlan and B.A. Zimmerman, Ann. Rev. Astron. Astrophys. 13, 69 (1975).
- [12] G.R. Caughlan and W.A. Fowler, At. Data Nucl. Data Tables 40, 283 (1988).
- [13] M.S. Smith, L.H. Kawano and R.A. Malaney , Astrophys. J. Suppl. 85, 219 (1993).
- [14] C. Angulo *et al.*, Nucl. Phys. A **656**, 3 (1999).
- [15] P. Descouvemont *et al.*, At. Data Nucl. Data Tables 88, 203 (2004).
- [16] P.D. Serpico *et al.*, J. Cosmol. Astropart. Phys. **12**, 010 (2004).
- [17] Y. Xu et al., Nucl. Phys. A 918, 61 (2013).
- [18] M. Asplund et al., Astrophys. J. 644, 229 (2006).
- [19] R.H. Cyburt *et al.*, J. Cosmol. Astropart. Phys. **11**, 012 (2008).
- [20] F. Mandl, Statistical Physics (2nd Edition), Manchester Physics, John Wiley & Sons, (2008).
- [21] C.E. Rolfs and W.S. Rodney, Cauldrons in the Cosmos, University of Chicago Press, (1988).
- [22] J.C. Maxwell, Collected Works, Cambridge Univ. Press, (1860).
- [23] L. Boltzmann, Vorlesungen über die Gas Theorie, Johann Barth, Leipzig, (1910).
- [24] R.C. Miller and P. Kusch, Phys. Rev. 99, 1314 (1955).
- [25] V.T. Voronchev *et al.*, J. Cosmol. Astropart. Phys. 05, 010 (2008).
- [26] M. Nakamura *et al.*, Phys. Lett. A **359**, 663 (2006).
- [27] D.D. Clayton et al., Astrophys. J. 199, 494 (1975).

sity about 150 g/cm³ [56] in the core of our Sun), as well as those close binary systems (with high density about 10^{3} – 10^{8} g/cm³ [57]), e.g., nova, x-ray bursts and Type I supernova.

Acknowledgments

This work was financially supported by the Major State Basic Research Development Program of China (2013CB834406) and the National Natural Science Foundation of China (Nos. 11135005, 11321064).

- [28] S. Degl'Innocenti et al., Phys. Lett. B 441, 291 (1998).
- [29] C.A. Bertulani et al., Astrophys. J. 767, 67 (2013).
- [30] C. Tsallis, J. Stat. Phys. **52**, 479 (1988).
- [31] M. Gell-Mann and C. Tsallis, Nonextensive Entropy-Interdisciplinary Applications, Oxford Univ. Press, (2004).
- [32] C. Tsallis, Introduction to Nonextensive Statistical Mechanics, Springer Verlag, (2009).
- [33] R. Silva and J.S. Alcaniz, Phys. Lett. A **313**, 393 (2003).
- [34] M.P. Leubner, Astrophys. J. **604**, 469 (2004).
- [35] A. Lavagno *et al.*, Astrophys. Lett. Comm. **35**, 449 (1998).
- [36] W.M. Alberico and A. Lavagno, Eur. Phys. J. A 40, 313 (2009).
- [37] R. Silva Jr. *et al.*, Phys. Lett. A **249**, 401 (1998).
- [38] S.Q. Hou et al., Chin. Phys. Lett. 27, 082601 (2010).
- [39] A.T. Yue et al., Phys. Rev. Lett. 111, 222501 (2013).
- [40] L.L. Lucas and M.P. Unterweger, J. Res. Natl. Inst. Stand. Tech. 105, 541 (2000).
- [41] D.R. Tilley *et al.*, Nucl. Phys. A **745**, 155 (2004).
- [42] D.R. Tilley *et al.*, Nucl. Phys. A **708**, 3 (2002).
- [43] K.Y. Hara et al., Phys. Rev. D 68, 072001 (2003).
- [44] R.A. Malaney and W.A. Fowler, Astrophys. J. 345, L5 (1989).
- [45] C.H. King et al., Phys. Rev. D 16, 1712 (1977).
- [46] S.B. Dubovichenko, Rus. Phys. J. **52**, 294 (2009).
- [47] P.D. Parker, Astrophys. J. 175, 261 (1972).
- [48] C. Angulo et al., Astrophys. J. 630, L105 (2005).
- [49] Z.H. Li et al., Phys. Rev. C 71, 052801(R) (2005).
- [50] T. Thomas et al., Astrophys. J. 406, 509 (1993).
- [51] A. Coc *et al.*, Astrophys. J. **744**, 158 (2012).
- [52] S.Q. Hou *et al.*, under preparation.
- [53] D. Lynden-Bell and R. Wood, Mon. Not. R. Astron. Soc. 138, 495 (1968).
- [54] K.K.S. Wu, O. Lahav and M.J. Rees, Nature **397**, 225 (1999).
- [55] E. Komatsu et al., Astrophys. J. Suppl. 192, 18 (2011).
- [56] E.G. Adelberger et al., Rev. Mod. Phys. 70, 1265 (1998).
- [57] A.E. Champagne and M. Wiescher, Annu. Rev. Nucl. Part. Sci. 42, 39 (1992).