Transverse polarization of Λ hyperons from quasireal photoproduction on nuclei

```
A. Airapetian, <sup>13, 16</sup> N. Akopov, <sup>27</sup> Z. Akopov, <sup>6</sup> E.C. Aschenauer, <sup>7</sup> W. Augustyniak, <sup>26</sup> R. Avakian, <sup>27</sup> A. Avetissian, <sup>27</sup>
                 E. Avetisyan, <sup>6</sup> S. Belostotski, <sup>19</sup> N. Bianchi, <sup>11</sup> H.P. Blok, <sup>18,25</sup> A. Borissov, <sup>6</sup> J. Bowles, <sup>14</sup> I. Brodski, <sup>13</sup>
           V. Bryzgalov,<sup>20</sup> J. Burns,<sup>14</sup> M. Capiluppi,<sup>10</sup> G.P. Capitani,<sup>11</sup> E. Cisbani,<sup>22</sup> G. Ciullo,<sup>10</sup> M. Contalbrigo,<sup>10</sup>
                  P.F. Dalpiaz, <sup>10</sup> W. Deconinck, <sup>6</sup> R. De Leo, <sup>2</sup> L. De Nardo, <sup>12,6</sup> E. De Sanctis, <sup>11</sup> M. Diefenthaler, <sup>15,9</sup>
                P. Di Nezza, <sup>11</sup> M. Düren, <sup>13</sup> M. Ehrenfried, <sup>13</sup> G. Elbakian, <sup>27</sup> F. Ellinghaus, <sup>5</sup> R. Fabbri, <sup>7</sup> A. Fantoni, <sup>11</sup>
     L. Felawka, <sup>23</sup> S. Frullani, <sup>22</sup> D. Gabbert, <sup>12,7</sup> G. Gapienko, <sup>20</sup> V. Gapienko, <sup>20</sup> F. Garibaldi, <sup>22</sup> G. Gavrilov, <sup>19,6,23</sup>
       V. Gharibyan, <sup>27</sup> F. Giordano, <sup>6,10</sup> S. Gliske, <sup>16</sup> M. Golembiovskaya, <sup>7</sup> C. Hadjidakis, <sup>11</sup> M. Hartig, <sup>6</sup> D. Hasch, <sup>11</sup>
          A. Hillenbrand,<sup>7</sup> M. Hoek,<sup>14</sup> Y. Holler,<sup>6</sup> I. Hristova,<sup>7</sup> Y. Imazu,<sup>24</sup> A. Ivanilov,<sup>20</sup> H.E. Jackson,<sup>1</sup> H.S. Jo,<sup>12</sup>
   S. Joosten, <sup>15</sup> R. Kaiser, <sup>14</sup> G. Karyan, <sup>27</sup> T. Keri, <sup>14, 13</sup> E. Kinney, <sup>5</sup> A. Kisselev, <sup>19</sup> N. Kobayashi, <sup>24</sup> V. Korotkov, <sup>20</sup>
           V. Kozlov, <sup>17</sup> P. Kravchenko, <sup>19</sup> V.G. Krivokhijine, <sup>8</sup> L. Lagamba, <sup>2</sup> L. Lapikás, <sup>18</sup> I. Lehmann, <sup>14</sup> P. Lenisa, <sup>10</sup>
         A. López Ruiz, <sup>12</sup> W. Lorenzon, <sup>16</sup> X.-R. Lu, <sup>24</sup> B.-Q. Ma, <sup>3</sup> D. Mahon, <sup>14</sup> N.C.R. Makins, <sup>15</sup> S.I. Manaenkov, <sup>19</sup>
Y. Mao,<sup>3</sup> B. Marianski,<sup>26</sup> A. Martinez de la Ossa,<sup>5</sup> H. Marukyan,<sup>27</sup> C.A. Miller,<sup>23</sup> Y. Miyachi,<sup>24</sup> A. Movsisyan,<sup>10, 27</sup>
                 V. Muccifora, <sup>11</sup> M. Murray, <sup>14</sup> A. Mussgiller, <sup>6,9</sup> E. Nappi, <sup>2</sup> Y. Naryshkin, <sup>19</sup> A. Nass, <sup>9</sup> M. Negodaev, <sup>7</sup>
         W.-D. Nowak, L.L. Pappalardo, R. Perez-Benito, M. Raithel, P.E. Reimer, A.R. Reolon, C. Riedl,
     K. Rith, G. Rosner, A. Rostomyan, J. Rubin, D. Ryckbosch, Y. Salomatin, G. F. Sanftl, A. Schäfer, L. Rubin, G. Rosner, A. Schäfer, J. Rubin, D. Ryckbosch, L. Salomatin, G. F. Sanftl, A. Schäfer, L. Salomatin, G. Rosner, L. Salomatin, G. Salomatin, G. Rosner, L. Salomatin, G. Rosner, L. Salomatin, G. Salomatin, G. Rosner, L. Salomatin, G. Rosner, L. Salomatin, G. Salomatin, G. Rosner, G. Rosner, L. Salomatin, G. Rosner, L. Salomatin, G. Rosner, G. Rosne
    G. Schnell, 4,12 K.P. Schüler, 6 B. Seitz, 14 T.-A. Shibata, 24 V. Shutov, 8 M. Stancari, 10 M. Statera, 10 E. Steffens, 9
   J.J.M. Steijger, <sup>18</sup> J. Stewart, <sup>7</sup> F. Stinzing, <sup>9</sup> S. Taroian, <sup>27</sup> A. Terkulov, <sup>17</sup> R. Truty, <sup>15</sup> A. Trzcinski, <sup>26</sup> M. Tytgat, <sup>12</sup>
             A. Vandenbroucke, <sup>12</sup> Y. Van Haarlem, <sup>12</sup> C. Van Hulse, <sup>4,12</sup> D. Veretennikov, <sup>19</sup> V. Vikhrov, <sup>19</sup> I. Vilardi, <sup>2</sup>
     S. Wang, S. Yaschenko, 7,9 Z. Ye, W. Yu, 13 V. Zagrebelnyy, 13,6 D. Zeiler, B. Zihlmann, and P. Zupranski<sup>26</sup>
                                                                                                        (The HERMES Collaboration)
```

¹Physics Division, Argonne National Laboratory, Argonne, Illinois 60439-4843, USA ²Istituto Nazionale di Fisica Nucleare, Sezione di Bari, 70124 Bari, Italy ³School of Physics, Peking University, Beijing 100871, China ⁴Department of Theoretical Physics, University of the Basque Country UPV/EHU, 48080 Bilbao, Spain and IKERBASQUE, Basque Foundation for Science, 48013 Bilbao, Spain ⁵Nuclear Physics Laboratory, University of Colorado, Boulder, Colorado 80309-0390, USA DESY, 22603 Hamburg, Germany ⁷DESY, 15738 Zeuthen, Germany ⁸ Joint Institute for Nuclear Research, 141980 Dubna, Russia ⁹Physikalisches Institut, Universität Erlangen-Nürnberg, 91058 Erlangen, Germany ¹⁰Istituto Nazionale di Fisica Nucleare, Sezione di Ferrara and Dipartimento di Fisica e Scienze della Terra, Università di Ferrara, 44122 Ferrara, Italy ¹¹ Istituto Nazionale di Fisica Nucleare, Laboratori Nazionali di Frascati, 00044 Frascati, Italy ¹²Department of Physics and Astronomy, Ghent University, 9000 Gent, Belgium ¹³II. Physikalisches Institut, Justus-Liebig Universität Gießen, 35392 Gießen, Germany ¹⁴SUPA, School of Physics and Astronomy, University of Glasgow, Glasgow G12 8QQ, United Kingdom ¹⁵Department of Physics, University of Illinois, Urbana, Illinois 61801-3080, USA ¹⁶Randall Laboratory of Physics, University of Michigan, Ann Arbor, Michigan 48109-1040, USA
¹⁷Lebedev Physical Institute, 117924 Moscow, Russia ¹⁸National Institute for Subatomic Physics (Nikhef), 1009 DB Amsterdam, The Netherlands ¹⁹B.P. Konstantinov Petersburg Nuclear Physics Institute, Gatchina, 188300 Leningrad region, Russia ²⁰Institute for High Energy Physics, Protvino, 142281 Moscow region, Russia ²¹Institut für Theoretische Physik, Universität Regensburg, 93040 Regensburg, Germany ²²Istituto Nazionale di Fisica Nucleare, Sezione di Roma, Gruppo Collegato Sanità and Istituto Superiore di Sanità, 00161 Roma, Italy ²³TRIUMF, Vancouver, British Columbia V6T 2A3, Canada ²⁴Department of Physics, Tokyo Institute of Technology, Tokyo 152, Japan ²⁵Department of Physics and Astronomy, VU University, 1081 HV Amsterdam, The Netherlands ²⁶National Centre for Nuclear Research, 00-689 Warsaw, Poland ²⁷Yerevan Physics Institute, 375036 Yerevan, Armenia (Dated: October 10, 2018 – final version)

The transverse polarization of Λ hyperons was measured in inclusive quasireal photoproduction for various target nuclei ranging from hydrogen to xenon. The data were obtained by the HERMES experiment at HERA using the 27.6 GeV lepton beam and nuclear gas targets internal to the lepton storage ring. The polarization observed is positive for light target nuclei and is compatible with zero for krypton and xenon.

INTRODUCTION

The transverse polarization of Λ hyperons produced in inclusive unpolarized hadron-nucleon, hadron-nucleus, and nucleus-nucleus collisions at high energies is a wellestablished phenomenon. The polarization P_n^{Λ} measured in these experiments with hadron beams is perpendicular to the production plane spanned by the momentum vectors \vec{k} and \vec{p} of the beam and the produced Λ , respectively, which is the only direction allowed by parity conservation for an axial-vector quantity and unpolarized beams and targets . A substantial transverse Λ polarization was first observed in proton-beryllium collisions at a proton-beam energy of 300 GeV [1]. Since then, numerous experiments using a variety of beams and targets have been performed to study this effect in detail. For a review of experiments and results see, e.g., Refs. [2–4]. The polarization is essentially independent of the beam momentum; its magnitude rises with p_T , the Λ momentum component transverse to the beam direction, for p_T values up to about 1 GeV, where it reaches values of up to $|P_n^{\Lambda}| \approx 0.4$; then, it is independent of p_T up to the highest measured p_T values of about 3 GeV. At fixed p_T , $|P_{\rm n}^{\Lambda}|$ rises with the Feynman variable $x_F = p_L^*/p_{L,max}^*$, where p_L^* is the component of the Λ momentum in the beam direction measured in the beam-target center-ofmass system and $p_{L,max}^*$ is its maximal possible value. The transverse polarization depends only weakly on the atomic-mass number A of the target nuclei [2, 3, 5], whereas the polarization for beryllium appeared to be of slightly smaller magnitude than that for H and D [6]. A relative reduction of the magnitude of the polarization by about 20% was observed for copper and lead targets compared to be ryllium. Furthermore, $P_{\rm n}^{\Lambda}$ remained small in relativistic heavy-ion collisions up to $p_T \approx 2.5$ GeV. At higher transverse momenta, $P_{\rm n}^{\Lambda}$ measured in such experiments was found to be similar to that observed in p-p or p-nucleus scattering [7]. For proton and neutron beams, the measured polarization is negative, i.e., the polarization vector $\vec{P}_{\rm n}^{\ \Lambda}$ and the normal $\hat{n} = \vec{k} \times \vec{p}/|\vec{k} \times \vec{p}|$ to the production plane have opposite directions, while for K^- [8–10] and Σ^- [11, 12] beams the polarization is positive in the forward direction $(x_F > 0)$ and for $\pi^$ beams [13–15] it is positive in the backward hemisphere $(x_F < 0)$. In contrast, the polarization is compatible with zero for π^+ and K^+ beams.

While the transverse polarization of hyperons was studied in detail with hadron beams, very little experimental information about $P_{\rm n}^{\Lambda}$ is available from photoor electroproduction. The x_F dependence observed in early measurements [16, 17] was very similar to the one seen in π^- -p reactions, but the data were of low statistical accuracy. More recently, the HERMES experiment has

obtained for the first time statistically significant experimental results on the transverse Λ polarization in inclusive quasireal photoproduction [18]. The measured polarization is positive in both the forward and the backward directions.

The analysis presented in Ref. [18] combined the data collected by the Hermes experiment in the years 1996–2000 using mostly hydrogen and deuterium targets. More data were collected in the years 2002–2005 with the target nuclei H, D, ⁴He, Ne, Kr, and Xe, which allowed for the study of the dependence of P_{Λ}^{Λ} on the atomic-mass number A of the target nuclei. The results of all these measurements are presented here.

EXPERIMENT

The data were accumulated by the HERMES experiment at the HERA accelerator facility of DESY. The 27.6 GeV lepton (electron or positron) beam passed through a 40 cm long open-ended tubular storage cell internal to the lepton storage ring. The storage cell was filled with polarized or unpolarized target gas of the various elements. Part of the data was collected using a transversely or longitudinally polarized hydrogen target and a longitudinally polarized deuterium target, respectively. The direction of the target polarization was reversed in 1–3 min intervals, resulting in a vanishing average target polarization of the data set.

The HERMES detector is described in detail in Ref. [19]. It was a forward magnetic spectrometer with a geometric acceptance confined to two regions in scattering angle, arranged symmetrically above (top) and below (bottom) the beam pipe and covering ranges of $\pm (40-140)$ mrad in the vertical and ± 170 mrad in the horizontal component of the scattering angle with respect to the center of the target cell.

The criteria for data selection and the analysis procedure are similar to those described in detail in Ref. [18]. The scattered lepton was not required to be detected. In this case the data sample is dominated by the kinematic regime of quasireal photoproduction with $Q^2 \approx 0~{\rm GeV^2}$, (where $-Q^2$ represents the squared four-momentum of the virtual photon exchanged in the electromagnetic interaction). The kinematic distribution of the quasireal photons was obtained from a Monte Carlo simulation of the process using the Pythia event generator [20] and a Geant [21] model of the detector. The energy distribution obtained from this simulation is nearly flat in the region $\nu \approx 6\text{--}26~{\rm GeV}$ with a broad maximum near 13 GeV. Below and above this region it drops rapidly to zero, resulting in an average photon energy of $\langle \nu \rangle \approx 16~{\rm GeV}$.

The Λ events were detected through their $\Lambda \to p\pi^-$

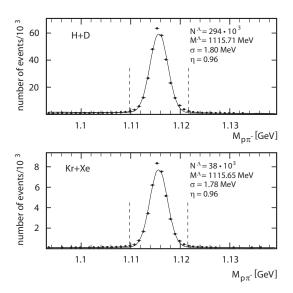


FIG. 1: Invariant-mass distributions for Λ events obtained with hydrogen and deuterium targets (top panel) and with krypton and xenon targets (bottom panel). The vertical lines indicate the invariant-mass interval used for the determination of the Λ polarization. The quantities given in the legends are the number of analyzed Λ events, N^{Λ} , in the selected invariant-mass window after subtraction of background events, the reconstructed Λ mass M^{Λ} , the resolution σ of the invariant-mass distribution, and the fraction η of Λ events in this mass window.

decay channel, by requiring the presence of at least two hadron candidates of opposite charges. In the event selection the fact was used that in the laboratory system the momentum of the decay proton is always larger than the pion momentum for Λ momenta above ~ 300 MeV. The information from a dual-radiator ring-imaging Cherenkov counter was used to assure that the positive hadron was not a pion. When more than one positive or negative hadron was found in an event, all possible combinations of oppositely charged hadron pairs were considered. All tracks were also required to satisfy a series of fiducial-volume cuts designed to avoid the inactive edges of the detector. Furthermore, both hadron tracks were required to be reconstructed in the same spectrometer half to avoid effects caused by possible misalignment of the two spectrometer halves relative to each other. This requirement reduced the number of Λ -event candidates by $\sim 15\%$.

Track reconstruction was performed with a track-fitting algorithm based on the Kalman filter with substantially improved vertex determination and momentum resolution compared to the one used for the data published previously. This algorithm allows for the best-possible estimates on track parameters at the beam crossing and/or at the (possible) vertices with other tracks of a given event. Two spatial vertices were reconstructed

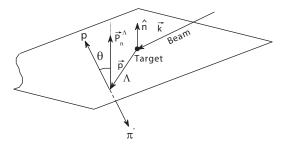


FIG. 2: Sketch of Λ production and decay. The polarization vector \vec{P}_{n}^{Λ} is directed along the normal \hat{n} to the Λ production plane; θ is the angle between the momentum of the decay proton and \hat{n} in the rest frame of the Λ hyperon.

for each event: the Λ -decay vertex from the intersection of the proton and pion tracks and the Λ -production vertex from the intersection of the reconstructed Λ track with the nominal beam axis. The Λ -production vertex was required to be downstream of the upstream end of the target cell and the decay vertex was required to be at least 40 cm downstream of the center of the target cell. The latter requirement was chosen as a compromise between statistical precision and low background of the data sample and the need to avoid—for data taken with a polarized target—any residual influence of the target's magnetic field on the polarization measurement.

For tracks fulfilling all the above given requirements the invariant mass of the hadron pair was evaluated. The resulting invariant-mass distributions for the combined hydrogen and deuterium (H+D) and the combined krypton and xenon (Kr+Xe) data are shown in Fig. 1. These distributions are very similar for all nuclei. They were fitted by a Gaussian plus a second-order polynomial line shape. Compared to the data published previously [18], the resolution σ of the mass reconstruction was improved from 2.23 MeV to 1.80 MeV. The position of the Λ peak agrees within ~ 0.10 MeV with the world average of (1115.683 \pm 0.006) MeV [22]. Events within an invariant-mass window of $\pm 3.3\sigma$ around the mean value of the Gaussian fit were selected, and background events, N^{bgr} , were subtracted with the procedure described in Ref. [18]. The background is small, the fraction $\eta = N^{\Lambda}/(N^{\Lambda} + N^{\text{bgr}})$ of Λ events in the selected mass window being $\sim 96\%$ for all targets.

EXTRACTION OF Λ POLARIZATION

The topology of Λ production and decay is sketched in Fig. 2 where the decay into a proton and a pion is shown in the Λ rest frame. The method of extraction of the transverse Λ polarization is described in detail in Ref. [18]. For the parity-violating $\Lambda \to p\pi^-$ decay, the angular distribution of the decay protons in the Λ rest

frame is given by

$$\frac{dN}{d\Omega} = \frac{dN_0}{d\Omega} (1 + \alpha P_{\rm n}^{\Lambda} \cos \theta), \tag{1}$$

where $\frac{dN_0}{d\Omega}$ is the decay distribution for unpolarized Λ hyperons, θ is the angle between the proton momentum and the normal \hat{n} , and $\alpha = 0.642 \pm 0.013$ [22]. The decay protons are preferentially emitted along the spin direction of the Λ in its rest frame. This provides the possibility of obtaining the Λ polarization by measuring the asymmetry in the proton's angular distribution.

For a detector with 4π acceptance, the polarization is given by $P_{\rm n}^{\Lambda} = \frac{3}{\alpha} \langle \cos \theta \rangle$, where $\langle \cos \theta \rangle \equiv$ $\frac{1}{N^{\Lambda}}\sum_{i=1}^{N^{\Lambda}}(\cos\theta)_i$ is the first moment of the angular distribution and N^{Λ} is the number of Λ events analyzed. For a detector with nonuniform acceptance, the linear $\cos \theta$ distribution in Eq. 1 can be strongly distorted. For the determination of P_n^{Λ} the mean value of $\cos \theta$ for the unpolarized distribution, $\langle \cos \theta \rangle_0$, must be known with good precision. For a detector with ideal top/bottom mirror symmetry, there is an important simplification: the first moment for unpolarized Λ events vanishes ($\langle \cos \theta \rangle_0 = 0$), and $\langle \cos^m \theta \rangle_0 = \langle \cos^m \theta \rangle$ (m = 2, 4, ...), i.e., all even "polarized" moments are equal to the "unpolarized" ones. This allows for the determination of $P_{\rm n}^{\Lambda}$ using only the experimentally measured values for $(\cos \theta)_i$ without the need for a Monte Carlo simulation of the spectrometer acceptance:

$$P_{\rm n}^{\Lambda} = \frac{\langle \cos \theta \rangle}{\alpha \langle \cos^2 \theta \rangle}.$$
 (2)

The numerator in Eq. 2 represents the measured asymmetry in the angular distribution while the denominator stands for the analyzing power in the case of nonuniform acceptance. For the Hermes spectrometer, the top/bottom mirror symmetry is not absolutely perfect and Eq. 2 is only a good approximation. The true values for $\langle \cos \theta \rangle_0$ and $P_{\rm n}^{\Lambda}$ therefore have to be determined in an iterative procedure that takes into account the measured differences between $\langle \cos \theta \rangle$ for the top and bottom halves of the detector [18].

RESULTS

The experimental results for the extracted transverse polarization $P_{\rm n}^{\Lambda}$, averaged over all kinematic variables, are presented in Table I for the various target nuclei, together with the statistical uncertainties of the measurements, the number of Λ events in the selected invariant-mass window after subtraction of background events, and the fraction η of Λ events in this mass window. Also presented are the differences $\Delta {\rm M}^{\Lambda}$ between the reconstructed Λ mass and the world average [22], the resolution σ of the invariant-mass distribution, the average values

TABLE I: Average transverse Λ polarization P_n^{Λ} for various target nuclei together with the statistical uncertainties $\delta P_n^{\Lambda}(\mathrm{stat})$ of the measurements, the number of analyzed Λ events, N^{Λ} , in the selected invariant-mass window after subtraction of background events, and the fraction η of Λ events in this mass window. Also presented are the differences $\Delta \mathbf{M}^{\Lambda}$ between the reconstructed Λ mass and the world average [22], the resolution σ of the invariant-mass distribution, and the average values of the transverse Λ momentum $\langle p_T \rangle$ and the variable $\langle \zeta \rangle$, which is an approximate measure of whether the Λ is produced in the forward or in the backward region (see text). The systematic uncertainty is 0.02 for all targets.

	Н	D	$^4{ m He}$	Ne	Kr	Xe
P_{n}^{Λ}	0.062	0.052	0.051	0.092	-0.005	0.010
$\delta P_{\rm n}^{\Lambda}({\rm stat})$	0.008	0.006	0.044	0.026	0.017	0.023
$N^{\Lambda}/10^3$	108.5	185.9	3.4	10.2	24.2	13.7
η	0.96	0.96	0.96	0.96	0.96	0.97
$\Delta M^{\Lambda} [MeV]$	0.02	0.05	0.09	0.11	0.04	0.00
$\sigma [{\rm MeV}]$	1.79	1.82	1.96	1.89	1.77	1.79
$\langle p_T \rangle \; [{\rm GeV}]$	0.63	0.63	0.67	0.68	0.64	0.64
$\langle \zeta \rangle$	0.25	0.25	0.27	0.27	0.25	0.25

of the transverse Λ momentum, p_T , and of the variable $\zeta = (E^{\Lambda} + p_L)/(E + k) \approx E^{\Lambda}/E$. Here E^{Λ} and E are the energies of the Λ produced and the beam lepton, respectively, and p_L is the Λ 's momentum component in the beam direction measured in the target rest frame. As discussed in Ref. [18], the variable ζ provides an approximate measure of whether the Λ hyperon was produced in the forward region ($\zeta > 0.3$) in the center-of-mass frame of the γ^* -nucleon reaction, whereas for $\zeta < 0.2$ it is predominantly produced in the backward region but still with a significant admixture of forward-going Λ hyperons. The values of ΔM^{Λ} , σ , $\langle p_T \rangle$, and $\langle \zeta \rangle$ are very similar for all targets.

The systematic uncertainty of $P_{\rm n}^{\Lambda}$ has been estimated to be ± 0.02 . This value was derived from detailed Monte Carlo studies that took into account possible detector misalignments, and also from the false polarization measured for $K_s^0 \to \pi^+\pi^-$ events that provide an event topology with two separated vertices similar to Λ decays. Some data were taken with a transversely polarized hydrogen target. The effects of the transversely oriented magnetic holding field in the target region were taken into account in the reconstruction of the charged-particle tracks. The integrated transverse target field was ~ 0.17 Tm. This caused an average precession of the Λ 's magnetic moment of less than one degree, with negligible impact on the extracted transverse polarization.

The results for the measured transverse polarizations are presented in Fig. 3 as a function of the atomic-mass number A of the various target nuclei. The results for

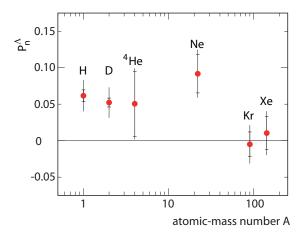


FIG. 3: Dependence of the transverse polarization P_n^{Λ} on the atomic-mass number A of the target nuclei. The inner error bars represent the statistical uncertainties; the full error bars represent the total uncertainties, evaluated as the sum in quadrature of statistical and systematic uncertainties.

the light nuclei are significantly positive; those for hydrogen and deuterium agree within their statistical uncertainties. The average value for H+D is $\langle P_{\rm n}^{\Lambda}({\rm H}+{\rm D})\rangle = 0.056 \pm 0.005({\rm stat}) \pm 0.020({\rm sys})$ with the average value for all nuclei being $\langle P_{\rm n}^{\Lambda}({\rm all}~A)\rangle = 0.044 \pm 0.011$.

The transverse polarization for neon is above this value by more than one standard deviation, while the results for krypton and xenon are compatible with zero within the statistical uncertainties of the data. The average value of P_n^{Λ} for the combined krypton and xenon data is $\langle P_n^{\Lambda}(\mathrm{Kr}+\mathrm{Xe})\rangle = 0.000 \pm 0.014(\mathrm{stat}) \pm 0.020(\mathrm{sys})$.

Despite the rather large value for neon there is an indication of a decrease of $P_{\rm n}^{\Lambda}$ with the atomic-mass number A of the target nuclei. However, the statistical accuracy of the measurements does not allow for a precise determination of the functional form of this A dependence.

The Λ polarizations for the combined H+D and the combined Kr+Xe data are shown as a function of ζ in Fig. 4. The H+D data (closed symbols) decrease continuously from a value of ~ 0.08 at low ζ to ~ 0.02 at $\zeta \simeq 0.45$, while the Kr+Xe data (open symbols) fluctuate around zero. For each point in ζ the average value of p_T is different, as it is shown in the lower panel of the figure.

In Fig. 5 the polarizations are shown as a function of p_T . The H+D data are presented for two intervals in the variable ζ . The p_T dependence in these two intervals is rather different. In the region $\zeta < 0.2$, where the produced Λ hyperons mainly stem from the backward region, the polarization increases linearly with p_T up to a value of ~ 0.12 at $p_T \simeq 0.75$ GeV (closed circles), while in the region $\zeta > 0.3$ (closed squares) the polarization is substantially smaller with very little dependence on p_T .

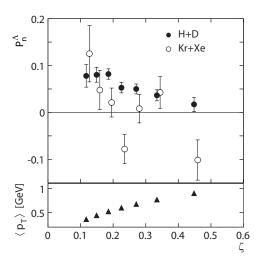


FIG. 4: Dependence of the transverse polarization P_n^{Λ} for the combined hydrogen and deuterium data (closed symbols) and the combined krypton and xenon data (open symbols) on the variable ζ . The error bars represent statistical uncertainties only; the systematic uncertainties are not shown, since they are strongly correlated for the kinematic dependences. The values of $\langle p_T \rangle$ for each ζ bin are shown in the lower panel.

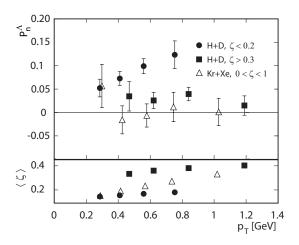


FIG. 5: Dependence of the transverse polarization $P_{\rm n}^{\Lambda}$ on the transverse Λ momentum p_T . Closed circles (squares) represent the combined hydrogen and deuterium data for the region $\zeta < 0.2$ ($\zeta > 0.3$). The combined krypton and xenon data (open triangles) are shown for the full ζ range. The error bars represent the statistical uncertainty. The values of $\langle \zeta \rangle$ for each p_T bin are shown in the lower panel.

The statistical uncertainties of the Kr+Xe data prevent a firm conclusion about the p_T dependences in the two ζ regions. The polarization is compatible with zero over the whole p_T range although the average polarization in the region $\zeta < 0.2$ is $0.059 \pm 0.024 ({\rm stat})$, while it is $-0.012 \pm 0.027 ({\rm stat})$ in the region $\zeta > 0.3$. It should be noted that the measured ratio of Λ yields for (Kr+Xe) and D

decreases with ζ and increases at large p_T . This behavior is rather similar to the ratio of hadron multiplicities for heavy nuclear targets and deuterium as a function of z and p_t in semi-inclusive deep-inelastic scattering [23, 24], where $z = E_h/\nu$ is the fractional hadron energy and p_t is the transverse hadron momentum with respect to the virtual-photon direction.

DISCUSSION

The transverse Λ polarization $P_{\rm n}^{\Lambda}$ was measured in inclusive quasireal photoproduction on nuclei. The observed polarization is positive, the same as those observed for K^- and Σ^- beams in the forward direction and for π^- beams in the backward direction. The polarizations obtained for hydrogen and deuterium targets, and consequently for free protons and neutrons, agree within their statistical accuracies. For the combined hydrogen and deuterium data the measured polarization decreases with the variable ζ that provides an approximate measure of whether the Λ hyperon was produced in the forward or in the backward region in the center-of-mass frame of the γ^* -nucleon reaction. For small ζ ($\zeta < 0.2$), the polarization increases linearly with p_T , whereas in the forward region ($\zeta > 0.3$) the polarization is substantially smaller with very little dependence on p_T . This behavior points to a different production mechanism in the two kinematic regions. The interpretation of these observations depends on the mechanism assumed for generating the Λ polarization, which at present is not understood. There is an indication of a decrease of $P_{\rm n}^{\Lambda}$ with the atomic-mass number A of the target nuclei. In contrast to measurements in hadron-nucleus scattering—where the magnitude of the polarization for heavier nuclei appears to be somewhat smaller than for light nuclei but still substantially different from zero—the polarization for the combined Kr+Xe data from the present measurement, integrated over p_T and ζ , is compatible with zero within the statistical uncertainties and about four standard deviations below the combined H+D result. At low ζ and p_T , i.e., in the backward hemisphere, the Kr+Xe results seem to agree within their statistical uncertainties with the H+D results, such that the overall reduction possibly stems mainly from the forward direction.

The situation is further complicated by the fact that a fraction of the detected Λ particles and their polarization originates from decays of heavier hyperons like Σ^0 , $\Sigma(1385)$, and Ξ . So far, the transverse polarization of these hyperons in quasireal photoproduction is unknown as is its dependence on the nuclear target mass.

It is difficult to formulate theoretical implications of these results in general terms, i.e., without recurring to specific models. For hard processes intuitive physical pictures were proposed in the literature to explain qualitatively the origin of single-spin asymmetries (SSAs) and

especially of transverse hyperon polarization; see, e.g., Refs. [4, 25, 26]. The usual factorization of QCD processes into products of distribution functions, hard amplitudes, and fragmentation functions [27] requires a large momentum in the hard amplitude. This requirement is not fulfilled for quasireal photoproduction and at the relatively small transverse momenta of the present experiment, as opposed to deep-inelastic lepton-nucleon scattering. Still, a smooth dependence on the virtuality Qof the photon would be expected such that a comparison of results from single-spin asymmetries in leptoproduction and in p-p and p-A collisions as well as corresponding theoretical calculations [28] is interesting, especially because even the sign of theoretical expectations is still under debate; see Ref. [29]. Recently, the theoretical situation seems to have been clarified by Ref. [30], which stressed that p_T -dependent fragmentation plays an important role. If so, one might also expect sizable asymmetries in soft p_T -dependent fragmentation.

ACKNOWLEDGMENTS

We gratefully acknowledge the DESY management for its support and the staff at DESY and the collaborating institutions for their significant effort. This work was supported by the Ministry of Education and Science of Armenia; the FWO-Flanders and IWT, Belgium: the Natural Sciences and Engineering Research Council of Canada; the National Natural Science Foundation of China; the Alexander von Humboldt Stiftung, the German Bundesministerium für Bildung und Forschung (BMBF), and the Deutsche Forschungsgemeinschaft (DFG); the Italian Istituto Nazionale di Fisica Nucleare (INFN); the MEXT, JSPS, and G-COE of Japan; the Dutch Foundation for Fundamenteel Onderzoek der Materie (FOM); the Russian Academy of Science and the Russian Federal Agency for Science and Innovations; the Basque Foundation for Science (IKERBASQUE) and the UPV/EHU under program UFI 11/55; the U.K. Engineering and Physical Sciences Research Council, the Science and Technology Facilities Council, and the Scottish Universities Physics Alliance; as well as the U.S. Department of Energy (DOE) and the National Science Foundation (NSF).

^[1] G. Bunce et al., Phys. Rev. Lett. 36, 1113 (1976).

^[2] L. G. Pondrom, Phys. Rep. 122, 57 (1985).

^[3] A. D. Panagiotou, Int. J. Mod. Phys. A 5, 1197 (1990).

^[4] V. V. Abramov, Physics of Atomic Nuclei 72, 1872 (2009).

^[5] V. M. Castillo-Vallejo, V. Gupta, and J. Félix, Int. J. Mod. Phys. A 20, 2047 (2005).

^[6] K. Raychaudhuri et al., Phys. Lett. B 90, 319 (1980).

- [7] R. Bellwied [for the E896 Collaboration], Nucl. Phys. A 698, 499c (2002).
- [8] S. N. Ganguli et al., Il Nuovo Cim. 44 A, 345 (1978).
- [9] S. A. Gourlay et al., Phys. Rev. Lett. 56, 2244 (1986).
- [10] T. Haupt et al., Z. Phys. C 28, 57 (1985).
- [11] M. I. Adamovich et al. (WA89 Collaboration), Eur. Phys. J. C 32, 221 (2004).
- [12] J. L. Sánchez-López et al. (SELEX Collaboration), arXiv:0706.3660 [hep-ex].
- [13] P. H. Stuntebeck et al., Phys. Rev. D 9, 608 (1974).
- [14] R. Sugahara et al., Nucl. Phys. B. 156, 237 (1979).
- [15] J. Bensinger et al., Phys. Rev. Lett. 50, 313 (1983).
- [16] D. Aston et al. (WA004 Collaboration), Nucl. Phys. B 195, 189 (1982).
- [17] K. Abe et al. (BC072 Collaboration), Phys. Rev. D 29, 1877 (1984).
- [18] A. Airapetian et al. (HERMES Collaboration), Phys. Rev. D 76, 092008 (2007).
- [19] K. Ackerstaff et al. (HERMES Collaboration), Nucl. Instrum. Methods A 417, 230 (1998).
- [20] T. Sjöstrand et al., Comput. Phys. Commun. 135, 238

- (2001).
- [21] R. Brun, R. Hagelberg, M. Hansroul, and J. C. Lassalle, CERN-DD-78-2-REV, CERN-DD-78-2.
- [22] J. Beringer et al., Particle Data Group, Phys. Rev. D 86, 010001 (2012).
- [23] A. Airapetian et al. (HERMES Collaboration), Nucl. Phys. B 780, 1 (2007).
- [24] A. Airapetian et al. (HERMES Collaboration), Eur. Phys. J. A 47, 113 (2011).
- [25] M. Burkardt, Phys. Rev. D 66, 114005 (2002).
- [26] B. Hannafious and M. Burkardt, PoS (LC2008) 032 (2008).
- [27] P. J. Mulders and R. D. Tangerman, Nucl. Phys. B 461, 197 (1996); Erratum-ibid. B 484, 538 (1997).
- [28] Y. Koike, AIP Conf. Proc. 675, 574 (2003).
- [29] Z.-B. Kang, J.-W. Qiu, W. Vogelsang, and F. Yuan, Phys. Rev. D 83, 094001 (2011).
- [30] K. Kanazawa, Y. Koike, A. Metz, and D. Pitonyak, Phys. Rev. D 89, 111501(R) (2014).