# Tumbling of a rigid rod in a shear flow

J. M. J. van Leeuwen and H. W. J. Blöte Instituut-Lorentz, Universiteit Leiden, Niels Bohrweg 2, 2333 CA Leiden, The Netherlands

June 21, 2021

#### Abstract

The tumbling of a rigid rod in a shear flow is analyzed in the high viscosity limit. Following Burgers, the Master Equation is derived for the probability distribution of the orientation of the rod. The equation contains one dimensionless number, the Weissenberg number, which is the ratio of the shear rate and the orientational diffusion constant. The equation is solved for the stationary state distribution for arbitrary Weissenberg numbers, in particular for the limit of high Weissenberg numbers. The stationary state gives an interesting flow pattern for the orientation of the rod, showing the interplay between flow due to the driving shear force and diffusion due to the random thermal forces of the fluid. The average tumbling time and tumbling frequency are calculated as a function of the Weissenberg number. A simple cross-over function is proposed which covers the whole regime from small to large Weissenberg numbers.

keywords: shear flow, polymers, Fokker-Planck equation.

# 1 Introduction

The behavior of small particles immersed in a shear flow has been of interest for a long time. On the one hand the particles influence the flow properties and on the other hand the flow controls the motion of the particles. In biological systems with flows through narrow channels, one frequently encounters a sheared flow-field carrying polymeric particles. In recent experiments [1, 2] one has focused the distribution of the particles as a function of their orientation. Particularly interesting are the experiments of Harasim et al. [3] where the motion of fragments of f-actin in a shear flow has been recorded such that the tumbling of the fragments can be seen *ad oculos*. The motion of the particles is quasi-periodic, with a stochastically distributed period. This makes the explanation also theoretically of much interest, as it is a combined effect of systematic as well as thermal forces of the flow on the particles. Several theoretical papers [4, 5, 6, 7] haved been devoted to the analysis of the motion using various approximations, but it turns out to be difficult to theoretically extract the periodicity. For a recent survey of the motion of solid objects in a flow see [8].

In this recent literature no mention is made of a fundamental contribution of J.M. Burgers [9], who considered the simplest version of the problem: that of a rigid object in a shear flow.<sup>1</sup> Burgers derived the equation for the probability distribution for the

<sup>&</sup>lt;sup>1</sup>Indeed the study of Burgers of 1938 is not easily accessible as it is not available online. The authors are indebted to H. N. W. Lekkerkerker for making this paper available to them.

steady state and analyzed the solution for the first few orders in an expansion in powers of the Weissenberg number, which is a dimensionless measure of the strength of the shear force. In this paper we revisit the problem that Burgers discussed and extend the solution to arbitrary values of the Weissenberg number W by numerical exact methods. In particular we are interested in the large-W limit. This allows us to derive the flow pattern in orientation space, to extract the periodicity and to give the average tumbling time.

In this note we consider, for simplicity, a rigid rod consisting of a number of stiffly aligned monomers. Polymers may well be approximated by this model if their length is shorter than the persistence length. One can form a simple Hamiltonian model of interacting beads [10] and tune the parameters of the model such that they accurately reproduce the force-extension curve of a class of polymers [11]. Indeed, as the experiments of [3] show, a polymer like f-actin tumbles almost without bending when the length is shorter than the persistence length [12].

The influence of the fluid on the rod is given by the Langevin equation in the high viscosity limit, leaving out acceleration effects. We start by deriving the Langevin equation for a rod of rigidly aligned monomers and transform it into the equivalent Fokker-Planck equation, which was Burgers' line of approach. Then we discuss the expansion of the solution in powers of W and indicate that the convergence radius of the series is of the order  $W \simeq 1$ . As a preparation for and illustration of the spherical geometry we show how the problem confined to a circular geometry admits an exact analytical solution, which demonstrates scaling behavior in the large-W limit. We expand the spherical solution for arbitrary Weissenberg numbers W in terms of adapted basis functions and solve the partial differential equation by an optimization process. Using this optimization we obtain an accurate solution for Weissenberg numbers up to W = 30. With the solution we determine the flow pattern in the orientation space, yielding the average period of the tumbling and the average tumbling frequency. Finally we analyze the scaling solution for the large-W limit and give the properties of the tumbling process in this limit. The scaling limit matches perfectly with the results for  $W \simeq 30$  and an simple interpolation formula is given, covering the whole range of Weissenberg numbers.

#### 2 The Langevin Equations for the rod

In the high viscosity limit the Langevin equation the equation of motion for the monomers, kicked around by random forces and slowed down by friction, reads

$$\frac{d\mathbf{r}_n}{dt} = -\frac{1}{\xi} \frac{\partial \mathcal{H}}{\partial \mathbf{r}_n} + \dot{\gamma} \left( y_n - Y_{cm} \right) \hat{\mathbf{x}} + \mathbf{g}_n.$$
(1)

Here  $\mathcal{H}$  is the hamiltonian of the monomers and  $\xi$  is the friction coefficient. The first term on the right hand side of the equation represents the internal forces, keeping the monomers aligned and equidistant. The second term is the shear force with flow in  $\hat{x}$ direction with a gradient in the  $\hat{y}$  direction.  $\dot{\gamma}$  is the shear rate.  $Y_{cm}$  is the y coordinate of the center-of-mass of the chain and  $y_n$  is the y coordinate of monomer n. From now on we subtract the center-of mass motion, by taking the positions  $\mathbf{r}_n$  with respect to the center-of-mass. In total we have N + 1 monomers in the chain. The last term in (1) gives the influence of the random force  $\mathbf{g}_n$ , which has the correlation function

$$\langle g_m^{\alpha}(t) g_n^{\beta}(t') \rangle = (2 k_B T / \xi) \,\delta^{\alpha,\beta} \,\delta_{m,n} \delta(t - t'). \tag{2}$$

By taking the outer product of each equation with  $\mathbf{r}_n$ , we get on the left hand side the instantaneous total angular momentum  $\mathbf{L}$  of the rod

$$\mathbf{L} = \sum_{n} \mathbf{r}_{n} \times \frac{d\mathbf{r}_{n}}{dt}.$$
(3)

On the right hand side the terms due to internal forces compensate. The shear force gives the fluid torque

$$\mathbf{T}_s = \dot{\gamma} \sum_n \, y_n \, \mathbf{r}_n \times \hat{\mathbf{x}},\tag{4}$$

and the last term gives the total random torque

$$\mathbf{T}_r = \sum_n \mathbf{r}_n \times \mathbf{g}_n. \tag{5}$$

Let the orientation of the rod be represented by the unit vector  $\hat{\mathbf{n}}$ . Then the angular momentum can be written as

$$\mathbf{L} = I\,\hat{\mathbf{n}} \times d\hat{\mathbf{n}}/dt \tag{6}$$

where I is the moment of inertia (divided by the mass of the monomers), equaling

$$I = \sum_{n} r_n^2 = \frac{a^2 N^3}{12},\tag{7}$$

with a is the distance between the monomers. Since all positions  $\mathbf{r}_n$  point in the direction  $\hat{\mathbf{n}}$ , the shear torque is likewise

$$\mathbf{T}_{s} = \dot{\gamma} I \left( \hat{\mathbf{n}} \cdot \hat{\mathbf{y}} \right) \hat{\mathbf{n}} \times \hat{\mathbf{x}}.$$
(8)

The correlation function between the components of the random torque follows from that between the random forces, given by (2), as

$$\langle T_r^{\alpha}(t) T_r^{\beta}(t') \rangle = (2 k_B T I/\xi) \,\delta^{\alpha,\beta} \,\delta(t-t'). \tag{9}$$

We have used here that the correlation tensor between the components is isotropic. So we may take components in the direction of  $\hat{\mathbf{n}}$  and two orthogonal ones in the plane perpendicular to  $\hat{\mathbf{n}}$ . Then the non-vanishing correlations are multiplied by  $r_n^2$  and the summation over n again results in the moment of inertia I.

We get an equation of motion for  $\hat{\mathbf{n}}$  by dividing the summed equations (1) by I

$$\hat{\mathbf{n}} \times d\hat{\mathbf{n}}/dt = \dot{\gamma} \left( \hat{\mathbf{n}} \cdot \hat{\mathbf{y}} \right) \hat{\mathbf{n}} \times \hat{\mathbf{x}} + \mathbf{T}_r / I.$$
(10)

Clearly only components in the plane perpendicular to  $\hat{\mathbf{n}}$  matter.

We make this equation dimensionless by expressing time in terms of the rotational diffusion time  $1/(2D_r)$ , where  $D_r$  is the rotational diffusion coefficient

$$D_r = \frac{k_B T}{I\xi}.$$
(11)

Thus we introduce the dimensionless (reduced) time variable  $\tau$ 

$$\tau = 2D_r t \tag{12}$$

and write (10) as

$$\hat{\mathbf{n}} \times d\hat{\mathbf{n}}/d\tau = W\left(\hat{\mathbf{n}} \cdot \hat{\mathbf{y}}\right)\hat{\mathbf{n}} \times \hat{\mathbf{x}} + \mathbf{t}_r,\tag{13}$$

with the Weissenberg number W as dimensionless measure for the shear rate

$$W = \frac{\dot{\gamma}}{2D_r} \tag{14}$$

and  $\mathbf{t}_r$  the reduced random torque

$$\mathbf{t}_r = \frac{\mathbf{T}_r}{2D_r I},\tag{15}$$

which gives the spectrum of correlation

$$\langle t_r^{\alpha}(t) t_r^{\beta}(t') \rangle = \delta^{\alpha,\beta} \,\delta(\tau - \tau'). \tag{16}$$

The correlations now have a magnitude 1. As the random torques give rise to orientational diffusion, they do this with these time units, with the orientational diffusion coefficient 1/2.

Finally we convert (10) to an equation directly for the derivative of the orientation by taking the outer product with  $\hat{\mathbf{n}}$ . Using that  $\hat{\mathbf{n}}$  and its derivative are perpendicular and the general property

$$\mathbf{a} \times (\mathbf{b} \times \mathbf{c}) = (\mathbf{a} \cdot \mathbf{c}) \mathbf{b} - (\mathbf{a} \cdot \mathbf{b}) \mathbf{c}, \qquad (17)$$

the equation gets the form

$$d\hat{\mathbf{n}}/d\tau = \mathbf{f}_s + \hat{\mathbf{n}} \times \mathbf{t}_r,\tag{18}$$

where we have introduced the abbreviation

$$\mathbf{f}_s = W\,\hat{\mathbf{n}}\cdot\hat{\mathbf{y}})\,[\hat{\mathbf{x}} - (\hat{\mathbf{n}}\cdot\hat{\mathbf{x}})\,\,\hat{\mathbf{n}}],\tag{19}$$

for the shearing force. Note that the combination on the right hand side of (19) is a vector tangent on the unit sphere.

### 3 The probability equation

The equations of the previous section are coordinate free. For the formulation of the equation for the probability distribution it is convenient to use polar coordinates,  $r, \theta, \phi$ . The equations of motion in terms of the polar coordinates follow from the geometry on the unit sphere of  $\hat{\mathbf{n}}$ . The  $\theta$  and  $\phi$  component of the shear force are given by (See Fig. 1)

$$\begin{cases} f_{\theta} = W \sin \theta \cos \theta \sin \phi \cos \phi, \\ f_{\phi} = -W \sin \theta \sin^2 \phi. \end{cases}$$
(20)

An algebraic derivation is given in Appendix A. As the correlation of the random vector is isotropic, we may take components in any coordinate system, in particular taking a torque  $t_{\theta}$  in the  $\theta$  direction and  $t_{\phi}$  in the  $\phi$  direction. This leads to the equations

$$\begin{cases} d\theta/d\tau = f_{\theta} + A t_{\theta}, \\ \sin \theta \, d\phi/d\tau = f_{\phi} + A t_{\phi}. \end{cases}$$
(21)

Here A is the amplitude of the random torque satisfying equation (15). For a finite timestep  $\delta \tau$ , the value of  $A = 1/\sqrt{\delta \tau}$ . We keep the  $\sin \theta$  in front of the rate of change of the  $\phi$  coordinate in order to keep the equations regular near the poles  $\theta = 0$  and  $\theta = \pi$ .

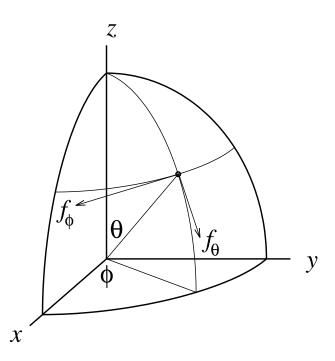


Figure 1: Polar angles  $\theta$  and  $\phi$  and force components  $f_{\theta}$  and  $f_{\phi}$  of the force  $\mathbf{f}_{\mathbf{s}}$  that points in the x direction with strength  $f_x = W n_y (1 - n_x^2)$ .

From here the road to the Fokker-Planck equation for the probability density  $P(\theta, \phi)$  is fairly direct. The probability distribution develops via the currents  $J_{\theta}$  and  $J_{\phi}$  reading

$$\begin{cases} J_{\theta} = f_{\theta} P - \frac{1}{2} \frac{\partial P}{\partial \theta}, \\ J_{\phi} = f_{\phi} P - \frac{1}{2 \sin \theta} \frac{\partial P}{\partial \phi}. \end{cases}$$
(22)

The first term is the current due to the shear force and the second term represents the diffusive contribution due to the random forces. As the correlation between the random torques has a unit amplitude in our scaling, the diffusion coefficient equals 1/2.

With the currents we can write down the evolution of the probability distribution by making up the balance between the outflow and inflow in an area element on the sphere, cut out but the lines of constant  $\theta$  and  $\phi$ . The horizontal edges are line elements of constant  $\theta$  and  $\theta + d\theta$  and of length  $\sin \theta \, d\phi$  and  $\sin(\theta + d\theta) \, d\phi$ . The vertical edges run at constant  $\phi$  and  $\phi + d\phi$  and have the length  $d\theta$ . The growth of  $P(\theta, \phi)$  inside the area element is given by

$$\frac{\partial P(\theta, \phi, \tau)}{\partial \tau} \sin \theta \, d\theta \, d\phi. \tag{23}$$

The increase is due to difference of the flows through the horizontal and vertical edges. The net increase through the horizontal edges is the difference between the in-flow through the top edge and the out-flow through the bottom edge.

$$J_{\theta}(\theta,\phi)\sin\theta d\phi - J_{\theta}(\theta+d\theta,\phi)\sin(\theta+d\theta)d\phi = -\left(\frac{\partial J_{\theta}}{\partial \theta}\sin\theta + J_{\theta}\cos\theta\right)d\theta d\phi \qquad (24)$$

The net flow through the vertical edges equals

$$J_{\phi}(\theta,\phi)d\theta - J_{\phi}(\theta,\phi+d\phi)d\theta = -\frac{\partial J_{\phi}}{\partial \phi}d\theta d\phi.$$
 (25)

So the balance between increase and net out-flow gives the Fokker-Planck equation

$$\frac{\partial P}{\partial \tau} = -\frac{\partial J_{\theta}}{\partial \theta} - \frac{\cos \theta}{\sin \theta} J_{\theta} - \frac{1}{\sin \theta} \frac{\partial J_{\phi}}{\partial \phi}.$$
(26)

We collect now the various contributions. The diffusive terms involve

$$\Delta_{\theta,\phi}P = \left[\frac{\partial^2}{\partial\theta^2} + \frac{\cos\theta}{\sin\theta}\frac{\partial}{\partial\theta} + \frac{1}{\sin^2\theta}\frac{\partial^2}{\partial\phi^2}\right]P \tag{27}$$

The operator on the right hand side is the angular part of the Laplacian. The remaining terms are collected in the operator  $\mathcal{S}$  acting on the distribution

$$WSP = \left[\frac{\partial}{\partial\theta}f_{\theta} + \frac{1}{\sin\theta}\frac{\partial}{\partial\phi}f_{\phi} + \frac{\cos\theta}{\sin\theta}f_{\theta}\right]P$$
(28)

So the equation for the probability density becomes

$$\frac{P(\theta,\phi,\tau)}{\partial\tau} = \frac{1}{2} \Delta_{\theta,\phi} P(\theta,\phi,\tau) - W \mathcal{S} P(\theta,\phi,\tau)$$
(29)

Using the expressions (20) for the shear forces we get in detail

$$2SP = \sin\theta\cos\theta\sin(2\phi)\frac{\partial P}{\partial\theta} - \left[1 - \cos(2\phi)\right]\frac{\partial P}{\partial\phi} - 3\,\sin^2\theta\sin(2\phi)P \tag{30}$$

Equation (29) is the same as the one derived by Burgers (with his  $\phi$  replacing our  $\pi/2-\phi$ ). Note that (30) displays the invariance under the interchange  $(\theta, \phi) \leftrightarrow (\pi - \theta, \pi + \phi)$ .

If we put W = 0 the equation becomes completely soluble. The modes are the spherical harmonics decaying exponentially in time

$$P_{l,m}(\tau) = P_{l,m}(0) \exp[-\tau l(l+1)/2].$$
(31)

The mode l = 0 is the stationary state and the slowest decaying mode l = 1 decays with the coefficient 1, showing that (12) was the correct definition of the reduced time.

#### 4 The Stationary State Distribution

Burgers has expanded the solution of the stationary state Fokker-Planck equation in powers of the Weissenberg number W. The stationary state follows as the solution of

$$\Delta_{\theta,\phi} P(\theta,\phi) = 2WS P(\theta,\phi). \tag{32}$$

The solution depends only on the parameter W. The zeroth order solution (for W = 0) is a constant, which we may normalize to 1. Later on we divide the probability P by  $4\pi$  in order to have it normalized on the sphere. The solution thus reads

$$P(\theta,\phi) = 1 + \sum_{n=1} W^n P_n(\theta,\phi), \qquad (33)$$

where the  $P_n$  successively follow from the equations

$$\Delta_{\theta,\phi} P_n(\theta,\phi) = 2\mathcal{S} P_{n-1}(\theta,\phi). \tag{34}$$

By straightforward application of the operator S and solution of (33) we find for the first term

$$P_1(\theta,\phi) = \frac{1}{2}\sin^2\theta\sin 2\phi \tag{35}$$

and for the second term

$$P_2(\theta,\phi) = -\frac{1}{30} + \frac{1}{16}\sin^4\theta + \frac{1}{6}\sin^2\theta\cos 2\phi - \frac{1}{16}\sin^4\theta\cos(4\phi).$$
(36)

Apart from the constant -1/30 this agrees with the expressions given by Burgers. Without this term the normalization of the probability distribution would not give 1. Continuation of this process by hand gets quite involved and prone to errors. It is not difficult to generate the terms in the expansion systematically. We have generated the power series and found that it does not converge beyond W = 1, such that the use of the power series is limited to small values of W.

In section 6 we discuss methods of solution which are more powerful than the series expansion in W. In this section we continue with the discussion of the flow properties in the stationary state, which are interesting since the currents  $J_{\theta}$  and  $J_{\phi}$  do not vanish. So there is a constant flow of probability in the solution for  $P(\theta, \phi)$ . In order to find the flow pattern we express the currents in terms of reduced flow velocities  $v_{\theta}$  and  $v_{\phi}$ .

$$J_{\theta} = P \frac{d\theta}{d\tau} = P v_{\theta}, \qquad J_{\phi} = P \sin \theta \frac{d\phi}{d\tau} = P \sin \theta v_{\phi}, \qquad (37)$$

which leads, using (22), to the expressions for the flow velocities,

$$\begin{cases} v_{\theta} = f_{\theta} - \frac{1}{2} \frac{\partial \log P}{\partial \theta}, \\ v_{\phi} = \frac{f_{\phi}}{\sin \theta} - \frac{1}{2 \sin^2 \theta} \frac{\partial \log P}{\partial \phi}, \end{cases}$$
(38)

where  $f_{\theta}$  and  $f_{\phi}$  are given in (20). The two velocities yield orbits in the  $(\theta, \phi)$  plane, following from integrating the equations

$$\frac{d\theta(\tau)}{d\tau} = v_{\theta}(\theta(\tau), \phi(\tau))$$

$$\frac{d\phi(\tau)}{d\tau} = v_{\phi}(\theta(\tau), \phi(\tau)).$$
(39)

The integration of the equation (37) must not be confused with that of the equations (21). The latter are a realization of a stochastic process for any initial condition. In (39) the stochastic force is replaced by the average diffusive velocity in the stationary state

(the gradient of the probability). Note that the shear part of the velocity  $v_{\phi}$  vanishes for  $\phi = 0$ . So the shear force stops at  $\phi = 0$ , where the rod is aligned with the x axis. At that point the average diffusive velocity is non-zero and pushes the rod over this dead point. (In the Langevin equation there is no inertia which usually overcomes stagnation.)

Rather than in this parametric form, we may obtain the orbits from direct integration of

$$\frac{d\theta}{d\phi} = \frac{v_{\theta}}{v_{\phi}}.\tag{40}$$

Since the orbits are periodic in  $\phi$  we may start them all for  $\phi_0 = 0$  and for any  $\theta_0$  in the interval  $0 \le \theta_0 \le \pi$ . This yields  $\theta(\phi; \theta_0)$  as a function  $\phi$  and parametrically depending on  $\theta_0$ . For every orbit there is a reduced period  $\tau_p(\theta_0)$  for which the increment in  $\phi$  equals  $2\pi$ .

$$\tau_p(\theta_0) = \int_0^{2\pi} \frac{d\phi}{|v_\phi|}.$$
(41)

 $\theta$  will have returned to its initial position, since its derivative is a periodic function of  $\phi$ and  $\theta$  is bounded. The probability on the flow lines in the interval  $d\theta_0$  around  $\theta_0$  is given by  $J_{\phi}(\theta_0, 0)\tau_p(\theta_0)$ , since  $J_{\phi}$  gives the flow density of the rods passing at  $\phi = 0$  and  $T(\theta_0)$ is the time it takes for them to return to  $\phi = 0$ . So the average reduced period  $\langle \tau_p \rangle$  is then given by

$$\langle \tau_p \rangle = \int_0^\pi d\theta_0 \, J_\phi(\theta_0, 0) \, \tau_p^2(\theta_0). \tag{42}$$

It is interesting to note that there exists a simple formula for the average reduced frequency  $\nu$  of tumbling, which is the average of the inverse of  $\tau_p$ 

$$\langle \nu \rangle = \langle 1/\tau_p \rangle = \int_0^\pi d\theta \, J_\phi(\theta, 0) = \int_0^\pi \sin\theta \, d\theta \, P(\theta, 0) \, v_\phi(\theta, 0), \tag{43}$$

showing that one does not need to in integrate the equations (39) in order to obtain  $\langle \nu \rangle$ . As there is a distribution over the flow lines, the two averages (42) and (43) are not each others inverse.

# 5 The planar problem

The solution of eq. (32) is complicated since it is defined on a sphere with curvilinear coordinates  $\theta$  and  $\phi$ . For illustration we first give the solution of the problem in case that the motion would be confined to the equator of the sphere, since this problem admits a complete analytic solution. If the rod is restricted to the X, Y plane equation (32) there is only a current in the  $\phi$  direction (which equals the expression (28) along the equator  $\theta = \pi/2$ )

$$J_{\phi}(\phi) = -W\sin^2\phi P(\phi) - \frac{1}{2}\frac{dP(\phi)}{d\phi}.$$
(44)

Conservation of probability in the stationary state implies that the divergence of the current vanishes

$$\frac{dJ(\phi)}{d\phi} = 0, \quad \text{or} \quad J(\phi) = -J_0.$$
(45)

As the current is in the negative  $\phi$  direction, we have put a minus sign before the constant  $J_0$  (which therefore obtains a positive value). Inserting (44) into (45) gives a soluble equation for the probability distribution with the solution

$$P(\phi) = 2J_0 u(\phi) \left( \int_{-\pi/2}^{\phi} \frac{d\phi'}{u(\phi')} + c_0 \right),$$
(46)

where  $u(\phi)$  defined as

$$u(\phi) = \exp\left(-W\left[\phi - \frac{1}{2}\sin(2\phi)\right]\right).$$
(47)

The solution contains two constants  $J_0$  and  $c_0$ . The latter is determined by the requirement that  $P(\phi)$  is periodic modulo  $\pi$ 

$$P(-\pi/2) = P(\pi/2).$$
 (48)

This gives for  $c_0$  the value

$$c_0 = \frac{\exp(-W\pi)}{1 - \exp(-W\pi)} \int_{-\pi/2}^{\pi/2} \frac{d\phi}{u(\phi)}$$
(49)

The current  $J_0$  follows from the normalization

$$\int_{-\pi/2}^{\pi/2} P(\phi) d\phi = \frac{1}{2}.$$
(50)

For W = 0 the profile  $P(\phi)$  is a constant  $P(\phi) = 1/(2\pi)$  and the current vanishes  $J_0 = 0$ . For small W we may expand the integrals in powers of W. To first order in W we find for the constants

$$c_0 = 1/W + \cdots, \qquad J_0 = W/(4\pi) + \cdots.$$
 (51)

For large W the profile develops a peak for a positive value of  $\phi$  near  $\phi = 0$ .

We get the behaviour for asymptotically large W by making the substitution

$$\phi = y W^{-1/3} \tag{52}$$

and keeping only the largest terms in W. It gives the asymptotic profile

$$P(\phi) = \frac{2J_0}{W^{1/3}} p(y), \tag{53}$$

with the function p(y) given by

$$p(y) = \exp(-2y^3/3) \int_{-\infty}^{y} \exp(2y'^3/3) \, dy'.$$
(54)

From the normalization we now find for  $J_0$  the expression

$$\frac{W^{2/3}}{2J_0} = \int_{-\infty}^{\infty} dy \exp(-2y^3/3) \int_{-\infty}^{y} \exp(2y'^3/3) \, dy'.$$
(55)

With the value for the integral we find for  $J_0$ 

$$J_0 = 0.07975 \, W^{2/3}. \tag{56}$$

The curve for the current  $J_0$  can be found in Fig. 7. The current is very well approximated for the whole regime of W values by the cross-over formula (74) with c = 0.9987.

#### 6 The Stationary State Solution

The partial differential equation can be solved by making a grid on the unit sphere and replacing the derivatives by differences. The first step is to form a grid that is relatively uniform and the second step is to replace the derivatives by weighted sums over the neighborhood of the points. The boundary conditions are periodicity in  $\phi$  modulo  $\pi$  and symmetry between the northern and southern hemisphere.

An alternative numerical solution expresses the probability distribution in terms of a set of suitable basis functions. The spherical harmonics would be such a choice, but numerically it is a bit easier to work with the following equivalent set. First we split  $P(\theta, \phi)$  in an even and odd part with respect to the  $\phi$  dependence.

$$P(\theta, \phi) = P_e(\theta, \phi) + P_o(\theta, \phi).$$
(57)

Then we express the functions as the series

$$\begin{cases}
P_e(\theta,\phi) = \sum_{\substack{0 \le m \le k}} P_e^{k,m} \sin^{2k} \theta \cos(2m\phi), \\
P_o(\theta,\phi) = \sum_{\substack{1 \le m \le k}} P_e^{k,m} \sin^{2k} \theta \sin(2m\phi).
\end{cases}$$
(58)

The functions in the expansion have the property that  $\Delta_{\theta,\phi}$  or S acting on one of these functions results into a linear combination of these type functions.  $\Delta_{\theta,\phi}$  turns an even function into a combination of even functions and S transforms an even function into a set of odd functions and vice versa. The functions are invariant for the symmetry operations  $\theta \leftrightarrow \pi - \theta$  and  $\phi \leftrightarrow \pi + \phi$ . The spherical harmonics, which are invariant under this symmetry operation, can be expressed in terms of these functions. Since the spherical harmonics form a complete set, the basis of (58) forms also a complete set. For a numerical calculation we have to truncate the basis, say restricting the k to k < K. We then have K(K+1)/2 even functions and K(K-1)/2 odd functions, together a basis of size  $K^2$ . We found it effective to optimize the expression

$$R = \int \sin\theta \, d\theta \, d\phi \, \left[ (\Delta - 2\mathcal{S}) P(\theta, \phi) \right]^2 - \lambda \left[ \int \sin\theta \, d\theta \, d\phi \, P(\theta, \phi) - 1 \right]$$
(59)

The second term, involving the Lagrange multiplier  $\lambda$ , guarantees that the optimal P is normalized. R is a quadratic expression in the coefficients  $P_e^{k,m}$  and  $P_o^{k,m}$ . So the optimal solution follows from solving a set of linear equations. In Appendix B we give details of the solution.

A picture of the probability distribution for W = 30 is shown in Fig. 2. The two solution methods agree in detail for  $W \leq 1$ . Beyond that value the method using a grid becomes less practical as the grid has to be taken narrower. The method using the basis functions works without too many functions for  $W \leq 30$ . Beyond that one has to use more than 400 basis functions. In Section 8 we discuss the behavior for asymptotically large W.

### 7 The orbits

Before discussing the (numerical) general form of the orbits we analyze the low-W limit. The probability  $P(\theta, \phi)$  reads for small W as (see equations (35) and (36))

$$P(\theta,\phi) = 1 - \frac{W^2}{30} + \frac{W}{2}\sin^2\theta \left(\sin(2\phi) + \frac{W}{3}\cos(2\phi) + \frac{W}{8}\sin^2\theta [1 - \cos(4\phi)]\right) + \cdots$$
(60)

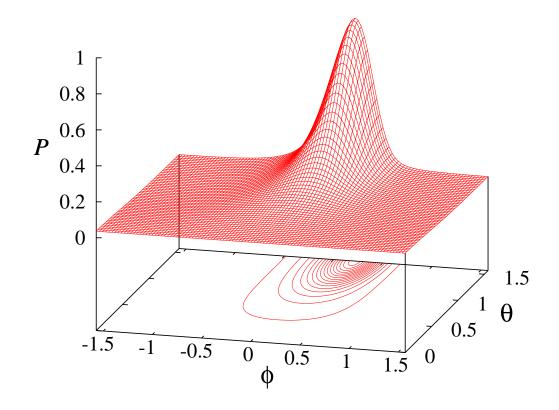


Figure 2: The probability distribution for W = 30 as a function of  $\phi$  and  $\theta$ , together with the contours of equal probability.

From this expression we find for the reduced velocities

$$\begin{cases}
 v_{\theta} = W^{2} \sin \theta \cos \theta \left( \frac{\cos(2\phi)}{6} + \frac{\sin^{2}\theta}{8} [1 - \cos(4\phi)] \right) + \cdots \\
 v_{\phi} = -\frac{W}{2} + W^{2} \left( \frac{\sin(2\phi)}{6} - \frac{\sin^{2}\theta}{8} \sin(4\phi) \right) \cdots
\end{cases}$$
(61)

So in first order in W one has  $v_{\theta} = 0$  and  $v_{\phi} = -W/2$ . This gives the lines of constant  $\theta$  as orbits with a constant flow velocity along the flow line, with the reduced period  $\tau_p = 4\pi/W$ . Translating this dimensionless time to real times we get  $t_p = \tau_p/(2D_r) = 4\pi/\dot{\gamma}$ .

The expressions (61) are not sufficient to determine the next approximation for the flow lines and the tumbling time, since we would need the next order in W for  $v_{\theta}$ . For the average reduced frequency we do not need the to evaluate the flow pattern and we find that there is no contribution proportional to  $W^2$ 

$$\langle \nu \rangle = \frac{W}{4\pi} + \mathcal{O}[W^3] \tag{62}$$

In fact only odd powers in W survive in the averaging process (see Appendix B).

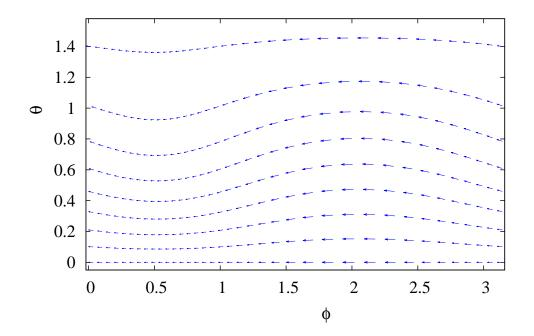


Figure 3: The flow lines for W = 2 as a function of  $\phi$  and  $\theta$ . The length of the arrows is proportional to the velocity.

Using the expansion (57)-(58) one has not only an expression for the probability, but through differentiation of the basis functions also an expression for the derivatives of the probability with respect to  $\theta$  and  $\phi$ . Thus the flow pattern  $v_{\theta}$  and  $v_{\phi}$  can be constructed. The flow lines are almost straight lines of constant  $\theta$  for low W. For higher values of Wa flow pattern develops a structure, which is exhibited by a set of plots for W = 2, 10and 30. For W = 2 a number of flow lines are given in Fig. 3. Near the equator as well as near the pole the flow lines are again straight, but in between they undulate. Moreover the velocity slows down near the peak in the probability.

The next Fig. 4 gives the picture for W = 10. The undulation increases, in particular, the flow lines show a deep value near the peak of the distribution. The velocities increase strongly with W in the zone between two peaks and decrease near the peak in the probability. Note that in this figure the reduced velocities are devided by a factor 3 with respect to the previous figure.

In the third Fig. 5 for W = 30 the undulation is again stronger. Also the velocity pattern has larger differences between the fast intermediate zone and the slow passage through the peak region. Near the pole and small  $\phi$  an eddy emerges with closed orbits not containing the pole and not contributing to the integrated flow. This eddy nucleates around W = 20.

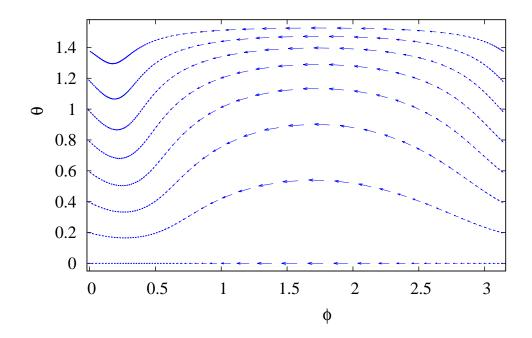


Figure 4: The flow lines for W = 10 as a function of  $\phi$  and  $\theta$ .

# 8 Asymptotic expansion for large W

For asymptotically large W we make the same substitution for the angle  $\phi$  as in the planar case and for the  $\theta$  dependence we use  $z = \cos \theta$  and substitute

$$\phi = x W^{-1/3}$$
 and  $z = \cos \theta = -y W^{-1/3}$ . (63)

We first rewrite the operators in terms of z and y and later make the substitution for z. In terms of these coordinates the diffusion operator reads

$$\Delta_{\theta,\phi} = \frac{\partial}{\partial z} (1 - z^2) \frac{\partial}{\partial z} + \frac{W^{2/3}}{(1 - z^2)} \frac{\partial^2}{\partial x^2}.$$
(64)

The operator  $\mathcal{S}$  turns into

$$2\mathcal{S} = -z(1-z^2)\sin(2xW^{-1/3})\frac{\partial}{\partial z} - 2\sin^2(xW^{-1/3})W^{1/3}\frac{\partial}{\partial x} - 3(1-z^2)\sin(2xW^{-1/3}).$$
 (65)

Next we use the substitution (63) for z and collect the leading powers in W (equaling  $W^{2/3}$ ).

$$(\Delta - 2WS)\tilde{P}(x,y) = \left(\frac{\partial^2}{\partial x^2} + \frac{\partial^2}{\partial y^2} + 2x\left[x\frac{\partial}{\partial x} + 2y\frac{\partial}{\partial y} + 3\right]\right)\tilde{P}(x,y).$$
(66)

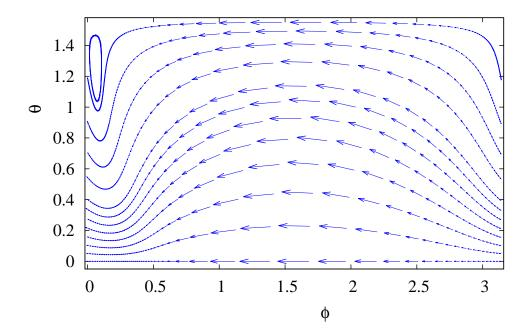


Figure 5: The flow lines for W = 30 as a function of  $\phi$  and  $\theta$ .

In the stationary state this operator acting on P(z, y) must vanish. In the same scaling limit the currents are given by the expression

$$\begin{cases} \tilde{J}_x = -x^2 \tilde{P} - \frac{1}{2} \frac{\partial \tilde{P}}{\partial x}, \\ \tilde{J}_y = -xy \tilde{P} - \frac{1}{2} \frac{\partial \tilde{P}}{\partial y}. \end{cases}$$
(67)

Equation (66) is the same as the condition that the divergence of the current vanishes

$$\frac{\partial \hat{J}_x}{\partial x} + \frac{\partial \hat{J}_y}{\partial y} = 0.$$
(68)

Having obtained the (normalized) solution  $\tilde{P}$  from the equation (66) the solution in terms of  $\theta$  and  $\phi$  is found as

$$P(\theta, \phi) = W^{2/3} \tilde{P}(-W^{1/3} \cos \theta, W^{1/3} \phi)$$
(69)

Note that the currents  $J_{\theta}$  and  $J_{\phi}$  scale as the power W. From the integration over  $\theta$  we get a power  $W^{-1/3}$ , so the integrated current scales as  $W^{2/3}$ . As the period is inversely proportional to the current, the period scales as  $W^{-2/3} = (2D_r/\dot{\gamma})^{2/3}$ .

Since we could not find a suitable set of basis functions for the expansion of the solution, we have taken resort to the straightforward method by solving the differential equation through discretizing space, truncated to a finite rectangle (-4 < x < 4, 0 < y < 6) using a 1410-point grid. As the coordinates are Cartesian the construction of

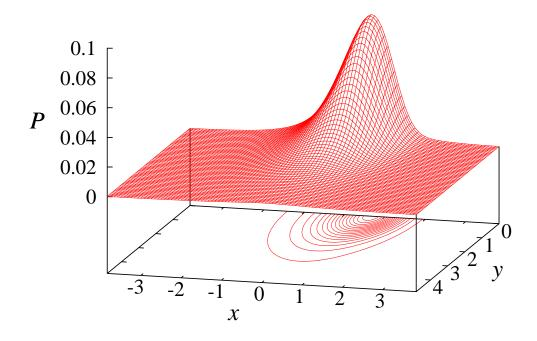


Figure 6: The scaled asymptotic probability distribution.

the grid and the definition of the derivatives forms no problem. The only problem are the boundary conditions. For large values of x and y the diffusive terms play no role. The remainder of the operator (66) shows that  $\tilde{P}$  decays as  $r^{-3}$  where  $r = \sqrt{x^2 + y^2}$  is the distance to the center of the coordinate system. This condition is used to find the correction to the integrated probability due to the outside of the rectangle, as needed for the normalization of  $\tilde{P}(x,y)$ . The symmetry  $y \leftrightarrow -y$  is used to define the boundary condition along the y = 0 boundary of the rectangle. The asymptotic symmetry  $x \leftrightarrow -x$ is used along the three remaining boundaries. With these boundary condition we found a solution for which the shape of the scaled probability  $\hat{P}$  is drawn in Fig. 6. The shape is very similar to the shape of the probability distribution for W = 30. In order to get the real scale of the probability one has to multiply  $\tilde{P}$  with  $W^{2/3}$ . In Fig. 7 we have plotted the asymptotic flow pattern in terms of the scaled variables x and y. By zooming in to the region around the origin in the flow patterns for large W, as e.g. in Fig. 2, one gets asymptotically this pattern. Note the clear asymmetry in the x coordinate, which remains in the scaled coordinates (but becomes invisible in the original variables  $\theta$  and  $\phi$ ).

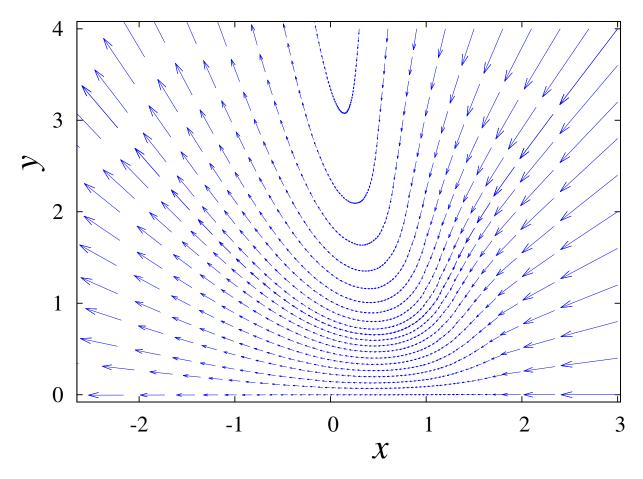


Figure 7: The scaled flow pattern for asymptotically large W in terms of the scaled variables x and y.

### 9 Discussion

The motion of a rigid rod, immersed in a high-viscous sheared fluid-flow, is due to the systematic shear force and the random thermal influence of the fluid. An individual rod experiences a biased random motion through orientation space  $(\theta, \phi)$ . We have solved the equation for the stationary state, which gives the averages of this random motion over a long period of time. The flow patterns in the stationary state, discussed in this paper, only reflect the average direction of motion for a given point in orientation space. Time dependent correlation functions such as the probability to arrive at time t at a point  $(\theta, \phi)$ , after starting from a point  $(\theta', \phi')$ , would involve the solution of the Fokker-Planck equation as an initial value problem.

The stationary equation contains, after appropriate scaling, as the only physical parameter the Weissenberg number W, which is the ratio of the shear rate  $\dot{\gamma}$  and the orientational diffusion constant  $D_r$ . According to (11) the latter is determined by the temperature T, the viscosity  $\xi$  and the moment of inertia I. The usual flowing fluid is water at room temperature for which we have the values

$$k_B T = 4 \,\mathrm{pN}\,\mathrm{nm}, \qquad \xi = 2 \cdot 10^{-12} \,\mathrm{kg/s}.$$
 (70)

The moment of inertia is given by the expression (7), in which a is the distance between the monomers. The value a = 0.33 nm, which holds for dsDNA, is a reasonable number. N is the number of monomers, which can vary from a few to numbers as high as  $10^4$  for f-actin, still keeping the polymer fairly rigid. Using (70) and (71) in (11) gives for the inverse diffusion coefficient

$$\frac{1}{2D_r} = \frac{I\xi}{2k_BT} = 2.3 \cdot 10^{-12} N^3 \,\mathrm{s} \tag{71}$$

and the associated Weissenberg number

$$W = \frac{\dot{\gamma}}{2D_r} = 2.3 \cdot 10^{-12} \, N^3 \, \dot{\gamma} \, \mathrm{s.}$$
 (72)

Thus by varying the shear rate and the length of the polymer one can cover a wide range of Weissenberg numbers from extremely small for short polymers to fairly large for long stiff polymers.

For small W the expansion of the solution in powers of W suffices. The (average) period scpfor tumbling in real time is independent of the size of the polymer and given by  $4\pi/\dot{\gamma}$ , only depending on the shear rate. For intermediate values of W the solution as discussed in section 6 can be used. In the reduced time  $\tau$  this gives a period crossing over from the  $W^{-1}$  behavior at small W to the  $W^{-2/3}$  behavior at asymptotically large W. The intermediate regime has an interesting flow pattern, showing the emergence of a vortex near the pole for small values of  $\phi$ . For asymptotically large W the period scales in real time scales as  $D_r^{-1/3}\dot{\gamma}^{-2/3} \sim \dot{\gamma}^{-2/3}N$ .

There exist an easy expression for the total current J, which equals the average reduced tumbling frequency  $\langle \nu \rangle$ 

$$\langle \nu \rangle = J = \int_0^\pi d\theta J_\phi(\theta, \phi), \tag{73}$$

which is independent of  $\phi$ , due to conservation of probability. The curve is very similar for the planar and spherical problem as is indicated in Fig. 8. In fact, an excellent approximation is given by the interpolation formula

$$\langle \nu \rangle \simeq \frac{W}{4\pi (1 + cW^2)^{1/6}},$$
(74)

with c determined from the asymptotic current. We find c = 0.650 for the sphere and c = 0.9987 for the circle. The average reduced frequency and the interpolation formula are shown in Fig. 9 for the spherical problem.

# A The forces $f_{\theta}$ and $f_{\phi}$

In this appendix we list some of the relations between the polar and Cartesian coordinates. The Cartesian components of the orientation  $\hat{\mathbf{n}}$  read

$$(n_x, n_y, n_z) = (\sin\theta\cos\phi, \sin\theta\sin\phi, \cos\theta).$$
(A1)

The relations between the time derivatives is

$$\begin{cases} \frac{dn_x}{d\tau} = \cos\theta\cos\phi\frac{d\theta}{d\tau} - \sin\theta\sin\phi\frac{d\phi}{d\tau}, \\ \frac{dn_y}{d\tau} = \cos\theta\sin\phi\frac{d\theta}{d\tau} + \sin\theta\cos\phi\frac{d\phi}{d\tau}, \\ \frac{dn_z}{d\tau} = -\sin\theta\frac{d\theta}{d\tau}. \end{cases}$$
(A2)

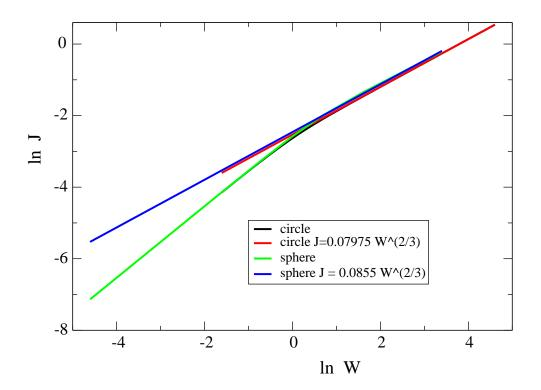


Figure 8: The current as a function of the Weissenberg number

The time derivative of the angle are expressed in the Cartesian components as

$$\begin{cases} \sin\theta \frac{d\theta}{d\tau} = -\frac{dn_z}{d\tau}, \\ \sin\theta \frac{d\phi}{d\tau} = \cos\phi \frac{dn_y}{d\tau} - \sin\phi \frac{dn_x}{d\tau}. \end{cases}$$
(A3)

The shear force are given by (20)

$$\begin{cases}
f_x = Wn_y (1 - n_x^2), \\
f_y = Wn_y (-n_x n_y), \\
f_z = Wn_y (-n_x n_z).
\end{cases}$$
(A4)

Since

$$n_x \sin \phi = n_y \cos \phi, \tag{A5}$$

we find for the equations without the random forces

$$\begin{cases} \sin\theta \frac{d\theta}{d\tau} = W n_y n_x n_z, \\ \sin\theta \frac{d\phi}{d\tau} = -W \sin\phi n_y. \end{cases}$$
(A6)

Inserting the values of  $n_x, n_y$  and  $n_z$  as given by (A1) gives agreement with (20).

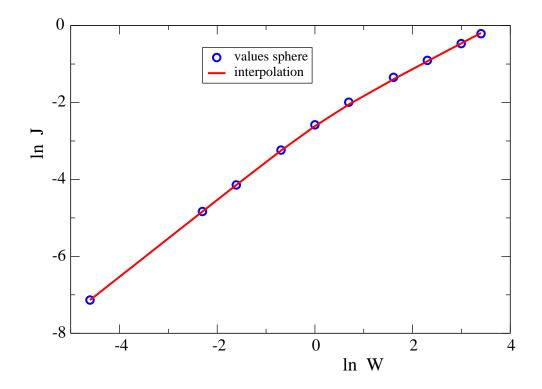


Figure 9: The average current as a function of the Weissenberg number and the interpolation formula (74) for the spherical problem.

# **B** Optimal solution of the differential equation

The solution of the probability equation (32) via an expansion in suitable basis functions requires to evaluate the action of the operators  $\Delta$  and S on a member of the set. We define a matrix for the operator  $\Delta$  as

$$\Delta_{\theta,\phi}(\sin\theta)^{2k}\cos 2m\phi = \sum_{k',m'} (\sin\theta)^{2k'}\cos(2m'\phi)\langle k',m'|\Delta|k,m\rangle.$$
(B1)

The action of Delta a basis function is relative simple:

$$\Delta \sin^{2k} \theta \cos(2m\phi) = \left[-2k(2k+1)\sin^{2k} \theta + 4(k^2 - m^2)\sin^{2(k-1)} \theta\right] \cos(2m\phi).$$
(B2)

So we find the non-zero matrix elements

$$\begin{cases} \langle k, m | \Delta | k, m \rangle &= -2k(2k+1), \\ \langle k-1, m | \Delta | k, m \rangle &= 4(k^2 - m^2). \end{cases}$$
(B3)

These relations hold equally for the even  $\cos(2m\phi)$  as the odd  $\sin(2m\phi)$  functions. Note that the second term vanishes for k = m.

Similarly a matrix, accounting for the action of  $\mathcal{S}$  is defined as

$$\mathcal{S}(\sin\theta)^{2k}\cos 2m\phi = \sum_{k',m'} (\sin\theta)^{2k'}\sin(2m'\phi)\langle k',m'|\mathcal{S}|k,m\rangle.$$
(B4)

For the operation on an odd function practically the same matrix can be used with an overall minus sign and a few changes related to the fact that the odd basis is smaller than the even basis. The matrix of S is more complicated as we have three terms in the expression. We treat them separately. The first term yields

$$\sin\theta\cos\theta\sin(2\phi)\frac{\partial}{\partial\theta}\sin^{2k}\theta\cos(2m\phi) =$$

$$k\left[\sin^{2k}\theta - \sin^{2(k+1)}\theta\right]\left[\sin(2(m+1)\phi) - \sin(2(m-1)\phi)\right].$$
(B5)

The second term gives

$$-[1 - \cos(2\phi)]\frac{\partial}{\partial\phi}\sin^{2k}\theta\cos(2m\phi) =$$

$$m\sin^{2k}\theta\left[2\sin(2m\phi) - \sin(2(m+1)\phi) - \sin(2(m-1)\phi)\right]$$
(B6)

The third term gives

$$-3\sin^2\theta\sin(2\phi)\sin^{2k}\theta\cos(2m\phi) = -\frac{3}{2}\sin^{2(k+1)}\theta\left[\sin(2(m+1)\phi) - \sin(2(m-1)\phi)\right]$$
(B7)

So we find the following non-zero coefficients for the matrix of 2S

$$\langle k+1, m+1 | 2\mathcal{S} | k, m \rangle = -(k+3/2),$$
  

$$\langle k+1, m-1 | 2\mathcal{S} | k, m \rangle = k+3/2,$$
  

$$\langle k, m | 2\mathcal{S} | k, m \rangle = 2m,$$
  

$$\langle k, m+1 | 2\mathcal{S} | k, m \rangle = k-m,$$
  

$$\langle k, m-1 | 2\mathcal{S} | k, m \rangle = -(k+m).$$
  
(B8)

The transition from m = 0 to m = -1 does not exist of course. Inspecting the formulas one sees that  $\sin(2(0-1)\phi)$  means  $-\sin(2\phi)$ . So the second and fifth entry have to be dropped and the first and fourth entry doubled for m = 0.

These relations apply to the case where the input is the an even function. An odd function gives the same relations with a minus sign. The case m = 0 does not occur in the odd function space.

We may now write the stationary state equation (32) symbolically as

$$\begin{pmatrix} \Delta & -2WS \\ 2WS & \Delta \end{pmatrix} \begin{pmatrix} P_e \\ P_o \end{pmatrix} = 0.$$
(B9)

This shows that the problem of finding the stationary state distribution is equivalent to the determination of the right eigenvector belonging to the eigenvalue 0 of the matrix. The left eigenvalue can easily be found due to conservation of probability, which is implied by the property

$$\int_0^\pi \sin\theta \, d\theta \int_0^\pi d\phi \, \mathcal{S}f(\theta,\phi) = 0. \tag{B10}$$

The proof of this relation follows by partial integration. For  $\Delta_{\theta,\phi}$  the same property holds. Thus for any input function the action of  $\Delta$  and  $\mathcal{S}$  gives a function that integrates to zero, or  $c\pi$ 

$$\int_0^\pi \sin\theta \,d\theta \int_0^\pi d\phi \,\sum_{k',m'} (\sin\theta)^{2k'} \cos(2m'\phi) \langle k',m'|\Delta|k,m\rangle = 0. \tag{B11}$$

Carrying out the integration, only the terms with m' = 0 contribute and give the coefficients

$$q_k = \int_0^\pi \sin\theta \, d\theta \, \sin^{2k} \theta. \tag{B12}$$

The  $q_k$  follow recursively from  $q_0 = 2$  and

$$q_k = \frac{2k}{2k+1}q_{k-1}.$$
 (B13)

Thus  $q_k \delta_{m,0}$  is a left eigenvector of the matrix  $\Delta$  with eigenvalue 0. This holds also for the larger matrix (B9) since S acting on an odd function gives only functions that integrate to zero and action on an even function gives odd functions that integrate a fortiory to zero.

A strong test of the accuracy of the optimization is the fact that the average current

$$\langle J_{\phi} \rangle = \int_0^{\pi} d\theta \, J_{\phi}(\theta, \phi), \tag{B14}$$

has to be independent of the angle  $\phi$  due to conservation of probability. As the integral is obtained as a series in  $\cos(2m\phi)$  and  $\sin(2m\phi)$  all the terms with  $m \neq 0$  must vanish. This gives a set of relations between the  $P_e^{k,m}$  and  $P_0^{k,m}$ . We have verified that these relations are fulfilled with an accuracy that deteriorates somewhat for large W. The terms with m = 0 survive and give the average current as

$$\langle J_{\phi} \rangle = \frac{W}{2} \left( 1 - \sum_{k} P_e^{k,1} q_k \right), \tag{B15}$$

where we have used the normalization

$$1 = \sum_{k} P_e^{k,0} q_k.$$
 (B16)

#### References

- [1] G. Gerashchenko and V. Steinberg PRL **96** (2006) 038304.
- [2] V. Kanstler and R. Goldstein, PRL **108** (2012) 038103.
- [3] M. Harasim, B. Wunderlich, O. Peleg, M. Kröger and A. R. Bausch, PRL 110 (2013) 108302.
- [4] R. G. Winckler PRL **97** (2006) 128301.
- [5] D. Das and S. Sabhapandit PRL **101** (2008) 188301.
- [6] D. Abreu and U. Seiffert PRL **110** (2013) 238103.
- [7] R. G. Winckler J. Chem. Phys. **133** (2010) 164905.
- [8] J. K. G. Dhont and W. J. Briels, in *Complex Colloidal Suspensions* Volume 2 Sect. 3.1-3.9 (G. Gompper and M. Schick, eds.) Wiley Verlag.
- [9] J. M. Burgers, Proc. Ned. Kon. Akad. XVI, 4 (1938) 113-128.
- [10] G. T. Barkema and J. M. J. van Leeuwen, J. Stat.Mech. (2012) P12019.

- [11] M. Wang, H. Yin, R. Landick, J. Gelles and S. M. Block, Biophysical Journal 72 (1997) 1335-1346.
- [12] X. Liu and G. Pollack, Biophysical Journal 83 (2002) 2705.