# Comparisons of penalized least squares methods by simulations

Ke ZHANG, Fan YIN

University of Science and Technology of China, Hefei 230026, China

# Shifeng XIONG\*

Academy of Mathematics and Systems Science, Chinese Academy of Sciences, Beijing 100190, China

ABSTRACT: Penalized least squares methods are commonly used for simultaneous estimation and variable selection in high-dimensional linear models. In this paper we compare several prevailing methods including the lasso, nonnegative garrote, and SCAD in this area through Monte Carlo simulations. Criterion for evaluating these methods in terms of variable selection and estimation are presented. This paper focuses on the traditional n > p cases. For larger p, our results are still helpful to practitioners after the dimensionality is reduced by a screening method.

Keywords: variable selection, lasso, nonnegative garrote, SCAD, MCP, elastic net.

<sup>\*</sup>Corresponding author. Email: xiong@amss.ac.cn

## 1 Introduction

In many fields such as business and biology, people have to deal with high-dimensional problems more and more frequently, which leads to a large demand for efficient methods of variable selection. For high-dimensional linear regression, penalized least squares methods have been successfully developed over the last decade to simultaneously select important variables and estimate their effects. Popular methods include the nonnegative garrote [1], the lasso [16], the elastic net [24], the adaptive lasso [23], SCAD [3], and MCP [22], among others. Theoretical properties of these methods have been actively studied. However, there is no paper providing detailed performance comparisons between all the popular methods, which are concerned by practitioners. This paper will present such comparisons based on numerical simulations,

For many applications like micro-array, one might be interested in the small n and large p case. For this case, Fan and Lv [4] proposed a two-stage procedure for estimating the sparse parameter. In the first stage, a screening approach is applied to pick M < n variables. In the second stage, the coefficients in the screened M-submodel can be estimated by a penalized least squares method. In this paper we only focus on the traditional n > p case, which can be viewed as a study on the second stage when p > n. For studies on screening methods in the first stage, we refer the reader to [4, 5, 10, 12, 17, 20], among others.

The rest of this article is organized as follows. We describe all methods for comparison in Section 2. Section 3 presents the simulation results, and Section 4 ends the paper with concluions.

## 2 Methods for comparison

Consider a regression model

$$Y = X\beta + \varepsilon, \tag{1}$$

where  $X = (x_{ij})$  is the  $n \times p$  regression matrix,  $Y = (Y_1, \ldots, Y_n) \in \mathbb{R}^n$  is the response vector,  $\beta = (\beta_1, \ldots, \beta_p)'$  is the vector of regression coefficients, and  $\varepsilon$  is the vector of random errors with mean 0 and variance  $\sigma^2 < \infty$ . We assume that there is no intercept, which holds when X is standardized as  $\sum_{i=1}^{n} x_{ij} = 0$  and  $\sum_{i=1}^{n} x_{ij}^2 = n$  and Y is centered as  $\sum_{i=1}^{n} Y_i = 0$ .

#### 2.1 Ordinary least square

The ordinary least square (OLS) method is a basic approach to estimate  $\beta$ . Its expression is given by

$$\hat{\beta}_{\text{OLS}} = (X'X)^{-1}X'Y$$

The OLS estimator is widely used and can serve as the initial estimator in many other methods such as the nonnegative garrote and adaptive lasso. In our simulations, we use the function "lm" in R to compute the OLS estimator.

#### 2.2 Ridge regression

Ridge regression [11] uses an  $\ell_2$ -norm penalty to improve OLS when the covariates are correlated. Like OLS, the ridge estimator has an explicit form

$$\hat{\beta}_{\text{ridge}} = (X'X + \lambda I_p)^{-1}X'Y, \tag{2}$$

where  $\lambda \ge 0$  is the tuning parameter and  $I_p$  denotes the  $p \times p$  identical matrix. Here we select  $\lambda$  by minimizing the generalized cross-validation criterion (GCV) [8]

$$GCV(\lambda) = \frac{||(I_n - A(\lambda))y||^2}{(\operatorname{Trace}(I_n - A(\lambda)))^2},$$
(3)

where  $A(\lambda) = X(X'X + \lambda I_p)^{-1}X'$ .

#### 2.3 The nonnegative garrote

The nonnegative garrote (NG) method [1] is a direct shrinkage of OLS through multiplying it by a nonnegative factor  $u = (u_1, ..., u_p)'$ . The NG estimator has the form  $\hat{\beta}_{NG} =$   $(u_1\hat{\beta}_1,\ldots,u_p\hat{\beta}_p)'$ , where u is the solution to the convex quadratic optimization problem

$$\min_{u \ge 0} \left\{ ||Y - X\hat{B}u||^2 + 2\lambda \sum_{j=1}^p u_j \right\}$$
(4)

and  $\hat{B} = \text{diag}(\hat{\beta}_1, ..., \hat{\beta}_p)$ ,  $(\hat{\beta}_1, ..., \hat{\beta}_p)'$  is the OLS estimator, and  $\lambda > 0$  is the tuning parameter.

Xiong [19] showed that the NG estimator can be obtained by directly minimizing some model selection criteria such as Mallows's  $C_p$ , AIC, and BIC. Based on this,  $\lambda$  in (4) can be accordingly chosen as  $\hat{\sigma}^2$  ( $C_p$  and AIC) or  $\hat{\sigma}^2 \log n/2$  (BIC), where  $\hat{\sigma}^2$  is the standard estimator of  $\sigma^2$  based on OLS.

When the covariates are highly correlated, we can use the ridge estimator in (2) as the initial estimator in NG to improve the initial NG [21, 19]. Xiong [19] proposed the following ridge-based NG estimator  $\hat{\beta}_{rNG} = (u_1 \tilde{\beta}_1, \ldots, u_p \tilde{\beta}_p)'$ , where  $\tilde{\beta} = (\tilde{\beta}_1, \ldots, \tilde{\beta}_p)'$  is the ridge estimator with tuning parameter  $\lambda_r$  derived from minimizing GCV (3), u is the solution to

$$\min_{u \ge 0} \left\{ \|Y - X\tilde{B}u\|^2 + 2\lambda \sum_{j=1}^p w_j u_j \right\},\tag{5}$$

and  $\tilde{B} = \text{diag}(\tilde{\beta}_1, ..., \tilde{\beta}_p)$ . Here  $w_j$  in (5) is the (j, j) entry of matrix  $(X'X + \lambda_r I_p)^{-1}(X'X)$ . The selection of  $\lambda$  in (5) is the same as the initial NG method above according to [19], i.e.,  $\hat{\sigma}^2$  or  $\hat{\sigma}^2 \log n/2$ . In our simulations, the function "quadprog" in matlab is used to compute the shrinkage factor u in (4) and (5).

#### 2.4 The lasso and elastic net

The lasso [16] is a method which assigns an  $\ell_1$  penalty to the model and get a sparse solution. The elastic net [24] uses the mixture of  $\ell_1$  and  $\ell_2$  penalty to improve it when the covariates are correlated. Specifically, the elastic net estimatro is the solution to

$$\min_{\beta} \left\{ \|Y - X\beta\|^2 + 2\lambda_1 \sum_{j=1}^p |\beta_j| + \lambda_2 \sum_{j=1}^p \beta_j^2 \right\},\tag{6}$$

where  $\lambda_1$  and  $\lambda_2$  are nonnegative tuning parameters. When  $\lambda_2 = 0$ , the above estimator reduces to the lasso. The two tuning parameters can be selected by cross-validation. In our simulations, to reduce the computational intensity, we set  $\lambda_1 = \lambda_2$  for elastic net and we use R package glmnet, which is based on the coordinate descent algorithm [6], to implement the lasso and elastic net.

#### 2.5 The adaptive lasso

The adaptive lasso [23] solves the problem

$$\min_{\beta} \left\{ ||Y - X\beta||^2 + 2\lambda \sum_{j=1}^p \hat{w}_j \beta_j \right\},\tag{7}$$

where the weights  $\hat{w}_j$ 's are added for reducing the bias of the lasso.

In our comparison, we use R package parcor [26] to compute the adaptive lasso. In this package, they set the weight factor as a function of the lasso estimator:

$$\hat{w}_i = \frac{1}{|\hat{\beta}_i|},$$

where  $\hat{\beta} = (\hat{\beta}_1, \dots, \hat{\beta}_p)'$  is the lasso estimator with the tuning parameter derived from 10-fold cross-validation.

Like lasso, the tuning parameter  $\lambda$  of adalasso is chosen by 10-fold cross-validation. However, as [26] puts, In each of the k-fold cross-validation steps, the weights for adaptive lasso are computed in terms of a lasso fit. This implies that a lasso solution is computational expensive.

#### 2.6 SCAD and MCP

SCAD [3] and MCP [22] are two penalized methods with nonconvex penalties. They are the solutions to

$$\min_{\beta} \left\{ ||Y - X\beta||^2 + P_{\lambda,\gamma}(\beta) \right\},\tag{8}$$

where

$$P_{\lambda,\gamma}'(t) = \lambda \left\{ I(t < \lambda) + \frac{(\gamma \lambda - t)_+}{(\gamma - 1)\lambda} I(t > \lambda) \right\}$$

for SCAD and

$$P'_{\lambda,\gamma}(t) = \left(\lambda - \frac{t}{\gamma}\right)_+$$

for MCP.

In our simulation, we use R package ncvreg to implement SCAD and MCP. This package was developed by [27] based on the coordinate descent algorithm [27, 13]. The tuning parameters  $\lambda$  and  $\gamma$  are chosen as follows [27]: BIC and convexity diagnostics are used to choose an appropriate value of  $\gamma$  and ten-fold cross-validation was then used to choose  $\lambda$  for MCP and SCAD.

## 3 Simulations

In our simulations, we generate data from the model

$$Y_i = \beta_0 + \beta' x_i + \varepsilon_i$$

for i = 1, ..., n with 1000 repetition times, where  $\varepsilon_1, ..., \varepsilon_n$  are i.i.d. from  $N(0, \sigma^2)$ . The vectors  $x_1, ..., x_n$  are i.i.d. from  $N(0, \Sigma)$ , where the (i, j) entry of  $\Sigma$  is  $\rho^{|i-j|}$ .

In this section, all the pictures and charts are exhibited from the data generated from above model. We use the methods in Section 2 to estimate  $\beta$ . For an estimator  $\hat{\beta} = (\hat{\beta}_1, \dots, \hat{\beta}_p)'$ , we compute the mean squared error (MSE)  $E ||\hat{\beta} - \beta||^2$ , the model error (ME)  $E(\hat{\beta} - \beta)'X'X(\hat{\beta} - \beta)$  to show the estimation and prediction performance. We also compute the first kind of incorrect number (IC1) and the second kind of incorrect number (IC2) to show the accuracy of variable selection, where

$$IC1 = \#\{j : \beta_j \neq 0, \hat{\beta}_j = 0\}$$
$$IC2 = \#\{j : \beta_j = 0, \hat{\beta}_j \neq 0\}.$$

All the simulations are implemented via intel core i3-380 (2.53GHz).

#### **3.1** Different correlations

In this subsection, we fix  $\beta_0 = 4$ , and let the true coefficient vector  $\beta$  be (3, 1.5, 0, 0, 2, 0, 0, 0). The situations where the correlation parameter  $\rho$  varies from 0 to 0.99 are considered for three configurations of  $(n, \sigma)$ : Case I:  $n = 40, \sigma = 1$ ; Case II:  $n = 40, \sigma = 3$ ; Case III:  $n = 100, \sigma = 1$ . The corresponding results are shown in Figures 1-3. To make these figures easier to observe, we apply the log transformation to the y axes.

To begin with, the pictures show that for most  $\rho$ , the methods with ability of variable selective perform better than OLS and ridge. However the lasso and elastic net not work well when the  $\rho$  is relatively lower. They always have comparably higher ME, meaning that the prediction of training data is not so accurate.

Then we will alter the condition by making the noise greater or setting more training data. We could observe that the adalasso shows the best accurate of variable selection(lower IC2) when we have enough training data. On the other hand, as a compromise of lasso and ridge, elastic net behaves conservatively and tent to reduce IC1 and thus increase IC2.

#### **3.2** Nearly sparse models

We next consider the performance of these methods when the coefficients are not sparse but some of them are close to 0. In this subsection, n = 1,  $\sigma = 1$ ,  $\rho = 0.5$ , and  $\beta$  is set to (4, 3, 1.5, z, z, 2, z, z, z), where z varies from 0 to 1.5. The results are shown in Figure 4.

According to the result above, in this simulation, there is a turning point for some variable selective methods. Firstly, for OLS and ridge, it is seemingly that they are not sensitive to the changing of parameter and they outperform when z is larger than 0.3. On the other hand, for SCAD, MCP and adaptive lasso, the turning point is approximately 0.3 while for the three kinds of NG, the turning point is about 0.6. However, without obvious turning point, the lasso and elastic net don't perform well in this approximate sparse model.

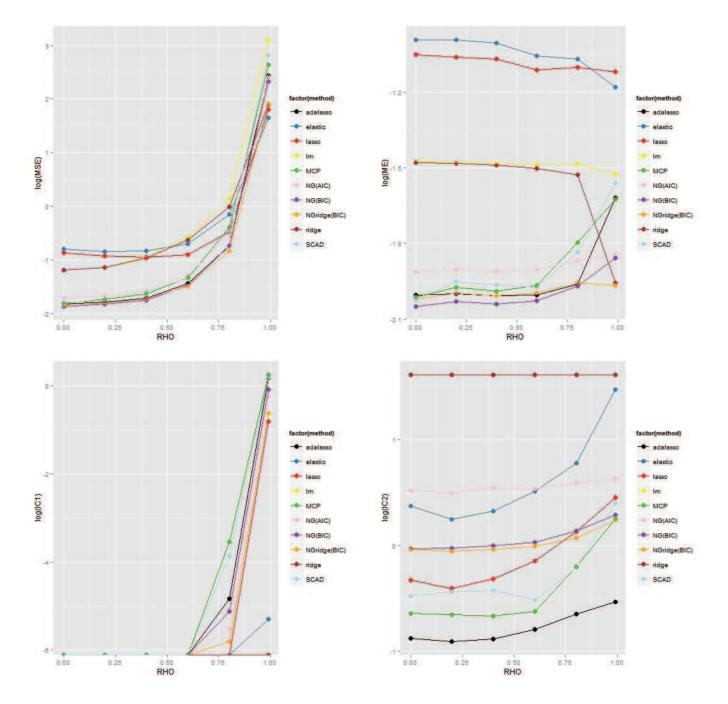


Figure 1:  $n = 40, p = 8, \sigma = 1$ 

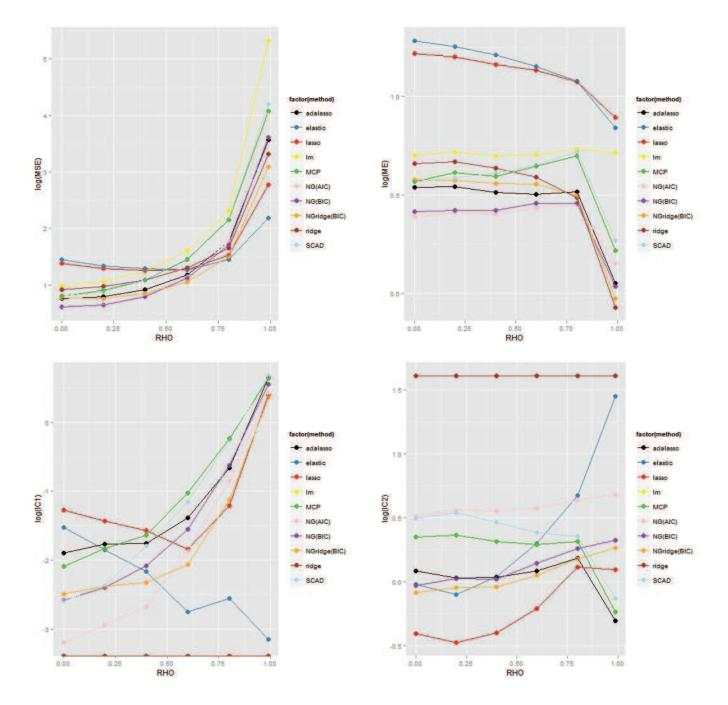


Figure 2:  $n = 40, p = 8, \sigma = 3$ 

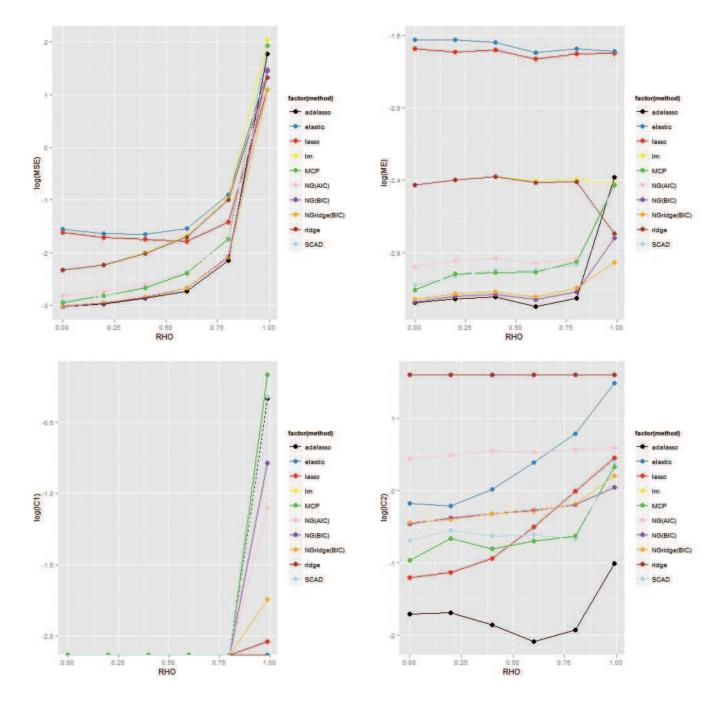


Figure 3:  $n=100, p=8, \sigma=1$ 

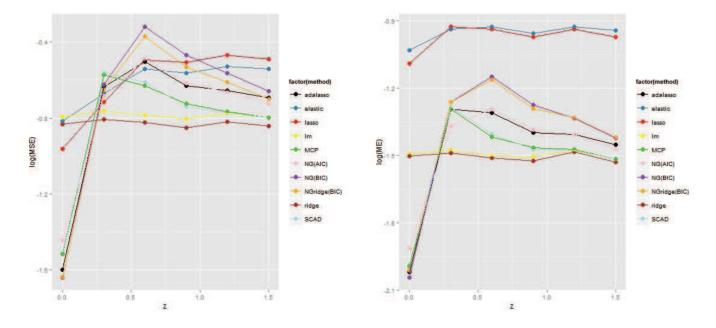


Figure 4:  $n=40, p=8, \sigma=1, \rho=0.5$ 

#### 3.3 Higher dimensions

This subsection compares the performance of these methods for larger p. Here n is set to be 1000 and we fixed the  $\rho$  and  $\sigma$  to 0.5 and 1, respectively. Then we simulate with p varying from 100 to 300 for  $\beta = (1, ..., 1, 0, ..., 0)$ , where the nonzero components in  $\beta$  is 10. The simulation results are displayed in Figure 5.

According to the pictures above, adalasso, SCAD and MCP have advantages overweighing those of other methods in this condition, and they show a good tendency to be more accurate if p increase. However the three kind of NG seems to obtain higher MSE and ME.

Because of the relatively larger amount of data size, almost none of the methods make the first kind of mistake (IC1), which is not presented in the picture above. Moreover, the three kinds of NG may have difficulty finding the real parameter (higher IC2) when the scale of dimension gets higher.

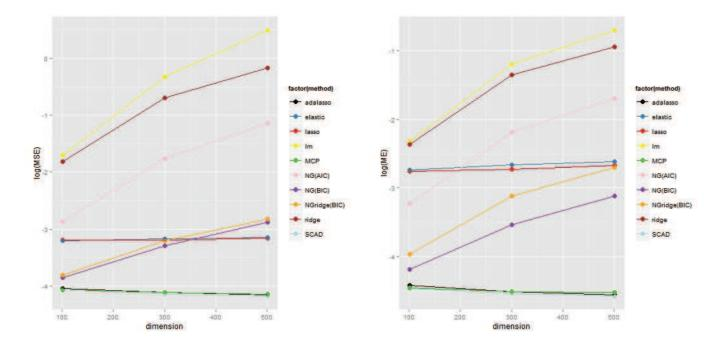


Figure 5:  $n = 1000, \sigma = 1, \rho = 0.5$ 

#### **3.4** Time Cost comparison

To compare the computational time of these methods, we simulate for n = 1000,  $\rho = 0.5$ , and p = 100. The results for time comparison are shown in Figure 6.

# 4 Conclusions

In summary, according to the result of our simulation, we attempt to itemize the properties of all the methods:

#### • OLS and Ridge

OLS and Ridge are the basic methods without the ability of choosing parameters, they are the methods which do not perform well in our simulation except the approximate sparse model.

#### • Lasso and Elastic Net

Lasso and Elastic Net always find it diffecult predicting parameters accurate when  $\rho$  is

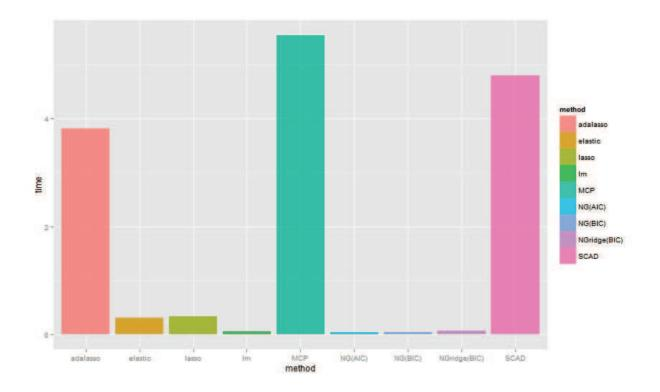


Figure 6:  $n = 1000, p = 100, \sigma = 1, \rho = 0.5$ 

relatively lower. Elastic net present a conservative estimate with lower IC1 and higher IC2.

#### • MCP and SCAD

MCP and SCAD perform well in high dimension condition and tend to estimate with higher IC1 and lower IC2.

#### • Adaptive Lasso

With enough training data(oracle property) and relatively lower noise, adalasso could often select variable accurately. However, it is computational intensive and do not work well with extreme correlation.

#### • Nonegative Garrote(NG)

Three kinds of NG works well with relatively greater noise, but their variable selective ability are damaged when the dimension gets higher. On the other hand, it is obvious that NG(BIC) and NGridge(BIC) are better than NG(AIC).

#### Acknowledgements

Xiong's research is supported partly by the National Natural Science Foundation of China (Grant No. 11271355).

# References

- Breiman L, (1995). Better subset regression using the nonnegative garrote[J]. Technometrics, 37(4): 373-384.
- [2] Efron, B., Hastie, T., Johnstone, I. and Tibshirani, R. (2004), Least Angle Regression, The Annals of Statistics, 32, 407–451.
- [3] Fan, J. and Li, R. (2001) Variable selection via nonconcave penalized likelihood and its oracle properties. Journal of the American Statistical Association 96.456: 1348-1360.
- [4] Fan, J. and Lv, J. (2008). Sure independence screening for ultrahigh dimensional feature space (with discussion). Journal of the Royal Statistical Society, Ser. B 70 849–911.
- [5] Fan, J. and Song, R. (2010) Sure independence screening in generalized linear models with NP-dimensionality *The Annals of Statistics*, **38**, 3567–3604.
- [6] Friedman, J., Hastie, T., Hofling, H. and Tibshirani, R. (2007), Pathwise Coordinate Optimization, *The Annals of Applied Statistics*, 1, 302–332.
- [7] Fu, W. J. (1998), Penalized Regressions: The Bridge versus the LASSO, Journal of Computational and Graphical Statistics, 7, 397–416.
- [8] Golub, G. H., Heath, M., and Wahba, G. (1979), Generalized Cross-Validation as a Method for Choosing a Good Ridge Parameter, Technometrics, 21, 215–223.

- [9] Grandvalet, Y. (1998), Least Absolute Shrinkage is Equivalent to Quadratic Penalization, In: Niklasson, L., Bodén, M., Ziemske, T. (eds.), ICANN'98. Vol.1 of Perspectives in Neural Computing, Springer, 201–206.
- [10] Hall, P. and Miller, H. (2009). Using generalized correlation to effect variable selection in very high dimensional problems. *Journal of Computational and Graphical Statistics* 18 533–550.
- [11] Hoerl, A. E. and Kennard, R. W. Ridge regression: Biased estimation for nonorthogonal problems[J]. Technometrics, 1970, 12(1): 55-67.
- [12] Li, G., Peng, H., Zhang, J., and Zhu, L. (2012). Robust rank correlation based screening. The Annals of Statistics 40 1846–1877.
- [13] Mazumder, R., Friedman, J. and Hastie, T. (2011), SparseNet: Coordinate Descent with Non-Convex Penalties, Journal of the American Statistical Association, 106, 1125–1138.
- [14] Osborne, M. R., Presnell, B. and Turlach, B. (2000), On the LASSO and Its Dual, Journal of Computational and Graphical Statistics, 9, 319–337.
- [15] Schifano, E. D., Strawderman, R. and Wells, M. T. (2010), Majorization-Minimization Algorithms for Nonsmoothly Penalized Objective Functions, *Electronic Journal of Statistics*, 23, 1258–1299.
- [16] Tibshirani R. (1996) Regression shrinkage and selection via the lasso. Journal of the Royal Statistical Society. Series B (Methodological), 267-288.
- [17] Wang, H. (2009). Forward regression for ultra-high dimensional variable screening. Journal of the American Statistical Association 104 1512–1524.
- [18] Wu, T. and Lange, K. (2008), Coordinate Descent Algorithm for Lasso Penalized Regression, The Annals of Applied Statistics, 2, 224–244.
- [19] Xiong, S. (2010) Some notes on the nonnegative garrote. Technometrics 52: 349–361.

- [20] Xiong, S. (2014). Better subset regression. *Biometrika* 101. 71–84.
- [21] Yuan, M., and Lin, Y. (2007), On the Nonnegative Garrote Estimator, Journal of the Royal Statistical Society, Series B, 69, 143-161.
- [22] Zhang. C-H. (2010), Nearly Unbiased Variable Selection under Minimax Concave Penalty, *The Annals of Statistics*, 38, 894–942.
- [23] Zou H., (2006) The adaptive lasso and its oracle properties. Journal of the American statistical association, 101(476): 1418-1429.
- [24] Zou H, Hastie T. (2005) Regularization and variable selection via the elastic net. Journal of the Royal Statistical Society: Series B (Statistical Methodology), , 67(2): 301-320.
- [25] Zou, H. and Li, R. (2008), One-step Sparse Estimates in Nonconcave Penalized Likelihood Models, *The Annals of Statistics*, 36, 1509–1533.
- [26] N. Kraemer, J. Schaefer, A.-L. Boulesteix (2009)Regularized Estimation of Large-Scale Gene Regulatory Networks using Gaussian Graphical Models, BMC Bioinformatics, 10:384
- [27] Breheny, P. and Huang, J. (2011) Coordinate descent algorithms for nonconvex penalized regression, with applications to biological feature selection. Ann. Appl. Statist., 5: 232-253