Improved $f_{D_{(s)}^*}$, $f_{B_{(s)}^*}$ and f_{B_c} from QCD Laplace sum rules

Stephan Narison

Laboratoire Univers et Particules de Montpellier, CNRS-IN2P3, Case 070, Place Euqène Bataillon, 34095 - Montpellier, France.

Anticipating future precise measurements of the D- and B-like (semi-)leptonic and hadronic decays for alternative determinations of the CKM mixing angles, we pursue our program on the D and B-like mesons by improving the estimates of $f_{D_s^*}$ and $f_{B_{(s)}^*}$ (analogue to f_{π}) by using the well-established (inverse) Laplace sum rules (LSR) and/or their suitable ratios less affected by the systematics, which are known to N2LO pQCD and where the complete d=6 non-perturbative condensate contributions are included. The convergence of the PT series is analyzed by an estimate of the N3LO terms based on geometric growth of the coefficients. In addition to the standard LSR variable τ and the QCD continuum threshold t_c stability criteria, we extract our optimal results by also requiring stability on the variation of the arbitrary QCD subtraction point μ which reduces the errors in the analysis. We complete the study of the open bottom states by an estimate of f_{B_c} . Our results summarized in Tables 3 and 4 are compared with some other recent sum rules and lattice estimates.

 $Keywords\colon \textsc{QCD}$ spectral sum rules; Non-pertubative calculations; Leptonic decays of mesons

Pac numbers: 11.55.Hx, 12.38.Lg, 13.20-v

1. Introduction

The meson decay constants f_P , f_V are of prime interests for understanding the realizations of chiral symmetry in QCD and for controlling the meson (semi-)leptonic decay widths, hadronic couplings and form factors. In addition to the well-known values of $f_\pi = 130.4(2)$ MeV and $f_K = 156.1(9)$ MeV which control the light flavour chiral symmetries, $f_{\pi}^{1,2}$ it is also desirable to extract the ones of the heavy-light charm and bottom quark systems with high-accuracy. This program has been initiated by the recent predictions of $f_{D_{(s)}}$, $f_{B_{(s)}}$ and their scalar mesons analogue from QCD spectral sum rules $(QSSR)^{7,8}$ which are improved predictions of earlier estimates $f_{\pi}^{1,2}$ is since the pioneering work of Novikov et al. $f_{\pi}^{1,2}$ Here, these decay constants are normalized through the matrix element:

$$\langle 0|J_P(x)|P\rangle = f_P M_P^2 : J_P(x) \equiv (m_q + M_Q)\bar{q}(i\gamma_5)Q ,$$

$$\langle 0|J_V^{\mu}(x)|V\rangle = f_V M_V \epsilon^{\mu} : J_V^{\mu}(x) \equiv \bar{q}\gamma_{\mu}Q ,$$
 (1)

 $^{^{\}rm a} {\rm For}$ reviews where complete references can be found, see e.g: $^{9-15}$

^bFor a recent review, see e.g.^{9,32}

where: ϵ_{μ} is the vector polarization; $J_{P}(x)$ (resp $J_{V}^{\mu}(x)$) are the local heavy-light pseudoscalar (resp. vector) current; $q \equiv d, c$; $Q \equiv c, b$; $P \equiv D, B, B_{c}, V \equiv D^{*}, B^{*}$ and where f_{P}, f_{V} are related to the leptonic widths $\Gamma[P(V) \rightarrow l^{+}\nu_{l}]$. The associated two-point correlators are:

$$\psi_{P}(q^{2}) = i \int d^{4}x \ e^{iq.x} \langle 0|TJ_{P}(x)J_{P}(0)^{\dagger}|0\rangle ,$$

$$\Pi_{V}^{\mu\nu}(q^{2}) = i \int d^{4}x \ e^{iq.x} \langle 0|TJ_{V}^{\mu}(x)J_{V}^{\nu}(0)^{\dagger}|0\rangle$$

$$= -\left(g^{\mu\nu} - \frac{q^{\mu}q^{\nu}}{q^{2}}\right) \Pi_{V}^{T}(q^{2}) + \frac{q_{\mu}q_{\nu}}{q^{2}} \Pi_{V}^{L}(q^{2}) ,$$
(2)

where one notes that $\Pi^T(q^2)$ has more power of q^2 than the transverse two-point function used in the current literature for $m_q = m_Q$ in order to avoid mass singularities at $q^2 = 0$ if one of the quark masses goes to zero, while $\Pi_V^{\mu\nu}(q^2)$ (vector correlator) and $\psi^S(q^2)$ (scalar correlator) are related each other through the Ward identities:

$$q_{\mu}q_{\nu}\Pi_{V}^{\mu\nu}(q^{2}) = \psi_{S}(q^{2}) - \psi_{S}(0) , \qquad (3)$$

where to lowest order the perturbative part of $\psi_S(0)$ reads:

$$\psi_S(0)|_{PT} = \frac{3}{4\pi^2} (M_Q - m_q) \left(M_Q^3 Z_Q - m_q^3 Z_q \right) , \qquad (4)$$

with:

$$Z_i = \left(1 - \log \frac{M_i^2}{\mu^2}\right) \left(1 + \frac{10}{3}a_s\right) + \frac{2}{3}a_s \log^2 \frac{M_i^2}{\mu^2} , \qquad (5)$$

where $i \equiv Q, q$; μ is the QCD subtraction constant and $a_s \equiv \alpha_s/\pi$ is the QCD coupling. This PT contribution which is present here has to be added to the well-known non-perturbative contribution:

$$\psi_S(0)|_{NP} = -(M_Q - m_q)\langle \bar{Q}Q - \bar{q}q \rangle , \qquad (6)$$

for absorbing mass singularities appearing during the evaluation of the PT twopoint function, a point often bypassed in the existing literature. Here, we extend the previous analysis of $^{3-6}$ to the case of the $D_{(s)}^*$, $B_{(s)}^*$ and B_c well observed mesons which have been respectively estimated earlier in 10,34 while f_{B_c} has been also reestimated in $^{35-37}$ The method used here will be similar to that in $^{3-5}$ which are the companion papers of this work. For improving the extraction of the decay constants $f_{D_{(s)}^*}$ and $f_{B_{(s)}^*}$, we shall choose to work with some suitable ratios:

$$\mathcal{R}_{V/P} \equiv \frac{\mathcal{L}_V(\tau_V)}{\mathcal{L}_P(\tau_P)} , \qquad (7)$$

of the well established (inverse) Laplace sum rules c,d :

$$\mathcal{L}_{P,V}(\tau,\mu) = \int_{(m_q + M_Q)^2}^{t_c} dt \ e^{-t\tau} \frac{1}{\pi} \text{Im} \left[\psi_P, \Pi_V^T \right] (t,\mu) \ , \tag{8}$$

in order to minimize the systematics of the approach, the effects of heavy quark masses and the continuum threshold uncertainties which are one of the main sources of errors in the determinations of the decay constants. $\tau_{V,P}$ denotes the value of τ sum rule variable at which each individual sum rule is optimized (minimum or inflexion point). In general, $\tau_V \neq \tau_P$ as we shall see later on which requires some care for a precise determination of the ratio of decay constants. This ratio of sum rule has lead to a successful prediction of the SU(3) breaking ratio of decay constants f_{P_s}/f_P^{43} such that, from it, we expect to extract precise values of the ratio f_V/f_P in this paper.

2. QCD expression of the (inverse) Laplace Sum Rule

The QCD expression of the Laplace sum rule $\mathcal{L}_P(\tau,\mu)$ in the pseudoscalar channel has been already given in^{3,4} for full QCD including N2LO perturbative QCD corrections and contributions of non-perturbative condensates up to the complete d=6 dimension condensates and will not be repeated here ^e.

• To order α_s^2 , the QCD theoretical side of the LSR for the vector channel reads, in terms of the on-shell heavy quark mass M_Q and for $m_d = 0$:

$$\mathcal{L}_{V}(\tau) = \int_{M_{Q}^{2}}^{\infty} dt \, e^{-t\tau} \frac{1}{\pi} \text{Im} \Pi_{V}^{T}(t) \big|_{PT} - \frac{\langle \alpha_{s} G^{2} \rangle}{12\pi} e^{-z} \\
- \left\{ \left[1 + 2a_{s} \left[1 + (1 - z) \left(\ln \nu^{2} \tau + \frac{4}{3} \right) \right] \right] e^{-z} \right. \\
- 2a_{s} \Gamma(0, z) \right\} \left(\frac{\overline{m}_{Q}}{M_{Q}} \right)^{2} \overline{m}_{Q} \langle \bar{d}d \rangle + \tau \, e^{-z} \left\{ \frac{z}{4} M_{Q} M_{0}^{2} \langle \bar{d}d \rangle \right. \\
+ \left. \frac{2}{9} \left(1 + z - \frac{z^{2}}{8} \right) \langle \bar{d}jd \rangle + \left(1 + 10z - 15z^{2} \right) \frac{\langle g^{3} G^{3} \rangle}{8640\pi^{2}} \right. \\
+ \left[15\tilde{L}(8 + 8z - z^{2}) - 11 + 124z - 200z^{2} \right] \frac{\langle j^{2} \rangle}{6480\pi^{2}} \right\}, \tag{9}$$

where:

$$\frac{1}{\pi} \text{Im} \Pi_V^T(t) \Big|_{PT} = \frac{1}{8\pi^2} \Big[t(1-x)^2 (2+x) + a_s R_{1v} + a_s^2 R_{2v} \Big] , \qquad (10)$$

 $^{^{}m c}$ We use the terminology : inverse Laplace sum rule instead of Borel sum rule as it has been demonstrated in 38 that its QCD radiative corrections satisfy these properties.

^dOne can also work with moment sum rules like in^{3–5} or with τ -decay like finite energy sum rules^{39,40} inspired from τ -decay^{41,42} but these different sum rules give approximately the same results as the one from (inverse) Laplace sum rules.

eNote an infortunate missprint of $1/\pi$ in front of ${\rm Im}\psi(t)$ in Ref.^{3,4}

with: $z \equiv M_Q^2 \tau$; $x \equiv M_Q^2 / t$; $a_s \equiv \alpha_s / \pi$; $\tilde{L} \equiv \ln(\mu M_Q \tau) + \gamma_E$: $\gamma_E = 0.577215...$; μ is an arbitrary subtraction point.

- R_{1v} is the α_s corrections obtained by 14,17,44,45 and R_{2v} is the α_s^2 -term obtained semi-analytically in. 44,45 R_{1v} and R_{2v} are available as a Mathematica package program Rvs.m. We consider as a source of errors an estimate of the N3LO assuming a geometric growth of the PT series 46 which mimics the phenomenological $1/q^2$ dimension-two term which parametrizes the large order terms of PT series. $^{47-50}$
 - The contribution up to the d=4 gluon condensate:

$$\langle \alpha_s G^2 \rangle \equiv \langle \alpha_s G^a_{\mu\nu} G^{\mu\nu}_a \rangle , \qquad (11)$$

of the d = 5 mixed condensate:

$$\langle \bar{q}Gq \rangle \equiv \langle \bar{q}g\sigma^{\mu\nu}(\lambda_a/2)G^a_{\mu\nu}q \rangle = M_0^2 \langle \bar{q}q \rangle$$
 (12)

and d = 6 quark condensates:

$$\langle \bar{d}jd\rangle \equiv \langle \bar{d}g\gamma_{\mu}D^{\mu}G_{\mu\nu}\frac{\lambda_{a}}{2}d\rangle = g^{2}\langle \bar{d}\gamma_{\mu}\frac{\lambda_{a}}{2}d\sum_{q}\bar{q}\gamma_{\mu}\frac{\lambda_{a}}{2}q\rangle$$

$$\simeq -\frac{16}{9}(\pi\alpha_{s})\ \rho\langle\bar{d}d\rangle^{2},\tag{13}$$

after the use of the equation of motion have been obtained originally by NSV2Z³³.

• The contribution of the d=6 gluon condensates:

$$\langle g^3 G^3 \rangle \equiv \langle g^3 f_{abc} G^a_{\mu\nu} G^b_{\nu\rho} G^c_{\rho\mu} \rangle ,$$

$$\langle j^2 \rangle \equiv g^2 \langle (D_\mu G^a_{\nu\mu})^2 \rangle = g^4 \langle \left(\sum_q \bar{q} \gamma_\nu \frac{\lambda^a}{2} q \right)^2 \rangle$$

$$\simeq -\frac{64}{3} (\pi \alpha_s)^2 \rho \langle \bar{d}d \rangle^2 , \tag{14}$$

after the use of the equation of motion which are not included in the expressions given by 56,57 have been deduced from the expressions given by 17 (Eqs. II.4.28 and Table II.8) $\rho \simeq 3-4$ measures the deviation from the vacuum saturation estimate of the d=6 four-quark condensates. $^{51-55}$

- One can notice that the gluon condensate G^2 and G^3 contributions flip sign from the pseudoscalar to the vector channel while there is an extra $m_Q M_0^2 \langle \bar{d}d \rangle$ term with a positive contribution in the pseudoscalar channel. We shall see in Fig. 1 that these different signs transform the minimum in τ for the pseudoscalar channel into an inflexion point for the vector one.
- The α_s correction to $\langle \bar{d}d \rangle$, in the \overline{MS} -scheme, comes from, ⁵⁶ where the running heavy quark mass \overline{m}_Q enters into this expression.
 - Using the known relation between the running $\bar{m}_Q(\mu)$ and on-shell mass M_Q

in the \overline{MS} -scheme to order α_s^2 : 58-66

$$M_Q = \overline{m}_Q(\mu) \left[1 + \frac{4}{3} a_s + (16.2163 - 1.0414n_l) a_s^2 + \ln \left(\frac{\mu}{M_Q} \right)^2 \left(a_s + (8.8472 - 0.3611n_l) a_s^2 \right) + \ln^2 \left(\frac{\mu}{M_Q} \right)^2 (1.7917 - 0.0833n_l) a_s^2 \dots \right],$$
(15)

for n_l light flavours, one can express all terms of the previous sum rules with the running mass $\overline{m}_Q(\mu)$. It is clear that, for some non-perturbative terms which are known to leading order of perturbation theory, one can use either the running or the pole mass. However, we shall see that this distinction does not affect, in a visible way, the present result, within the accuracy of our estimate, as the non-perturbative contributions are relatively small though vital in the analysis.

Table 1. QCD input parameters: the original errors for $\langle \alpha_s G^2 \rangle$, $\langle g^3 G^3 \rangle$ and $\rho \langle \bar{q}q \rangle^2$ have been multiplied by about a factor 3 for a conservative estimate of the errors (see also the text).

Values	Ref.
0.325(8)	41, 42, 51, 67, 68
1261(12) MeV	$average^{68-73}$
4177(11) MeV	average ^{68–71}
$(253 \pm 6) \text{ MeV}$	$9,39,\bar{40},74-76$
$(0.8 \pm 0.2) \text{ GeV}^2$	52-54,77-80
	51, 55, 69 – 71, 81 – 90
$(8.2 \pm 2.0) \text{ GeV}^2 \times \langle \alpha_s G^2 \rangle$	69-71
$(5.8 \pm 1.8) \times 10^{-4} \text{ GeV}^6$	51-55
	9, 39, 40, 74 – 76, 91
$(0.74_{-0.12}^{+0.34})$	9,92,93
	0.325(8) 1261(12) MeV 4177(11) MeV (253 ± 6) MeV (0.8 ± 0.2) GeV ² (7 ± 3) × 10 ⁻² GeV ⁴ (8.2 ± 2.0) GeV ² × $\langle \alpha_s G^2 \rangle$ (5.8 ± 1.8) × 10 ⁻⁴ GeV ⁶ (0.114 ± 0.006) GeV

3. QCD input parameters

The QCD parameters which shall appear in the following analysis will be the charm and bottom quark masses $m_{c,b}$ (we shall neglect the light quark masses $q \equiv u, d$), the light quark condensate $\langle \bar{q}q \rangle$, the gluon condensates $\langle \alpha_s G^2 \rangle$ and $\langle g^3 G^3 \rangle$ the mixed condensate $\langle \bar{q}Gq \rangle$ defined in Eq. (11) to Eq. (14) and the four-quark condensate $\rho \alpha_s \langle \bar{q}q \rangle^2$, where $\rho \simeq 3-4$ indicates the deviation from the four-quark vacuum saturation. Their values are given in Table 2.

• We shall work with the running light quark condensates and masses. They

read:

$$\langle \bar{q}q \rangle(\tau) = -\hat{\mu}_q^3 \left(-\beta_1 a_s\right)^{2/\beta_1} / C(a_s)$$

$$\langle \bar{q}Gq \rangle(\tau) = -M_0^2 \hat{\mu}_q^3 \left(-\beta_1 a_s\right)^{1/3\beta_1} / C(a_s) ,$$

$$\overline{m}_s(\tau) = \frac{\hat{m}_s}{\left(-\text{Log}\sqrt{\tau}\Lambda\right)^{2/-\beta_1}} C(a_s) ,$$
(16)

where $\beta_1 = -(1/2)(11 - 2n_f/3)$ is the first coefficient of the β function for n_f flavours; $a_s \equiv \alpha_s(\tau)/\pi$; $\hat{\mu}_q$ is the spontaneous RGI light quark condensate. The QCD correction factor $C(a_s)$ in the previous expressions is numerically: 7

$$C(a_s) = 1 + 0.8951a_s + 1.3715a_s^2 + \dots : n_f = 3 ,$$

= $1 + 1.1755a_s + 1.5008a_s^2 + \dots : n_f = 5 ,$ (17)

which shows a good convergence. We shall use:

$$\alpha_s(M_\tau) = 0.325(8) \Longrightarrow \alpha_s(M_Z) = 0.1192(10)$$
 (18)

from τ -decays, 41,42,51 which agree perfectly with the world average 2012: 67,68

$$\alpha_s(M_Z) = 0.1184(7) \ . \tag{19}$$

The value of the running $\langle \bar{q}q \rangle$ condensate is deduced from the well-known GMOR relation:

$$(m_u + m_d)\langle \bar{u}u + \bar{d}d \rangle = -m_\pi^2 f_\pi^2 \,, \tag{20}$$

where $f_{\pi} = 130.4(2) \text{ MeV}^{1,2}$ and the value of $(\overline{m}_u + \overline{m}_d)(2) = (7.9 \pm 0.6) \text{ MeV}$ obtained in^{39,40} which agrees with the PDG in⁶⁸ and lattice averages in.⁹⁸ Then, we deduce the RGI light quark spontaneous mass $\hat{\mu}_q$ given in Table 2.

- For the heavy quarks, we shall use the running mass and the corresponding value of α_s evaluated at the scale μ . These sets of correlated parameters are given in Table 2 for different values of μ and for a given number of flavours n_f .
- For the $\langle \alpha_s G^2 \rangle$ condensate, we have the enlarged the original error by a factor about 3 in order to have a conservative result and to recover the original SVZ estimate and the alternative extraction in 72,73 from charmonium sum rules which we consider as the most reliable channel for extracting phenomenologically this condensate. However, a direct comparison of this range of values obtained within short QCD series (few terms) with the one from lattice calculations 94 obtained within a long QCD series remains to be clarified. 95
- To be conservative, we have also enlarged the original error on the value of the SU(3) breaking condensate $\kappa \equiv \langle \bar{s}s \rangle / \langle \bar{d}d \rangle$ given in 92,93 to recover the central value 1.08 from lattice calculation. 99
- Some other estimates of the gluon and four-quark condensates using τ -decay and $e^+e^- \to I=1$ hadrons data can be found in.^{100–103} Due to the large uncertainties induced by the different resummations of the QCD series and by the less-controlled effects of some eventual duality violation, we do not consider explicitly these values in the following analysis. However, we shall see later on that the

effects of the gluon and four-quark condensates on the values of the decay constants are almost negligible though they play an important rôle in the stability analysis.

Table 2. $\alpha_s(\mu)$ and correlated values of $\overline{m}_Q(\mu)$ used in the analysis for different values of the subtraction scale μ . The error in $\overline{m}_Q(\mu)$ has been induced by the one of $\alpha_s(\mu)$ to which one has added the error on their determination given in Table 2.

Input for $f_{D_{(s)}^*}: n_f = 4$			
$\mu[\text{GeV}]$	$\alpha_s(\mu)$		$\overline{m}_c(\mu)[\text{GeV}]$
1	0.4896(223)		1.422(12)
Input: $\overline{m}_c(m_c)$	0.4084(144)		1.26
1.4	0.3804(125)		1.206(2)
1.45	0.3725(116)		1.191(4)
1.5	0.3649(110)		1.176(5)
1.55	0.3579(105)		1.162(6)
1.6	0.3513(101)		1.148(5)
2	0.3120(77)		1.069(9)
2.5	0.2812(61)		1.005(10)
Input for $f_{B_{(s)}^*}$: $n_f = 5$			
$\mu[GeV]$	$\alpha_s(\mu)$	$\overline{m}_b(\mu)[\text{GeV}]$	
3	0.2590(26)	4.474(4)	
Input: $\overline{m}_b(m_b)$	0.2320(20)	4.177	
4.5	0.2267(2)	4.119(1)	
5	0.2197(18)	4.040(1)	
6	0.2085(16)	3.914(2)	
7	0.2000(15)	3.816(3)	
Input for f_{B_c} : $n_f = 5$			
$\mu [\mathrm{GeV}]$	$\alpha_s(\mu)$	$\overline{m}_b(\mu)[\text{GeV}]$	$\overline{m}_c(\mu)[\text{GeV}]$
3.5	0.2460(20)	4.328(8)	0.928(20)
Input: $\overline{m}_b(m_b)$	0.2320(20)	4.177	0.898(20)
5.5	0.2140(10)	3.973(2)	0.858(19)
6.5	0.2040(20)	3.862(2)	0.836(18)
7	0.2000(15)	3.816(3)	0.828(18)
7.5	0.1964(24)	3.775(4)	0.819(18)
8	0.1931(14)	3.737(4)	0.811(18)
9	0.1875(13)	3.672(4)	0.798(17)
10	0.1827(13)	3.616(5)	0.787(17)
11	0.1786(12)	3.567(5)	0.777(17)

4. Parametrization of the spectral function and Stability criteria

• We shall use the Minimal Duality Ansatz (MDA) for parametrizing the spectral

function:

$$\frac{1}{\pi} \operatorname{Im} \psi_P(t) \simeq f_P^2 M_P^4 \delta(t - M_P^2) + \text{"QCD cont."} \theta(t - t_c^P) ,$$

$$\frac{1}{\pi} \operatorname{Im} \Pi_V^T(t) \simeq f_V^2 M_V^2 \delta(t - M_V^2) + \text{"QCD cont."} \theta(t - t_c^V),$$
(21)

where $f_{P,V}$ are the decay constants defined in Eq. (1) and the higher states contributions are smeared by the "QCD continuum" coming from the discontinuity of the QCD diagrams and starting from a constant threshold t_c^P , t_c^V which is independent on the subtraction point μ in this standard minimal model. However, an eventual μ -dependence of t_c as used in some model⁵⁷ should be included in the conservative range of t_c used our analysis. One should notice that this MDA with constant t_c describes quite well the properties of the lowest ground state as explicitly demonstrated in^{3,4} and in various examples, while it has been also successfully tested in the large N_c limit of QCD in.^{104,105}

- Ref.^{3,4} has explicitly tested this simple model by confronting the predictions of the integrated spectral function within this simple parametrization with the full data measurements. One can notice in Figs. 1 and 2 of Ref.^{3,4} the remarkable agreement of the model predictions and of the measured data of the J/ψ charmonium and Υ bottomium systems for a large range of the Laplace sum rule variable τ . Though it is difficult to estimate with precision the systematic error related to this simple model, this feature indicates the ability of the model for reproducing accurately the data. We expect that the same feature is reproduced for the open-charm and beauty vector meson systems where complete data are still lacking.
- In order to extract an optimal information for the lowest resonance parameters from this rather crude description of the spectral function and from the approximate QCD expression, one often applies the stability criteria at which an optimal result can be extracted. This stability is signaled by the existence of a stability plateau, an extremum or an inflexion point versus the changes of the external sum rule variables τ and t_c where the simultaneous requirement on the dominance over the continuum contribution and on the convergence of the OPE is satisfied. This optimization criterion demonstrated in series of papers by Bell-Bertmann^{88–90} in the case of τ by taking the examples of harmonic oscillator and charmonium sum rules and extended to the case of t_c in^{9,10} gives a more precise meaning of the so-called "sum rule window" originally discussed by SVZ^{7,8} and used in the sum rules literature. Similar applications of the optimization method to the pseudoscalar D and B open meson states have been successful when compared with results from some other determinations as discussed in Ref. ^{3,4} and reviewed in ^{9,10,106} and in some other recent reviews ^{1,2,98} quoted in the present paper.
- In this paper, we shall add to the previous well-known stability criteria, the one associated to the requirement of stability versus the arbitrary subtraction constant μ often put by hand in the current literature and which is often the source of large errors from the PT series in the sum rule analysis. Indeed, the choice of the

5. The decay constant f_{D^*}

5.1. The ratio f_{D^*}/f_D

We start by showing in Fig. 1, the τ -behaviour of the decay constants f_{D^*} and f_D at given value of the subtraction point $\mu = m_c$ for different values of the continuum threshold t_c . We have assumed that:

$$\sqrt{t_c^{D^*}} - \sqrt{t_c^D} \simeq M_{D^*} - M_D = 140.6 \text{ MeV}.$$
 (22)

for the vector and pseudoscalar channels. For the pseudoscalar channel, we have used the expression in Eq. (20) of 3,4 consistently truncated at the same order of PT and NP series as the one in Eq. (9) for the vector channel. One can notice in Fig. 1 that working directly with the ratio in Eq. (7) by taking the same value $\tau_V = \tau_P$ is inaccurate as the two sum rules $\mathcal{L}_V(\tau)$ and $\mathcal{L}_P(\tau)$ are not optimized at the same value of τ (minimum for f_D and inflexion point for f_{D^*}). Therefore, for a given value of t_c , we take separately the value of each sum rule at the corresponding value of τ where they present minimum and/or inflexion point and then take their ratio. For a given μ , the optimal result corresponds to the mean obtained in range of values of t_c where one starts to have a τ -stability ($t_c \simeq 5.6 - 5.7 \text{ GeV}^2$ for $\tau \simeq 0.6 \text{ GeV}^{-2}$) and a t_c -stability ($t_c \simeq 9.5 \sim 10.5 \text{ GeV}^2$ for $\tau \simeq 0.8 \text{ GeV}^{-2}$). Now, we look for the μ -stability by plotting versus μ the previous optimal ratio f_{D^*}/f_D in the variables τ and t_c . The results are shown in Fig. 2. We obtain a minimum for $\mu = (1.5 \pm 0.1) \text{ GeV}$ which is about the average 1.5 GeV of 56 and 1.84 GeV used in. 57 At this minimum, we deduce the final result:

$$f_{D^*}/f_D = 1.218(6)_{t_c}(27)_{\tau}(23)_{svz}(4)_{\mu}$$

= 1.218(36) (23)

where the error from the QCD expression within the SVZ expansion is the quadratic sum of

$$(23)_{svz} = (7)_{\alpha_s}(2)_{\alpha_s^3}(3)_{m_c}(0)_{\langle \bar{d}d\rangle}(18)_{\langle \alpha_s G^2\rangle}$$
$$(12)_{\langle \bar{d}Gd\rangle}(0)_{\langle q^3 G^3\rangle}(1)_{\langle \bar{d}d\rangle^2}.$$
 (24)

To be more conservative, we have multiplied by a factor 2 the error due to the choice of the subtraction point μ . One can notice that the largest error comes from τ which is due to the inaccurate localization of the inflexion point. The error due to t_c is smaller as expected in the determination of the ratio which is not the case for the direct extraction of the decay constants. The errors due to $\langle \alpha_s G^2 \rangle$ and $\langle \bar{d}Gd \rangle$ are large due to the opposite sign of their contributions in the vector and pseudoscalar channels which add when taking the ratio.

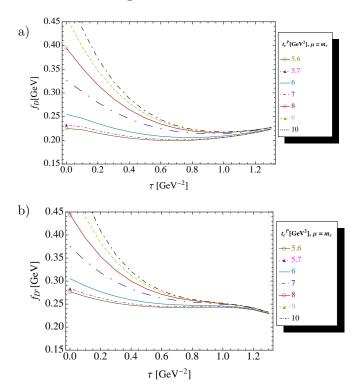


Fig. 1. a) τ -behaviour of f_D from \mathcal{L}_P for different values of t_c , at a given value of the subtraction point $\mu = m_c$; b) the same as in a) but for f_{D^*} from \mathcal{L}_V .

5.2. Estimate of f_{D^*}

Using the value $f_D = 204(6)$ MeV (Table 8 of^{3,4}) obtained under a similar strategy and the ratio in Eq. (23), we deduce:

$$f_{D^*} = 248.5(10.4) \text{ MeV} ,$$
 (25)

where the errors have been added quatratically.

One can also extract directly f_{D^*} using the analysis of Fig. 1b and a similar strategy as the one used for extracting the ratio f_{D^*}/f_D . The μ behaviour of the optimal

Improved $f_{D_{(s)}^*}$, $f_{B_{(s)}^*}$ and f_{B_c} from QCD Laplace sum rules 1

au and t_c result is given in Fig. 3. A minimum is also obtained for $\mu \simeq 1.5$ GeV at which we deduce:

$$f_{D^*} = 253.5(11.5)_{t_c}(5.7)_{\tau}(13)_{svz}(1)_{\mu} \text{ MeV}$$

= 253.5(18.3) MeV, (26)

with:

$$(13)_{svz} = (0.5)_{\alpha_s} (12.3)_{\alpha_s^3} (0.6)_{m_c} (3.8)_{\langle \bar{d}d \rangle} (1.8)_{\langle \alpha_s G^2 \rangle}$$

$$(1.4)_{\langle \bar{d}Gd \rangle} (0.4)_{\langle g^3 G^3 \rangle} (0.4)_{\langle \bar{d}d \rangle^2} , \qquad (27)$$

where again the error due to μ has been mutiplied by a factor 2 for a more conservative error ^g. Our final result will be the mean of the two determinations in Eqs. (25) and (26) which is:

$$\langle f_{D^*} \rangle = 249.7(10.5)(1.2)_{syst} \text{ MeV}$$

= 250(11) MeV, (28)

where the 1st error comes from the most precise determination and the 2nd one from the distance of the mean value to it. This result is inside the range of the recent sum rules results from^{56,57} but lower than the unique available lattice value:¹¹² $f_{D^*} = 278(16)$ MeV where an independent estimate from some other lattice groups is required.

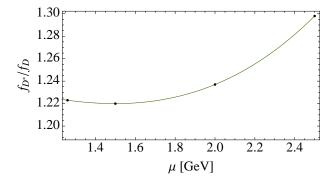


Fig. 2. Values of f_{D^*}/f_D at different values of the subtraction point μ .

gIn the remaining part of the paper, we shall systematically multiply the error due to μ by a factor 2 for a conservative estimate of this source of error. The original errors due to t_c and τ are already conservative because the associated stability criteria correspond to large ranges of these parameters.

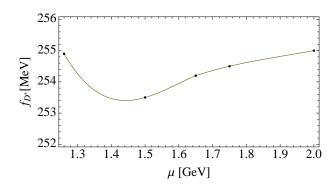


Fig. 3. Values of f_{D^*} at different values of the subtraction point μ .

5.3. Comparison of the errors with other estimates

It is informative to compare the errors obtained here with the ones from⁵⁶ which use the same MDA model of the spectral than in this paper.

• One can obtain from Table 2 of this paper:

$$f_{D^*} = 241.9(6.2)_{t_c} {\binom{+3.6}{-5.0}}_{\tau} (9.8)_{svz} {\binom{+17.3}{-3.9}}_{\mu} \text{ MeV} ,$$
 (29)

compared with our previous estimate in Eq. 26. One can notice that, for a given subtraction point $\mu=1.5$ GeV, the errors from our sum rule analysis are systematically slightly larger than the ones in Ref.⁵⁶ indicating that our optimizations of the τ -sum rule and t_c -continuum variables reproduce almost the same results as the one using a slightly different approach. The reason is that we have considered a more conservative range of τ and t_c values than the ones in.⁵⁶ The good agreement of the results (indirectly) supports our optimization procedures.

• The main source of errors in 56 is the arbitrary choice of the μ subtraction region which is strongly constrained in your optimization of the value of μ . In fact, if we move μ from 1.5 to 2.5 GeV, f_{D^*} increases by about 12 MeV which is comparable with the value 17 MeV obtained in Ref. 56 by taking μ from 1.5 to 3 GeV. The small variation of f_{D^*} around the μ stability point explains the relatively small error in Eq. (26) compared to the ones in Ref. 56 and in Ref. 57 (which uses a slightly different model for the QCD continuum), where μ has been varied in a larger range from 1 to 3 GeV. This choice is not justified by our optimization procedure where only values of μ around the minimum in Fig. 3 should be considered. We shall see later on that a similar feature occurs for the estimate of the other decay constants.

5.4. Upper bound on f_{D^*}

We derive an upper bound on f_{D^*} by considering the positivity of the QCD continuum contribution to the spectral function and by taking the limit where $t_c \to \infty$ in Eq. (8) which corresponds to a full saturation of the spectral function by the lowest ground state contribution. The result of the analysis versus the change of τ

for a given value of $\mu=1.5$ GeV is given in Fig. 4 where one can observe like in the previous analysis the presence of a τ -inflexion point. We also show in this figure the good convergence of the PT series by comparing the result at N2LO and the one including an estimate of the N3LO term based on the geometric growth of the PT coefficients. We show in Fig 5 the variation of the optimal bound versus the subtraction point μ where we find a region of μ stability from 1.5 to 2 GeV. We

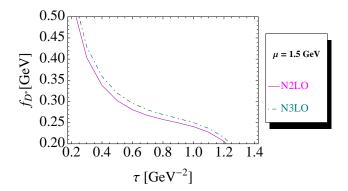


Fig. 4. Upper bounds on f_{D^*} (upper curves) at different values of τ for a given value $\mu=1.5$ GeV of the subtraction point μ . One can notice a good convergence of the PT series by comparing the calculated N2LO and estimated N3LO terms.

obtain:

$$f_{D^*} \le 267(10)_{\tau}(14)_{svz}(0)\mu \text{ MeV}$$
, (30)

with:

$$(14)_{svz} = (1.4)_{\alpha_s} (13)_{\alpha_s^3} (1.3)_{m_c} (3)_{\langle \bar{d}d\rangle} (3)_{\langle \alpha_s G^2 \rangle}$$

$$(2.5)_{\langle \bar{d}Gd\rangle} (0)_{\langle g^3 G^3 \rangle} (0.7)_{\langle \bar{d}d\rangle^2} .$$

$$(31)$$

Alternatively, we combine the upper bound $f_D \leq 218.4(1.4)$ MeV obtained^{3,4} with the previous ratio in Eq. (23) and deduce:

$$f_{D^*} \le 266(8) \text{ MeV}$$
, (32)

where we have added the errors quadratically. The good agreement of the results in Eqs. (30) and (32) indicates the self-consistency of the approaches. This bound is relatively strong compared to the estimate in Eq. (28) while the recent lattice estimate $f_{D^*} \simeq 278(16)$ MeV obtained in ¹¹² is at its borderline.

6. The decay constant f_{B^*}

We extend the analysis to the case of the B^* meson. We use the set of parameters in Table 2 and 2. We show the τ -behaviour of f_B and f_B^* in Fig. 6, where the shape is similar to the case of f_{D^*} and f_D .

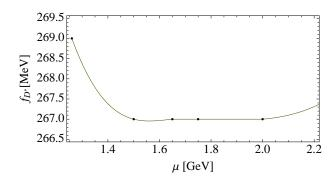


Fig. 5. Upper bound of f_{D^*} versus the values of the subtraction point μ .

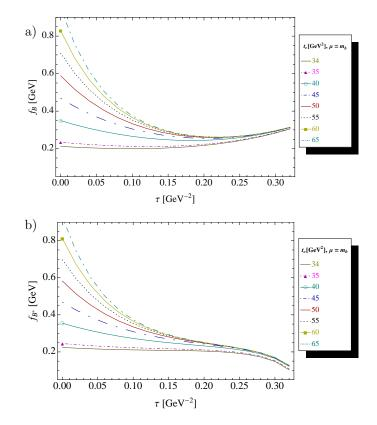


Fig. 6. a) τ -behaviour of f_B from \mathcal{L}_P for different values of t_c , at a given value of the subtraction point $\mu = m_b$; b) the same as in a) but for f_{B^*} from \mathcal{L}_V .

6.1. Estimate of f_{B^*}

Using the previous strategy, we estimate f_{B^*} from the analysis in Fig. 6b where the τ -stability is reached from $t_c=34~{\rm GeV^2}$ while the t_c stability starts from

 $t_c = (55-60) \text{ GeV}^2$. We show the μ behaviour of the optimal result in Fig. 7 where we find a clear inflexion point for $\mu = (5.0 - 5.5)$ GeV at which we extract the optimal result:

$$f_{B^*} = 239(38)_{t_c} (1)_{\tau} (2.7)_{svz} (1.4)_{\mu} \text{ MeV}$$

= 239(38) MeV, (33)

with:

$$(2.7)_{svz} = (0.7)_{\alpha_s} (2)_{\alpha_s^3} (0.4)_{m_b} (1.6)_{\langle \bar{d}d \rangle} (0.4)_{\langle \alpha_s G^2 \rangle}$$

$$(0.3)_{\langle \bar{d}Gd \rangle} (0)_{\langle g^3 G^3 \rangle} (0)_{\langle \bar{d}d \rangle^2} ,$$

$$(34)$$

where the error in μ comes by taking $\mu = (5.5 \pm 0.5)$ GeV.

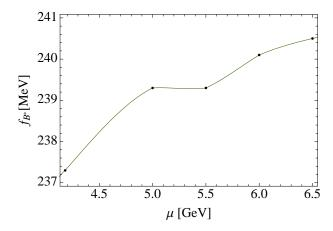


Fig. 7. Values of f_{B^*} at different values of the subtraction point μ .

6.2. The ratio f_{B^*}/f_B

Here, we extract directly the ratio f_{B^*}/f_B from the ratio of sum rules. We show in Fig. 8 its τ behaviour for different values of t_c for $\mu = 5.5$ GeV from which we deduce as optimal value the mean of the τ -minima obtained from $t_c = 34$ to 60 GeV^2 . We show in Fig. 9 the μ behaviour of these optimal results where we find a minimum in μ around 3.8-4.5 GeV and a slight inflexion point around 5.5 GeV. We consider as a final result the mean of the ones from these two regions of μ :

$$f_{B^*}/f_B = 1.016(12)_{t_c}(1)_{\tau}(9)_{svz}(6)_{\mu}$$

= 1.016(16), (35)

with:

$$(9)_{svz} = (3)_{\alpha_s} (6)_{\alpha_s^3} (3)_{m_b} (4)_{\langle \bar{d}d \rangle} (3)_{\langle \alpha_s G^2 \rangle} (1)_{\langle \bar{d}Gd \rangle} (1)_{\langle g^3 G^3 \rangle} (1)_{\langle \bar{d}d \rangle^2} .$$

$$(36)$$

Our results in Eqs. (33) and (35) are comparable with the ones in⁵⁶ but with large errors due mainly to our conservative range of t_c values. However, the value of μ at which our optimal results are obtained does not favour the choice $\mu=3$ GeV adopted in.⁵⁶ Combining the results in Eq. (35) with the value $f_B=206(7)$ MeV obtained in,^{3,4} we deduce:

$$f_{B^*} = 209(8) \text{ MeV} ,$$
 (37)

which is more accurate than the direct determination in Eq. (33) and where the main error comes from the one of f_B extracted in.^{3,4} We consider the result in Eq. (37) which is also the mean of the results in Eqs. (37) and (33) as our final determination.

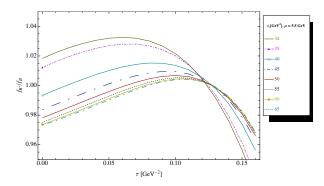


Fig. 8. τ -behaviour of f_{B^*}/f_B for different values of t_c , at a given value of the subtraction point $\mu = 5.5 \text{ GeV}$

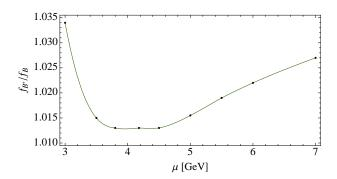


Fig. 9. Values of f_{B^*}/f_B at different values of the subtraction point μ .

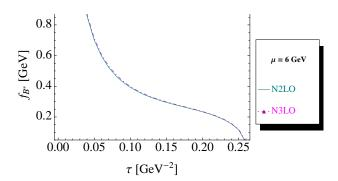


Fig. 10. τ -behaviour of the upper bound of f_{B^*} from \mathcal{L}_P at a given value of the subtraction point $\mu=6$ GeV for N2LO and N3LO truncation of the PT series.

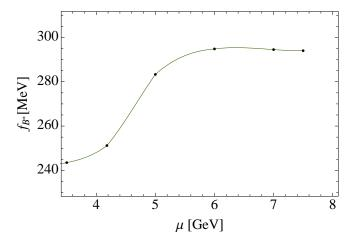


Fig. 11. μ -behaviour of the upper bound of f_{B^*} .

6.3. Upper bound on f_{B^*}

Like in the case of the D^* meson, we extract directly an upper bound on f_{B^*} by using the positivity of the QCD continuum to the spectral function. We show the τ -behaviour of this upper bound in Fig. 10 and the μ behaviour of the optimal bound in Fig. 11. We deduce the optimal bound at $\mu = (6 \pm 0.5)$ GeV:

$$f_{B^*} \le 295(14)_{\tau}(4)_{svz}(10)_{\mu} \text{ MeV}$$

 $\le 295(18) \text{ MeV}$. (38)

We consider the previous values of f_{D^*} and f_{B^*} as improvement of our earlier results in 10 and 34 The results indicate that in the heavy quark limit one has $f_B \simeq f_{B^*}$ which indicates a good realization of the heavy quark symmetry as expected from HQET, 113 while m_c is still too low at which a such symmetry is broken by the charm quark mass and QCD radiative corrections.

7. SU(3) breaking for $f_{D_s^*}$ and $f_{D_s^*}/f_{D^*}$

We pursue the same analysis for studying the SU(3) breaking for $f_{D_s^*}$ and the ratio $f_{D_s^*}/f_{D^*}$. We work with the complete massive $(m_s \neq 0)$ LO expression of the PT spectral function obtained in 96 and the massless $(m_s = 0)$ expression known to N2LO used in the previous sections. We include the NLO PT corrections due to linear terms in m_s obtained in 56 We show the τ behaviour of different results in Fig. 12 for a given value of $\mu = 1.5$ GeV and for different t_c . We study the μ dependence of these results in Fig. 13 where a nice μ stability is reached for $\mu \simeq 1.4-1.5$ GeV. We have used:

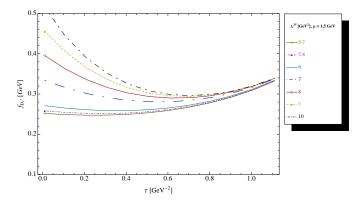


Fig. 12. τ -behaviour of $f_{D_s^*}$ from \mathcal{L}_V for different values of t_c , at a given value of the subtraction point $\mu = 1.5$ GeV.

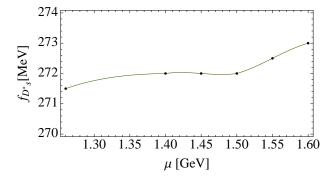


Fig. 13. μ -behaviour of $f_{D_s^*}$.

$$\sqrt{t_c^{D_s^*}} - \sqrt{t_c^{D^*}} = M_{D_s^*} - M_{D^*} = 102 \text{ MeV} .$$
(39)

$$f_{D_s^*} = 272(24)_{t_c}(2)_{\tau}(18)_{svz}(2)_{\mu} \text{ MeV}$$

= 272(30) MeV, (40)

with:

GeV:

$$(18)_{svz} = (0)_{\alpha_s} (14)_{\alpha_s^3} (1)_{m_c} (2)_{\langle \bar{d}d \rangle} (1.5)_{\langle \alpha_s G^2 \rangle}$$

$$(0.8)_{\langle \bar{d}Gd \rangle} (0)_{\langle g^3 G^3 \rangle} (0)_{\langle \bar{d}d \rangle^2}$$

$$(0.3)_{m_s} (2) \kappa . \tag{41}$$

Taking the PT linear term in m_s at lowest order and $t_c = 7.4 \text{ GeV}^2$, we obtain $f_{D_s^*} = 291 \text{ MeV}$ in agreement with the one 293 MeV of 56 obtained in this way. The inclusion of the complete LO term decreases this result by about 5 MeV while the inclusion of the NLO PT SU(3) breaking terms increases the result by about the same amount. However, we do not see any justification for choosing the value of $t_c = 7.4 \text{ GeV}^2$ used in. 56 Instead, one can consider that our result coming from the mean of the one at $t_c = 5.7$ and 10 GeV² is more conservative. Combining the result in Eq. (40) with the one in Eq. (28), we deduce the ratio:

$$f_{D_{-}^{*}}/f_{D^{*}} = 1.090(70) ,$$
 (42)

where we have added the relative errors quadratically. Alternatively, we extract

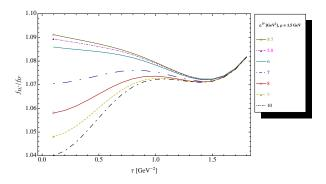


Fig. 14. τ -behaviour of $f_{D_c^*}/f_{D^*}$ for different values of t_c and for $\mu = 1.5$ GeV.

directly the previous ratio using the ratio of sum rules. We show the results in Fig. 14 versus τ and for different values of t_c at $\mu = 1.5$ GeV. τ -stabilities occur from $\tau \simeq 1$ to 1.5 GeV⁻². We also show in Fig 15 the μ behaviour of the results where a good stability in μ is observed for $\mu \simeq (1.4 - 1.5)$ GeV in the same way as for $f_{D_z^*}$.

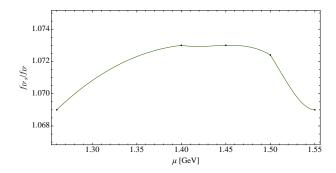


Fig. 15. μ -behaviour of $f_{D_{\bullet}^*}/f_{D^*}$.

We deduce:

$$f_{D_s^*}/f_{D^*} = 1.073(1)_{t_c}(16)_{\tau}(2)_{\mu}(50)_{svz}$$

= 1.073(52), (43)

with:

$$(50)_{svz} = (1)_{\alpha_s} (45)_{\alpha_s^3} (0)_{m_c} (2)_{\langle \bar{d}d \rangle} (16)_{\langle \alpha_s G^2 \rangle}$$

$$(3)_{\langle \bar{d}Gd \rangle} (1)_{\langle g^3 G^3 \rangle} (2)_{\langle \bar{d}d \rangle^2}$$

$$(4)_{m_s} (13)_{\kappa} , \qquad (44)$$

where, for asymetric errors, we have taken the mean of the two extremal values. The error associated to τ take into accounts the fact that, for some values of t_c , the τ -minima for f_{D^*} and $f_{D^*_s}$ do not coïncide. Comparing the results in Eqs. (42) and (43), one can clearly see the advantage of a direct extraction from the ratio of moments due to the cancellation of systematic errors in the analysis. Taking the mean of the two different results in Eqs. (42) and (43), we deduce our final estimate:

$$f_{D_{\circ}^*}/f_{D^*} = 1.08(6)(1)_{syst}$$
, (45)

where the 1st error comes from the most precise determination and the 2nd one from the distance of the mean value to the central value of this precise determination. This value is in better agreement with the lattice result: 1.16(6) than the one from the sum rules analysis 1.21(5) in 56 and 1.21(7) in 57. The almost good agreement with the lattice result is due to the fact that both f_{D^*} and $f_{D^*_s}$ are larger from the lattice than in the present paper while the ratio is less affected by this discrepancy. The disagreement with the sum rule result of 56 is due to a larger value of $f_{D^*_s}$ in 56 related to the choice of $t_c = 7.4 \text{ GeV}^2$ but to a value of of f_{D^*} similar to ours because taking the same value of $t_c \approx 5.6 \text{ GeV}^2$. The discrepancy with the one in 57 is due to a larger value of subtraction scale $\mu = 1.94 \text{ GeV}$ which is outside the μ stability region shown in Fig. 13 for $f_{D^*_s}$. In fact, one would intuitively expect that, up to small SU(3) breaking corrections, the value of μ is about the same for f_{D^*}

Improved $f_{D_{(s)}^*}$, $f_{B_{(s)}^*}$ and f_{B_c} from QCD Laplace sum rules

and $f_{D_s^*}$ as explicitly shown in Figs. 3 and 13. Using the value in Eq. (45) and the prediction for f_{D^*} given in Eq. (28), we predict:

$$f_{D_{\circ}^*} = 270(19) \text{ MeV}$$
 (46)

Combining the results in Eqs. (28) and (45), we deduce the upper bound:

$$f_{D_s^*} \le 287(8.6)(16) \text{ MeV}$$

 $\le 287(18) \text{ MeV}$. (47)

Future experimental measurements of f_{D^*} and $f_{D^*_s}$ though most probably quite difficult should provide a decisive selection of these existing theoretical predictions.

8. SU(3) breaking for $f_{B_s^*}$ and $f_{B_s^*}/f_{B^*}$

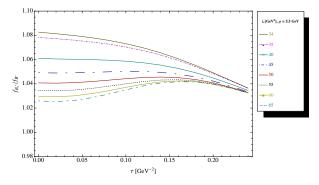


Fig. 16. au-behaviour of $f_{B_s^*}/f_{B_s^*}$ for different values of t_c , at a given value of the subtraction point $\mu=5$ GeV.

We extend the analysis done for the D_s^* to the case of the B_s^* -meson. We show, in

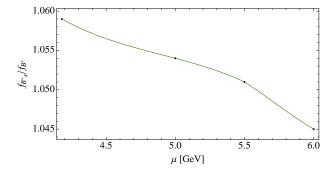


Fig. 17. μ -behaviour of $f_{B_s^*}/f_{B_s^*}$.

Fig. 16, the τ -behaviour of the ratio $f_{B_s^*}/f_{B^*}$ at μ =5 GeV and for different values of t_c where the τ stability starts from t_c = 40 GeV² while the t_c one is reached for $t_c \simeq (60-65)$ GeV². Our optimal result is taken in this range of t_c . We study the μ behaviour in Fig. 17 where an inflexion point is obtained for $\mu = (5 \pm .5)$ GeV. At this point, we obtain:

$$f_{B_s^*}/f_{B^*} = 1.054(8)_{t_c}(0)_{\tau}(6)_{\mu}(4.6)_{svz}$$

= 1.054(11), (48)

with:

$$(4.6)_{svz} = (2)_{\alpha_s} (2.5)_{\alpha_s^3} (0)_{m_b} (2)_{\langle \bar{d}d\rangle} (1.5)_{\langle \alpha_s G^2 \rangle} (0)_{\langle \bar{d}Gd\rangle} (0)_{\langle g^3 G^3 \rangle} (0)_{\langle \bar{d}d\rangle^2} (0)_{m_s} (2)\kappa ,$$
(49)

We show, in Fig. 18, the τ behaviour of the result for $f_{B_s^*}$ at μ =5.5 GeV and for

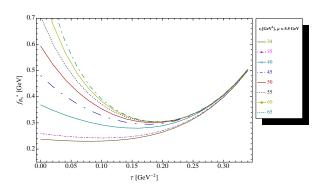


Fig. 18. au-behaviour of $f_{B_s^*}$ for different values of t_c , at a given value of the subtraction point $\mu=6$ GeV.

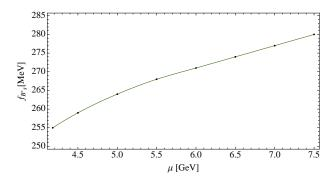


Fig. 19. μ -behaviour of $f_{B_s^*}$.

$$f_{B_s^*} = 271(39)_{t_c}(0)_{\tau}(3)_{svz}(6)_{\mu} \text{ MeV}$$

= 271(40) MeV, (50)

with:

$$(3)_{svz} = (1)_{\alpha_s} (1.5)_{\alpha_s^3} (0.5)_{m_b} (2)_{\langle \bar{d}d \rangle} (0.5)_{\langle \alpha_s G^2 \rangle}$$

$$(0.5)_{\langle \bar{d}Gd \rangle} (0)_{\langle g^3 G^3 \rangle} (0.5)_{\langle \bar{d}d \rangle^2}$$

$$(0)_{m_s} (1)_{\kappa} .$$

$$(51)$$

Combining consistently this result with the one of f_{B^*} in Eq. (33) obtained within the same approach and conditions, we deduce the ratio:

$$f_{B_s^*}/f_{B^*} = 1.13(25) ,$$
 (52)

where the large error is due to the determinations of each absolute values of the decay constants. We take as a final value of the ratio $f_{B_s^*}/f_{B^*}$ the most precise determination in Eq. (48). Combining this result with the final value of f_{B^*} in Eq. (37), we deduce our final estimate:

$$f_{B_{*}^{*}} = 220(9) \text{ MeV}$$
 (53)

Combining again this result of the ratio with the upper bound of f_{B^*} in Eq. (38), we deduce the upper bound:

$$f_{B^*} \le 311(19) \text{ MeV}$$
 (54)

9. The decay constant f_{B_c}

We complete the analysis in this paper by the estimate and the bound of the decay constant f_{B_c} of the $B_c(6277)$ meson $\bar{b}c$ bound state where the light quarks d, s are replaced by the heavy quark c. Our analysis will be very similar to the one in³⁵ but we shall use the running c and b quark masses instead of the pole masses and we shall include N2LO radiative corrections in the analysis.

• The dynamics of the B_c is expected to be different from the B and B^* because, by using the heavy quark mass expansion, the heavy quark $\langle \bar{c}c \rangle$ and quark-gluon mixed $\langle \bar{c}Gc \rangle$ condensates defined in Eq. (12) behave as:³⁵

$$\langle \bar{c}c \rangle = -\frac{1}{12\pi m_c} \langle \alpha_s G^2 \rangle - \frac{\langle g^3 G^3 \rangle}{1440\pi^2 m_c^3} ,$$

$$\langle \bar{c}Gc \rangle = \frac{m_c}{\pi} \left(\log \frac{m_c}{\mu} \right) \langle \alpha_s G^2 \rangle - \frac{\langle g^3 G^3 \rangle}{48\pi^2 m_c} ,$$
(55)

in terms of the gluon condensates defined in Eqs. (11) and (14). These behaviours are in contrast with the ones of the light quark $\langle \bar{q}q \rangle$ and mixed quark-gluon $\langle \bar{q}Gq \rangle$ condensates where $q \equiv d, s$.^{9,10}

- The complete expression of the perturbative NLO spectral function has been obtained in 17 and explicitly written in 35 We add to this expression the N2LO result obtained in 44,45 for $m_c=0$. We consider as a source of errors an estimate of the N3LO contribution by assuming a geometric growth of the PT series 46 which mimics the phenomenological $1/q^2$ dimension-two term which parametrizes the large order terms of PT series. $^{47-50}$
- The Wilson coefficients of the non-perturbative $\langle \alpha_s G^2 \rangle$ and $\langle g^3 G^3 \rangle$ contributions are also given in.³⁵ We transform the pole masses to the running masses using the previous expression in Eq. (15).
- Like in the case of D^* and B^* mesons, we study the corresponding (inverse) Laplace sum rule versus τ and for different values of t_c which we show in Fig. 20. We notice that the non-perturbative contributions are small (about 1-2 MeV) indicating that the dynamics of the B_c meson is dominated by the perturbative contributions. This feature might explain the success of the non-relativistic potential models for describing the B_c -like hadrons.³⁵ The optimal result is obtained from $t_c = 44 \text{ GeV}^2$ (beginning of τ stability) until $t_c = (50 60) \text{ GeV}^2$ (beginning of t_c stability).

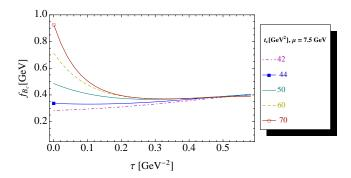


Fig. 20. τ -behaviour of f_{B_c} from \mathcal{L}_P for different values of t_c , at a given value of the subtraction point $\mu = 7.5$ GeV.

We show in Fig. 21 the μ -behaviour of different results, where one can notice that there is an inflexion point for $\mu = (7.5 \pm 0.5)$ GeV for both the estimate (Fig. 21a) and the upper bound (Fig. 21b). At these optimal points, we deduce:

$$f_{B_c} = 436(38)_{t_c}(2)_{\alpha_s}(2)_{\alpha_s^3}(7)_{m_c}(6)_{\mu} \text{ MeV}$$

= 436(40) MeV. (56)

and

$$f_{B_c} \le 466(9)_{\alpha_s}(2)_{\alpha_s^3}(12)_{m_c}(8)_{\mu} \text{ MeV}$$

 $\le 466(16) \text{ MeV} .$ (57)

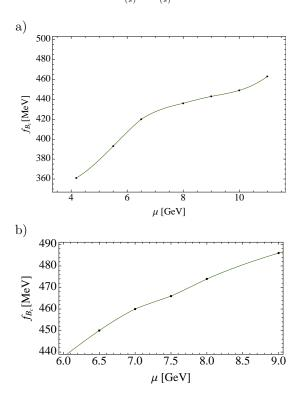


Fig. 21. Values of f_{B_c} at different values of the subtraction point μ : a) estimate; b) upper bound

We may consider the previous results as a confirmation and improvement of the earlier ones obtained in. $^{10,34-37}$ Having in mind that, long time before the experimental discovery of B_c , the correct prediction of M_{B_c} from QSSR has been given in 35 together with some potential model predictions, which was not the case of some early lattice results, the agreement of our results in Eq. (56) with the recent lattice value $f_{B_c} = (427 \pm 6)$ MeV in 114 (and to a lesser extent with the large range of potential model predictions $f_{B_c} = (503 \pm 171)$ MeV reviewed in 35) can be considered as a strong support of our results and may question the validity of a recent estimate $f_{B_c} = (528 \pm 19)$ MeV from some variants of FESR 115 evaluated at a given μ . This discrepancy might be due to the induced systematic uncertainties not properly accounted for when requiring that the input Legendre polynomial kernel integral from the continuum threshold t_c to the arbitrary FESR cut-off s_0 vanishes in this channel where the results increase with the degree n of the polynomial and with s_0 (Table 1 and Fig. 1 of Ref. 115).

Our previous estimate in Eq. (56) and the upper bound in Eq. (57) together with the recent lattice result will restrict the wide range of f_{B_c} values given in the current literature and may be used for extracting the CKM angle V_{cb} from the predicted

leptonic width:

$$\Gamma(B_c \to \tau \nu_{\tau}) = (3.9 \pm 0.7) \left(\frac{V_{cb}}{0.037}\right)^2 \left(\frac{f_{B_c}[\text{MeV}]}{436}\right)^2,$$
 (58)

in units of 10^{10} s⁻¹. Our predictions for f_{B_c} are compared in Table 3 with the ones in³⁵ using an analogous approach but with a pole masses for the c and b quarks and with some other recent determinations.

Table 3. Estimates and upper bounds of the decay constants and comparisons with recent sum rules and lattice results.

	$t_c [\text{GeV}]^2$	$\mu \; [\mathrm{GeV}]$	Sources	Refs.
$f_{D^*} [{ m MeV}]$, , ,		
250(11)	5.6 - 10.5	1.5	Eq.(28)	This work
242_{-12}^{+20}	6.2	1.5	\overline{SR}	56
252(22)	5.52	1.84	SR	57
278(16)			Latt.	112
$\leq 266(8)$	∞	1.5 - 2.0	Eqs.(30,32)	This work
≤ 297	∞	1.5	SR	56
f_{D^st}/f_D				
1.218(36)	5.6 - 10.5	1.5	Eq. (23)	This work
$1.20^{+0.10}_{-0.07}$	6.2	1.5	SR	56
1.221(80)	5.52	1.84	SR	57
f_{B^*} [MeV]				
209(8)	34 - 60	5 - 5.5	Eq.(37)	This work
210_{-12}^{+10}	34.1	3	SR	56
$\leq 295(18)$	∞	1.5 - 2.0	Eqs.(38)	This work
≤ 261	∞	3	SR	56
f_{B^st}/f_B				
1.016(16)	34 - 60	5 - 5.5	Eq. (35)	This work
$1.02^{+0.07}_{-0.03}$	34 - 36	3	SR	56
f_{B_c} [MeV]				
436(40)	44 - 60	7.5 ± 0.5	Eq. (56)	This work
$\leq 466(16)$	∞	_	Eq. (57)	_
383(27)		$ au^{-1/2}$	SR Pole	35
503(171)			Pot. Mod.	35
427(6)			Latt.	114
528(19)	50.6		SR	115

Summary and conclusions

Our main results are summarized in Tables 3 and 4 where a comparison with some other recent sum rules and lattice results is done.

Table 4. SU(3) breaking effects on the estimates and on the upper bounds of the decay constants and comparisons with recent sum rules and lattice results.

	$t_c \; [\mathrm{GeV}]^2$	$\mu \; [\text{GeV}]$	Sources	Refs.
$f_{D_s^*}$ [MeV]				
270(19)	5.6 - 10.5	1.5	Eq.(28)	This work
293^{+19}_{-14}	7.4	1.5	SR	56
306(27)	5.52	1.94	SR	57
311(9)			Latt.	112
$\leq 287(18)$	∞	1.5 - 2.0	Eqs.(30,32)	This work
≤ 347	∞	1.5	SR	56
$f_{D_s^st}/f_{D^st}$				
1.08(6)	5.6 - 10.5	1.5	Eq. (23)	This work
$1.21_{-0.04}^{+0.06}$	6.2 - 7.4	1.5	SR	56
1.21(6)	5.52	1.84	SR	57
1.16(6)			Latt.	112
$f_{oldsymbol{B}_{\bullet}^{*}}$ [MeV]				
220(9)	34 - 60	6 ± 0.5	Eq.(53)	This work
210^{+10}_{-12}	34.1	3	SR	56
$\leq 317(17)$	∞	6 ± 0.5	Eq.(54)	This work
≤ 296	∞	3	SR	56
$f_{B_{ \circ}^{st}}/f_{B^{st}}$				
1.054(11)	34 - 60	5 ± 0.5	Eq. (48)	This work
1.20(4)	34 - 36	3	$\overline{ m SR}$	56
. ,				

- We have re-estimated f_{D^*} and f_{B^*} directly from the Laplace sum rule of vector current and indirectly by combining our previous results for f_D and $f_B{}^{3,4}$ with suitable ratios of Laplace sum rules for f_{D^*}/f_D and f_{B^*}/f_B known to N2LO of PT, including complete non-perturbative contributions of dimension 6 and an estimate of the N3LO PT-term where for the latter a geometric growth of the PT coefficients has been assumed. Our results given in Eqs. (23), (28), (35) and (37) agree and improve our earlier determinations in 10,34 and agree with some recent sum rule estimates 56,57 obtained at a particular value of the continuum threshold t_c where the positive large error in Ref. 56 is mainly due to the arbitrary chosen large range of the subtraction region far outside the stability region. The accuracy reached here is relatively similar to the one obtained in 3,4 for determining $f_{D,B}$ and f_{D_*,B_*} and in $^{69-71}$ for $m_{b,c}$ using similar approaches.
- These results indicate a good realization of heavy quark symmetry for the B and B^* mesons ($f_B \simeq f_{B^*}$) as expected from HQET¹¹³ but signal large charm quark mass and radiative QCD corrections for the D and D^* mesons.
- Our value of the SU(3) breaking ratio of decay constants $f_{D_s^*}/f_{D^*}$ in Eq. (45) disagrees with the larger value given by⁵⁶ and⁵⁷ correlated to a larger value of f_{D^*} obtained there but is in a better agreement with the lattice result¹¹² though the

absolute values of the decay constants from lattice are individually larger. The same feature is observed for our value of $f_{B_s^*}/f_{B^*}$ in Eq. (48) when compared with the result of.⁵⁶ We expect that future experimental measurements of these couplings may select among these theoretical predictions.

- Using the positivity of the spectral functions, we have also derived in Eqs. (30), (32), (38) and (57) upper bounds for f_{D^*} , f_{B^*} and f_{B_c} . Combining these upper bounds with our estimate of the ratios $f_{D_s^*}/f_{D^*}$ and $f_{B_s^*}/f_{B^*}$, we have also derived, in Eqs. (30), (32) and (54), upper bounds on $f_{D_s^*}$ and $f_{B_s^*}$. We notice that the recent lattice result for f_{D^*} is at the borderline of the previous upper bound.
- For completing our present study of open bottom states and motivated by the wide range of predictions in the existing literature, we have re-estimated f_{Bc} by working with NLO spectral function with massive quark. We have added the N2LO terms with massless quark and an estimate of the N3LO contribution based on the geometric growth of the PT coefficients. The estimate in Eq. (56) and the upper bound in Eq. (57) may be considered as improvements of the ones obtained earlier from QCD spectral sum rules in. $^{10,34-37}$ Comparing f_{Bc} and f_{B} which differs by about a factor two, we conclude a large SU(4) breaking of the leptonic decay constant.
- It is informative to show the behaviour of the pseudoscalar and vector meson decay constants versus the corresponding meson masses in Fig. 22. The open circles correspond to f_{π} , f_{D} , f_{B} and $f_{B_{c}}$. The triangles correspond to the one with SU(3) breaking: f_{K} , $f_{D_{s}}$ and $f_{B_{s}}$. The boxes correspond to f_{ρ} , $f_{D^{*}}$ and $f_{B^{*}}$. SU(3) breaking in the vector channels are quite small. The values of $f_{D_{(s)}}$ and $f_{B_{(s)}}$ come from^{3–5} while $f_{\pi,K}$ comes from.^{1,2} We use $f_{\rho} = (221.6 \pm 1.0)$ MeV extracted from its electronic width compiled by.⁶⁸ One can remark similar M behaviours of these different couplings where the results for the $D_{(s)}^{(*)}$ and $B_{(s)}^{(*)}$ mesons do not satisfy the $1/\sqrt{M_Q}$ HQET relation.

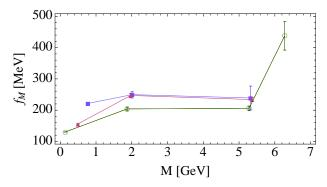


Fig. 22. Behaviour of the meson decay constants versus the meson masses: open circle (green): f_{π} , f_{D} , f_{B} and $f_{B_{c}}$; triangle (red): SU(3) breaking: f_{K} , $f_{D_{s}}$ and $f_{B_{s}}$; boxes (blue): f_{ρ} , $f_{D^{*}}$ and $f_{B^{*}}$.

References

- Review by J. Rosner and S. Stone in J. Beringer et al. (Particle Data Group), Phys. Rev. D86 (2012) 010001.
- 2. J. Rosner and S. Stone arXiv:1309.1924.
- 3. S. Narison, Phys. Lett. B718 (2013) 1321.
- 4. S. Narison, Nucl. Phys. Proc. Suppl. 234 (2013) 187.
- 5. S. Narison, Phys. Lett. B721 (2013) 269.
- 6. S. Narison, Phys. Lett. **B520** (2001) 115.
- M.A. Shifman, A.I. and Vainshtein and V.I. Zakharov, Nucl. Phys. B147 (1979) 385.
- 8. M.A. Shifman, A.I. and Vainshtein and V.I. Zakharov, Nucl. Phys. B147 (1979) 448.
- S. Narison, QCD as a theory of hadrons, Cambridge Monogr. Part. Phys. Nucl. Phys. Cosmol. 17 (2002) 1 [hep-ph/0205006].
- S. Narison, QCD spectral sum rules, World Sci. Lect. Notes Phys. 26 (1989) 1.
- 11. S. Narison, Phys. Rept. 84 (1982) 263.
- 12. S. Narison, Acta Phys. Pol. B26 (1995) 687.
- 13. S. Narison, hep-ph/9510270 (1995).
- 14. L.J. Reinders, H. Rubinstein and S. Yazaki, Phys. Rept. 127 (1985) 1.
- 15. E. de Rafael, hep-ph/9802448.
- 16. S. Narison, Z. Phys. C14 (1982) 263.
- 17. S.C. Generalis, Ph.D. thesis, Open Univ. report, OUT-4102-13 (1982), unpublished.
- 18. S. Narison, Phys. Lett. **B198** (1987) 104.
- 19. S. Narison, Phys. Lett. **B285** (1992) 141.
- 20. S. Narison, Phys. Lett. B279 (1992) 137.
- 21. S. Narison, Phys. Lett. B308 (1993) 365.
- 22. S. Narison, Z. Phys. C55 (1992) 671.
- 23. S. Narison, Phys. Lett. **B341** (1994) 73.
- 24. S. Narison, Nucl. Phys. Proc. Suppl. 74 (1999) 304.
- 25. M. Jamin and B. O. Lange, Phys. Rev. **D65** (2002) 056005.
- 26. A. Khodjamirian, Phys. Rev. **D79** (2009) 031503.
- 27. A. Penin and M. Steinhauser, *Phys. Rev.* **D65** (2002) 054006.
- 28. D.J. Broadhurst and M. Grozin, Phys. Lett. B274 (1992) 421.
- 29. E. Bagan, P. Ball, V. Braun and H.G. Dosch, Phys. Lett. B278 (1992) 457.
- 30. M. Neubert, Phys. Rev. **D45** (1992) 2451;
- 31. V. Eletsky and A.V. Shuryak, Phys. Lett. B276 (1993) 365.
- 32. S. Narison, arXiv: hep-ph/0202200(2002) and references therein.
- V.A. Novikov et al., 8th conf. physics and neutrino astrophysics (Neutrinos 78), Purdue Univ. 28th April-2nd May 1978.
- 34. S. Narison, Phys. Lett. **B210** (1988) 238.
- 35. E. Bagan et al., Z. Phys. C64 (1994) 57.
- 36. M. Chabab, Phys. Lett. **B325** (1994) 205.
- 37. P. Colangelo, G. Nardulli and N. Paver, Z. Phys. C57 (1993) 43.
- 38. S. Narison, E. de Rafael, Phys. Lett. B103 (1981) 57.
- 39. S. Narison, *Phys. Rev.* **D74** (2006) 034013.
- 40. S. Narison, Phys. Lett. B466 (1999) 345.
- 41. E. Braaten, S. Narison and A. Pich, Nucl. Phys. B373 (1992) 581.
- 42. S. Narison and A. Pich, Phys. Lett. **B211** (1988) 183.
- 43. S. Narison, Phys. Lett. **B322** (1994) 247.
- 44. K.G. Chetyrkin and M. Steinhauser, Phys. Lett. B502 (2001) 104.
- 45. K.G. Chetyrkin and M. Steinhauser, hep-ph/0108017.
- 46. S. Narison and V.I. Zakharov, Phys. Lett. B679 (2009) 355.

- 47. K.G. Chetyrkin, S. Narison and V.I. Zakharov, Nucl. Phys. B550 (1999) 353.
- 48. S. Narison and V.I. Zakharov, Phys. Lett. **B522** (2001) 266.
- 49. For reviews, see e.g.: V.I. Zakharov, Nucl. Phys. Proc. Suppl. 164 (2007) 240.
- 50. S. Narison, Nucl. Phys. Proc. Suppl. 164 (2007) 225.
- 51. S. Narison, Phys. Lett. B673 (2009) 30.
- 52. Y. Chung et al., Z. Phys. C25 (1984) 151.
- H.G. Dosch, Non-Perturbative Methods (Montpellier 1985) ed. S. Narison, World Scientific (Singapore).
- 54. H.G. Dosch, M. Jamin and S. Narison, Phys. Lett. B220 (1989) 251.
- 55. G. Launer, S. Narison and R. Tarrach, Z. Phys. C26 (1984) 433.
- 56. P. Gelhausen et al., Phys. Rev. D88 (2013) 014015 (arXiv:1305.5432v2[hep-ph]).
- 57. W. Lucha, D. Melikhov and S. Simula, Phys. Lett. B735 (2014) 12.
- 58. R. Tarrach, Nucl. Phys. B183 (1981) 384.
- 59. R. Coquereaux, Annals of Physics 125 (1980) 401.
- 60. P. Binetruy and T. Sücker, Nucl. Phys. B178 (1981) 293.
- 61. S. Narison, Phys. Lett. **B197** (1987) 405.
- 62. S. Narison, Phys. Lett. **B216** (1989) 191.
- 63. N. Gray, D.J. Broadhurst, W. Grafe, and K. Schilcher, Z. Phys. C48 (1990) 673.
- J. Fleischer, F. Jegerlehner, O.V. Tarasov, and O.L. Veretin, Nucl. Phys. B539 (1999) 671.
- 65. K.G. Chetyrkin and M. Steinhauser, Nucl. Phys. B573 (2000) 617.
- 66. K. Melnikov and T. van Ritbergen, hep-ph/9912391.
- 67. For a recent review, see e.g. S. Bethke, Nucl. Phys. Proc. Suppl. 234 (2013) 229.
- 68. J. Beringer et al. (PDG), Phys. Rev. **D86** (2012) 010001.
- 69. S. Narison, Phys. Lett. B693 (2010) 559; Erratum ibid 705 (2011) 544.
- 70. S. Narison, *Phys. Lett.* **B706** (2011) 412.
- 71. S. Narison, Phys. Lett. B707 (2012) 259.
- 72. B.L. Ioffe and K.N. Zyablyuk, Eur. Phys. J. C27 (2003) 229.
- 73. B.L. Ioffe, Prog. Part. Nucl. Phys. **56** (2006) 232.
- 74. H.G. Dosch and S. Narison, Phys. Lett. **B417** (1998) 173.
- 75. S. Narison, Phys. Lett. **B216** (1989) 191.
- 76. S. Narison, *Phys. Lett.* **B738** (2014) 346 (arXiv:1401.3692v3 [hep-ph]).
- 77. B.L. Ioffe, Nucl. Phys. **B188** (1981) 317.
- 78. B.L. Ioffe, Nucl. Phys. **B191** (1981) 591.
- 79. A.A.Ovchinnikov and A.A.Pivovarov, Yad. Fiz. 48 (1988) 1135.
- 80. S. Narison, Phys. Lett. B605 (2005) 319.
- 81. S. Narison, *Phys. Lett.* **B300** (1993) 293.
- 82. S. Narison, Phys. Lett. **B361** (1995) 121.
- 83. S. Narison, Phys. Lett. **B387** (1996) 162.
- 84. F.J. Yndurain, hep-ph/9903457.
- 85. S. Narison, Phys. Lett. **B387** (1996) 162.
- 86. S. Narison, Phys. Lett. **B361** (1995) 121.
- 87. S. Narison, Phys. Lett. B624 (2005) 223.
- 88. J.S. Bell and R.A. Bertlmann, Nucl. Phys. **B227** (1983) 435.
- 89. R.A. Bertlmann, Acta Phys. Austriaca 53 (1981) 305.
- 90. R.A. Bertlmann and H. Neufeld, Z. Phys. C27 (1985) 437.
- 91. S. Narison, Phys. Lett. B673 (2009) 30 and references therein.
- 92. R.M. Albuquerque, S. Narison, *Phys. Lett.* **B694** (2010) 217.
- 93. R.M. Albuquerque, S. Narison, M. Nielsen, Phys. Lett. **B684** (2010) 236.
- 94. G. S. Bali, C. Bauer and A. Pineda, arXiv: 1403.6477v1[hep-ph] (2014).

- 95. T. Lee, Phys. Rev. **D82**(2010)114021.
- 96. E.G. Floratos, S. Narison and E. de Rafael, Nucl. Phys. **B155** (1979) 155.
- 97. K.G. Chetyrkin, J.H. Kühn and M. Steinhauser, hep-ph/0004189 and references therein.
- 98. S. Aoki et al., FLAG working group, arXiv:1310.8555 [hep-lat] (2013).
- 99. C. McNeile et al., *Phys. Rev.* 87 (2013) 034503.
- 100. M. Davier et al., Eur. Phys. J. C56 (2008) 305.
- 101. D. Boito et al, arXiv:1503.03450.
- 102. R.A. Bertlmann, G. Launer and E. de Rafael, Nucl. Phys. ${\bf B250}$ (1985) 61.
- 103. R.A. Bertlmann et al., Z. Phys. C39 (1988) 231.
- 104. E. de Rafael, Nucl. Phys. Proc. Suppl. 96 (2001) 316.
- 105. S. Peris, B. Phily and E. de Rafael, Phys. Rev. Lett. 86 (2001) 14.
- 106. S. Narison, Nucl. Phys. Proc. Supp. 258-259 (2015) 189 (arXiv:1409.8148) and references therein.
- 107. P.M. Stevenson, Nucl. Phys. B868 (2013) 38.
- 108. S. J. Brodsky, G. P. Lepage and P. B. Mackenzie, Phys. Rev. D28 (1983) 228.
- 109. X.-G. Wu et al., arXiv:1405.3196 [hep-ph] (2014).
- 110. A.L. Kataev and S.V. Mikhailov, arXiv:1408.0122 [hep-ph] (2014).
- 111. J.-L. Kneur and A. Neveu, *Phys. Rev.* **D88** (2013) 074025.
- 112. D. Becirevic et al., JHEP 1202 (2012) 042.
- 113. M. Neubert, Phys. Rept. 245 (1994) 259.
- 114. C. McNeile et al., Phys. Rev. D86 (2012) 074503.
- 115. M. Baker et al., arXiv:1310.0941 [hep-ph] (2013).