Element Substitution Effect on Superconductivity in BiS<sub>2</sub>-Based NdO<sub>1-x</sub>F<sub>x</sub>BiS<sub>2</sub>

Takafumi Hiroi, Joe Kajitani, Atsushi Omachi, Osuke Miura, and Yoshikazu Mizuguchi\*

Department of Electrical and Electronic Engineering, Tokyo Metropolitan University, 1-1, Minami-osawa, Hachioji, 192-0397, Japan

Corresponding author: Y. Mizuguchi E-mail: mizugu@tmu.ac.jp Telephone: +81-42-677-2748 FAX: +81-42-677-2756

Abstract

Recently, new layered superconductors having a BiS<sub>2</sub>-type conduction layer have been discovered. NdO<sub>1-x</sub> $F_x$ BiS<sub>2</sub> is a typical BiS<sub>2</sub>-based superconductor with a maximum  $T_c$  of 5.4 K. In this study, the effect of element substitution within the superconducting layer of BiS<sub>2</sub>-based NdO<sub>0.5</sub> $F_{0.5}$ BiS<sub>2</sub> was investigated. We systematically synthesized two kinds of polycrystalline samples of NdO<sub>0.5</sub> $F_{0.5}$ Bi(S<sub>1-x</sub>Se<sub>x</sub>)<sub>2</sub> and NdO<sub>0.5</sub> $F_{0.5}$ Bi<sub>1-y</sub>Sb<sub>y</sub>S<sub>2</sub> by a two-step solid-state reaction method. The phase purity and the changes in lattice constants were investigated by x-ray diffraction. The superconducting properties were investigated by magnetic susceptibility and electrical resistivity measurements. It was found that the partial substitution of S by Se resulted in the uniaxial lattice expansion along the *a* axis. The superconducting transition temperature were gradually degraded

with increasing Se concentration in NdO<sub>0.5</sub>F<sub>0.5</sub>Bi(S<sub>1-x</sub>Se<sub>x</sub>)<sub>2</sub>. When Bi was partially substituted by Sb, the uniaxial lattice contraction along the *c* axis was observed in NdO<sub>0.5</sub>F<sub>0.5</sub>Bi<sub>1-y</sub>Sb<sub>y</sub>S<sub>2</sub>. In the Sb-substituted system, a metal-insulator transition was observed with increasing Sb concentration.

Keywords:  $BiS_2$ -based superconductor,  $NdO_{1-x}F_xBiS_2$ , element substitution, metal-insulator transition

# 1. Introduction

Since the discovery of the novel layered superconductor Bi<sub>4</sub>O<sub>4</sub>S<sub>3</sub>, many studies for exploring new superconductors and clarifying the mechanisms of superconductivity in the BiS<sub>2</sub> family have been carried out [1]. So far, three types of BiS<sub>2</sub>-based superconductors,  $Bi_4O_4S_3$  [1], REOBiS<sub>2</sub> (RE = La, Ce, Pr, Nd, Yb) [2-9], SrFBiS<sub>2</sub> [10,11], have been discovered. The highest record of the transition temperature  $(T_c)$  is 11 K in LaO<sub>0.5</sub>F<sub>0.5</sub>BiS<sub>2</sub> synthesized using a high-pressure technique. These BiS<sub>2</sub>-based superconductors basically have a layered structure composed of common BiS<sub>2</sub> superconducting layers and the blocking layers, which is quite similar to those of the cuprate and the Fe-based superconductors [13,14]. The superconducting properties of the BiS<sub>2</sub> family can be tuned by changing the structure of blocking layer. To induce superconductivity in the  $BiS_2$ -based layered materials, electron doping into the  $BiS_2$ layers is required [15-20]. For example, in the LaOBiS<sub>2</sub> system, superconductivity is induced by a partial substitution of  $O^{2-}$  by  $F^-$  or a partial substitution of  $La^{3+}$  by  $M^{4+}$ [2,21] at the blocking layers. Namely, the element substitution at the blocking layer is effective to induce/tune superconductivity in the BiS<sub>2</sub>-based family. Furthermore, it was reported that the superconducting properties are sensitive to the change in the local crystal structures [22]. For the REOBiS<sub>2</sub> systems (RE = La, Ce and Pr), the optimal (the highest) superconducting properties are obtained by optimizing the crystal structures by using a high-pressure technique [2,4,6,23-27].

Although there are many reports on element substitution effects of blocking layers in  $\text{REO}_{1-x}F_x\text{BiS}_2$ , the effect of element substitution at the superconducting layer has been reported in only one report. In Bi<sub>4</sub>O<sub>4</sub>S<sub>3</sub>, partial substitution of S by Se decreased its  $T_c$ 

[28]. In this study, the effect of element substitution at the superconducting layers on superconductivity of  $NdO_{0.5}F_{0.5}BiS_2$  was investigated. We synthesized Se-substituted  $NdO_{0.5}F_{0.5}Bi(S_{1-x}Se_x)_2$  and Sb-substituted  $NdO_{0.5}F_{0.5}Bi_{1-y}Sb_yS_2$ . These element substitutions basically generate the changes in the lattice constants without any change in the carrier concentration.

## 2. Experimental

In this study, the F concentration was fixed to be x = 0.5 because the highest  $T_c$  was obtained for x = 0.5 in NdO<sub>1-x</sub>F<sub>x</sub>BiS<sub>2</sub>. The polycrystalline samples of  $NdO_{0.5}F_{0.5}Bi(S_{1-x}Se_x)_2$  and  $NdO_{0.5}F_{0.5}Bi_{1-y}Sb_yS_2(x, y = 0, 0.1 \text{ and } 0.2)$  were prepared by solid-state The the two-step reaction method. starting materials for NdO<sub>0.5</sub>F<sub>0.5</sub>Bi(S<sub>1-x</sub>Se<sub>x</sub>)<sub>2</sub> are Nd<sub>2</sub>O<sub>3</sub> powders, Nd<sub>2</sub>S<sub>3</sub> powders, NdF<sub>3</sub> powders, Bi grains, BiSe<sub>2</sub> powders and S grains. The starting materials for  $NdO_{0.5}F_{0.5}Bi_{1-v}Sb_vS_2$  are  $Nd_2O_3$ powders, Nd<sub>2</sub>S<sub>3</sub> powders, NdF<sub>3</sub> powders, Bi grains, Sb powders and S grains. The mixtures with the nominal compositions  $NdO_{0.5}F_{0.5}Bi(S_{1-x}Se_x)_2$ of and NdO<sub>0.5</sub>F<sub>0.5</sub>Bi<sub>1-y</sub>Sb<sub>y</sub>S<sub>2</sub> were mixed-well, ground, pelletized, sealed in an evacuated quartz tube and heated at 800 °C for 15 h. The obtained products were ground, pelletized, sealed in an evacuated quartz tube and annealed at 800 °C for 15 h again. The obtained samples were characterized by powder X-ray diffraction (XRD) using the  $\theta$  -  $2\theta$  method with a CuK $\alpha$  radiation. The lattice constants were calculated using the peak positions. The temperature dependence of magnetization was measured by a superconducting quantum interface device (SQUID) magnetometer with an applied field of 5 Oe. The temperature dependence of electrical resistivity was measured by the four-probe method.

### 3. Results

Figure 1 shows the powder XRD patterns of (a)NdO<sub>0.5</sub>F<sub>0.5</sub>Bi(S<sub>1-x</sub>Se<sub>x</sub>)<sub>2</sub> and (b)NdO<sub>0.5</sub>F<sub>0.5</sub>Bi<sub>1-y</sub>Sb<sub>y</sub>S<sub>2</sub> (x, y = 0, 0.1 and 0.2). These XRD patterns were indexed using the *P4/nmm* space group. In the XRD patterns of NdO<sub>0.5</sub>F<sub>0.5</sub>Bi(S<sub>1-x</sub>Se<sub>x</sub>)<sub>2</sub>, impurity peaks appeared in the doping range of  $y \ge 0.1$ . In contrast, the impurity peaks were not detected upon Sb substitution in the XRD patterns of NdO<sub>0.5</sub>F<sub>0.5</sub>Bi<sub>1-y</sub>Sb<sub>y</sub>S<sub>2</sub>. Almost all of the peaks became slightly broader in the substituted samples. The lattice constants *a* and *c* were calculated using the positions of the (200) peaks and the (004) peaks, respectively.

The Se-concentration dependences of the lattice constants of the *a* axis and *c* axis for  $NdO_{0.5}F_{0.5}Bi(S_{1-x}Se_x)_2$  is shown in Figs. 2(a) and (b), respectively. With increasing Se concentration, the lattice constant of the *a* axis increased while the lattice constants of the *c* axis did not change obviously in  $NdO_{0.5}F_{0.5}Bi(S_{1-x}Se_x)_2$ . The Se substitution for the S site resulted in a uniaxial lattice expansion along the *a* axis.

The Sb-concentration dependences of the lattice constants of the *a* axis and *c* axis for  $NdO_{0.5}F_{0.5}Bi_{1-y}Sb_yS_2$  is shown in Figs. 2(a) and (b), respectively. With increasing Sb concentration, the lattice constants of the *a* axis did not change obviously while the lattice constant of the *c* axis decreased in  $NdO_{0.5}F_{0.5}Bi_{1-y}Sb_yS_2$ . The Sb substitution for the Bi site resulted in a uniaxial lattice contraction along the *c* axis.

The temperature dependences of magnetic susceptibility ( $\chi$ ) of NdO<sub>0.5</sub>F<sub>0.5</sub>Bi(S<sub>1-x</sub>Se<sub>x</sub>)<sub>2</sub> (x = 0, 0.1 and 0.2) are shown in Fig. 3. The inset shows the Se-concentration dependences of the  $T_{c_onset}$  and the  $T_{c_10\%}$ . The  $T_{c_10\%}$  is defined as a temperature where the value of  $\chi$  becomes 10 % of  $\chi$ (2 K). The  $T_{c_onset}$  and  $T_{c_10\%}$  decreased with increasing Se concentration. The shielding volume fraction of NdO<sub>0.5</sub>F<sub>0.5</sub>Bi(S<sub>1-x</sub>Se<sub>x</sub>)<sub>2</sub> also decreased drastically. On the basis of these results, we concluded that the Se substitution for the NdO<sub>0.5</sub>F<sub>0.5</sub>BiS<sub>2</sub> superconductor degraded superconducting properties and finally destroyed the superconducting states.

For the NdO<sub>0.5</sub>F<sub>0.5</sub>Bi<sub>1-y</sub>Sb<sub>y</sub>S<sub>2</sub> system, superconductivity was strongly suppressed by the Sb substitution. Even for y = 0.1, superconducting transition was not observed in the magnetic susceptibility measurements. Therefore, we performed electrical resistivity measurements to investigate the Sb substitution effect on the physical properties. Figure 4 shows the temperature dependences of electrical resistivity for NdO<sub>0.5</sub>F<sub>0.5</sub>Bi<sub>1-y</sub>Sb<sub>y</sub>S<sub>2</sub>. The resistivity drastically increased with increasing Sb concentration. When the Sb concentration was y = 0.1, the value of resistivity was  $1.90 \times 10^2$  mΩcm at 6 K. When the Sb concentration was y = 0.2, resistivity was  $1.35 \times 10^5$  mΩcm at 6 K. The value of resistivity for y = 0.1 was about  $10^3$  times larger than that of y = 0.1. The remarkable change suggests that the Sb substitution for the Bi site results in the metal-insulator transition in the NdO<sub>1-x</sub>F<sub>x</sub>BiS<sub>2</sub> system. Having considered the one-dimensional character of the electronic states in the BiS<sub>2</sub>-based materials [15], we speculate that the observed metal-insulator transition would be related to the Anderson localization. To investigate further, detailed studies on transport properties and crystal structure using single crystals are needed.

### 4. Conclusions

The effect of the element substitution within the superconducting layer on superconductivity in the BiS<sub>2</sub>-based superconductor NdO<sub>0.5</sub>F<sub>0.5</sub>BiS<sub>2</sub> was investigated. The polycrystalline samples of NdO<sub>0.5</sub>F<sub>0.5</sub>Bi(S<sub>1-x</sub>Se<sub>x</sub>)<sub>2</sub> and NdO<sub>0.5</sub>F<sub>0.5</sub>Bi<sub>1-y</sub>Sb<sub>y</sub>S<sub>2</sub> (x, y = 0, 0.1 and 0.2) were synthesized by the two-step solid state reaction method. When S was substituted by Se, the lattice constant of the *a* axis increased, and the superconducting properties ( $T_c$  and shielding volume fraction) were degraded. When Bi was substituted by Sb, the lattice constant of the *c* axis decreased, and a metal-insulator transition was observed. The element substitution within the superconducting layer degrades superconductivity in the NdO<sub>1-x</sub> $F_x$ BiS<sub>2</sub> system.

## Acknowledgements

The authors would like to thank Prof. K. Kuroki of Osaka University for fruitful discussion. This work was partly supported by JSPS KAKENHI Grant Numbers 25707031, 26600077.

#### References

[1] Mizuguchi, Y., Fujihisa, H., Gotoh, Y., Suzuki, K., Usui, H., Kuroki, K., Demura, S., Takano, Y., Izawa, H., Miura, O.: BiS<sub>2</sub>-based layered superconductor Bi<sub>4</sub>O<sub>4</sub>S<sub>3</sub>. Phys. Rev. B. 86, 220510(1-5) (2012)

[2] Mizuguchi, Y., Demura, S., Deguchi, K., Takano, Y., Fujihisa, H., Gotoh, Y., Izawa,
H., Miura, O.: Superconductivity in Novel BiS<sub>2</sub>-Based Layered Superconductor
LaO<sub>1-x</sub>F<sub>x</sub>BiS<sub>2</sub>. J. Phys. Soc. Jpn. 81, 114725(1-5) (2012).

[3] Xing, J., Li, S., Ding, X., Yang, H., Wen, H.H.: Superconductivity appears in the vicinity of semiconducting-like behavior in  $\text{CeO}_{1-x}\text{F}_x\text{BiS}_2$ . Phys. Rev. B. 86, 214518(1-5) (2012).

[4] Demura, S., Deguchi, K., Mizuguchi, Y., Sato, K., Honjyo, R., Yamashita, A., Yamaki, T., Hara, H., Watanabe, T., Denholme, S.J., Fujioka, M., Okazaki, H., Ozaki, T., Miura, O., Yamaguchi, T., Takeya, H., Takano, Y.: Coexistence of bulk superconductivity and ferromagnetism in  $CeO_{1-x}F_xBiS_2$ . arXiv:1311.4267.

[5] Jha, R., Kumar, A., Singh, S. K., Awana, V. P. S.: Synthesis and superconductivity of new BiS<sub>2</sub> based superconductor PrO<sub>0.5</sub>F<sub>0.5</sub>BiS<sub>2</sub>. J. Sup. Novel Mag. 26, 499-502 (2013).

[6] Kajitani, J., Deguchi, K., Hiroi, T., Omachi, A., Demura, S., Takano, Y., Miura, O., Mizuguchi, Y.: Enhancement of  $T_c$  by uniaxial lattice contraction in BiS<sub>2</sub>-based superconductor PrO<sub>0.5</sub>F<sub>0.5</sub>BiS<sub>2</sub>. J. Phys. Soc. Jpn., in printing (arXiv: 1401.7506).

[7] Demura, S., Mizuguchi, Y., Deguchi, K., Okazaki, H., Hara, H., Watanabe, T., Denholme, S. J., Fujioka, M., Ozaki, T., Fujihisa, H., Gotoh, Y., Miura, O., Yamaguchi, T., Takeya, H., Takano, Y.: New Member of BiS<sub>2</sub>-Based Superconductor NdO<sub>1-x</sub>F<sub>x</sub>BiS<sub>2</sub>.
J. Phys. Soc. Jpn. 82, 033708(1-3) (2013).

[8] Jha, R., Kumar, A., Singh, S. K., Awana, V. P. S.: Superconductivity at 5K in NdO<sub>0.5</sub>F<sub>0.5</sub>BiS<sub>2</sub>. J. Appl. Phys. 113, 056102(1-10) (2013).

[9] Yazici, D., Huang, K., White, B. D., Chang, A. H., Friedman, A. J., Maple, M. B.: Superconductivity of F-substituted LnOBiS<sub>2</sub> (Ln=La, Ce, Pr, Nd, Yb) compounds. Philosophical Magazine 93, 673-680 (2012).

[10] Lin, X., Ni, X., Chen, B., Xu, X., Yang, X., Dai, J., Li, Y., Yang, X., Luo, Y., Tao, Q., Cao, G., Xu, Z.: Superconductivity induced by La doping in Sr<sub>1-x</sub>La<sub>x</sub>FBiS<sub>2</sub>. Phys. Rev. B 87, 020504(1-4) (2013).

[11] Sakai, H., Kotajima, D., Saito, K., Wadati, H., Wakisaka, Y., Mizumaki, M., Nitta, K., Tokura, Y., Ishiwata, S.: Insulator-to-Superconductor Transition upon Electron Doping in a BiS<sub>2</sub>-Based Superconductor  $Sr_{1-x}La_xFBiS_2$ . J. Phys. Soc. Jpn. 83, 014709(1-7) (2014).

[12] Mizuguchi, Y., Hiroi, T., Kajitani, J., Takatsu, H., Kadowaki, H., Miura, O.: Stabilization of high- $T_c$  phase of BiS<sub>2</sub>-based superconductor LaO<sub>0.5</sub>F<sub>0.5</sub>BiS<sub>2</sub> using high-pressure synthesis. J. Phys. Soc. Jpn., in printing (arXiv: 1402.5189).

[13] Bednorz, J. G., Müller, K. A.: Possible High  $T_c$  Superconductivity in the Ba - La-Cu- O System. Z. Physik B 64, 189-193 (1986).

[14] kamihara, Y., Watanabe, T., Hirano, M., Hosono, H.: Iron-Based Layered Superconductor La[ $O_{1-x}F_x$ ]FeAs (x = 0.05-0.12) with  $T_c = 26$  K. J. Am. Chem. Soc. 130, 3296-3297 (2008).

[15] Usui, H., Suzuki, K., Kuroki, K.: Minimal electronic models for superconductingBiS<sub>2</sub> layers. Phys. Rev. B 86, 220501(1-5) (2012).

[16] Yildirim, T.: Ferroelectric soft phonons, charge density wave instability, and strong electron-phonon coupling in BiS<sub>2</sub> layered superconductors: A first-principles study.

Phys. Rev. B 87, 020506(R) (1-4) (2013).

[17] Shein, I. R., Ivanovskii, A. L.: Electronic band structure and Fermi surface for new layered superconductor  $LaO_{0.5}F_{0.5}BiS_2$  in comparison with parent phase  $LaOFBiS_2$  from first principles. JETP Lett. 96, 859-864 (2012).

[18] Li, B., Xing, Z. W., Huang, G. Q.: Phonon spectra and superconductivity of BiS<sub>2</sub>-based compounds  $LaO_{1-x}F_xBiS_2$ . arXiv:1210.1743.

[19] Martins, G.B., Moreo, A., Dagotto, E.: RPA analysis of a two-orbital model for the BiS<sub>2</sub>-based superconductors. Phys. Rev. B 87, 081102(1-5) (2013).

[20] Morice, C., Artacho, E., Dutton, S. E., Molnar, D., Kim, H. J., Saxena, S. S.: Electronic and magnetic properties of superconducting  $LnO_{1-x}F_xBiS_2$  (Ln = La, Ce,

Pr, and Nd) from first principles. arXiv:1312.2615.

[21] Yazici, D., Huang, K., White, B. D., Jeon, I., Burnett, V. W., Friedman, A. J., Lum, I. K., Nallaiyan, M., Spagna, S., Maple, M. B.: Superconductivity induced by electron doping in  $La_{1-x}M_xOBiS_2$  (*M*= Ti, Zr, Hf, Th). Phys. Rev. B 87, 174512(1-8) (2013).

[22] Suzuki, K., Usui, H., Kuroki, K.: Minimum model and its theoretical analysis for superconducting materials with BiS<sub>2</sub> layers. Phys. Procedia, 45, 21-24 (2013).

[23] Kotegawa, H., Tomita, Y., Tou, H., Izawa, H., Mizuguchi, Y., Miura, O., Demura,
S., Deguchi, K., Takano, Y.: Pressure Study of BiS<sub>2</sub>-Based Superconductors Bi<sub>4</sub>O<sub>4</sub>S<sub>3</sub>
and La(O,F)BiS<sub>2</sub>. J. Phys. Soc. Jpn, 81, 103702(1-4) (2012).

[24] Wolowiec, C. T., White, B. D., Jeon, I., Yazici, D., Huang, K., Maple, M. B.: Enhancement of superconductivity near the pressure-induced semiconductor– metal transition in the BiS<sub>2</sub>-based superconductors  $LnO_{0.5}F_{0.5}BiS_2$  (Ln = La, Ce, Pr, Nd). J. Phys.: Condens. Matter 25, 422201(1-6) (2013).

[25] Tomita, T., Ebata, M., Soeda, H., Takahashi, H., Fujihisa, H., Gotoh, Y., Mizuguchi,

Y., Izawa, H., Miura, O., Demura, S., Deguchi, K., Takano, Y.: Pressure-induced Enhancement of Superconductivity in BiS<sub>2</sub>-layered LaO<sub>1-x</sub> $F_x$ BiS<sub>2</sub>. arXiv:1309.4250.

[26] Deguchi, K., Mizuguchi, Y., Demura, S., Hara, H., Watanabe, T., Denholme, S. J., Fujioka, M., Okazaki, H., Ozaki, T., Takeya, H., Yamaguchi, T., Miura, O., Takano, Y.: Evolution of superconductivity in  $LaO_{1-x}F_xBiS_2$  prepared by high pressure technique. EPL 101, 17004(1-5) (2013).

[27] Kajitani, J., Deguchi, K., Omachi, A., Hiroi, T., Takano, Y., Takatsu, H., Kadowaki, H., Miura, O., Mizuguchi, Y.: Correlation between crystal structure and superconductivity in  $LaO_{0.5}F_{0.5}BiS_2$ . Solid State Commun. 181, 1-4 (2014).

[28] Jha, R., and Awana, V.P.S.: Effect of Se doping in recently discovered layeredBi<sub>4</sub>O<sub>4</sub>S<sub>3</sub> Superconductor. Physica C 498, 45-49 (2014).

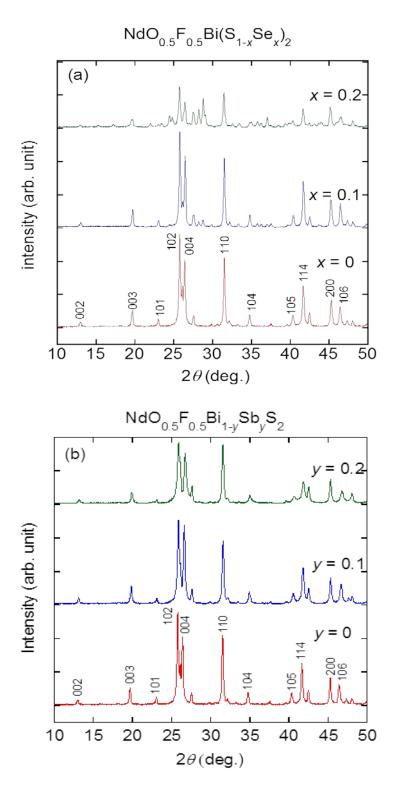


Fig. 1 XRD patterns of (a)  $NdO_{0.5}F_{0.5}Bi(S_{1-x}Se_x)_2$  (x = 0, 0.1, 0.2) and (b)  $NdO_{0.5}F_{0.5}Bi_{1-y}Sb_yS_2$  (y = 0, 0.1, 0.2).

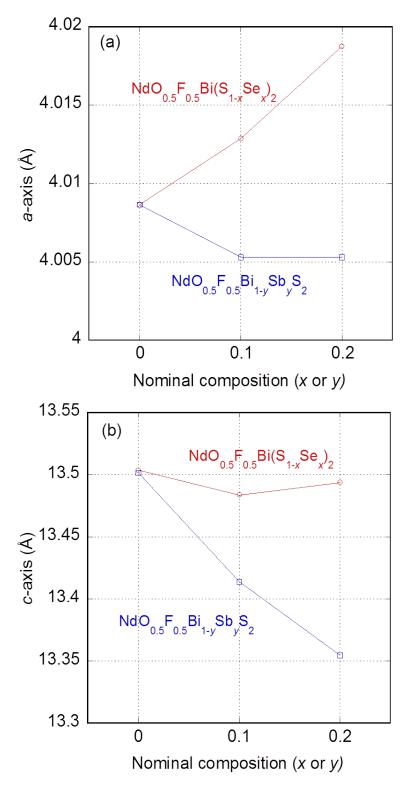


Fig. 2 Se-concentration x dependence (or Sb-concentration y dependence) of the lattice constants of (a) *a*-axis and (b) *c*-axis.

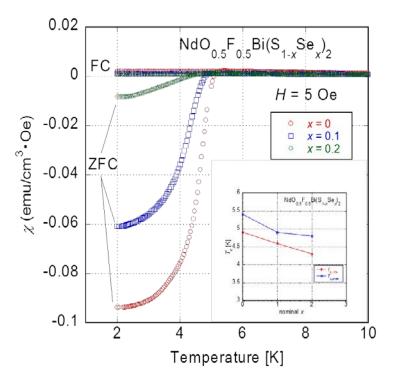


Fig. 3 Temperature dependences of the magnetic susceptibility ( $\chi$ ) of NdO<sub>0.5</sub>F<sub>0.5</sub>Bi(S<sub>1-x</sub>Se<sub>x</sub>)<sub>2</sub> (x = 0, 0.1, 0.2).

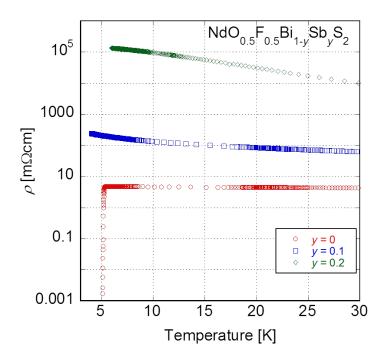


Fig. 4 Temperature dependences of electrical resistivity ( $\rho$ ) of NdO<sub>0.5</sub>F<sub>0.5</sub>Bi<sub>1-y</sub>Sb<sub>y</sub>S<sub>2</sub> (y = 0, 0.1, 0.2).