Occurrence and core-envelope structure of 1–4x Earth-size planets around Sun-like stars

Geoffrey W. Marcy * , Lauren M. Weiss * , Erik A. Petigura * , Howard Isaacson * , Andrew W. Howard † and Lars A. Buchhave

*University of California, Berkeley,†Institute for Astronomy, University of Hawaii, and ‡Harvard-Smithsonian Center for Astrophysics,

Submitted to Proceedings of the National Academy of Sciences of the United States of America

Small planets, 1-4x the size of Earth, are extremely common around Sun-like stars, and surprisingly so, as they are missing in our solar system. Recent detections have yielded enough information about this class of exoplanets to begin characterizing their occurrence rates, orbits, masses, densities, and internal structures. The Kepler mission finds the smallest planets to be most common, as 26% of Sun-like stars have small, 1-2 R_{\oplus} planets with orbital periods under 100 days, and 11% have 1–2 R_{\oplus} planets that receive 1-4x the incident stellar flux that warms our Earth. These Earth-size planets are sprinkled uniformly with orbital distance (logarithmically) out to 0.4 AU, and probably beyond. Mass measurements for 33 transiting planets of 1-4 R_{\oplus} show that the smallest of them, $R < 1.5~R_{\oplus}$, have the density expected for rocky planets. Their densities increase with increasing radius, likely caused by gravitational compression. Including solar system planets yields a relation: $\rho = 2.32 + 3.19R/R_{\oplus}$ [g cm⁻³]. Larger planets, in the radius range 1.5–4.0 R_{\oplus} , have densities that decline with increasing radius, revealing increasing amounts of lowdensity material (H and He or ices) in an envelope surrounding a rocky core, befitting the appellation "mini-Neptunes." Planets of \sim 1.5 R_{\oplus} have the highest densities, averaging near 10 g cm $^{-3}.$ The gas giant planets occur preferentially around stars that are rich in heavy elements, while rocky planets occur around stars having a range of heavy element abundances. One explanation is that the fast formation of rocky cores in protoplanetary disks enriched in heavy elements permits the gravitational accumulation of gas before it vanishes, forming giant planets. But models of the formation of 1-4 R_{\oplus} planets remain uncertain. Defining habitable zones remains difficult, without benefit of either detections of life elsewhere or an understanding of life's biochemical origins.

extrasolar planets

Significance Statement

Among the nearly 4000 planets known around other stars, the most common are 1–4x the size of Earth. A quarter of Sunlike stars have such planets orbiting within half an Earth's orbital distance of them, and more surely orbit farther out. Measurements of density show that the smallest planets are mostly rocky while the bigger ones have rocky cores fluffed out with hydrogen and helium gas, and likely water, befitting the term "mini-Neptunes." The division between these two regimes is near 1.5 R_{\oplus} . Considering exoplanet hospitality, 11% of Sun-like stars have a planet of 1–2x the size of Earth that receives between 1.0–4.0x the incident stellar light that our Earth enjoys. However, we remain ignorant of the origins of, and existence of, exobiology, leaving the location of the habitable zone uncertain.

ASA's Kepler mission astonishingly revealed a preponderance of planets having sizes between 1 and 4 times the diameter of Earth [1, 2, 3, 4, 5]. Our Solar System has no planets larger than Earth and smaller than Neptune (3.9 R_{\oplus}). As such, these new planets are poorly understood. Uranus and Neptune provide clues: they have rocky cores of $\sim 10~M_{\oplus}$, enveloped by a modest amounts of H and He gas. But the clues are limited by the difficulty in explaining only modest amounts of gas with standard models of runaway gas accretion in the protoplanetary disk [6, 7, 8, 9]. Planet formation mod-

els face another challenge as they predicted very few planets with final sizes 1–4 R_{\oplus} [10, 11, 12].

This great population of sub-Neptune-mass exoplanets had first been revealed by precise Doppler surveys of stars within 50 pc [13, 14], a finding that Kepler 's discoveries confirm. While most of the over 3000 1–4 R_{\oplus} planets found by Kepler are officially only "candidates," 90% of those candidates are real planets [15, 5, 16]. After accounting for detection efficiencies, one may calculate the occurrence rate of small planets, which reveal that the majority of planets orbiting within 1 AU of solar-type stars, both those near (RV surveys) and far (Kepler survey), are smaller than Uranus and Neptune (i.e., $<\sim 4$ R_{\oplus}), as described below.

Occurrence Rates of 1–4 R_⊕ Planets

Kepler is superior to RV surveys for measuring occurrence rates of planets down to 1 R_{\oplus} because it is better at detecting those planets. The Doppler reflex velocity of an Earth-size planet orbiting at 0.3 AU is only 0.2 m s⁻¹, difficult to detect with an observational precision of 1 m s⁻¹. But such Earth-size planets show up as a ~10-sigma dimming of the host star after co-adding the brightness measurements from each transit.

The occurrence rate of Earth-size planets is a major goal of exoplanet science. With three years of Kepler photometry in hand, two groups worked to account for the detection biases in Kepler planet detection caused by photometric noise, orbital inclination, and the completeness of the Kepler transiting-planet detection pipeline [17, 5, 4]. They found that within 0.25 AU of solar-type stars, small planets of 1–3x the size of Earth orbit $\sim 30\pm 5\%$ of Sun-like stars. In contrast, only $2\pm 1\%$ have larger planets of Neptune-size $(4-6~R_{\oplus})$, and only 0.5% have Jupiter-size planets $(8-11~R_{\oplus})$ orbiting that close [17, 4]. Intriguingly, the occurrence rate of close-in Jupiter-size planets found around stars in the Kepler field of view seems to be about half that found around nearby stars, a difference not understood [18].

A new planet search of nearly 4 years of Kepler photometry revealed planets as small as 1 R_{\oplus} and orbital periods up to 200 days [19]. In this tour de force, they found 603 planets, including 8 planets having sizes 1–2 R_{\oplus} that receive 1–4x the incident stellar light flux that the Earth enjoys. This

Reserved for Publication Footnotes

new search accounted for detectability efficiency of the smallest, Earth-size planets by injecting into the *Kepler* brightness measurements synthetic dimmings caused by fake planets, and noting the detection success rate. This "injection and recovery" of fake Earth-size planets yields a quantitative correction for efficiency, allowing determination of the true occurrence rate of Earth-size planets.

Figure 1 shows the resulting fraction of Sun-like stars having planets of different sizes [19] with orbital periods of 5–100 days. The lowest two bins show that 26.2% of Sun-like stars have a planets of size, 1–2 R_{\oplus} , with orbital periods under 100 days. Planets as large as Jupiter (11.2 R_{\oplus}) and Saturn (9.5 R_{\oplus}) are more rare, occuring around less than ~1% of Sun-like stars in such orbits. We do not know if the drop-off for the smallest planets is real, a statistical fluctuation, or an incomplete bias correction

Figure 2 shows the resulting occurrence rate of planets around Sun-like stars as a function of orbital period. The rate is about 15% at all orbital periods, within bins of multiples of orbital period (i.e. 10–20d, 20–40d, 40–80d), as shown in Figure 2. This constant planet occurrence with increasing orbital distance, in equal logarithmic bins, surely informs planet formation theory. Indeed, we know of no theoretical cause of major discontinuities in planet formation efficiency inside 1 AU. No phase changes of major planet-building material occur in that region. A smoothly varying occurrence rate, both observed and theoretically, supports mild extrapolations of planet occurrence rates beyond orbital periods of 100 days where the measured rates are empirically secure [19].

Spectroscopy of the host stars of the Earth-size planets yields their luminosities, providing a measure of the incident stellar light fluxes falling on the planets. This analysis shows 11% of Sun-like stars have a planet of 1–2 R_{\oplus} that receives 1-4x the incident stellar flux that warms our Earth. We note that all 10 such planets detected in Petigura et al. orbit stars with sizes 0.5-0.8 solar radii, i.e. smaller than the Sun. The occurrence of Earth-size planet for Sun-size stars may be somewhat different. It is likely that a similar number Sun-like stars (11%) have 1–2 R_{\oplus} planets that receive 1/4–1x the incident flux that Earth enjoys. Thus, if one were to extrapolate to planets receiving 1/4–1x the incident flux of Earth, \sim 22% of Sun-like stars have a 1-2 R_{\oplus} planet that receives warming starlight within a factor of 4 of that enjoyed by our Earth, yielding similar surface temperatures, depending on surface reflectivity and greenhouse effects.

Properties: Masses, Radii, and Densities

Though 1–4 R_{\oplus} planets are common, the theory of their interior structures and chemical compositions is under active investigation [20, 21, 22, 23, 24, 25, 26, 27, 28]. The measured radii, masses, and densities of small planets constrain the relative amounts of iron and nickel, silicate rock, water, and H and He gas inside the planets. Yet the measurements of planet radius and mass leave degeneracies in the interior composition. Even Uranus and Neptune, which have precisely measured gravitational fields, have compositional degeneracies [29]. The interior compositions of small exoplanets are similarly compromised by the possible different admixtures of the rock, water, and gas. Nonetheless, systematic correlations surely exist between planet mass, radius, orbital distance, and stellar type [30, 28, 31, 32], making measurements of exoplanet radii and masses useful for understanding the key processes of their formation.

Radii of exoplanets are measured based on the fractional dimming of host stars as planets transit and are known for all Kepler objects of interest. Planet masses require additional observations, and stem from Doppler-measured reflex motion of the host star or from variations in the time the planet crossing in front of the star each orbit (transit-timing variations, TTV) caused by planets pulling gravitationally on each other.

To date, 33 planets of $1\text{--}4~R_{\oplus}$ have measured radii and masses with better than $2\text{-}\sigma$ quoted accuracy. The Kepler Team recently announced the masses and radii of 16 small transiting planets, doubling the number of such well-studied planets [16], and the transit-timing variations of Kepler-11 planet system and other Kepler Objects of Interest (KOI) have provided additional measured masses [33, 34, 32].

Figure 3 shows two representative applications of the Doppler technique to determine planet masses for Kepler-78 and Kepler-406. Each star reveals repeated dimmings in Kepler photometry due to their transiting planets with orbital periods of 8.5 hours and 2.43 days [2], giving planet radii of 1.20 and 1.41 R_{\oplus} , respectively. Doppler measurements exhibit periodicites in phase with the the orbit, yielding the reflex velocities of the star and hence the masses of both planets, 1.69 and 4.71 M_{\oplus} , respectively. The resulting densities of the two planets are $5.3 \pm 1.8 \text{ g cm}^{-3}$ and $9.2 \pm 3.3 \text{ g cm}^{-3}$, respectively, both consistent with a purely rocky interior [35, 36, 16]. (For reference, the Earth's bulk density is $5.5~\mathrm{g\,cm}^{-3}$.) These Doppler measurements are expensive, requiring ~45 minute exposures with the world's largest telescopes on 50–100 different nights, while maintaining a Doppler zero-point with a precision of 1 m s⁻¹, i.e., measuring wavelengths to 9 significant digits.

In the analysis that follows, we include both Doppler-determined and TTV-determined planet masses. It is worth noting that the TTV planet masses are mostly lower than the RV-determined masses for given radii (though Doppler and TTV measurements of the same planets agree), for reasons not understood [32]. Perhaps multi-planet systems, which allow TTV measurements, survive dynamically only if the planet masses are low enough to limit catastrophic dynamical chaos.

All 33 transiting 1–4 R_{\oplus} planets with measured radii, (>2- σ) masses, and densities were vetted in detail [32]. We explore the interdependencies among these three measured quantities for 1–4 R_{\oplus} planets in Figures 4 and 5. Figure 4 shows planet density as a function of radius for all 33 known exoplanets smaller than 4 R_{\oplus} (dots). We also include Mars, Venus, and Earth (diamonds at left) and Uranus and Neptune (diamonds at right) as touchstones. The planets reveal a dichotomy in their densities: those larger than 2 R_{\oplus} are, with one exception, lower density than Earth, indicating their interiors contain substantial volumes of non-rocky, low-density material. For planets larger than 1.5 R_{\oplus} , density declines with increasing radius; bigger planets have increasing amounts of low-density gas.

By contrast, the smallest planets (1–1.5 R_{\oplus}) all have measured densities above 5 g cm⁻³, consistent with interiors of rock (silicate) and iron-nickel. Indeed, though the scatter is large, the planets smaller than 1.5 R_{\oplus} have measured densities that increase with increasing radius (left side of Figure 4). The highest densities occur near a planet radius of ~1.5 R_{\oplus} , at which value the average planet density is 7.6 g cm⁻³[32, 37], indicating purely rocky interiors.

Among the prominent examples of planets with size 1.5–4.0 R_{\oplus} and sub-rocky densities are GJ 1214 b [38, 39, 40, 41] with a radius of 2.68 R_{\oplus} and a mass of only 6.55 M_{\oplus} , yielding a bulk density of 1.87 g cm⁻³. For comparison, Uranus and Neptune have densities of 1.27 and 1.63 g cm⁻³, well below Earth's (5.51 g cm⁻³). Similarly, the five inner planets around Kepler-11, as well as the exoplanets GJ 3470 b, 55 Cnc e, and Kepler-68 b all have densities less than 5 g cm⁻³,

with some under 1 g cm⁻³[33, 42, 43, 44, 45, 46]. Thus, as shown in Figure 4, planets of 2–4 R_{\oplus} have densities too low to be mostly rock by volume.

Even larger planets, 4-6 R_{\oplus} , have densities that are even lower, near 1.0 g cm⁻³[47, 48]. Jupiter and Saturn in our Solar System similarly have densities near unity, due to large amounts of gas. Similarly, the sub-Earth bulk densities of planets larger than 2 R_{\oplus} indicate that they contain significant amounts of H, He, and probably some water [49, 50, 51, 52].

In contrast, the following planets with radii less 2 R_{\oplus} all have 2- σ measured densities over 5 g cm⁻³: CoRoT 7b, Kepler-10b, Kepler-36b, KOI-1843.03, Kepler-78b, Kepler 406b, Kepler 100b, Kepler 113b, and Kepler 99b [53, 54, 55, 56, 57, 35, 36, 16]. These are the known rocky exoplanets, all validated as real at the 99% confidence level. All of them are smaller than 1.5 R_{\oplus} .

Thus, we find a density dichotomy, with the dividing radius being near 1.5 R_{\oplus} . Planets smaller than 1.5 R_{\oplus} have densities consistent with a predominantly rocky interior, while those larger than 1.5 R_{\oplus} appear to contain increasing amounts of gas with increasing radius [31, 37, 52, 30, 28].

Structure: Core-Envelope Model of 1–4 R_{\oplus} Planets

The two domains of 1–4 R_{\oplus} planets, separated at 1.5 R_{\oplus} , motivate separate treatment of the mass-radius relationship in each domain. An empirical fit to the density-radius relation provides a way to explore the ratio of rocky to low-density material in some detail. We fit a linear relation to density as function of radius for all planets smaller than 1.5 R_{\oplus} . We restrict ourselves to a linear relation in this domain because the density measurements have large errors and because of the modest compressibility of rock.

In performing the weighted fit, we include all 22 exoplanets with radius and mass measurements, regardless of the quality of the mass measurement, to mitigate any bias in mass [32]. This linear fit includes the four solar system rocky planets with uncertainties of 10% in density so that they do not dominate the fit. We note that both the exoplanets and solar system planets exhibit an increase in density with increasing radius. The mass-density dependence for exoplanets is anchored with Kepler-78b having $R=1.2~R_{\oplus}$ and $\rho=5.3-5.6~{\rm g\,cm^{-3}}$ while the other exoplanets between $1.4-1.5~R_{\oplus}$ have mostly higher densities between $7-14~{\rm g\,cm^{-3}}$, albeit with large uncertainties (Figure 4).

By including exoplanets having measured masses that are marginally significant, we promote a statistically useful representation of planets of all masses at a given planet radius [16, 32, 37]. For all planets smaller than 1.5 R_{\oplus} , a linear fit to density as a function of radius yields

$$\rho = 2.32 + 3.19R/R_{\oplus}$$
 (for $R < 1.5R_{\oplus}$)

as described in [32]. This linear relation is displayed as the dashed line in Figure 4, and is translated into a mass-radius relation in Figure 5. The linear relation reveals a modest increase in density with increasing planet size up to $1.5\ R_{\oplus}$, likely due to gravitational compression. Among the exoplanets alone (without the solar system planets) the apparent rise in density with radius hinges precariously on the smallest exoplanet, Kepler-78b. We emphasize that the two constants in this linear relation are heavily influenced by the terrestrial planets in our Solar System that reside at larger orbital distances. This linear relation thus stems from a mélange of small planets orbiting both close-in and farther out.

For all planets larger than 1.5 R_{\oplus} , a power-law fit to mass as a function of radius is adequate to accommodate the appar-

ent curvature in the mass-radius measurements. The resulting power-law fit yields

$$M/M_{\oplus} = 2.69(R/R_{\oplus})^{0.93}$$
 (for $R > 1.5R_{\oplus}$)

as described in [32]. This mass-radius relation for 1.5–4.0 R_{\oplus} planets is shown as the solid line in the right half of Figure 4. Planet density apparently declines with radius, indicating increasing amounts of low-density material as planet radius increases. The solid curve in the right half of Figure 4 ($R > 1.5 R_{\oplus}$) resides systematically below the plotted points because the curve represents a power-law fit to *all* known exoplanets in that domain, while we have elected to plot only those points having mass measurements better than 2- σ for visual clarity.

Figure 5 shows measured planet mass vs. radius for all 33 planets having a mass measurement better than 2- σ . As in Figure 4, the dashed line shows the previously described linear fit to density vs. radius for all planets smaller than $1.5~R_{\oplus}$, likely composed of mostly rocky material. We consider the existence of an envelope of low-density material on top of a rocky core by extending the dashed line to radii greater than $1.5~R_{\oplus}$.

With such a linear extrapolation of the density relation, we can make an approximate prediction of the interior structure of planets larger than 1.5 R_{\oplus} . At a given mass, the dashed line represents an estimate of the size of the planet's rocky core. The size of a planet's low-density envelope, therefore, is represented by the horizontal distance between the dashed line and the plotted point for that planet. Consider the two examples of GJ 1214b and Kepler-94b, with dotted lines drawn from the planet's location in mass-radius space back to the radius representing their rocky cores (dashed line). The lengths of the dotted lines represent the additional radius, on top of any rocky core, that must consist of low density material to explain the enlarged radius at a given mass.

Thus, cloud of planets residing to the right of the "rocky" dashed line in Figure 5 support a model of exoplanet structure with both rock and volatiles. These planets have larger radii (and volumes) than can be explained by a purely rocky interior. Therefore, these planets surely contain large amounts of gas and ices to account for their large size, given their mass. Clearly, the planets larger than $2 R_{\oplus}$ are composed of large contributions of gas in addition to any rocky core.

A core-envelope model follows from the expectation that the more dense material will sink (differentiate) toward the center of the planet. The argument presented here for large amounts of low density material on a rocky core does not make use of any theoretical equation of state. The low-density material, presumably H and He gas, must exist in the planets larger than 2 R_{\oplus} on observational grounds alone.

Interiors, Formation and Evolution

The range of sizes of rocky planets is visible in Figures 4 and 5 as the observed rise in density and mass with increasing radius for planets smaller than $1.5~R_{\oplus}$. It is an extraordinary accomplishment in planetary astrophysics that the accurately determined radii, masses, and densities of planets smaller than $1.5~R_{\oplus}$ reveal increasing mass with radius, signalling their rocky interiors and associated gravitational compression. A linch-pin is Kepler-78b that has radius $1.2~R_{\oplus}$ and density $5.3~{\rm g\,cm^{-3}}$, compared to the handful of exoplanets of radius $1.4-1.5~R_{\oplus}$ that all have higher densities, displaying gravitational compression and supporting the linear relation for $\rho(R)$ in Figures 4 and 5. Of course, Mars, Venus, and Earth also

exhibit increasing density with radius, offering further support.

For those planets larger than $1.5~R_{\oplus}$, the dramatically decreasing density with increasing radius, visible in Figure 4, clearly indicates increasing amounts of volatiles. Extrapolating the mass-radius relation for purely rocky planets gives an approximate division of the core and envelope for these "mini-Neptunes." The dotted lines in Figure 5 give an example of this division. But that division is certainly too simple: planets of a given radius must also have a diversity of rocky core masses and radii [28, 32]. Because most of the mass resides in the core, not the gaseous envelope, only a diversity of rocky core sizes can explain, at a given radius, the observed spread of planets masses. Thus, the cloud of points in the right halves of Figures 4 and 5 represent planets with a range of both core masses and volatile content.

The existence of two planet domains on either side of 1.5 R_{\oplus} are consistent with planet formation models that suppose an accumulation of rocky material up to some critical rocky core mass, followed by accretion of H and He gas. The sequence of planets from 1–4 R_{\oplus} is then interpreted as a sequence of various amounts of iron-nickel and rocky material with either none or increasing amounts of accreted gas [58, 59, 60, 52, 61, 62, 11, 63, 64].

The spread in planet bulk densities at a given radius or mass may also be due to the subsequent photo-evaporation of volatiles. Such evaporation may be germane because nearly all of the 1–4 R_{\oplus} planets described here orbit within 0.1 AU of a host FGKM-type star, and therefore their envelopes would be subject to heating, UV deposition, and atmospheric escape [62, 61, 65, 52]. These mechanisms for loss of envelopes, along with models of in situ formation of mini-Neptunes, seem to predict the range of sizes, masses, and densities that are observed for the 1–4 R_{\oplus} planets [28]. Detailed models of planet interiors, including the range of chemical compositions, stratified differentiation, and equations of state are needed to predict the plausible bulk densities associated with planets with a given mass [8, 23, 24, 28, 37].

Correlations with Heavy Element Abundance

The abundances of heavy elements in the protoplanetary disks around young stars may influence the efficiency of formation of the rocky cores made of such elements. Spectra of the brightest Kepler host stars of transiting planets were analyzed by [66] to yield their abundances of heavy elements relative to the Sun ("metallicities"). The planets with sizes greater than $3.5 R_{\oplus}$ orbit host stars that have, on average, high metallicity: they are rich in heavy elements relative to the Sun. Figure 6 shows the metallicity on a log scale (zero being solar) of over 400 stars that host ~600 Kepler exoplanets [66].. Figure 6 shows that planetary systems seem to fall into three populations defined by different radii and associated stellar metallicities. The smallest planets $(R < 1.7 R_{\oplus})$ have, on average, host stars with metallicities slightly less than that of the Sun. The largest planets $(R > 3.4 R_{\oplus})$ orbit stars having systematically higher metallicities than the Sun.

One possible explanation for this correlation between planet size and the metallicity of the host star is that giant planets are created from a rocky core that accretes H and He gas from the protoplanetary disk. But the gas in protoplanetary disks disipates quickly (within a few million years). The heavy elements in the protoplanetary disk must form a rocky core quickly enough to accrete the gas before it vanishes. If so, the core can accrete H and He gas to form the low density, gaseous planet. Those stars (and their protoplanetary disks)

that have only modest metallicity (or less) form rocky cores more slowly, after most of the gas in the protoplanetary disk has vanished, leaving only rocky cores that are devoid of a gaseous envelope [66]. If this explanation is roughly correct, the Earth resides at a planetary sweet spot, coming from a protoplanetary disk with inadequate heavy elements to grow quickly enough to grab huge amounts of gas, but adequate to initiate complex biochemistry.

Habitable Zone: Humility and Hubris

Scientific knowledge of complex systems is normally anchored by, and repeatedly tested by, experimental evidence. The planetary conditions necessary for biology certainly qualify as a complex physical, chemical, and biological problem. A common construct toward such discussions is the "habitable zone," the orbital domain around a star where life can arise and flourish. Unfortunately, we have no empirical evidence of life arising, nor of it flourishing, around any other star.

Such lack of experimental evidence of life has not slowed the debate about the exact location of the habitable zone around stars of different types. The passion exhibited in this debate is worth some caution. We have no evidence of microbial life at any orbital location within our solar system beside the Earth. We have no empirical information about microbial life as a function of orbital distance from our Sun or from any other star. We also have no evidence of multicellular life around any other star, nor evidence of intelligent life.

Thus, we have no empirical knowledge about the actual domain of habitable zones, for any type of life, around any type of star. Moreover we have virtually no theoretical underpinnings about exobiology. We still do not know how biology started on Earth. We do not know the mechanisms that caused a transition from chemistry to biology, nor do we know the biochemical steps that spawn proteins, RNA, DNA, or cell membranes [67], though there is progress [68]. Indeed, we still have a poor definition of life [69].

Our ignorance about both the necessary planetary environments and the complex biochemical pathways for life should urge caution in predicting, with multiple significant digits, the location of the "habitable zones" around other stars. We can't predict if Mars, Europa, or Enceladus have habitable environments any better than we can predict the weather in our home town a week in advance.

What is needed is a census of biology among a sample of nearby stars, measuring the orbital locations and geological types of planets where biologies exist. A door-to-door census of life among stellar neighbors is needed to answer empirically and with credibility the true domain of habitability around other stars. That census can be carried out three ways: within our Solar System among water-bearing planets and moons, by space-borne telescopes that perform chemical assays of resolved rocky planets, and by searches for transmissions from technological beings.

Acknowlegments

We thank Leslie Rogers, Eric Lopez, Jonathan Fortney, Dimitar Sasselov, Jack Lissauer, Eugene Chiang, Greg Laughlin, and Sara Seager for valuable conversations. We thank the extraordinary group of engineers and scientists who worked tirelessly to produce the *Kepler* mission. *Kepler* was competitively selected as the tenth NASA Discovery mission. Funding for this mission is provided by the NASA Science Mission Directorate. Some of the data presented herein were obtained at the W. M. Keck Observatory, which is operated as a scientific partnership among the California Institute of Technology, the

University of California, and the National Aeronautics and Space Administration. The Keck Observatory was made possible by the generous financial support of the W. M. Keck Foundation. We thank the many observers who contributed to the measurements reported here. We thank the NSF Graduate Research Fellowship, grant DGE 1106400. This research has made use of the NASA Exoplanet Archive, which is oper-

- ated by the California Institute of Technology, under contract with the National Aeronautics and Space Administration under the Exoplanet Exploration Program. Finally, the authors wish to extend special thanks to those of Hawai'ian ancestry on whose sacred mountain of Mauna Kea we are privileged to be guests. Without their generous hospitality, the Keck observations presented herein would not have been possible.
- Borucki, W. J, Koch, D. G, Basri, G, Batalha, N, Brown, T. M, Bryson, S. T, Caldwell, D, Christensen-Dalsgaard, J, Cochran, W. D, DeVore, E, Dunham, E. W, Gautier, III, T. N, Geary, J. C, Gilliland, R, Gould, A, Howell, S. B, Jenkins, J. M, Latham, D. W, Lissauer, J. J, Marcy, G. W, Rowe, J, Sasselov, D, Boss, A, Charbonneau, D, Ciardi, D, Doyle, L, Dupree, A. K, Ford, E. B, Fortney, J, Holman, M. J, Seager, S, Steffen, J. H, Tarter, J, Welsh, W. F, Allen, C, Buchhave, L. A, Christiansen, J. L, Clarke, B. D, Das, S, Dsert, J.-M, Endl, M, Fabrycky, D, Fressin, F, Haas, M, Horch, E, Howard, A, Isaacson, H, Kjeldsen, H, Kolodziejczak, J, Kulesa, C, Li, J, Lucas, P. W, Machalek, P, McCarthy, D, MacQueen, P, Meibom, S, Miquel, T, Prsa, A, Quinn, S. N, Quintana, E. V, Ragozzine, D, Sherry, W, Shporer, A, Tenenbaum, P, Torres, G, Twicken, J. D, Van Cleve, J, Walkowicz, L, Witteborn, F. C, & Still, M. (2011) Characteristics of Planetary Candidates Observed by Kepler. II. Analysis of the First Four Months of Data. ApJ 736, 19.
- Batalha, N. M, Rowe, J. F, Bryson, S. T, Barclay, T, Burke, C. J, Caldwell, D. A, Christiansen, J. L, Mullally, F, Thompson, S. E, Brown, T. M, Dupree, A. K, Fabrycky, D. C, Ford, E. B, Fortney, J. J, Gilliland, R. L, Isaacson, H, Latham, D. W, Marcy, G. W, Quinn, S. N, Ragozzine, D, Shporer, A, Borucki, W. J, Ciardi, D. R, Gautier, III, T. N, Haas, M. R, Jenkins, J. M, Koch, D. G, Lissauer, J. J, Rapin, W, Basri, G. S, Boss, A. P, Buchhave, L. A, Carter, J. A, Charbonneau, D, Christensen-Dalsgaard, J, Clarke, B. D, Cochran, W. D, Demory, B.-O, Desert, J.-M, Devore, E, Doyle, L. R, Esquerdo, G. A, Everett, M, Fressin, F, Geary, J. C, Girouard, F. R, Gould, A, Hall, J. R, Holman, M. J, Howard, A. W, Howell, S. B, Ibrahim, K. A, Kinemuchi, K, Kjeldsen, H, Klaus, T. C, Li, J, Lucas, P. W, Meibom, S, Morris, R. L, Pra, A, Quintana, E, Sanderfer, D. T, Sasselov, D, Seader, S. E, Smith, J. C, Steffen, J. H, Still, M, Stumpe, M. C, Tarter, J. C, Tenenbaum, P, Torres, G, Twicken, J. D, Uddin, K, Van Cleve, J, Walkowicz, L, & Welsh, W. F. (2013) Planetary Candidates Observed by Kepler. III. Analysis of the First 16 Months of Data. ApJS 204, 24.
- Howard, A. W. (2013) Observed Properties of Extrasolar Planets. Science 340, 572– 576
- Petigura, E. A, Marcy, G. W, & Howard, A. W. (2013) A Plateau in the Planet Population below Twice the Size of Earth. ApJ 770, 69.
- Fressin, F, Torres, G, Charbonneau, D, Bryson, S. T, Christiansen, J, Dressing, C. D, Jenkins, J. M, Walkowicz, L. M, & Batalha, N. M. (2013) The False Positive Rate of Kepler and the Occurrence of Planets. ApJ 766, 81.
- Pollack, J. B, Hubickyj, O, Bodenheimer, P, Lissauer, J. J, Podolak, M, & Greenzweig, Y. (1996) Formation of the Giant Planets by Concurrent Accretion of Solids and Gas. icarus 124. 62–85.
- Goldreich, P, Lithwick, Y, & Sari, R. (2004) Planet Formation by Coagulation: A Focus on Uranus and Neptune. ARA&A 42, 549–601.
- Rogers, L. A & Seager, S. (2010) Three Possible Origins for the Gas Layer on GJ 1214b. ApJ 716, 1208–1216.
- Morbidelli, A. (2013) Dynamical Evolution of Planetary Systems, eds. Oswalt, T. D. French, L. M, & Kalas, P. p. 63.
- Ida, S & Lin, D. N. C. (2010) Toward a Deterministic Model of Planetary Formation.
 VI. Dynamical Interaction and Coagulation of Multiple Rocky Embryos and Super-Earth Systems around Solar-type Stars. ApJ 719, 810–830.
- Mordasini, C, Alibert, Y, Klahr, H, & Henning, T. (2012) Characterization of exoplanets from their formation. I. Models of combined planet formation and evolution. A&A 547, A111.
- Alibert, Y, Carron, F, Fortier, A, Pfyffer, S, Benz, W, Mordasini, C, & Swoboda, D. (2013) Theoretical models of planetary system formation: mass vs. semi-major axis. A&A 558, A109.
- Howard, A. W, Johnson, J. A, Marcy, G. W, Fischer, D. A, Wright, J. T, Isaacson, H, Valenti, J. A, Anderson, J, Lin, D. N. C, & Ida, S. (2010) The Occurrence and Mass Distribution of Close-in Super-Earths, Neptunes, and Jupiters. Science 330, 653–655.
- Mayor, M, Marmier, M, Lovis, C, Udry, S, Sgransan, D, Pepe, F, Benz, W, Bertaux, J., Bouchy, F, Dumusque, X, Lo Curto, G, Mordasini, C, Queloz, D, & Santos, N. C. (2011) The HARPS search for southern extra-solar planets XXXIV. Occurrence, mass distribution and orbital properties of super-Earths and Neptune-mass planets. arXiv:1109.2497.
- Morton, T. D & Johnson, J. A. (2011) On the Low False Positive Probabilities of Kepler Planet Candidates. ApJ 738, 170.
- 16. Marcy, G. W, Isaacson, H, Howard, A. W, Rowe, J. F, Jenkins, J. M, Bryson, S. T, Latham, D. W, Howell, S. B, Gautier, III, T. N, Batalha, N. M, Rogers, L, Ciardi, D, Fischer, D. A, Gilliland, R. L, Kjeldsen, H, Christensen-Dalsgaard, J, Huber, D, Chaplin, W. J, Basu, S, Buchhave, L. A, Quinn, S. N, Borucki, W. J, Koch, D. G, Hunter, R, Caldwell, D. A, Van Cleve, J, Kolbl, R, Weiss, L. M, Petigura, E, Seager, S, Morton, T, Johnson, J. A, Ballard, S, Burke, C, Cochran, W. D, Endl, M, MacQueen, P, Everett, M. E, Lissauer, J. J, Ford, E. B, Torres, G, Fressin, F, Brown, T. M, Steffen, J. H, Charbonneau, D, Basri, G. S, Sasselov, D. D, Winn, J, Sanchis-Ojeda, R, Christiansen, J, Adams, E, Henze, C, Dupree, A, Fabrycky, D. C, Fortney, J. J, Tarter,

- J, Holman, M. J, Tenenbaum, P, Shporer, A, Lucas, P. W, Welsh, W. F, Orosz, J. A, Bedding, T. R, Campante, T. L, Davies, G. R, Elsworth, Y, Handberg, R, Hekker, S, Karoff, C, Kawaler, S. D, Lund, M. N, Lundkvist, M, Metcalfe, T. S, Miglio, A, Silva Aguirre, V, Stello, D, White, T. R, Boss, A, Devore, E, Gould, A, Prsa, A, Agol, E, Barclay, T, Coughlin, J, Brugamyer, E, Mullally, F, Quintana, E. V, Still, M, Thompson, S. E, Morrison, D, Twicken, J. D, Dsert, J.-M, Carter, J, Crepp, J. R, Hbrard, G, Santerne, A, Moutou, C, Sobeck, C, Hudgins, D, Haas, M. R, Robertson, P, Lillo-Box, J, & Barrado, D. (2014) Masses, Radii, and Orbits of Small Kepler Planets: The Transition from Gaseous to Rocky Planets. ApJS 210, 20.
- 17. Howard, A. W, Marcy, G. W, Bryson, S. T, Jenkins, J. M, Rowe, J. F, Batalha, N. M, Borucki, W. J, Koch, D. G, Dunham, E. W, Gautier, III, T. N, Van Cleve, J, Cochran, W. D, Latham, D. W, Lissauer, J. J, Torres, G, Brown, T. M, Gilliland, R. L, Buchhave, L. A, Caldwell, D. A, Christensen-Dalsgaard, J, Ciardi, D, Fressin, F, Haas, M. R, Howell, S. B, Kjeldsen, H, Seager, S, Rogers, L, Sasselov, D. D, Steffen, J. H, Basri, G. S, Charbonneau, D, Christiansen, J, Clarke, B, Dupree, A, Fabrycky, D. C, Fischer, D. A, Ford, E. B, Fortney, J. J, Tarter, J, Girouard, F. R, Holman, M. J, Johnson, J. A, Klaus, T. C, Machalek, P, Moorhead, A. V, Morehead, R. C, Ragozzine, D, Tenenbaum, P, Twicken, J. D, Quinn, S. N, Isaacson, H, Shporer, A, Lucas, P. W, Walkowicz, L. M, Welsh, W. F, Boss, A, Devore, E, Gould, A, Smith, J. C, Morris, R. L, Prsa, A, Morton, T. D, Still, M, Thompson, S. E, Mullally, F, Endl, M, & MacQueen, P. J. (2012) Planet Occurrence within 0.25 AU of Solar-type Stars from Kepler. ApJS 201, 15.
- Wright, J. T, Marcy, G. W, Howard, A. W, Johnson, J. A, Morton, T. D, & Fischer,
 D. A. (2012) The Frequency of Hot Jupiters Orbiting nearby Solar-type Stars. ApJ 753, 160.
- Petigura, E. A, Howard, A. W, & Marcy, G. W. (2013) Prevalence of earth-size planets orbiting sun-like stars. Proceedings of the National Academy of Sciences 110, 19273–19278.
- Seager, S, Kuchner, M, Hier-Majumder, C. A, & Militzer, B. (2007) Mass-Radius Relationships for Solid Exoplanets. ApJ 669, 1279–1297.
- Fortney, J. J, Marley, M. S, & Barnes, J. W. (2007) Planetary Radii across Five Orders of Magnitude in Mass and Stellar Insolation: Application to Transits. ApJ 659, 1661–1672.
- Zeng, L & Seager, S. (2008) A Computational Tool to Interpret the Bulk Composition of Solid Exoplanets based on Mass and Radius Measurements. PASP 120, 983–991.
- Rogers, L. A, Bodenheimer, P, Lissauer, J. J, & Seager, S. (2011) Formation and Structure of Low-density exo-Neptunes. ApJ 738, 59.
- Zeng, L & Sasselov, D. (2013) A Detailed Model Grid for Solid Planets from 0.1 through 100 Earth Masses. PASP 125, 227–239.
- Lissauer, J. J, Ragozzine, D, Fabrycky, D. C, Steffen, J. H, Ford, E. B, Jenkins, J. M, Shporer, A, Holman, M. J, Rowe, J. F, Quintana, E. V, Batalha, N. M, Borucki, W. J, Bryson, S. T, Caldwell, D. A, Carter, J. A, Ciardi, D, Dunham, E. W, Fortney, J. J, Gautier, III, T. N, Howell, S. B, Koch, D. G, Latham, D. W, Marcy, G. W, Morehead, R. C, & Sasselov, D. (2011) Architecture and Dynamics of Kepler's Candidate Multiple Transiting Planet Systems. ApJS 197, 8.
- Lissauer, J. J, Marcy, G. W, Rowe, J. F, Bryson, S. T, Adams, E, Buchhave, L. A, Ciardi, D. R, Cochran, W. D, Fabrycky, D. C, Ford, E. B, Fressin, F, Geary, J, Gilliland, R. L, Holman, M. J, Howell, S. B, Jenkins, J. M, Kinemuchi, K, Koch, D. G, Morehead, R. C, Ragozzine, D, Seader, S. E, Tanenbaum, P. G, Torres, G, & Twicken, J. D. (2012) Almost All of Kepler's Multiple-planet Candidates Are Planets. ApJ 750, 112.
- Fabrycky, D. C, Lissauer, J. J, Ragozzine, D, Rowe, J. F, Agol, E, Barclay, T, Batalha, N, Borucki, W, Ciardi, D. R, Ford, E. B, Geary, J. C, Holman, M. J, Jenkins, J. M, Li, J, Morehead, R. C, Shporer, A, Smith, J. C, Steffen, J. H, & Still, M. (2012) Architecture of Kepler's Multi-transiting Systems: II. New investigations with twice as many candidates. arXiv:1202.6328.
- Lopez, E. D & Fortney, J. J. (2013) Understanding the Mass-Radius Relation for Sub-Neptunes: Radius as a Proxy for Composition. arXiv:1311.0329.
- Helled, R, Bodenheimer, P, Podolak, M, Boley, A, Meru, F, Nayakshin, S, Fortney, J. J, Mayer, L, Alibert, Y, & Boss, A. P. (2013) Giant Planet Formation, Evolution, and Internal Structure. arXiv:1311.1142.
- Fortney, J. J., Mordasini, C., Nettelmann, N., Kempton, E. M.-R., Greene, T. P., & Zahnle, K. (2013) A Framework for Characterizing the Atmospheres of Low-mass Low-density Transiting Planets. ApJ 775, 80.
- 31. Weiss, L. M, Marcy, G. W, Rowe, J. F, Howard, A. W, Isaacson, H, Fortney, J. J, Miller, N, Demory, B.-O, Fischer, D. A, Adams, E. R, Dupree, A. K, Howell, S. B, Kolbl, R, Johnson, J. A, Horch, E. P, Everett, M. E, Fabrycky, D. C, & Seager, S. (2013) The Mass of KOI-94d and a Relation for Planet Radius, Mass, and Incident Flux. ApJ 768, 14.
- Weiss, L. M & Marcy, G. W. (2014) The Mass-Radius Relation Between 63 Exoplanets Smaller than 4 Earth Radii. arXiv:1312.0936.

- Lissauer, J. J, Jontof-Hutter, D, Rowe, J. F, Fabrycky, D. C, Lopez, E. D, Agol, E, Marcy, G. W, Deck, K. M, Fischer, D. A, Fortney, J. J, Howell, S. B, Isaacson, H, Jenkins, J. M, Kolbl, R, Sasselov, D, Short, D. R, & Welsh, W. F. (2013) All Six Planets Known to Orbit Kepler-11 Have Low Densities. ApJ 770, 131.
- Hadden, S & Lithwick, Y. (2013) Densities and Eccentricities of 163 Kepler Planets from Transit Time Variations. arXiv:1310.7942.
- 35. Pepe, F, Cameron, A. C, Latham, D. W, Molinari, E, Udry, S, Bonomo, A. S, Buchhave, L. A, Charbonneau, D, Cosentino, R, Dressing, C. D, Dumusque, X, Figueira, P, Fiorenzano, A. F. M, Gettel, S, Harutyunyan, A, Haywood, R. D, Horne, K, Lopez-Morales, M, Lovis, C, Malavolta, L, Mayor, M, Micela, G, Motalebi, F, Nascimbeni, V, Phillips, D, Piotto, G, Pollacco, D, Queloz, D, Rice, K, Sasselov, D, Sgransan, D, Sozzetti, A, Szentgyorgyi, A, & Watson, C. A. (2013) An Earth-sized planet with an Earth-like density. Nature 503, 377–380.
- Howard, A. W, Sanchis-Ojeda, R, Marcy, G. W, Johnson, J. A, Winn, J. N, Isaacson, H, Fischer, D. A, Fulton, B. J, Sinukoff, E, & Fortney, J. J. (2013) A rocky composition for an Earth-sized exoplanet. Nature 503, 381–384.
- Rogers, L. A. (2014) Most Planets Larger Than 1.5 Earth-Radii Are Not Rocky. ArXiv e-prints 00, 1000.
- Maness, H. L, Marcy, G. W, Ford, E. B, Hauschildt, P. H, Shreve, A. T, Basri, G. B, Butler, R. P, & Vogt, S. S. (2007) The M Dwarf GJ 436 and its Neptune-Mass Planet. PASP 119, 90–101.
- Gillon, M, Pont, F, Demory, B.-O, Mallmann, F, Mayor, M, Mazeh, T, Queloz, D, Shporer, A, Udry, S, & Vuissoz, C. (2007) Detection of transits of the nearby hot Neptune GJ 436 b. A&A 472, L13–L16.
- Torres, G, Winn, J. N, & Holman, M. J. (2008) Improved Parameters for Extrasolar Transiting Planets. ApJ 677, 1324–1342.
- Charbonneau, D, Berta, Z. K, Irwin, J, Burke, C. J, Nutzman, P, Buchhave, L. A, Lovis, C, Bonfils, X, Latham, D. W, Udry, S, Murray-Clay, R. A, Holman, M. J, Falco, E. E, Winn, J. N, Queloz, D, Pepe, F, Mayor, M, Delfosse, X, & Forveille, T. (2009) A super-Earth transiting a nearby low-mass star. Nature 462, 891–894.
- Bonfils, X, Gillon, M, Udry, S, Armstrong, D, Bouchy, F, Delfosse, X, Forveille, T, Fumel, A, Jehin, E, Lendl, M, Lovis, C, Mayor, M, McCormac, J, Neves, V, Pepe, F, Perrier, C, Pollaco, D, Queloz, D, & Santos, N. C. (2012) A hot Uranus transiting the nearby M dwarf GJ 3470. Detected with HARPS velocimetry. Captured in transit with TRAPPIST photometry. A&A 546, A27.
- 43. Endl, M, Robertson, P, Cochran, W. D, MacQueen, P. J, Brugamyer, E. J, Caldwell, C, Wittenmyer, R. A, Barnes, S. I, & Gullikson, K. (2012) Revisiting ρ^1 Cancri e: A New Mass Determination of the Transiting Super-Earth. ApJ 759, 19.
- Demory, B.-O, Torres, G, Neves, V, Rogers, L, Gillon, M, Horch, E, Sullivan, P, Bonfils, X, Delfosse, X, Forveille, T, Lovis, C, Mayor, M, Santos, N, Seager, S, Smalley, B, & Udry, S. (2013) Spitzer Observations of GJ 3470 b: A Very Low-density Neptune-size Planet Orbiting a Metal-rich M Dwarf. ApJ 768, 154.
- Demory, B.-O, Gillon, M, Deming, D, Valencia, D, Seager, S, Benneke, B, Lovis, C, Cubillos, P, Harrington, J, Stevenson, K. B, Mayor, M, Pepe, F, Queloz, D, Sgransan, D, & Udry, S. (2011) Detection of a transit of the super-Earth 55 Cancri e with warm Spitzer. A&A 533, A114.
- 46. Gilliland, R. L, Marcy, G. W, Rowe, J. F, Rogers, L, Torres, G, Fressin, F, Lopez, E. D, Buchhave, L. A, Christensen-Dalsgaard, J, Dsert, J.-M, Henze, C. E, Isaacson, H, Jenkins, J. M, Lissauer, J. J, Chaplin, W. J, Basu, S, Metcalfe, T. S, Elsworth, Y, Handberg, R, Hekker, S, Huber, D, Karoff, C, Kjeldsen, H, Lund, M. N, Lundkvist, M, Miglio, A, Charbonneau, D, Ford, E. B, Fortney, J. J, Haas, M. R, Howard, A. W, Howell, S. B, Ragozzine, D, & Thompson, S. E. (2013) Kepler-68: Three Planets, One with a Density between that of Earth and Ice Giants. ApJ 766, 40.
- 47. Cochran, W. D, Fabrycky, D. C, Torres, G, Fressin, F, Dsert, J.-M, Ragozzine, D, Sasselov, D, Fortney, J. J, Rowe, J. F, Brugamyer, E. J, Bryson, S. T, Carter, J. A, Ciardi, D. R, Howell, S. B, Steffen, J. H, Borucki, W. J, Koch, D. G, Winn, J. N, Welsh, W. F, Uddin, K, Tenenbaum, P, Still, M, Seager, S, Quinn, S. N, Mullally, F, Miller, N, Marcy, G. W, MacQueen, P. J, Lucas, P, Lissauer, J. J, Latham, D. W, Knutson, H, Kinemuchi, K, Johnson, J. A, Jenkins, J. M, Isaacson, H, Howard, A, Horch, E, Holman, M. J, Henze, C. E, Haas, M. R, Gilliland, R. L, Gautier, III, T. N, Ford, E. B, Fischer, D. A, Everett, M, Endl, M, Demory, B.-O, Deming, D, Charbonneau, D, Caldwell, D, Buchhave, L, Brown, T. M, & Batalha, N. (2011) Kepler-18b, c, and d: A System of Three Planets Confirmed by Transit Timing Variations, Light Curve Validation, Warm-Spitzer Photometry, and Radial Velocity Measurements. ApJS 197,
- Hartman, J. D, Bakos, G., Kipping, D. M, Torres, G, Kovcs, G, Noyes, R. W, Latham, D. W, Howard, A. W, Fischer, D. A, Johnson, J. A, Marcy, G. W, Isaacson, H, Quinn, S. N, Buchhave, L. A, Bky, B, Sasselov, D. D, Stefanik, R. P, Esquerdo, G. A, Everett, M, Perumpilly, G, Lzr, J, Papp, I, & Sri, P. (2011) HAT-P-26b: A Low-density Neptune-mass Planet Transiting a K Star. ApJ 728, 138.
- Figueira, P, Pont, F, Mordasini, C, Alibert, Y, Georgy, C, & Benz, W. (2009) Bulk composition of the transiting hot Neptune around GJ 436. A&A 493, 671–676.

- Rogers, L. A & Seager, S. (2010) A Framework for Quantifying the Degeneracies of Exoplanet Interior Compositions. ApJ 712, 974–991.
- Batygin, K & Stevenson, D. J. (2013) Mass-Radius Relationships for Very Low Mass Gaseous Planets. ApJLett 769, L9.
- Lopez, E. D & Fortney, J. J. (2013) The Role of Core Mass in Controlling Evaporation:
 The Kepler Radius Distribution and the Kepler-36 Density Dichotomy. Ap.J 776. 2.
- 53. Queloz, D, Bouchy, F, Moutou, C, Hatzes, A, Hbrard, G, Alonso, R, Auvergne, M, Baglin, A, Barbieri, M, Barge, P, Benz, W, Bord, P, Deeg, H. J, Deleuil, M, Dvorak, R, Erikson, A, Ferraz Mello, S, Fridlund, M, Gandolfi, D, Gillon, M, Guenther, E, Guillot, T, Jorda, L, Hartmann, M, Lammer, H, Lger, A, Llebaria, A, Lovis, C, Magain, P, Mayor, M, Mazeh, T, Ollivier, M, Ptzold, M, Pepe, F, Rauer, H, Rouan, D, Schneider, J, Segransan, D, Udry, S, & Wuchterl, G. (2009) The CoRoT-7 planetary system: two orbiting super-Earths. A&A 506, 303–319.
- 54. Batalha, N. M, Borucki, W. J, Bryson, S. T, Buchhave, L. A, Caldwell, D. A, Christensen-Dalsgaard, J, Ciardi, D, Dunham, E. W, Fressin, F, Gautier, III, T. N, Gilliland, R. L, Haas, M. R, Howell, S. B, Jenkins, J. M, Kjeldsen, H, Koch, D. G, Latham, D. W, Lissauer, J. J, Marcy, G. W, Rowe, J. F, Sasselov, D. D, Seager, S, Steffen, J. H, Torres, G, Basri, G. S, Brown, T. M, Charbonneau, D, Christiansen, J, Clarke, B, Cochran, W. D, Dupree, A, Fabrycky, D. C, Fischer, D, Ford, E. B, Fortney, J, Girouard, F. R, Holman, M. J, Johnson, J, Isaacson, H, Klaus, T. C, Machalek, P, Moorehead, A. V, Morehead, R. C, Ragozzine, D, Tenenbaum, P, Twicken, J, Quinn, S, VanCleve, J, Walkowicz, L. M, Welsh, W. F, Devore, E, & Gould, A. (2011) Kepler's First Rocky Planet: Kepler-10b. ApJ 729, 27.
- 55. Carter, J. A, Agol, E, Chaplin, W. J, Basu, S, Bedding, T. R, Buchhave, L. A, Christensen-Dalsgaard, J, Deck, K. M, Elsworth, Y, Fabrycky, D. C, Ford, E. B, Fortney, J. J, Hale, S. J, Handberg, R, Hekker, S, Holman, M. J, Huber, D, Karoff, C, Kawaler, S. D, Kjeldsen, H, Lissauer, J. J, Lopez, E. D, Lund, M. N, Lundkwist, M, Metcalfe, T. S, Miglio, A, Rogers, L. A, Stello, D, Borucki, W. J, Bryson, S, Christiansen, J. L, Cochran, W. D, Geary, J. C, Gilliland, R. L, Haas, M. R, Hall, J, Howard, A. W, Jenkins, J. M, Klaus, T, Koch, D. G, Latham, D. W, MacQueen, P. J, Sasselov, D, Steffen, J. H, Twicken, J. D, & Winn, J. N. (2012) Kepler-36: A Pair of Planets with Neighboring Orbits and Dissimilar Densities. Science 337, 556-.
- Rappaport, S, Sanchis-Ojeda, R, Rogers, L. A, Levine, A, & Winn, J. N. (2013) The Roche Limit for Close-orbiting Planets: Minimum Density, Composition Constraints, and Application to the 4.2 hr Planet KOI 1843.03. ApJLett 773, L15.
- Sanchis-Ojeda, R, Rappaport, S, Winn, J. N, Levine, A, Kotson, M. C, Latham, D. W,
 Buchhave, L. A. (2013) Transits and Occultations of an Earth-sized Planet in an 8.5 hr Orbit. ApJ 774, 54.
- Chiang, E & Laughlin, G. (2013) The minimum-mass extrasolar nebula: in situ formation of close-in super-Earths. MNRAS 431, 3444–3455.
- Hansen, B. M. S & Murray, N. (2013) Testing in Situ Assembly with the Kepler Planet Candidate Sample. ApJ 775, 53.
- Lopez, E. D, Fortney, J. J, & Miller, N. (2012) How Thermal Evolution and Mass-loss Sculpt Populations of Super-Earths and Sub-Neptunes: Application to the Kepler-11 System and Beyond. ApJ 761, 59.
- Gillon, M, Demory, B.-O, Benneke, B, Valencia, D, Deming, D, Seager, S, Lovis, C, Mayor, M, Pepe, F, Queloz, D, Sgransan, D, & Udry, S. (2012) Improved precision on the radius of the nearby super-Earth 55 Cnc e. A&A 539, A28.
- 62. Demory, B.-O, Gillon, M, Seager, S, Benneke, B, Deming, D, & Jackson, B. (2012) Detection of Thermal Emission from a Super-Earth. ApJLett 751, L28.
- 63. Lammer, H, Blanc, M, Benz, W, Fridlund, M, Foresto, V. C. d, Gdel, M, Rauer, H, Udry, S, Bonnet, R.-M, Falanga, M, Charbonneau, D, Helled, R, Kley, W, Linsky, J, Elkins-Tanton, L. T, Alibert, Y, Chassefire, E, Encrenaz, T, Hatzes, A. P, Lin, D, Liseau, R, Lorenzen, W, & Raymond, S. N. (2013) The Science of Exoplanets and Their Systems. Astrobiology 13, 793–813.
- Raymond, S. N & Cossou, C. (2014) No universal minimum-mass extrasolar nebula:
 Evidence against in-situ accretion of systems of hot super-Earths. arXiv:1401.3743.
- Lammer, H, Erkaev, N. V, Odert, P, Kislyakova, K. G, Leitzinger, M, & Khodachenko, M. L. (2013) Probing the blow-off criteria of hydrogen-rich 'super-Earths'. MNRAS 430, 1247–1256.
- 66. Buchhave, L. A, Latham, D. W, Johansen, A, Bizzarro, M, Torres, G, Rowe, J. F, Batalha, N. M, Borucki, W. J, Brugamyer, E, Caldwell, C, Bryson, S. T, Ciardi, D. R, Cochran, W. D, Endl, M, Esquerdo, G. A, Ford, E. B, Geary, J. C, Gilliland, R. L, Hansen, T, Isaacson, H, Laird, J. B, Lucas, P. W, Marcy, G. W, Morse, J. A, Robertson, P, Shporer, A, Stefanik, R. P, Still, M, & Quinn, S. N. (2013) Three distinct exoplanet regimes inferred from hnost star metallicities. Nature 486. 375–377.
- 67. Lal, A. (2008) Origin of life. Astrophysics and Space Science 317, 267–278.
- Adamala, K & Szostak, J. W. (2013) Nonenzymatic template-directed rna synthesis inside model protocells. Science 342, 1098–1100.
- Szostak, J. W. (2012) Attempts to define life do not help to understand the origin of life. Journal of Biomolecular Structure and Dynamics 29, 599–600. PMID: 22208251.

6 www.pnas.org — — Footline Author

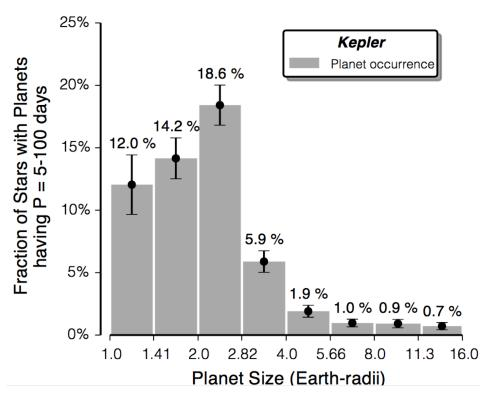


Fig. 1 The size distribution for planets around Sun-like stars. The fraction of Sun-like stars (G- and K-type) hosting planets of a given planet radius are tallied in equal logarithmic bins. Only planets with orbital periods of 5–100 days (corresponding to orbital distances of 0.05–0.42 AU) are included. Together, the lowest two bins show that 26% of Sun-like stars have planets of 1–2 R_{\oplus} orbiting within ${\sim}0.4$ AU. The occurrences of Neptune-size planets (2.8–4 R_{\oplus}) and gasgiant planets (8–11 R_{\oplus}) are 5.9% and 0.9%, respectively, more rare than Earth-size planets [19].

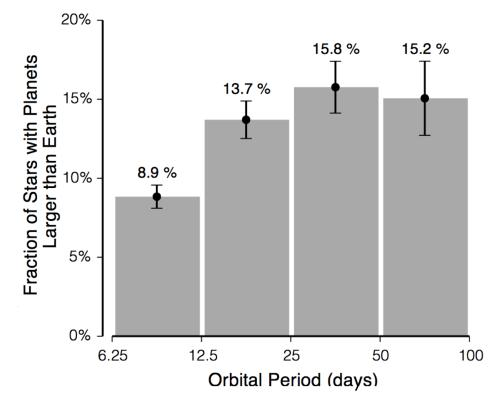


Fig. 2 The fraction of Sun-like stars having planets larger than Earth and within $\sim\!0.4$ AU, as a function of the planets' orbital periods (log scale). The occurrence of planets is roughly constant, $\sim\!15\%$, in period bins sized by equal factors of 2 in orbital period between 12–100 days. Thus, planet occurrence is roughly constant with orbital distance, $\mathrm{d}N/\mathrm{dlog}\,a=\mathrm{constant}$, in the inner regions of planetary systems [19].

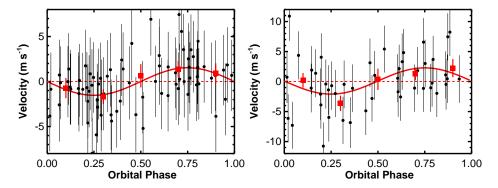


Fig. 3 Doppler measurements made during the orbits of the exoplanets Kepler-78 (left) and Kepler-406 (right), stars that harbor planets with radii of 1.20 and 1.41 R_{\oplus} , respectively. The Doppler measurements show a sinusoidal periodicity, yielding masses corresponding to densities of $5.3\pm1.8~{\rm g\,cm^{-3}}$ and $9.2~\pm3.3~{\rm g\,cm^{-3}}$, implying rocky compositions [36, 16].

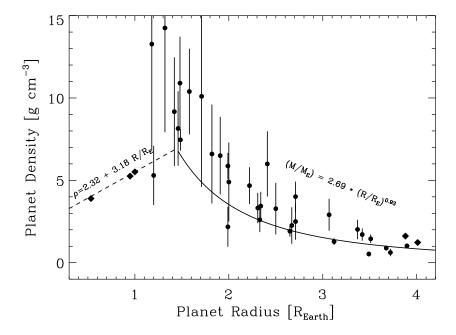


Fig. 4 Planet density vs. radius for all 33 known exoplanets smaller than 4 R_{\oplus} that have 2- σ mass determinations. Venus, Earth, Mars, Uranus, and Neptune are included (diamonds). The radius of $\sim\!1.5$ R_{\oplus} has the highest densities, and marks the transition between rocky planets (smaller size, at left) and planets with increasing amounts of low density material (larger size, at right) [28, 32, 37]. For radii 0–1.5 R_{\oplus} , density increases with planet radius, consistent with a purely rocky constitution. In the radius range of 1.5–4.0 R_{\oplus} , density decreases with radius, indicating increasing amounts of H and He gas or water. The transition radius at 1.5 R_{\oplus} has a density maximum near $\sim\!7.6$ g cm $^{-3}$ (weighted average). A linear fit including all planets (including sub-2- σ densities, not shown) for R<1.5 R_{\oplus} (dashed line) yields: $\rho(R)=2.32+3.19R/R_{\oplus}$ in units of g cm $^{-3}$. A fit for R>1.5 R_{\oplus} (solid line) yields a density law: $\rho(R)=2.69(R/R_{\oplus})^{0.93}$ in g cm $^{-3}$, consistent with a characteristic core mass of roughly 10 M_{\oplus} [28, 32].

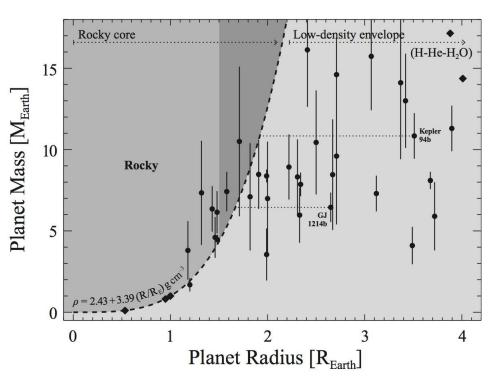


Fig. 5 Planet mass vs. radius, including both the 33 known exoplanets smaller than 4 R_{\oplus} with 2- σ mass determinations (circles) and the solar system planets (diamonds). Planet mass is correlated with radius in the domain $R<1.5~R_{\oplus}$. The dashed line marked "rocky" represents the linear density-radius relation from Figure 4, projected into mass-radius space. The points residing near that dashed line represent planets that must be mostly rocky. The points residing to the right of the "rocky" dashed line represent planets with radii too large to be purely rocky. For such planets, dashed line represents a simple approximation of the dividing line between a rocky core and a low-density envelope: the horizontal distance to the left of the dashed line (dark gray) represents the radius of the rocky core, while the horizontal distance to the left of the dashed line (light gray) represents the extra radius from the low density material (H and He or water) in the envelope, which contributes extra size but negligible mass; see [28, 32, 37, 30, 62, 61, 65]. As an example, the additional size, on top of the rocky core, contributed by the H and He or H₂O envelopes for GJ 1214b and for Kepler-94b are indicated by dotted lines. Planets of 1–4 R_{\oplus} are well modeled by a rocky core containing most of the mass plus a low-density envelope, if any, that enlarges the planet's radius.

10 | www.pnas.org — — Footline Author

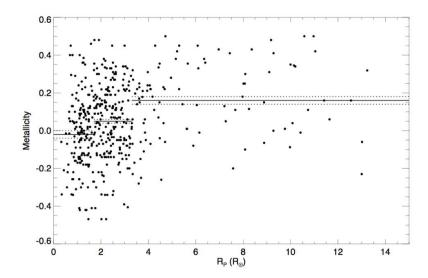


Fig. 6 Abundance of heavy elements (metallicity) of the host star vs. planet radius for over 400 stars as a function of the size of the Kepler planet orbiting it. The planets with sizes larger than 4 R_{\oplus} have host stars relatively rich in heavy elements. In contrast the smaller planets orbit stars that are roughly solar-like in metallicity. The explanation may be that high metallicity in the proplanetary disk allowed rocky cores to form quickly, before the gas in the disk vanished, allowing the cores to gravitationally accrete that gas to make gas-rich planets.