Topological implications of negative curvature for biological and social networks

Réka Albert*

Department of Physics, Pennsylvania State University, University Park, PA 16802

Bhaskar DasGupta[†] and Nasim Mobasheri[‡]

Department of Computer Science, University of Illinois at Chicago, Chicago, IL 60607

(Dated: March 6, 2014)

Network measures that reflect the most salient properties of complex large-scale networks are in high demand in the network research community. In this paper we adapt a combinatorial measure of negative curvature (also called hyperbolicity) to parameterized finite networks, and show that a variety of biological and social networks *are* hyperbolic. This hyperbolicity property has strong implications on the higher-order connectivity and other topological properties of these networks. Specifically, we derive and prove bounds on the distance among shortest or approximately shortest paths in hyperbolic networks. We describe two implications of these bounds to cross-talk in biological networks, and to the existence of central, influential neighborhoods in both biological and social networks.

PACS numbers: 87.18.Mp,87.18.Cf,87.18.Vf,89.75.Hc,02.10.Ox Keywords: Hyperbolicity, Networks, Crosstalk, Influential nodes

I. INTRODUCTION

For a large variety of complex systems, ranging from the World-Wide Web to metabolic networks, representation as a parameterized network and graph theoretical analysis of this network have led to many useful insights [1, 2]. In addition to established network measures such as the average degree, clustering coefficient or diameter, complex network researchers have proposed and evaluated a number novel network measures [3–6]. In this article we consider a combinatorial measure of negative curvature (also called hyperbolicity) of parameterized finite networks and the implications of negative curvature on the higher-order connectivity and topological properties of these networks.

There are many ways in which the (positive or negative) curvature of a continuous surface or other similar spaces can be defined depending on whether the measure is to reflect the local or global properties of the underlying space. The specific notion of negative curvature that we use is an adoption of the hyperbolicity measure for a infinite metric space with bounded local geometry as originally proposed by Gromov [7] using a so-called "4-point condition". We adopt this measure for parameterized finite discrete metric spaces induced by a network via all-pairs shortest paths and apply it to biological and social networks. Recently, there has been a surge of empirical works measuring and analyzing the hyperbolicity of networks defined in this manner, and many real-world networks were observed to be hyperbolic in this sense. For example, preferential attachment networks were shown to be scaled hyperbolic in [8, 9], networks of high power transceivers in a wireless sensor network were empirically observed to have a tendency to be hyperbolic in [10], communication networks at the IP layer and at other levels were empirically observed to be hyperbolic in [11, 12], extreme congestion at a very limited number of nodes in a very large traffic network was shown in [13] to be caused due to hyperbolicity of the network together with minimum length routing, and the authors in [14] showed how to efficiently map the topology of the Internet to a hyperbolic space.

Gromov's hyperbolicity measure adopted on a shortestpath metric of networks can also be visualized as a measure of the "closeness" of the original network topology to a tree topology [15]. Another popular measure used in both the bioinformatics and theoretical computer science literature is the *treewidth* measure first introduced by Robertson and Seymour [16]. Many NP-hard problems on general networks admit efficient polynomial-time solutions if restricted to classes of networks with bounded treewidth [17], just as several routing-related problems or the diameter estimation problem become easier if the network has small hyperbolicity [18–21]. However, as observed in [15], the two measures are quite different in nature: "the treewidth is more related to the least number of nodes whose removal changes the connectivity of the graph in a significant manner whereas the hyperbolicity measure is related to comparing the geodesics of the given network with that of a tree". Other related research works on hyperbolic networks include estimating the distortion necessary to map hyperbolic metrics to tree metrics [22] and studying the algorithmic aspects of several combinatorial problems on points in a hyperbolic space [23].

II. HYPERBOLICITY-RELATED DEFINITIONS AND MEASURES

Let G = (V, E) be a *connected* undirected graph of $n \ge 4$ nodes. We will use the following notations:

• $u \stackrel{\varphi}{\longleftrightarrow} v$ denotes a path $\mathcal{P} \equiv (u = u_0, u_1, \dots, u_{k-1}, u_k = v)$ from node u to node v and $\ell(\mathcal{P})$ denotes the *length* (number of edges) of such a path.

^{*} ralbert@phys.psu.edu; www.phys.psu.edu/~ralbert

[†] dasgupta@cs.uic.edu; www.cs.uic.edu/~dasgupta; Author to whom correspondence should be sent.

[‡] nmobas2@uic.edu

- $u_i \stackrel{\mathcal{P}}{\longleftrightarrow} u_j$ denotes the sub-path $(u_i, u_{i+1}, \dots, u_j)$ of \mathcal{P} from u_i to u_j .
- $u \stackrel{s}{\leftrightarrow} v$ denotes a shortest path from node u to node v of length $d_{u,v} = \ell(u \stackrel{s}{\leftrightarrow} v)$.

We introduce the hyperbolicity measures via the 4-node condition as originally proposed by Gromov. Consider a quadruple of distinct nodes¹ u_1, u_2, u_3, u_4 , and let $\pi = (\pi_1, \pi_2, \pi_3, \pi_4)$ be a permutation of {1, 2, 3, 4} denoting a rearrangement of the indices of nodes such that

$$S_{u_1, u_2, u_3, u_4} = d_{u_{\pi_1}, u_{\pi_2}} + d_{u_{\pi_3}, u_{\pi_4}}$$

$$\leq M_{u_1, u_2, u_3, u_4} = d_{u_{\pi_1}, u_{\pi_3}} + d_{u_{\pi_2}, u_{\pi_4}}$$

$$\leq L_{u_1, u_2, u_3, u_4} = d_{u_{\pi_1}, u_{\pi_4}} + d_{u_{\pi_2}, u_{\pi_3}}$$

and let $\delta_{u_1,u_2,u_3,u_4}^+ = \frac{L_{u_1,u_2,u_3,u_4} - M_{u_1,u_2,u_3,u_4}}{2}$. Considering all combinations of four nodes in a graph one can define a worst-case hyperbolicity[7] as

$$\delta_{\text{worst}}^+(G) = \max_{u_1, u_2, u_3, u_4} \left\{ \delta_{u_1, u_2, u_3, u_4}^+ \right\}$$

and an average hyperbolicity as

$$\delta_{\text{ave}}^+(G) = \frac{1}{\binom{n}{4}} \sum_{u_1, u_2, u_3, u_4} \delta_{u_1, u_2, u_3, u_4}^+$$

Note that $\delta^+_{ave}(G)$ is the expected value of $\delta^+_{u_1,u_2,u_3,u_4}$ when the four nodes u_1, u_2, u_3, u_4 are picked independently and uniformly at random from the set of all nodes. Both $\delta^+_{worst}(G)$ and $\delta^+_{ave}(G)$ can be trivially computed in $O(n^4)$ time for any graph *G*.

A graph *G* is called δ -hyperbolic if $\delta^+_{worst}(G) \leq \delta$. If δ is a small constant independent of the parameters of the graph, a δ -hyperbolic graph is simply called a hyperbolic graph. It is easy to see that if *G* is a tree then $\delta^+_{worst}(G) = \delta^+_{ave}(G) = 0$. Thus all trees are hyperbolic graphs.

The hyperbolicity measure δ^+_{worst} considered in this paper for a metric space was originally used by Gromov in the context of group theory [7] by observing that many results concerning the fundamental group of a Riemann surface hold true in a more general context. δ^+_{worst} is trivially infinite in the standard (unbounded) Euclidean space. Intuitively, a metric space has a finite value of δ^+_{worst} if it behaves metrically in the large scale as a negatively curved Riemannian manifold, and thus the value of δ^+_{worst} can be related to the standard scalar curvature of a Hyperbolic manifold. For example, a simply connected complete Riemannian manifold whose sectional curvature is below $\alpha < 0$ has a value of δ^+_{worst} that is $O\left(\left(\sqrt{-\alpha}\right)^{-1}\right)$ (see [24]). In this paper we first show that a variety of biological and social networks are hyperbolic. We formulate and prove bounds on the existence of path-chords and on the distance among shortest or approximately shortest paths in hyperbolic networks. We determine the implications of these bounds on *regulatory* networks, *i.e.*, directed networks whose edges correspond to regulation or influence. This category includes all the biological networks that we study in this paper. We also discuss the implications of our results on the region of influence of nodes in social networks. Some of the proofs of our theoretical results are adaptation of corresponding arguments in the continuous hyperbolic space. All the proofs are presented in the appendix for the sake of completeness.

III. RESULTS AND DISCUSSION

Subsection A examines in detail the hyperbolicity of an assorted list of diverse biological and social networks. The remaining subsections of this section, namely subsections B– E, state our findings on the implications of hyperbolicity of a network on various topological properties of the network. For subsections D, E, we first state our findings as applicable for biological or social networks, followed by a summary of formal mathematical results that led to such findings. Because the precise bounds on topological features of a network as a function of hyperbolicty measures are quite mathematically involved, we discuss these bounds in a somewhat simplified form in subsections B–E, leaving the precise bounds as theorems and proofs in the appendix.

A. Hyperbolicity of Real Networks

We analyzed twenty well-known biological and social networks. The 11 biological networks shown in Table I include 3 transcriptional regulatory, 5 signalling, 1 metabolic, 1 immune response and 1 oriented protein-protein interaction networks. Similarly, the 9 social networks shown in Table II range from interactions in dolphin communities to the social network of jazz musicians. The hyperbolicity of the biological and directed social networks was computed by ignoring the direction of edges. The hyperbolicity values were calculated by writing codes in C using standard algorithmic procedures.

As shown on Table I and Table II, the hyperbolicity values of almost all networks are small. If $\mathcal{D} = \max_{u,v} \{d_{u,v}\}$ is the diameter of the graph, then it is easy to see that $\delta^+_{worst}(G) \leq \mathcal{D}/2$, and thus small diameter indeed implies a small value of worstcase hyperbolicity. As can be seen on Table I and Table II, $\delta^+_{worst}(G)$ varies with respect to its worst-case bound of $\mathcal{D}/2$ from 25% of $\mathcal{D}/2$ to no more than 89% of $\mathcal{D}/2$, and there does not seem to be a systematic dependence of $\delta^+_{worst}(G)$ on the number of nodes (which ranges from 18 to 786), edges (from 42 to 2742), or on the value of the diameter \mathcal{D} .

For all the networks $\delta^+_{ave}(G)$ is one or two orders of magnitude smaller than $\delta^+_{worst}(G)$. Intuitively, this suggests that the value of $\delta^+_{worst}(G)$ may be a rare deviation from typical values

¹ If two or more nodes among u_1, u_2, u_3, u_4 are identical, then $\delta^+_{u_1, u_2, u_3, u_4} = 0$ due to the metric's triangle inequality; thus it suffices to assume that the four nodes are distinct.

works. Average $\delta^+_{\text{worst}}(\overline{G})$ Network id $\delta^{\scriptscriptstyle +}_{\operatorname{ave}}(G) \,\, \delta^{\scriptscriptstyle +}_{\operatorname{worst}}(G) \,\, {\mathcal D}$ reference degree \mathcal{D}_{2} 1. E. coli transcriptional [25] 1.45 0.132 2 10 0.400 2. Mammalian Signaling [26] 2.04 0.013 3 110.545 3. E. Coli transcriptional Ħ 1.30 0.043 2 0.308 13 0.297 4. T LGL signaling 2.32 2 7 0.571 [27] 5. S. cerevisiae transcriptional [28] 1.56 0.004 3 15 0.400 6. C. elegans Metabolic 7 [29] 4.50 0.010 1.5 0.429

[30]

[31]

[32]

[33]

[34]

TABLE I. Hyperbolicity and diameter values for biological net-

11. Oriented yeast PPI# [25, updated version]

8. ABA signaling

7. Drosophila segment polarity

9. Immune Response Network

10. T Cell Receptor Signalling

see www.weizmann.ac.il/mcb/UriAlon/Papers/networkMotifs/coli1_1Inter_st.txt

1.69

1.60

2.33

1.46

3.11

0.676

0.302

0.286

0.323

0.001

9 0.889

0.571

0.750

4

2 7

1.5 4

3 13 0.462

2 6 0.667

TABLE III. [42] Various scaled Gromov hyperbolicities.

Name	Notation	μ_{u_1,u_2,u_3,u_4}	ε	Method for determining ε
diameter-scaled hyperbolicity	$\delta^{\mathcal{D}}$	$\mathcal{D}_{u_1,u_2,u_3,u_4}$	0.2929	empirical
L-scaled hyperbolicity	δ^{L}	L_{u_1,u_2,u_3,u_4}	$\frac{\sqrt{2}-1}{2\sqrt{2}} \approx 0.1464$	mathematical
(L + M + S)-scaled hyperbolicity	$\delta^{\rm L+M+S}$	$L_{u_1, u_2, u_3, u_4} + M_{u_1, u_2, u_3, u_4} + S_{u_1, u_2, u_3, u_4}$	0.0607	mathematical

of $\delta^+_{u_1,u_2,u_3,u_4}$ that one would obtain for most combinations of nodes $\{u_1, u_2, u_3, u_4\}$.

We additionally performed the following rigorous tests for hyperbolicity of our networks.

1. Checking hyperbolicity via the scaled hyperbolicity approach

An approach for testing hyperbolicity for finite graphs was introduced and used via "scaled" Gromov hyperbolicity in [9, 11] for hyperbolicity defined via thin triangles and in [42] for for hyperbolicity defined via the four-point condition as used in this paper. The basic idea is to "scale" the values of $\delta_{u_1,u_2,u_3,u_4}^+$ by a suitable scaling factor, say μ_{u_1,u_2,u_3,u_4} , such that there exists a constant $0 < \varepsilon < 1$ with the following property:

- the maximum achievable value of $\frac{\delta_{u_1,u_2,u_3,u_4}^{+}}{\mu_{u_1,u_2,u_3,u_4}}$ is ε in the standard hyperbolic space or in the Euclidean space, and
- $\frac{\delta_{\mu_1,\mu_2,\mu_3,\mu_4}^{+}}{\mu_{\mu_1,\mu_2,\mu_3,\mu_4}}$ goes beyond ε in positively curved spaces.

We use the notation $\mathcal{D}_{u_1,u_2,u_3,u_4} = \max_{i,j \in \{1,2,3,4\}} \{d_{u_i,u_j}\}$ to indicate the diameter of the subset of four nodes u_1, u_2, u_3 and u_4 . By using theoretical or empirical calculations, the authors in [42] provide the bounds shown in Table III.

Network id	reference	Average degree	$\delta_{\rm ave}^+(G)$	$\delta^+_{\mathrm{worst}}(G)$	\mathcal{D}	$\frac{\delta^+_{\text{worst}}(G)}{\mathcal{D}/2}$
1. Dolphins social network	[35]	5.16	0.262	2	8	0.750
2. American College Football	[36]	10.64	0.312	2	5	0.800
3. Zachary Karate Club	[37]	4.58	0.170	1	5	0.400
4. Books about US Politics	*	8.41	0.247	2	7	0.571
5. Sawmill communication	[38]	3.44	0.162	1	8	0.250
6. Jazz musician	[39]	27.69	0.140	1.5	6	0.500
7. Visiting ties in San Juan	[40]	3.84	0.422	3	9	0.667
8. World Soccer data, 1998	†	3.37	0.270	2.5	12	0.286
9. Les Miserable	[41]	6.51	0.278	2	14	0.417
+						

V. Krebs, www.orgnet.com,

Dagstuhl seminar: Link Analysis and Visualization, Dagstuhl 1-6, 2001; vlado.fmf.uni-lj.si/pub/networks/data/sport/football.htm

We adapt the criterion proposed by Jonckheere, Lohsoonthorn and Ariaei [42] to designate a given finite graph as hyperbolic by requiring a *significant* percentage of all possible subset of four nodes to satisfy the ε bound. More formally, suppose that *G* has *t* connected components containing n_1, n_2, \ldots, n_t nodes, respectively $(\sum_{j=1}^t n_j = n)$. Let $0 < \eta < 1$ be a sufficiently high value indicating the confidence level in declaring the graph *G* to be hyperbolic. Then, we call our given graph *G* to be (scaled) hyperbolic if and only if

$$\Delta^{\mathrm{Y}}(G) = \frac{\text{number of subset of four nodes } \{u_i, u_j, u_k, u_\ell\}}{\text{number of all possible combinations of four nodes that contribute to hyperbolicity}}$$
$$= \frac{\text{number of subset of four nodes } \{u_i, u_j, u_k, u_\ell\}}{\sum_{1 \le j \le t: \ n_j > 3} \binom{n_j}{4}} < 1 - \eta$$

The values of $\Delta^{Y}(G)$ for our networks are shown in Table IV and Table V. It can be seen that, for all scaled hyperbolicity measures and for all networks, the value of $1 - \eta$ is very close to zero.

We next tested the statistical significance of the $\Delta^{Y}(G)$ values by computing the statistical significance values (commonly called *p*-values) of these $\Delta^{Y}(G)$ values for each network *G* with respect to a null hypothesis model of the networks. We use a standard method used in the network science literature (*e.g.*, see [5, 25]) for such purpose. For each network *G*, we generated 100 randomized versions of the network using a Markov-chain algorithm [43] by swapping the endpoints of randomly selected pairs of edges until 20% of the edges was changed. We computed the values of $\Delta^{Y}(G_{rand_1}), \Delta^{Y}(G_{rand_2}), \ldots, \Delta^{Y}(G_{rand_{100}})$. We then used an (unpaired) one-sample student's t-test to determine the probability that $\Delta^{Y}(G)$ belongs to the same distribution as $\Delta^{Y}(G_{rand_1}), \Delta^{Y}(G_{rand_2}), \ldots, \Delta^{Y}(G_{rand_{100}})$.

The *p*-values, tabulated in Table VI and Table VII, clearly show that all social networks and all except two biological net-

TABLE IV. $\Delta^{Y}(G)$ values for biological networks for $Y \in \{\mathcal{D}, L, L + M + S\}.$

Network id	$\Delta^{\mathcal{D}}(G)$	$\Delta^{L}(G)$	$\Delta^{\mathrm{L+M+S}}(G)$
1. E. coli transcriptional	0.0014	0.0018	0.0015
2. Mammalian Signaling	0.0021	0.0018	0.0022
3. E. Coli transcriptional	0.0006	0.0006	0.0007
4 . T LGL signaling	0.0228	0.0221	0.0318
5. S. cerevisiae transcriptional	0.0031	0.0032	0.0033
6. C. elegans Metabolic	0.0020	0.0018	0.0019
7. Drosophila segment polarity	0.0374	0.0558	0.0750
8. ABA signaling	0.0343	0.0285	0.0425
9. Immune Response Network	0.0461	0.0552	0.0781
10. T Cell Receptor Signalling	0.0034	0.0045	0.0056
11. Oriented yeast PPI	0.0013	0.0009	0.0012
maximum	0.0461	0.0558	0.0781

TABLE V. $\Delta^{Y}(G)$ values for social networks for $Y \in \{\mathcal{D}, L, L + M + S\}$.

Network id	$\Delta^{\mathcal{D}}(G)$	$\Delta^{\mathrm{L}}(G)$	$\Delta^{\mathrm{L+M+S}}(G)$
1. Dolphins social network	0.0115	0.0120	0.0168
2. American College Football	0.0435	0.0395	0.0577
3. Zachary Karate Club	0.0195	0.0249	0.0284
4. Books about US Politics	0.0106	0.0074	0.0116
5. Sawmill communication	0.0069	0.0068	0.0085
6. Jazz musician	0.0097	0.0117	0.0124
7. Visiting ties in San Juan	0.0221	0.0242	0.0275
8. World Soccer data, 1998	0.0145	0.0155	0.0212
9. Les Miserable	0.0032	0.0034	0.0049
maximum	0.0435	0.0395	0.0577

TABLE VI. *p*-values for the $\Delta^{Y}(G)$ values for biological networks for $Y \in \{\mathcal{D}, L, L + M + S\}$. In general, a *p*-value less than 0.05 (shown in **boldface**) is considered to be statistically significant, and a *p*-value above 0.05 is considered to be *not* statistically significant.

		Network id										
		1. E. coli	2 . Mammalian Signaling	3 . <i>E. Coli</i> transcriptional	4 . T LGL signaling	5. <i>S. cerevisiae</i> transcriptional	6 . <i>C. elegans</i> Metabolic	7. Drosophila segment polarity	8 . ABA signaling	9. Immune Response Network	10 . T Cell Receptor Signalling	11. Oriented yeast PPI
р	$\Delta^{\mathcal{D}}$	0.0018	< 0.0001	< 0.0001	< 0.0001	0.3321	< 0.0001	< 0.0001	< 0.0001	< 0.0001	< 0.0001	< 0.0001
values	Δ^{L}	< 0.0001	< 0.0001	< 0.0001	0.011	0.3434	< 0.0001	< 0.0001	0.9145	< 0.0001	< 0.0001	< 0.0001
	Δ^{L+M+S}	0.5226	< 0.0001	< 0.0001	< 0.0001	0.3424	< 0.0001	< 0.0001	0.3342	< 0.0001	< 0.0001	< 0.0001

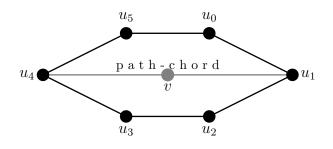


FIG. 1. Path-chord of a cycle $C = (u_0.u_1, u_2, u_3, u_4, u_5, u_0)$.

works can be classified as hyperbolic in a statistically significant manner, implying that the topologies of these networks are close to a "tree topology". Indeed, for biological networks, the assumption of chain-like or tree-like topology is frequently made in the traditional molecular biology literature [44]. Independent current observations also provide evidence of tree-like topologies for various biological networks, *e.g.*, the average in/out degree of transcriptional regulatory networks [25, 45] and of a mammalian signal transduction network [26] is close to 1, so cycles are very rare.

B. Hyperbolicity and crosstalk in regulatory networks

Let $C = (u_0, u_1, \ldots, u_{k-1}, u_0)$ be a cycle of $k \ge 4$ nodes. A *path-chord* of *C* is defined to be a path $u_i \nleftrightarrow u_j$ between two distinct nodes $u_i, u_j \in C$ such that the length of \mathcal{P} is less than $(i-j) \pmod{k}$ (see Fig. 1). A path-chord of length 1 is simply called a chord.

We find that large cycles without a path-chord imply large lower bounds on hyperbolicity (see Theorem 1 in Section A of the appendix). In particular, *G* does not have a cycle of more than $4 \delta^+_{worst}(G)$ nodes that does not have a path-chord. Thus, for example, if $\delta^+_{worst}(G) < 1$ then *G* has no chordless cycle, *i.e.*, *G* is a chordal graph. The intuition behind the proof of Theorem 1 is that if *G* contains a long cycle without a path-chord then we can select four *almost* equidistant nodes on the cycle and these nodes give a large hyperbolicity value. This general result has the following implications for regulatory networks:

- If a node regulates itself through a long feedback loop (*e.g.*, of length at least 6 if $\delta^+_{worst}(G) = 3/2$) then this loop *must* have a path-chord. Thus it follows that there exists a *shorter* feedback cycle through the same node.
- A chord or short path-chord can be interpreted as

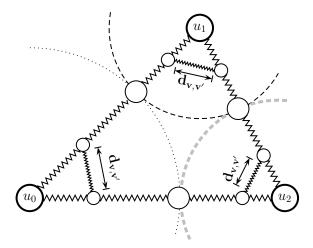
TABLE VII. *p*-values for the $\Delta^{Y}(G)$ values for social networks for $Y \in \{\mathcal{D}, L, L + M + S\}$. In general, a *p*-value less than 0.05 (shown in **boldface**) is considered to be statistically significant, and a *p*-value above 0.05 is considered to be *not* statistically significant.

			Network <i>id</i>									
		1. Dolphins social network	2 . American College Football	3 . Zachary Karate Club	4. Books about US Politics	5 . Sawmill communication	6 . Jazz musician	7. Visiting ties in San Juan	8 . World Soccer data, 1998	9. Les Miserable		
	$\Delta^{\mathcal{D}}$	< 0.0001	< 0.0001	< 0.0001	< 0.0001	< 0.0001	< 0.0001	< 0.0001	< 0.0001	< 0.0001		
<i>p</i> values	$\Delta^{\rm L}$	< 0.0001	< 0.0001	< 0.0001	< 0.0001	< 0.0001	< 0.0001	0.0779	< 0.0001	< 0.0001		
	Δ^{L+M+S}	< 0.0001	< 0.0001	< 0.0001	< 0.0001	< 0.0001	< 0.0001	< 0.0001	< 0.0001	< 0.0001		

crosstalk between two paths between a pair of nodes. With this interpretation, the following conclusion follows. If one node in a regulatory network regulates another node through two sufficiently long paths, then there must be a crosstalk path between these two paths. For example, assuming $\delta^+_{worst}(G) = 3/2$, there must be a crosstalk path if the sum of lengths of the two paths is at least 6. In general, the number of crosstalk paths between two paths increases *at least* linearly with the total length of the two paths. The general conclusion that can be drawn is that independent linear pathways that connect a signal to the same output node (*e.g.*, transcription factor) are rare, and if multiple pathways exist then they are interconnected through cross-talks.

C. Shortest-path triangles and crosstalk paths in regulatory networks

(a) Result related to triplets of shortest paths Originally, the hyperbolicity measure was introduced for infinite continuous metric spaces with negative curvature via the concept of the "thin" and "slim" triangles (e.g., see [46]). For finite discrete metric spaces as induced by an undirected graph, one can analogously define a shortest-path triangle (or, simply a triangle) $\Delta_{\{u_0, u_1, u_2\}}$ as a set of three distinct nodes u_0, u_1, u_2 with a set of three shortest paths $\mathcal{P}_{\Delta}(u_0, u_1), \mathcal{P}_{\Delta}(u_0, u_2), \mathcal{P}_{\Delta}(u_1, u_2)$ between u_0 and u_1 , u_0 and u_2 , and u_1 and u_2 , respectively. As illustrated on Fig. 2, in hyperbolic networks we are guaranteed to find short paths² between the nodes that make up $\mathcal{P}_{\Delta}(u_0, u_1), \mathcal{P}_{\Delta}(u_0, u_2), \mathcal{P}_{\Delta}(u_1, u_2)$. This is formally stated in Theorem 3 in Section B of the appendix. Moreover, as Corollary 4 (in Section B of the appendix) states, we can have a small Hausdorff distance between these shortest paths. This result is a proper generalization of our previous result on pathcords. Indeed, in the special case when u_1 and u_2 are the same node the triangle becomes a shortest-path cycle involving the shortest paths between u_0 and u_1 and the short-cord result is obtained.



 $\begin{array}{l} \forall \, \mathbf{v} \text{ in one path } \exists \, \mathbf{v}' \text{ in the other path such that} \\ \mathbf{d}_{\mathbf{v},\mathbf{v}'} \leq \max \left\{ 6 \, \delta^+_{\Delta_{\{\mathbf{u}_0,\mathbf{u}_1,\mathbf{u}_2\}}}, \, \mathbf{2} \right\} \leq \max \left\{ \, 6 \, \delta^+_{\mathrm{worst}}(\mathbf{G}), \, \mathbf{2} \, \right\} \end{array}$

FIG. 2. An informal and simplified pictorial illustration of the claims in Section III C(a).

A proof of Theorem 3 is obtained by appropriate modification of a known similar bound for infinite continuous metric spaces.

The implications of this result for regulatory networks can be summarized as follows:

If we consider a feedback loop (cycle) or feedforward loop formed by the shortest paths among three nodes, we can expect short cross-talk paths between these shortest paths. Consequently, the feedback or feed-forward loop will be *nested* with "additional" feed-back or feed-forward loops in which one of the paths will be slightly longer.

The above finding is empirically supported by the observation that network motifs (*e.g.*, feed-forward or feed-back loops composed of three nodes and three edges) are often nested [47].

(b) Results related to the distance between two exact or approximate shortest paths between the same pair of nodes It is reasonable to assume that, when up- or down-regulation

² By a short path here, we mean a path whose length is at most a constant times $\delta^+_{\Delta_{[u_0,u_1,u_2]}}$ (note that $\delta^+_{\Delta_{[u_0,u_1,u_2]}} \leq \delta^+_{worst}(G)$).

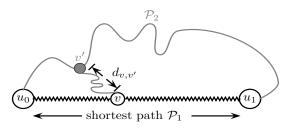


FIG. 3. An informal and simplified pictorial illustration of the claims in Section III C(b).

of a target node is mediated by two or more short paths ³ starting from the *same* regulator node, additional very long paths between the same regulator and target node do *not* contribute significantly to the target node's regulation. We refer to the short paths as relevant, and to the long paths as irrelevant. Then, our finding can be summarized by saying that:

almost all relevant paths between two nodes have crosstalk paths between each other.

Formal Justifications and Intuitions (see Theorem 5 and Corollary 6 in Section C and Theorem 7 and Corollary 8 in Section D of the appendix)

We use the following two quantifications of "approximately" short paths:

- A path $u_0 \stackrel{\varphi}{\longleftrightarrow} u_k = (u_0, u_1, \dots, u_k)$ is μ -approximate short provided $\ell(u_i \stackrel{\varphi}{\longleftrightarrow} u_j) \le \mu d_{u_i, u_j}$ for all $0 \le i < j \le k$,
- A path u₀ ↔ u_k is ε-additive-approximate short provided ℓ(𝒫) ≤ d<sub>u₀,u_k + ε.
 </sub>

A mathematical justification for the claim then is provided by two separate theorems and their corollaries:

Let P₁ and P₂ be a shortest path and an arbitrary path, respectively, between two nodes u₀ and u₁. Then, Theorem 5 and Corollary 6 implies that, for every node v on P₁, there exists a node v' on P₂ such that d_{v,v'} depends linearly on δ⁺_{worst}(G), only logarithmically on the length of P₂ and does *not* depend on the size or any other parameter of the network.

To obtain this type of bound, one needs to apply Theorem 3 on u_0 , u_1 and the middle node of the path \mathcal{P}_2 and then use the same approach recursively on a part of the path \mathcal{P}_2 containing at most $\lceil (\mathcal{P}_2)/2 \rceil$ edges. The depth of the level of recursion provides the logarithmic factor in the bound.

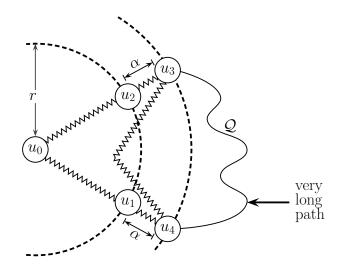


FIG. 4. An informal and simplified pictorial illustration of claim (\star) in Section III D. As the nodes u_3 and u_4 move further away from the center node u_0 , the shortest path between them bends more towards u_0 and any path between them that does not involve a node in the ball $\bigcup_{r' \leq r} B_{r'}(u_0)$ is long enough.

• If \mathcal{P}_1 and \mathcal{P}_2 are two short paths between u_0 and u_1 then Theorem 7 and Corollary 8 imply that the Hausdorff distance between \mathcal{P}_1 and \mathcal{P}_2 depends on $\delta^+_{\text{worst}}(G)$ only and does *not* depend on the size or any other parameter of the network.

Intuitively, Theorem 7 and Corollary 8 can be thought of as generalizing and improving the bound in Theorem 5 for approximately short paths.

D. Identifying essential edges in the regulation between two nodes

For a given $\xi > 0$ and a node u, let $\mathcal{B}_{\xi}(u) = \{v | d_{u,v} = \xi\}$ denote the "boundary of the ξ -neighborhood" of u, *i.e.*, the set of all nodes at a distance of precisely ξ from u. Our two findings in the present context are as stated in (**I**) and (**II**) below.

(I) Identifying relevant paths between a source and a target node Suppose that we pick a node v and consider the *strict* ξ -neighborhood of v

$$N_{\xi}^{+}(v) = \bigcup_{r \le \xi} \mathcal{B}_{r'}(v) \setminus \{u \mid \text{ degree of } u \text{ is one } \}$$

(*i.e.*, the set of all nodes, excluding nodes of degree 1, that are at a distance at most ξ from u) for a sufficiently large ξ . Consider two nodes u_1 and u_2 on the boundary of this neighborhood, *i.e.*, at a distance ξ from v. Then, the following holds:

 (\star) the relevant (short) regulatory paths between u_1 and u_2 do *not* leave the neighborhood, *i.e.*, *all* the edges in the relevant regulatory paths are in the neighborhood.

³ Here by short paths we mean either a shortest path or an approximately shortest path whose length is not too much above the length of a shortest path, *i.e.*, a μ-approximate short path or a ε-additive-approximate short path, as defined in the subsequent "Formal Justifications and Intuitions" subsection, for small μ or small ε, respectively.

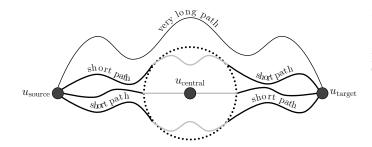


FIG. 5. An informal and simplified pictorial illustration of claim ($\star\star$) in Section III D. Knocking out the nodes in a small neighborhood of u_{central} cuts off all relevant (short) regulation between u_{source} and u_{target} .

Thus, *only* the edges inside the neighborhood are relevant to the regulation among this pair of nodes.

This result can be adapted to find the most relevant paths between the input node u_{source} and output node u_{target} of a signal transduction network. In many situations, for example when the signal transduction network is inferred from undirected protein-protein interaction data, a large number of paths can potentially be included in the signal transduction network as the protein-protein interaction network has a large connected component with a small average path length [47]. There is usually no prior knowledge on which of the existing paths are relevant to the signal transduction network. A hyperbolicitybased method is to first find a central node $u_{central}$ which is at equal distance between u_{source} and u_{target} , and is on the shortest, or close to shortest, path between u_{source} and u_{target} . Then one constructs the neighborhood around $u_{central}$ such that u_{source} and u_{target} are on the boundary of this neighborhood. Applying this result, the paths relevant to the signal transduction network are inside the neighborhood, and the paths that go out of the neighborhood are irrelevant. See Fig. 4 for a pictorial illustration of this implication.

(II) Finding essential nodes Again, consider an input node u_{source} and output node u_{target} of a signal transduction network, and let u_{central} be a central node which is on the shortest path between them and at approximately equal distance between u_{source} and u_{target} . Our results show that⁴

(**) if one constructs a small ξ -neighbourhood around $u_{central}$ with $\xi = O(\delta^+_{worst}(G))$, then all relevant (short or approximately short) paths between u_{source} and u_{target} must include a *node* in this ξ -neighborhood. Therefore, "knocking out" the nodes in this ξ -neighborhood cuts off all relevant regulatory paths between u_{source} and u_{target} .

See Fig. 5 for a pictorial illustration of this implication. Note that the size ξ of the neighborhood depends only on $\delta^+_{\text{worst}}(G)$

which, as our empirical results indicate, is usually a small constant for real networks.

Formal Justifications and Intuitions for (\star) **and** $(\star\star)$ (see Theorem 10 and Corollary 11 in Section E of the appendix)

Suppose that we are given the following:

- three integers $\kappa \ge 4$, $\alpha > 0$, $r > \left(\frac{\kappa}{2} - 1\right) (6 \,\delta_{\text{worst}}^+(G) + 2)$,
- five nodes u_0, u_1, u_2, u_3, u_4 such that

$$- u_1, u_2 \in B_r(u_0) \text{ with } d_{u_1, u_2} \ge \frac{\kappa}{2} (6 \,\delta^+_{\text{worst}}(G) + 2), - d_{u_1, u_4} = d_{u_2, u_3} = \alpha.$$

Then, (\star) and $(\star\star)$ are implied by following type of *asymptotic* bounds provided by Theorem 10 and Corollary 11:

For a suitable positive value $\lambda = O(\delta^+_{worst}(G))$, if $d_{u_1,u_4} = d_{u_2,u_3} = \alpha > \lambda$ then one of the following is true for any path Q between u_3 and u_4 that does not involve a node in $\bigcup_{r' \le r} \mathcal{B}_{r'}(u_0)$:

- Q does not exist (*i.e.*, $\ell(Q) \ge n$), or
- Q is much longer than a shortest path between the two nodes, *i.e.*, if Q is a μ -approximate short path or a ε -additive-approximate short path then μ or ε is large.

A pessimistic estimate shows that a value of λ that is about $6 \delta^+_{worst}(G) + 2$ suffices. As we subsequently observe, for real networks the bound is much better, about $\lambda \approx \delta^+_{worst}(G)$.

Empirical evaluation of (\star)

We empirically investigated the claim in (\star) on relevant paths passing through a neighborhood of a central node for the following two biological networks:

Network 1:: *E. coli* transcriptional, and **Network 4::** T-LGL signaling.

For each network we selected a few biologically relevant source-target pairs. For each such pair u_{source} and u_{target} , we found the shortest path(s) between them. For each such shortest path, a central node $u_{central}$ was identified. We then considered the ξ -neighborhood of $u_{central}$ such that both both u_{source} and u_{target} are on the boundary of the neighborhood, and for each such neighborhood we determined what percentage of shortest or approximately short path (with one or two extra edges compared to shortest paths) between u_{source} and u_{target} has neighborhood. The results, tabulated in Table VIII, support (\star).

Empirical evaluation of $(\star\star)$

We empirically investigated the size ξ of the neighborhood in claim (**) for the same two biological networks and the same combinations of source, target and central nodes as in

⁴ O and Ω are the standard notations used in analyzing asymptotic upper and lower bounds in the computer science literature: given two functions f(n) and g(n) of a variable n, f(n) = O(g(n)) (respectively, $f(n) = \Omega(g(n))$ provided there exists two constants $n_0, c > 0$ such that $f(n) \le c g(n)$ (respectively, $f(n) \ge c g(n)$) for $n \ge n_0$.

TABLE VIII. Effect of the prescribed neighborhood in claim (\star) on all edges in relevant paths.

SP: shortest path between u_{source} and u_{target}

 $S\mathcal{P}^{+1}$: paths between u_{source} and u_{target} with one extra edge than $S\mathcal{P}$ (1-additive-approximate short path) $S\mathcal{P}^{+2}$: paths between u_{source} and u_{source} with two extra edges than $S\mathcal{P}$ (2-additive-approximate short path)

$$SP^{+2}$$
: paths between u_{source} and u_{target} with two extra edges than SP (2-additive-approximate short path)

 $N_{\xi}^{+}(u_{\text{central}})$: strict $\xi = d_{u_{\text{source}}, u_{\text{target}}}$ neighborhood of u_{central}

n : size (number of nodes) of the network

 $N_{\xi}^{+}(u_{\text{central}})/n$: fraction of strict $\xi = d_{u_{\text{source}},u_{\text{target}}}$ neighborhood of u_{central} with respect to the size of the network

Network name	<i>U</i> _{source}	<i>U</i> target	$d_{u { m source} , u { m target}}$	Ucentral	$\frac{N_{\xi}^{+}\left(u_{\text{central}}\right)}{n}$	% of <i>SP</i> with every edge in the neighborhood of claim (*)	% of SP^{+1} with every edge in the neighborhood of claim (\star)	% of SP^{+2} with every edge in the neighborhood of claim (\star)
Network 1:	fliAZY	arcA	4	CaiF	0.20	100%	100%	18%
E. coli		ur er r	•	crp	0.27	100%	100%	70%
transcriptional	fecA	aspA	6	crp	0.43	100%	100%	100%
transcriptional	ICCA	aspA	0	sodA	0.28	100%	100%	62%
	IL15	Apoptosis	4	GZMB	0.37	100%	66%	40%
Network 4:				IL2, NKFB	0.72,0.59	100%	100%	100%
T-LGL	PDGF	Apoptosis	6	Ceramide	0.60	80%	64%	36%
signaling				MCL1	0.59	80%	88%	93%
-	stimuli	Apoptosis	4	GZMB	0.37	100%	100%	100%

TABLE IX. The effect of the size of the neighborhood in mediating short paths.

SP: shortest path between u_{source} and u_{target}

 SP^{+1} : paths between u_{source} and u_{target} with one extra edge than SP (1-additive-approximate short path) SP^{+2} : paths between u_{source} and u_{target} with two extra edges than SP (2-additive-approximate short path)

				•						
Network name	<i>u</i> _{source}	u_{target}	$d_{u_{\text{source}},u_{\text{target}}}$	<i>u</i> _{central}		vith a node hborhood	% of SP^{+1} with ξ -neight	with a node	% of SP^{+2} v in ξ -neigh	
		8			$\lim \zeta$ -heig		$\lim_{\zeta \to 0} \zeta \to 0$		2	
Network 1:	fliAZY	arcA	4	CaiF	$\xi = 1$	100%	$\xi = 1$	71%	$\xi = 1$	59%
E. coli	1117 122 1	urer i	-	crp	$\xi = 1$	100%	$\xi = 1$	100%	$\xi = 1$	100%
transcriptional	fecA	aspA	6	crp	$\xi = 1$	100%	$\xi = 1$	100%	$\xi = 1$	100%
$\delta_{\text{worst}}^+(G) = 2$	ICCA	aspA	0	sodA	$\xi = 1$	100%	$\xi = 1$	100%	$\xi = 1$	100%
	IL15	apoptosis	4	GZMB	$\xi = 1$	100%	$\xi = 1$	100%	$\xi = 1$	100%
				IL2	$\xi = 1$	80%	$\xi = 1$	82%	$\xi = 1$	93%
					$\xi = 2$	100%	$\xi = 2$	100%	$\xi = 2$	100%
Network 4:				NFKB	$\xi = 1$	80%	$\xi = 1$	86%	$\xi = 1$	76%
T-LGL	PDGF	apoptosis	6	NFKD	$\xi = 2$	100%	$\xi = 2$	100%	$\xi = 2$	100%
signaling	TDOI	apoptosis	0	Ceramide	$\xi = 1$	40%	$\xi = 1$	23%	$\xi = 1$	40%
$\delta^+_{\text{worst}}(G) = 2$				Cerannue	$\xi = 2$	100%	$\xi = 2$	100%	$\xi = 2$	100%
				MCL1	$\xi = 1$	60%	$\xi = 1$	47%	$\xi = 1$	73%
				MCLI	$\xi = 2$	100%	$\xi = 2$	100%	$\xi = 2$	100%
	Stimuli	apoptosis	4	GZMB	$\xi = 1$	100%	$\xi = 1$	100%	$\xi = 1$	100%

claim (*). We considered the ξ -neighborhood of $u_{central}$ for $\xi = 1, 2, \ldots$, and for each such neighborhood we determined what percentage of shortest or approximately short path (with one or two extra edges compared to shortest paths) between u_{source} and u_{target} involved a node in this neighborhood (not counting u_{source} and u_{target}). The results, tabulated in Table IX, show that removing the nodes in a $\xi \leq \delta^+_{worst}(G)$ neighborhood around the central nodes disrupts all the relevant paths of the selected networks. As $\delta^+_{worst}(G)$ is a small constant for all of our biological networks, this implies that the central nodes in the signal propagation between u_{source} and u_{target} .

E. Effect of hyperbolicity on structural holes in social networks

For a node $u \in V$, let Nbr $(u) = \{v | \{u, v\} \in E\}$ be the set of neighbors of (*i.e.*, nodes adjacent to) u. To quantify the useful information in a social network, Ron Burt in [48] defined a measure of the *structural holes* of a network. For an undirected unweighted connected graph G = (V, E) and a node $u \in V$ with degree larger than 1, this measure \mathfrak{M}_u of the structural hole at u is defined as [48, 49]:

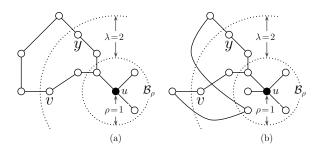


FIG. 6. Illustration of weak and strong domination. (a) v, y is weakly (ρ, λ) -dominated by u since only one shortest path between v and y intersects $\mathcal{B}_{\rho}(u)$. (b) v, y is strongly (ρ, λ) -dominated by u since all the shortest path between v and y intersect $\mathcal{B}_{\rho}(u)$.

$$\mathfrak{M}_{u} \stackrel{\text{def}}{=} \sum_{v \in V} \left(\frac{a_{u,v} + a_{v,u}}{\max_{x \neq u} \{a_{u,x} + a_{x,u}\}} \left[1 - \sum_{\substack{y \in V \\ y \neq u,v}} \left(\frac{a_{u,y} + a_{y,u}}{\sum_{x \neq u} (a_{u,x} + a_{x,u})} \right) \left(\frac{a_{v,y} + a_{y,v}}{\max_{z \neq y} \{a_{v,z} + a_{z,v}\}} \right) \right] \right)$$

where $a_{p,q} = \begin{cases} 1, & \text{if } \{p,q\} \in E \\ 0, & \text{otherwise} \end{cases}$ are the entries in the standard adjacency matrix of *G*. By observing that $a_{p,q} = a_{q,p}$ and $\max_{x \neq u} \{a_{u,x} + a_{x,u}\} = \max_{z \neq y} \{a_{v,z} + a_{z,v}\} = 2$, the above equation for \mathfrak{M}_u can be simplified to

$$\mathfrak{M}_{u} = \left| \mathsf{Nbr}(u) \right| - \frac{\sum_{v, y \in \mathsf{Nbr}(u)} a_{v, y}}{\left| \mathsf{Nbr}(u) \right|} \tag{1}$$

Thus high-degree nodes whose neighbors are not connected to each other have high \mathfrak{M}_u values. For an intuitive interpretation and generalization of (1), the following definition of weak and strong dominance will prove useful (*cf.* dominating set problem for graphs [50] and point domination problems in geometry [51]). A pair of distinct nodes v, y is weakly (ρ , λ)dominated (respectively, **strongly** (ρ , λ)-dominated) by a node u provided (see Fig. 6):

- (a) $\rho < d_{u,v}, d_{u,y} \le \rho + \lambda$, and
- (b) for at least one shortest path P (respectively, for every shortest path P) between v and y, P contains a node z such that d_{u,z} ≤ ρ.

Let
$$\{\mathbf{v}, \mathbf{y}\} \prec_{\text{weak}}^{\rho, \lambda} \mathbf{u}$$
 (respectively, $\{\mathbf{v}, \mathbf{y}\} \prec_{\text{strong}}^{\rho, \lambda} \mathbf{u}$)

$$= \begin{cases} 1, & \text{if } \nu, y \text{ is weakly (respectively, strongly)} \\ (\rho, \lambda) \text{-dominated by } u \\ 0, & \text{otherwise} \end{cases}$$

Since $\mathcal{B}_1(u) = \bigcup_{0 < j \le 1} \mathcal{B}_j(u) = \mathsf{Nbr}(u)$, it follows that

$$\mathfrak{M}_{u} = \left| \bigcup_{0 < j \leq 1} \mathcal{B}_{j}(u) \right| - \frac{\sum_{v, v \in \bigcup_{0 < j \leq 1} \mathcal{B}_{j}(u)} \left(1 - \{\mathbf{v}, \mathbf{y}\} <^{\mathbf{0}, \mathbf{1}}_{\operatorname{weak}} \mathbf{u} \right)}{\left| \bigcup_{0 < j \leq 1} \mathcal{B}_{j}(u) \right|}$$

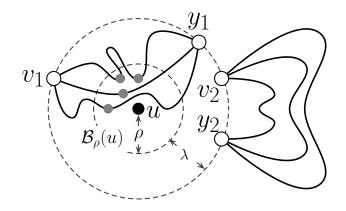


FIG. 7. Visual illustration: either all the shortest paths are completely inside or all the shortest paths are completely outside of $\mathcal{B}_{\rho+\lambda}(u)$.

$$= \mathbb{E}\begin{bmatrix} \text{number of pairs of nodes} \\ v, y \text{ such that } v, y \text{ is weakly} \\ (0, 1)\text{-dominated by } u \end{bmatrix} v \text{ is selected uniformly ran-domly from } \bigcup_{0 < j \le 1} \mathcal{B}_j(u) \end{bmatrix}$$
$$\geq \mathbb{E}\begin{bmatrix} \text{number of pairs of nodes} \\ v, y \text{ such that } v, y \text{ is strongly} \\ (0, 1)\text{-dominated by } u \end{bmatrix} v \text{ is selected uniformly ran-domly from } \bigcup_{0 < j \le 1} \mathcal{B}_j(u) \end{bmatrix}$$

and a generalization of \mathfrak{M}_u is given by (replacing 0, 1 by ρ , λ):

$$\mathfrak{M}_{u,\rho,\lambda} = \left| \bigcup_{\rho < j \le \lambda} \mathcal{B}_{j}(u) \right| - \frac{\sum_{\nu, y \in \bigcup_{\rho < j \le \lambda} \mathcal{B}_{j}(u)} \left(1 - \{\mathbf{v}, \mathbf{y}\} \prec_{\text{weak}}^{\rho,\lambda} \mathbf{u} \right)}{\left| \bigcup_{\rho < j \le \lambda} \mathcal{B}_{j}(u) \right|}$$

$$= \mathbb{E}\begin{bmatrix} \text{number of pairs of nodes} \\ v, y \text{ such that } v, y \text{ is weakly} \\ (\rho, \lambda) \text{-dominated by } u \end{bmatrix}^{v} \text{ is selected uniformly ran-domly from } \cup_{\rho < j \le \lambda} \mathcal{B}_{j}(u)$$

$$\geq \mathbb{E} \begin{bmatrix} \text{number of pairs of nodes} \\ v, y \text{ such that } v, y \text{ is strongly} \\ (\rho, \lambda) \text{-dominated by } u \end{bmatrix} \quad \begin{array}{l} v \text{ is selected uniformly ran-} \\ \text{domly from } \cup_{\rho < j \leq \lambda} \mathcal{B}_j(u) \end{bmatrix}$$

When the graph is hyperbolic (*i.e.*, $\delta^+_{\text{worst}}(G)$ is a constant), for moderately large λ , weak and strong dominance are essentially identical and therefore weak domination has a much stronger implication. Recall that *n* denotes the number of nodes in the graph *G*.

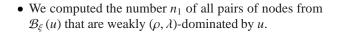
Our finding can be succinctly summarized as (see Fig. 7 for a visual illustration):

 $(\star\star\star)$ If $\lambda \geq (6 \, \delta_{\text{worst}}^+(G) + 2) \log_2 n$ then, assuming *v* is selected uniformly randomly from $\cup_{\rho < j \leq \lambda} \mathcal{B}_j(u)$ for any node *u*, the expected number of pair of nodes *v*, *y* that are **weakly** (ρ, λ) -dominated by *u* is precisely the same as the expected number of pair of nodes that are **strongly** (ρ, λ) -dominated by *u*.

A mathematical justification for the claim $(\star\star\star)$ is provided by Lemma 12 in Section F of the appendix.

An implication of $(\star\star\star)$





 We computed the number n₂ of all pairs of nodes from *B*_ξ (u) that are strongly (ρ, λ)-dominated by u.

Table X tabulates the ratio $\nu = \frac{n_2}{n_1}$, and shows that a large percentage of the pair of nodes that were weakly dominated were also strongly dominated by *u*.

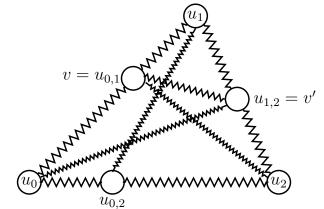
IV. CONCLUSION

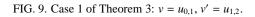
In this paper we demonstrated a number of interesting properties of the shortest and approximately shortest paths in hyperbolic networks. We established the relevance of these results in the context of biological and social networks by empirically finding that a variety of such networks have closeto-tree-like topologies. Our results have important implications to a general class of directed networks which we refer to as regulatory networks. For example, our results imply that cross-talk edges or paths are frequent in these networks. Based on our theoretical results we proposed methodologies to determine relevant paths between a source and a target node in a signal transduction network, and to identify the most important nodes that mediate these paths. Our investigation shows that the hyperbolicity measure captures nontrivial topological properties that is not fully reflected in other network measures, and therefore the hyperbolicity measure should be more widely used.

Appendix A: Theorem 1

Theorem 1 Suppose that G has a cycle of $k \ge 4$ nodes which has no path-chord. Then, $\delta^+_{worst}(G) \ge \lceil k/4 \rceil$.

Proof. In our proofs we will use the consequences of the 4-node condition when the 4 nodes are chosen in a specific manner as stated below in Lemma 2.





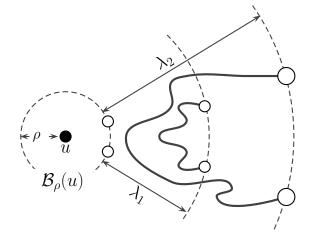


FIG. 8. For hyperbolic graphs, the further we move from the central (black) node, the more a shortest path bends inward towards the central node.

TABLE X. Weak domination leads to strong domination for social networks. u is the index of the central node and

$$\nu = \frac{n_2}{n_1} = \frac{\left| \left\{ (\nu, y) \in \mathcal{B}_{\rho+\lambda}(u) \mid \{\mathbf{v}, \mathbf{y}\} \prec_{\text{strong}}^{\rho, \lambda} \mathbf{u} = 1 \right\} \right|}{\left| \left\{ (\nu, y) \in \mathcal{B}_{\rho+\lambda}(u) \mid \{\mathbf{v}, \mathbf{y}\} \prec_{\text{weak}}^{\rho, \lambda} \mathbf{u} = 1 \right\} \right|}$$

Network name	и	ρ	λ	$\mathcal{B}_{\rho+\lambda}(u)$	ν
Naturaly 1. Dalahin again activity	14	4	1	5	80%
Network 1: Dolphin social network	37	4	1	3	100%
Natural 4. Deale shout US ralition	8	4	1	4	83%
Network 4: Books about US politics	3	3	1	5	90%
Natural 7. Visiting ties in Son Iven	34	4	1	4	50%
Network 7: Visiting ties in San Juan	9	3	1	5	90%

If $\lambda \geq (6 \, \delta_{\text{worst}}^+(G) + 2) \log_2 n$ and $\mathfrak{M}_{u,\rho,\lambda} \approx |\mathcal{B}_{\rho+\lambda}(u)|$, then *almost all* pairs of nodes are strongly (ρ, λ) -dominated by u, i.e., for almost all pairs of nodes $v, y \in \mathcal{B}_{\rho+\lambda}(u)$, every shortest path between v and y contains a node in $\mathcal{B}_{\rho}(u)$.

A visual illustration of this implication is in Fig. 8 showing that as λ increases the shortest paths tend to bend more and more towards the central node u for a hyperbolic network.

Empirical verification of $(\star\star\star)$

We empirically investigated the claim in $(\star\star\star)$ for the following three social networks from Table II:

Network 1: Dolphin social network, Network 4: Books about US politics, and Network 7: Visiting ties in San Juan.

For each network we selected a (central) node *u* such that there are sufficiently many nodes in the boundary of the ξ -neighborhood $\mathcal{B}_{\xi}(u)$ of *u* for an appropriate $\xi = \rho + \lambda$. We then set λ to a very small value of 1, and calculated the following quantities.

Lemma 2 Let u_0, u_1, u_2, u_3 be four nodes such that u_3 is on a shortest path between u_1 and u_2 . Suppose also that all the inter-node distances are strictly positive except for d_{u_1,u_3} and $\begin{bmatrix} d_{u_1,u_2} + d_{u_0,u_1} - d_{u_0,u_2} \end{bmatrix}_{TU}$

$$d_{u_1,u_3} = \left| \frac{\frac{u_1 u_2 - u_0 u_1 - u_0 u_2}{2}}{2} \right|. Then,$$

$$\left[\frac{d_{u_0,u_1} + d_{u_0,u_2} + d_{u_1,u_2}}{2} \right] \le d_{u_0,u_3} + d_{u_1,u_2}$$

$$\le \left[\frac{d_{u_0,u_1} + d_{u_0,u_2} + d_{u_1,u_2}}{2} \right] + 2 \,\delta_{u_0,u_1,u_2,u_3}^+$$

Proof. Note that due to triangle inequality $0 \leq \left[\frac{d_{u_1,u_2}+d_{u_0,u_1}-d_{u_0,u_2}}{2}\right] \leq d_{u_1,u_2}$ and thus node u_3 always exists.

First, consider the case when $0 < d_{u_1,u_3} < d_{u_1,u_2}$. Consider the three quantities involved in the 4-node condition for the nodes u_0, u_1, u_2, u_3 , namely the quantities $d_{u_0,u_3} + d_{u_1,u_2}, d_{u_0,u_2} + d_{u_1,u_3}$ and $d_{u_0,u_1} + d_{u_2,u_3}$. Note that

$$2(d_{u_0,u_3} + d_{u_1,u_2}) = (d_{u_0,u_3} + d_{u_1,u_3}) + (d_{u_0,u_3} + d_{u_2,u_3}) + d_{u_1,u_2}$$

$$\geq d_{u_0,u_1} + d_{u_0,u_2} + d_{u_1,u_2}$$

$$\Rightarrow d_{u_0,u_3} + d_{u_1,u_2} \ge \left[\frac{d_{u_0,u_1} + d_{u_0,u_2} + d_{u_1,u_2}}{2}\right]$$

$$d_{u_0,u_2} + d_{u_1,u_3} = d_{u_0,u_2} + \left\lfloor \frac{d_{u_1,u_2} + d_{u_0,u_1} - d_{u_0,u_2}}{2} \right\rfloor$$
$$= \left\lfloor \frac{d_{u_0,u_1} + d_{u_0,u_2} + d_{u_1,u_2}}{2} \right\rfloor$$

$$d_{u_0,u_1} + d_{u_2,u_3} = d_{u_0,u_1} + \left[\frac{d_{u_1,u_2} + d_{u_0,u_2} - d_{u_0,u_1}}{2} \right]$$
$$= \left[\frac{d_{u_0,u_1} + d_{u_0,u_2} + d_{u_1,u_2}}{2} \right]$$

Thus, $d_{u_0,u_3} + d_{u_1,u_2} \ge \max \{ d_{u_0,u_2} + d_{u_1,u_3}, d_{u_0,u_1} + d_{u_2,u_3} \}$ and using the definition of $\delta^+_{u_0,u_1,u_2,u_3}$ we have

$$\left[\frac{d_{u_0,u_1} + d_{u_0,u_2} + d_{u_1,u_2}}{2}\right] \le d_{u_0,u_3} + d_{u_1,u_2}$$
$$\le \left[\frac{d_{u_0,u_1} + d_{u_0,u_2} + d_{u_1,u_2}}{2}\right] + 2\,\delta^+_{u_0,u_1,u_2,u_3}$$

Next, consider the case when $d_{u_1,u_3} = 0$. This implies

$$\begin{aligned} d_{u_0,u_1} + d_{u_1,u_3} &= d_{u_0,u_1} + d_{u_1,u_2} = d_{u_0,u_2} \\ &= \frac{d_{u_0,u_1} + d_{u_0,u_2} + d_{u_1,u_2}}{2} \le \left[\frac{d_{u_0,u_1} + d_{u_0,u_2} + d_{u_1,u_2}}{2}\right] \end{aligned}$$

Finally, consider the case when $d_{u_1,u_3} = d_{u_1,u_2}$. This implies

$$\begin{aligned} d_{u_1,u_2} &- \frac{d_{u_1,u_2} + d_{u_0,u_1} - d_{u_0,u_2}}{2} < 1 \\ &\equiv d_{u_0,u_2} + d_{u_1,u_2} = d_{u_0,u_1} + 2 - 2\varepsilon \text{ for some } 0 < \varepsilon \le 1 \end{aligned}$$

Thus, it easily follows that

$$d_{u_0,u_3} + d_{u_1,u_2} = d_{u_0,u_2} + d_{u_1,u_2} = \frac{d_{u_0,u_2} + d_{u_1,u_2} + d_{u_0,u_1} + 2 - 2\varepsilon}{2}$$
$$= \frac{d_{u_0,u_2} + d_{u_1,u_2} + d_{u_0,u_1}}{2} + 1 - \varepsilon$$
$$\Rightarrow d_{u_0,u_3} + d_{u_1,u_2} \le \left[\frac{d_{u_0,u_1} + d_{u_0,u_2} + d_{u_1,u_2}}{2}\right]$$

We can now prove Theorem 1 as follows. Let $C = (u_0, u_1, \ldots, u_{k-1}, u_0)$ be the cycle of k = 4r + r' nodes for some integers r and $0 \le r' < 4$. Consider the four nodes $u_0, u_{r+\lceil r'/2 \rceil}, u_{2r+\lfloor (r'+\lceil r'/2 \rceil)/2 \rfloor}$ and $u_{3r+r'}$. Since C has no pathchord, we have $d_{u_0, u_{r+\lceil r'/2 \rceil}} = r + \lceil r'/2 \rceil, d_{u_0, u_{2r+\lfloor (r'+\lceil r'/2 \rceil)/2 \rfloor} =$ $2r + \lfloor \frac{r'+\lceil r'/2 \rceil}{2} \rfloor d_{u_{r+\lceil r'/2 \rceil}, u_{3r+r'}} = 2r + r' - \lceil r'/2 \rceil \le 2r + \lceil r'/2 \rceil, d_{u_0, u_{3r+r'}} = r$ and $u_{2r+\lfloor (r'+\lceil r'/2 \rceil)/2 \rfloor}$ is on a shortest path between u_r and $u_{3r+r'}$. Thus, applying the bound of Lemma 2, we get

$$\delta_{\text{worst}}^{+}(G) \geq \delta_{u_{0}, u_{r+}\lceil r'/2 \rceil}^{+}, u_{2r+\lfloor (r'+\lceil r'/2 \rceil)/2 \rfloor}, u_{3r+r'}^{+}$$

$$\geq \frac{d_{u_{0}, u_{2r+\lfloor \frac{r'+\lceil r'/2 \rceil}{2} \rfloor} + d_{u_{r+}\lceil \frac{r'}{2} \rceil}, u_{3r+r}^{+} - \left\lceil \frac{d_{u_{0}, u_{r+}\lceil \frac{r'}{2} \rceil} + d_{u_{r+}\lceil \frac{r'}{2} \rceil}}{2} \right\rceil}{2}$$

$$= \frac{4r + \left\lfloor \frac{r'+\lceil r'/2 \rceil}{2} \right\rfloor - r' + \lceil r'/2 \rceil - \left\lceil \frac{4r+r'}{2} \right\rceil}{2} = r + \frac{\left\lfloor \frac{r'+\lceil r'/2 \rceil}{2} \right\rfloor - r'}{2}$$

$$\geq r - 1/4 \Rightarrow \delta_{\text{worst}}^{+}(G) \geq r = \lceil k/4 \rceil$$

Appendix B: Theorem 3 and Corollary 4

The Gromov product nodes $u_{0,1}, u_{0,2}, u_{1,2}$ of a shortest-path triangle $\Delta_{\{u_0,u_1,u_2\}}$ are three nodes satisfying the following⁵:

- $u_{0,1}$, $u_{0,2}$ and $u_{1,2}$ are located on the paths $\mathcal{P}_{\Delta}(u_0, u_1)$, $\mathcal{P}_{\Delta}(u_0, u_2)$ and $\mathcal{P}_{\Delta}(u_1, u_2)$, respectively, and
- the distances of these three nodes from u_0, u_1 and u_2 satisfy the following constraints:

$$d_{u_0,u_{0,1}} + d_{u_1,u_{0,1}} = d_{u_0,u_1}, \quad d_{u_0,u_{0,2}} + d_{u_2,u_{0,2}} = d_{u_0,u_2}$$
$$d_{u_1,u_{1,2}} + d_{u_2,u_{1,2}} = d_{u_1,u_2}, \quad d_{u_1,u_{0,1}} = d_{u_1,u_{1,2}}$$
$$d_{u_0,u_{0,1}} = d_{u_0,u_{0,2}} = \left\lfloor \frac{d_{u_0,u_1} + d_{u_0,u_2} - d_{u_1,u_2}}{2} \right\rfloor$$

⁵ To simplify exposition, we assume that $d_{u_0,u_1} + d_{u_1,u_2} + d_{u_0,u_2}$ is an even number. Otherwise, the definition will require minor changes.

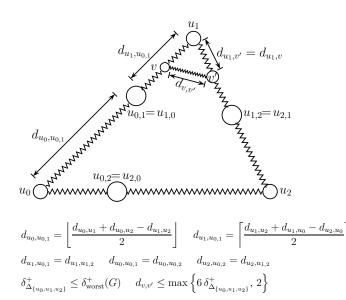


FIG. 10. A pictorial illustration of the claim in Theorem 3.

It is not difficult to see that a set of such three nodes always exists. For convenience, the nodes $u_{1,0}$, $u_{2,0}$ and $u_{2,1}$ are assumed to be the same as the nodes $u_{0,1}$, $u_{0,2}$ and $u_{1,2}$, respectively.

Theorem 3 (see Fig. 10 for a visual illustration) For a shortest-path triangle $\Delta_{\{u_0,u_1,u_2\}}$ and for $0 \le i \le 2$, let v and v' be two nodes on the paths $u_i \xrightarrow{\mathcal{P}_{\Delta}(u_i,u_{i+2} \pmod{3})} u_{i,i+2} \pmod{3}$ and $u_i \xrightarrow{\mathcal{P}_{\Delta}(u_i,u_{i+1} \pmod{3})} u_{i,i+1} \pmod{3}$, respectively, such that $d_{u_i,v} = d_{u_i,v'}$. Then,

$$d_{v,v'} \le 6 \, \delta^+_{\Delta_{\{u_0, u_1, u_2\}}} + 2$$

where $\delta^+_{\Delta_{[u_0,u_1,u_2]}} \leq \delta^+_{\text{worst}}(G)$ is the largest worst-case hyperbolicity among all combinations of four nodes in the three shortest paths defining the triangle.

Corollary 4 (Hausdorff distance between shortest paths)

Suppose that \mathcal{P}_1 and \mathcal{P}_2 are two shortest paths between two nodes u_0 and u_1 . Then, the Hausdorff distance $d_H(\mathcal{P}_1, \mathcal{P}_2)$ between these two paths can be bounded as:

$$d_{H}\left(\mathcal{P}_{1},\mathcal{P}_{2}\right) \stackrel{\text{def}}{=} \max\left\{ \max_{v_{1}\in\mathcal{P}_{1}} \min_{v_{2}\in\mathcal{P}_{2}} \left\{ d_{v_{1},v_{2}} \right\}, \max_{v_{2}\in\mathcal{P}_{2}} \min_{v_{1}\in\mathcal{P}_{1}} \left\{ d_{v_{1},v_{2}} \right\} \right\}$$
$$\leq 6 \,\delta^{+}_{\Delta_{\left[u_{0},u_{1},u_{2}\right]}} + 2$$

where u_2 is any node on the path \mathcal{P}_2 .

Proof of Theorem 3. To simplify exposition, we assume that $d_{u_0,u_1}+d_{u_1,u_2}+d_{u_0,u_2}$ is even and prove a slightly improve bound of $d_{v,v'} \leq 6 \, \delta^+_{\Delta_{[u_0,u_1,u_2]}} + 1$. It is easy to modify the proof to show that $d_{v,v'} \leq 6 \, \delta^+_{\Delta_{[u_0,u_1,u_2]}} + 2$ if $d_{u_0,u_1} + d_{u_1,u_2} + d_{u_0,u_2}$ is odd.

We will prove the result for i = 1 only; similar arguments will hold for i = 0 and i = 2. If $d_{u_1,u_{0,1}} = 0$ then $v = v' = u_1$ and the claim holds trivially, Thus, we assume that $d_{u_1,u_{0,1}} > 0$.

Case 1: $v = u_{0,1}$ and $v' = u_{1,2}$. In this case we need to prove that $d_{u_{0,1},u_{1,2}} \le 6 \delta^+_{\Delta_{[u_0,u_1,u_2]}} + 1$ (see Fig. 9). Assume that

 $d_{u_{0,1},u_{1,2}} > 0$ since otherwise the claim is trivially true. Using Lemma 2 for the four nodes $u_0, u_1, u_2, u_{1,2}$, we get

$$d_{u_0,u_{1,2}} + d_{u_1,u_2} \le \left[\frac{d_{u_0,u_1} + d_{u_1,u_2} + d_{u_0,u_2}}{2}\right] + 2\,\delta^+_{u_0,u_1,u_2,u_{1,2}}$$
(B1)

Now, we note that

$$d_{u_1,u_2} + d_{u_0,u_{0,2}} = d_{u_1,u_2} + \left\lfloor \frac{d_{u_0,u_1} + d_{u_0,u_2} - d_{u_1,u_2}}{2} \right\rfloor$$
$$= \left\lfloor \frac{d_{u_0,u_1} + d_{u_0,u_2} + d_{u_1,u_2}}{2} \right\rfloor$$
(B2)

which in turn implies

$$\begin{aligned} \left| d_{u_{0},u_{1,2}} - d_{u_{0},u_{0,2}} \right| &= \left| \left(d_{u_{0},u_{1,2}} + d_{u_{1},u_{2}} \right) - \left(d_{u_{1},u_{2}} + d_{u_{0},u_{0,2}} \right) \right| \\ &\leq \left| \underbrace{ \left[\frac{d_{u_{0},u_{1}} + d_{u_{1},u_{2}} + d_{u_{0},u_{2}}}{2} \right] + 2 \, \delta_{u_{0},u_{1},u_{2},u_{1,2}}^{+}} \right| \\ & \text{(by inequality (B1))} \\ &- \underbrace{ \left[\frac{d_{u_{0},u_{1}} + d_{u_{0},u_{2}} + d_{u_{1},u_{2}}}{2} \right] }_{\text{(by equality (B2))}} \right| \\ &\leq 2 \, \delta_{u_{0},u_{1},u_{2},u_{1,2}}^{+} + 1 \quad (B3) \end{aligned}$$

In a similar manner, we can prove the following analog of inequality (B3):

$$\left| d_{u_{2},u_{0,1}} - d_{u_{2},u_{0,2}} \right| \le 2\,\delta^{+}_{u_{0},u_{1},u_{2},u_{0,1}} \tag{B4}$$

Using inequalities (B3) and (B4), it follows that

$$\begin{aligned} \left| \left(d_{u_{0},u_{1,2}} + d_{u_{2},u_{0,1}} \right) - d_{u_{0},u_{2}} \right| \\ &= \left| \left(d_{u_{0},u_{1,2}} + d_{u_{2},u_{0,1}} \right) - \left(d_{u_{0},u_{0,2}} + d_{u_{2},u_{0,2}} \right) \right| \\ &= \left| \left(d_{u_{0},u_{1,2}} - d_{u_{0},u_{0,2}} \right) + \left(d_{u_{2},u_{0,1}} - d_{u_{2},u_{0,2}} \right) \right| \\ &\leq \left| d_{u_{0},u_{1,2}} - d_{u_{0},u_{0,2}} \right| + \left| d_{u_{2},u_{0,1}} - d_{u_{2},u_{0,2}} \right| \\ &\leq 2 \, \delta^{+}_{u_{0},u_{1},u_{2},u_{1,2}} + 2 \, \delta^{+}_{u_{0},u_{1},u_{2},u_{0,1}} + 1 \quad (B5) \end{aligned}$$

Now, consider the three quantities involved in the 4-node condition for the nodes $u_0, u_2, u_{0,1}, u_{1,2}$, namely the quantities: $d_{u_0,u_2} + d_{u_{0,1},u_{1,2}}, d_{u_0,u_{1,2}} + d_{u_{0,1},u_2}$ and $d_{u_0,u_{0,1}} + d_{u_2,u_{1,2}}$. Note that

$$d_{u_0,u_{0,1}} + d_{u_2,u_{1,2}} = d_{u_0,u_{0,2}} + d_{u_2,u_{0,2}} = d_{u_0,u_2} < d_{u_0,u_2} + d_{u_{0,1},u_{1,2}}$$
(B6)

If $d_{u_0,u_{1,2}} + d_{u_{0,1},u_2} \le d_{u_0,u_{0,1}} + d_{u_2,u_{1,2}}$ then by the definition of $\delta^+_{u_0,u_2,u_{0,1},u_{1,2}}$ we have

$$d_{u_{0,1},u_{1,2}} = \left(d_{u_{0},u_{2}} + d_{u_{0,1},u_{1,2}}\right) - d_{u_{0},u_{2}}$$

= $\left(d_{u_{0},u_{2}} + d_{u_{0,1},u_{1,2}}\right) - \left(d_{u_{0},u_{0,1}} + d_{u_{2},u_{1,2}}\right) \le 2\,\delta_{u_{0},u_{2},u_{0,1},u_{1,2}}^{+}$

Otherwise, $d_{u_0,u_{1,2}} + d_{u_{0,1},u_2} > d_{u_0,u_{0,1}} + d_{u_2,u_{1,2}}$ and then again by the definition of $2 \delta^+_{u_0,u_0,u_{0,1},u_{1,2}}$ we have

$$\left| d_{u_0,u_{1,2}} + d_{u_{0,1},u_2} - d_{u_0,u_2} - d_{u_{0,1},u_{1,2}} \right| \le 2 \,\delta^+_{u_0,u_2,u_{0,1},u_{1,2}}$$

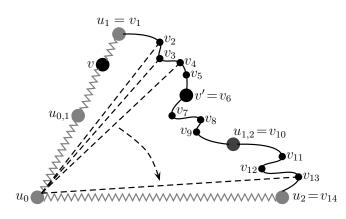


FIG. 11. Case 2 of Theorem 3: $v \neq u_{0,1}, v' \neq u_{1,2}$.

and now using inequality (B5) gives

$$\begin{aligned} d_{u_{0,1},u_{1,2}} &= \left(d_{u_0,u_{1,2}} + d_{u_2,u_{0,1}} - d_{u_0,u_2}\right) - \left(d_{u_0,u_{1,2}} + d_{u_{0,1},u_2} - d_{u_0,u_2} - d_{u_{0,1},u_{1,2}}\right) \\ &\leq \left|d_{u_0,u_{1,2}} + d_{u_{2,u_{0,1}}} - d_{u_0,u_2}\right| + \left|d_{u_0,u_{1,2}} + d_{u_{0,1},u_2} - d_{u_0,u_2} - d_{u_{0,1},u_{1,2}}\right| \\ &\leq 2\,\delta^+_{u_0,u_1,u_2,u_{1,2}} + 2\,\delta^+_{u_0,u_1,u_2,u_{0,1}} + 2\,\delta^+_{u_0,u_2,u_{0,1},u_{1,2}} + 1 \\ &\leq 6\,\delta^+_{\Delta_{[u_0,u_1,u_2,u_{1,2}]}} + 1 \end{aligned}$$

Case 2: $v \neq u_{0,1}$ and $v' \neq u_{1,2}$. The claim trivially holds if $d_{v,v'} \leq 1$, thus we assume that $d_{v,v'} > 1$. Let $(v_1 = u_1, v_2 = u_3, v_3, \dots, v_h = v', \dots, v_s = u_{1,2}, \dots, v_r = u_2)$ be the *ordered* sequence of nodes in the given shortest path from u_1 to u_2 (see Fig. 11). Consider the sequence of shortest-path triangles $\Delta_{\{u_0,u_1,v_2\}}, \Delta_{\{u_0,u_1,v_3\}}, \dots, \Delta_{\{u_0,u_1,v_r\}}$, where each such triangle $\Delta_{\{u_0,u_1,v_j\}}$ is obtained by taking the shortest path $\mathcal{P}_{\Delta}(u_0, u_1)$, the sub-path $\mathcal{P}_{\Delta}(u_1, v_j)$ of the shortest path $\mathcal{P}_{\Delta}(u_1, u_2)$, from u_1 to v_j , and a shortest path $u_0 \stackrel{s}{\leftrightarrow} v_j$ from u_0 to v_j . Let $v_{1,j}$ be the Gromov product node on the side (shortest path) $\mathcal{P}_{\Delta}(u_1, v_j)$ for the shortest-path triangle $\Delta_{\{u_0,u_1,v_j\}}$.

We claim that if $v_{1,j} = v_p$ and $v_{1,j+1} = v_q$ then q is either p or p + 1. Indeed, if $d_{u_1,v_p} = \left\lfloor \frac{d_{u_0,u_1} + d_{u_1,u_j} - d_{u_0,v_j}}{2} \right\rfloor$ and $d_{u_1,v_q} = \left\lfloor \frac{d_{u_0,u_1} + d_{u_1,u_{j+1}} - d_{u_0,v_{j+1}}}{2} \right\rfloor$ then

$$\begin{aligned} d_{u_{1},v_{q}} - d_{u_{1},v_{p}} &= \left\lfloor \frac{d_{u_{0},u_{1}} + d_{u_{1},v_{j+1}} - d_{u_{0},v_{j+1}}}{2} \right\rfloor - \left\lfloor \frac{d_{u_{0},u_{1}} + d_{u_{1},v_{j}} - d_{u_{0},v_{j}}}{2} \right\rfloor \\ &\leq \left\lfloor \frac{d_{u_{0},u_{1}} + \left(1 + d_{u_{1},v_{j}}\right) - \left(d_{u_{0},v_{j+1}} - 1\right)}{2} \right\rfloor - \left\lfloor \frac{d_{u_{0},u_{1}} + d_{u_{1},v_{j}} - d_{u_{0},v_{j}}}{2} \right\rfloor \\ &= \left\lfloor \frac{d_{u_{0},u_{1}} + d_{u_{1},v_{j}} - d_{u_{0},v_{j}}}{2} + 1 \right\rfloor - \left\lfloor \frac{d_{u_{0},u_{1}} + d_{u_{1},v_{j}} - d_{u_{0},v_{j}}}{2} \right\rfloor \leq 1 \end{aligned}$$

and a similar proof of $d_{u_1,v_q} - d_{u_1,v_p} \le 1$ can be obtained if $d_{u_1,v_p} = \left[\frac{d_{u_0,u_1}+d_{u_1,u_j}-d_{u_0,v_j}}{2}\right]$ and $d_{u_1,v_q} = \left[\frac{d_{u_0,u_1}+d_{u_1,u_{j+1}}-d_{u_0,v_{j+1}}}{2}\right]$. Thus, the ordered sequence of nodes $v_{1,1}, v_{1,2}, \ldots, v_{1,r}$ cover the ordered sequence of nodes v_2, v_3, \ldots, v_s in a *consecutive manner* without skipping over any node. Since $v_{1,1}$ is either v_1 or v_2 , and $v_{1,r} = v_s = u_{1,2}$, there must be an index *t* such that $v_{1,t} = v' = v_h$. Since $d_{u_1,v} = d_{u_1,v'}$, v and v' are the two Gromov product nodes for the shortest-path triangle $\Delta_{\{u_0,u_1,v_i\}}$ and thus

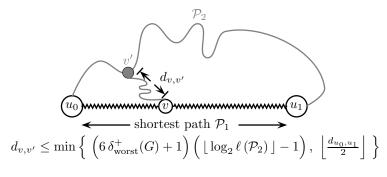


FIG. 12. Illustration of the bound in Theorem 5.

applying Case **1.1** on $\Delta_{\{u_0,u_1,v_t\}}$ we have $d_{v,v'} \leq 6 \delta^+_{\Delta_{\{u_0,u_1,u_2\}}} + 1$.

Appendix C: Theorem 5 and Corollary 6

Theorem 5 (see Fig. 12 for a visual illustration) Let $\mathcal{P}_1 \equiv u_0 \stackrel{s}{\longleftrightarrow} u_1$ and \mathcal{P}_2 be a shortest path and an arbitrary path, respectively, between two nodes u_0 and u_1 . Then, for every node v on \mathcal{P}_1 , there exists a node v' on \mathcal{P}_2 such that

$$\begin{aligned} d_{\nu,\nu'} &\leq \min\left\{ \left(6\,\delta_{\text{worst}}^+(G) + 2 \right) \left(\lfloor \log_2 \ell\left(\mathcal{P}_2\right) \rfloor - 1 \right), \, \left\lfloor \frac{d_{u_0,u_1}}{2} \right\rfloor \right\} \\ &= O\left(\delta_{\text{worst}}^+(G) \, \log \ell\left(\mathcal{P}_2\right) \right) \end{aligned}$$

Since $\ell(\mathcal{P}_2) \leq n$, the above bound also implies that

$$d_{v,v'} \le \left(6\,\delta_{\text{worst}}^+(G) + 2\right) \left(\lfloor \log_2 n \rfloor - 1\right) = \mathcal{O}\left(\delta_{\text{worst}}^+(G) \,\log n\right)$$

Corollary 6 Suppose that there exists a node v on the shortest path between u_0 and u_1 such that $\min_{v' \in \mathcal{P}_2} \{d_{v,v'}\} \ge \gamma$. Then, $\ell(\mathcal{P}_2) \ge 2^{\frac{\gamma}{6\delta_{worst}^+(G)+2} + 1} - 1 = \Omega(2^{\gamma/\delta_{worst}^+(G)}).$

Proof of Theorem 5. First, note that by selecting
$$v'$$
 to be
one of u_0 or u_1 appropriately we have $d_{v,v'} \leq \lfloor d_{u_0,u_1}/2 \rfloor$. Now,
assume that $\ell(\mathcal{P}_2) > 2$. Let u_2 be the node on the path \mathcal{P}_2
such that $\ell(u_0 \nleftrightarrow u_2) = \lceil \ell(\mathcal{P}_2)/2 \rceil$. and consider the shortest-
path triangle $\Delta_{\{u_0,u_1,u_2\}}$. By Theorem 3 there exists a node v'
either on a shortest path between u_0 and u_2 or on a shortest
path between u_1 and u_2 such that $d_{v,v'} \leq 6 \delta_{worst}^+(G) + 2$. We
move from v to v' and recursively solve the problem of finding
a shortest path from v' to a node on a part of the path \mathcal{P}_2 con-
taining at most $\lceil (\mathcal{P}_2)/2 \rceil$ edges. Let $D(y)$ denote the minimum
distance from v to a node in a path of length y between u_0 and
 u_1 . Thus, the worst-case recurrence for $D(y)$ is given by

$$D(y) \le D\left(\left\lceil \frac{y}{2} \right\rceil\right) + 6\,\delta_{\text{worst}}^+(G) + 2, \text{ if } y > 2$$
$$D(2) = 1$$

A solution to the above recurrence satisfies $D(\ell(\mathcal{P}_2)) \leq (\delta^+_{worst}(G) + 2)(\lceil \log_2 \ell(\mathcal{P}_2) \rceil - 1).$

Appendix D: Theorem 7 and Corollary 8

For easy of display of long mathematical equations, we will denote $\delta^+_{worst}(G)$ simply as δ^+ .

Theorem 7 Let \mathcal{P}_1 and \mathcal{P}_2 be a shortest path and another path, respectively, between two nodes. Define $\eta_{\mathcal{P}_1,\mathcal{P}_2}$ as

$$\begin{aligned} \eta \varphi_{1,\varphi_{2}} &= \left(6\,\delta^{+} + 2 \right) \log_{2} \left(\left(6\,\mu + 2 \right) \left(6\,\delta^{+} + 2 \right) \log_{2} \left[\left(6\,\delta^{+} + 2 \right) \left(3\,\mu + 1 \right) \mu \right] + \mu \right) \\ &= O\left(\delta^{+} \log\left(\mu \,\delta^{+} \right) \right), \quad \text{if } \mathcal{P}_{2} \text{ is } \mu\text{-approximate short} \end{aligned}$$

$$\begin{aligned} \eta_{\mathcal{P}_{1},\mathcal{P}_{2}} &= \left(6\,\delta^{+}+2\right)\log_{2}\left(8\left(6\,\delta^{+}+2\right)\log_{2}\left[\left(6\,\delta^{+}+2\right)\left(4+2\varepsilon\right)\right]+1+\frac{\varepsilon}{2}\right) \\ &= O\left(\delta^{+}\log\left(\varepsilon+\delta^{+}\log\varepsilon\right)\right), \text{ if } \mathcal{P}_{2} \text{ is }\varepsilon\text{-additive-approximate short} \end{aligned}$$

Then, the following statements are true.

(a) For every node v on \mathcal{P}_1 , there exists a node v' on \mathcal{P}_2 such that $d_{v,v'} \leq \lfloor \eta_{\mathcal{P}_1,\mathcal{P}_2} \rfloor$.

(b) For every node v' on \mathcal{P}_2 , there exists a node v on \mathcal{P}_1 such that $d_{v,v'} \leq \zeta_{\mathcal{P}_1,\mathcal{P}_2}$ where

$$\zeta_{\mathcal{P}_{1},\mathcal{P}_{2}} = \begin{cases} \min\left\{ \left\lfloor \left(\mu+1\right)\eta_{\mathcal{P}_{1},\mathcal{P}_{2}}+\frac{\mu}{2}\right\rfloor, \left\lfloor\frac{\mu d_{u_{0},u_{1}}}{2}\right\rfloor\right\} \\ = O\left(\mu\,\delta^{+}\,\log\left(\mu\,\delta^{+}\right)\right), & \text{if }\mathcal{P}_{2} \text{ is }\mu\text{-approximate short} \\ \min\left\{ \left\lfloor 2\,\eta_{\mathcal{P}_{1},\mathcal{P}_{2}}+\frac{1+\varepsilon}{2}\right\rfloor, \left\lfloor\frac{d_{u_{0},u_{1}}+\varepsilon}{2}\right\rfloor\right\} \\ = O\left(\varepsilon+\delta^{+}\log\left(\varepsilon+\delta^{+}\,\log\varepsilon\right)\right), \\ & \text{if }\mathcal{P}_{2} \text{ is }\varepsilon\text{-additive-approximate short} \end{cases}$$

Corollary 8 (Hausdorff distance between approximate short paths) Suppose that \mathcal{P}_1 and \mathcal{P}_2 are two paths between two nodes. Then, the Hausdorff distance $d_H(\mathcal{P}_1, \mathcal{P}_2)$ between these two paths can be bounded as follows:

$$d_{H}(\mathcal{P}_{1},\mathcal{P}_{2}) \stackrel{\text{def}}{=} \max\left\{ \max_{v_{1}\in\mathcal{P}_{1}} \min_{v_{2}\in\mathcal{P}_{2}} \left\{ d_{v_{1},v_{2}} \right\}, \max_{v_{2}\in\mathcal{P}_{2}} \min_{v_{1}\in\mathcal{P}_{1}} \left\{ d_{v_{1},v_{2}} \right\} \right\}$$
$$\leq \eta_{\mathcal{P}_{1}, u_{0}} \stackrel{s}{\nleftrightarrow} u_{1} + \zeta_{\mathcal{P}_{2}, u_{0}} \stackrel{s}{\nleftrightarrow} u_{1}$$

Corollary 9 Suppose that there exists a node v on the shortest path between u_0 and u_1 such that $\min_{v' \in \mathcal{P}_2} \{d_{v,v'}\} \ge \gamma$. Then, the following is true.

• If \mathcal{P}_2 is a μ -approximate short path then

$$\mu > \frac{2^{\frac{\gamma}{6\delta^+ + 1}}}{12\gamma - \left(24 + \mathrm{o}(1)\right)\left(6\delta^+ + 1\right)} - \frac{1}{3} \implies \mu = \Omega\left(\frac{2^{\gamma/\delta^+}}{\gamma}\right)$$

• If \mathcal{P}_2 is a ε -additive-approximate short path then

$$\varepsilon > \frac{2\frac{\gamma}{\delta\delta^{++1}}}{\left(48\,\delta^{+} + \frac{17}{2}\right)} - \log_2\left(48\,\delta^{+} + 8\right)$$
$$\Rightarrow \varepsilon = \Omega\left(\frac{2^{\gamma/\delta^{+}}}{\delta^{+}} - \log\delta^{+}\right)$$

In particular, assuming real world networks have small constant values of δ^+ , the asymptotic dependence of μ and ε on γ can be summarized as:

both μ and ε are $\Omega(2^{c\gamma})$ for some constant 0 < c < 1

Proof of Theorem 7. Let \mathcal{P}_1 and \mathcal{P}_2 be a shortest path and another path, respectively, between two nodes u_0 and u_1 . Note that any "sub-path" of a μ -approximate short path is also a μ -approximately short path, i.e., $u_i \leftrightarrow u_j$ is also a μ -approximate short path, and similarly any sub-path of a ε -additive-approximate short path is also a ε -additiveapproximate short path. μ -approximate shortest paths also restrict the "span" of a path-chord of the path, i.e., if (u_0, u_1, \ldots, u_k) is a μ -approximate short path and $\{u_i, u_j\} \in E$ then $|j - i| \le \mu$.

(a) Let v and v' be two nodes on \mathcal{P}_1 and \mathcal{P}_2 , respectively, such that $\alpha = d_{v,v'} = \max_{v'' \in \mathcal{P}_1} \min_{v''' \in \mathcal{P}_2} \{d_{v'',v'''}\}$. Let $v_\ell \in u_0 \stackrel{\mathcal{P}_1}{\longleftrightarrow} v$ and $v_r \in u_1 \stackrel{\mathcal{P}_1}{\longleftrightarrow} v$ be two nodes defined by

$$d_{v_{\ell},v} = \begin{array}{l} 2 \alpha + 1, & \text{if } d_{u_0,v} > 2 \alpha + 1 \\ d_{u_0,v}, & \text{otherwise} \end{array}$$
$$d_{v_{r},v} = \begin{array}{l} 2 \alpha + 1, & \text{if } d_{u_1,v} > 2 \alpha + 1 \\ d_{u_1,v}, & \text{otherwise} \end{array}$$

By definition of α , there exists two nodes $\widetilde{v_{\ell}}$ and $\widetilde{v_r}$ on the path \mathcal{P}_2 such that $d_{v_\ell,\widetilde{v_\ell}}, d_{v_r,\widetilde{v_r}} \leq \alpha$. Consider the $\mathcal{P}_3 = \widetilde{v_\ell} \overset{\mathcal{P}_2}{\longleftrightarrow} \widetilde{v_r}$ that is the part of path \mathcal{P}_2 from $\widetilde{v_\ell}$ to $\widetilde{v_r}$. Note that

$$d_{\widetilde{v}_{\ell},\widetilde{v}_{r}} \leq d_{\widetilde{v}_{\ell},v_{\ell}} + d_{v_{\ell},v_{r}} + d_{v_{r},\widetilde{v}_{r}} \leq 6\alpha + 2$$

Thus, we arrive at the following inequalities

$$\ell(\mathcal{P}_3) \leq \frac{(6\alpha+2)\mu, \quad \text{if } \mathcal{P}_2 \text{ is } \mu\text{-approximate short}}{6\alpha+2+\varepsilon, \quad \text{if } \mathcal{P}_2 \text{ is } \varepsilon\text{-additive-approximate short}}$$

Now consider the path $\mathcal{P}_4 = v_\ell \stackrel{s}{\leftrightarrow} \widetilde{v_\ell} \stackrel{\varphi_2}{\leftrightarrow} \widetilde{v_r} \stackrel{s}{\leftrightarrow} v_r$ obtained by taking a shortest path from v_ℓ to $\widetilde{v_\ell}$ followed by the path \mathcal{P}_3 followed by a shortest path from v_r to $\widetilde{v_r}$. Note that

$$\ell(\mathcal{P}_4) \leq \begin{cases} (6\alpha + 2)\mu + 2\alpha, & \text{if } \mathcal{P}_2 \text{ is } \mu\text{-approximate short} \\ 6\alpha + 2 + \varepsilon + 2\alpha = 8\alpha + 2 + \varepsilon, \\ & \text{if } \mathcal{P}_2 \text{ is } \varepsilon\text{-additive-approximate short} \end{cases}$$

We claim that $\min_{\widetilde{v} \in \mathcal{P}_4} \{ d_{v,\widetilde{v}} \} = \alpha$. Indeed, if $\widetilde{v} \in \mathcal{P}_3$ then, by definition of α , $\min_{\widetilde{v}} \{ d_{v,\widetilde{v}} \} = \alpha$. Otherwise, if $\widetilde{v} \in v_\ell \stackrel{s}{\longleftrightarrow} \widetilde{v_\ell}$, then by triangle inequality $d_{v_\ell,v} \leq d_{v,\widetilde{v}} + d_{\widetilde{v},v_\ell} \Rightarrow d_{v,\widetilde{v}} \geq 2\alpha + 1 - d_{\widetilde{v},v_\ell} > \alpha$. Similarly, if $\widetilde{v} \in \widetilde{v_r} \stackrel{s}{\longleftrightarrow} v_r$, then by triangle inequality $d_{v_r,v} \leq d_{v,\widetilde{v}} + d_{\widetilde{v},v_r} \Rightarrow d_{v,\widetilde{v}} \geq 2\alpha + 1 - d_{\widetilde{v},v_r} > \alpha$. Since $v_\ell \stackrel{\varphi_1}{\longleftrightarrow} v_r$ is a shortest path between v_ℓ and v_r and v is a node on this path, by Theorem 5, $\alpha \leq (6\delta^+ + 2)$ ($\lfloor \log_2 \ell(\mathcal{P}_4) \rfloor - 1$). Thus, we have the following inequalities:

• If \mathcal{P}_2 is a μ -approximate short path then

$$\ell(\mathcal{P}_{4}) \leq (6\alpha + 2)\mu + 2\alpha$$

$$= (6\mu + 2)\alpha + 2\mu$$

$$\leq (6\mu + 2)(6\delta^{+} + 2)(\log_{2}\ell(\mathcal{P}_{4}) - 1) + 2\mu$$

$$\leq (6\mu + 2)(6\delta^{+} + 2)(\log_{2}((6\mu + 2)\alpha + 2\mu) - 1) + 2\mu$$

$$\Rightarrow \alpha \leq (6\delta^{+} + 2)(\log_{2}((3\mu + 1)\alpha + \mu))$$
(D1)

• If \mathcal{P}_2 is a ε -additive-approximate short path then

$$\ell(\mathcal{P}_4) \leq 8\alpha + 2 + \varepsilon$$

$$\leq 8 (6\delta^+ + 2) (\log_2 \ell(\mathcal{P}_4) - 1) + 2 + \varepsilon$$

$$\leq 8 (6\delta^+ + 2) (\log_2 (8\alpha + 2 + \varepsilon) - 1) + 2 + \varepsilon$$

$$\Rightarrow 8\alpha + 2 + \varepsilon$$

$$\leq 8 (6\delta^+ + 2) (\log_2 (8\alpha + 2 + \varepsilon) - 1) + 2 + \varepsilon$$

$$\equiv \alpha \leq (6\delta^+ + 2) (\log_2 (4\alpha + 1 + \frac{\varepsilon}{2}))$$
(D2)

Both (D1) and (D2) are of the form $\alpha \le a \log_2(b \alpha + c) \equiv 2^{\alpha/a} \le b \alpha + c$ where

$$a = 6\delta^+ + 2 \ge 1$$
 for both (D1) and (D2)

$$b = \begin{cases} 3\mu + 1 \ge 4 & \text{for (D1)} \\ 4 & \text{for (D2)} \end{cases} \quad c = \begin{cases} \mu \ge 1 & \text{for (D1)} \\ 1 + \frac{\varepsilon}{2} \ge 1 & \text{for (D2)} \end{cases}$$

Thus, α is at most z_0 where z_0 is the largest positive integer value of z that satisfies the equation:

$$2^{z/a} \le b \, z + c$$

In the sequel, we will use the fact that $\log_2 (xy+1) \ge \log_2 (x+y)$ for $x, y \ge 1$. This holds since

$$x \ge 1 \& y \ge 1 \implies y(x-1) \ge x-1 \equiv xy+1 \ge x+y$$

We claim that $z_0 \le \eta = a \log_2 (2 a b \log_2 (a b c) + c)$. This is verified by showing that $2^{\eta/a} \ge b \eta + c$ as follows:

$$2^{\eta/a} = 2^{\log_2(2ab\log_2(abc)+c)} = 2ab\log_2(abc) + c$$

$$b\eta + c = ab(\log_2(2ab\log_2(abc) + c)) + c$$

$$2^{\frac{1}{a}} > b\eta + c$$

$$\equiv 2 a b \log_2 (a b c) + c \ge a b (\log_2 (2 a b \log_2 (a b c) + c)) +$$

$$\equiv 2 \log_2 (a b c) \ge \log_2 (2 a b \log_2 (a b c) + c)$$

$$\Leftarrow 2 \log_2 (a b c) \ge \log_2 (2 a b c \log_2 (a b c) + 1)$$

since $2 a b \log_2 (a b c) \ge 1$ and $c \ge 1$

$$\equiv (a b c)^2 \ge 2 a b c \log_2 (a b c) + 1$$

$$\Leftarrow a b c \ge \log_2 (a b c) + 1$$

and the very last inequality holds since $a b c \ge 4$. Thus, we arrive at the at the following bounds:

• If \mathcal{P}_2 is a μ -approximate short path then

$$\eta = \left(6\,\delta^+ + 2\right)\log_2\left(\left(6\,\mu + 2\right)\left(6\,\delta^+ + 2\right)\log_2\left[\left(6\,\delta^+ + 2\right)\left(3\,\mu + 1\right)\mu\right] + \mu\right)$$

• If \mathcal{P}_2 is a ε -additive-approximate short path then

$$\eta = \left(6\,\delta^+ + 2\right)\log_2\left(8\left(6\,\delta^+ + 2\right)\log_2\left[\left(6\,\delta^+ + 2\right)\left(4 + 2\varepsilon\right)\right] + 1 + \frac{\varepsilon}{2}\right)$$

(b) Let the ordered sequence of nodes in the path $\mathcal{P}_3 = v_1 \stackrel{\mathcal{P}_2}{\longleftrightarrow} v_1'$ be a (length) maximal sequence of nodes such that:

$$d v' \in \mathcal{P}_3: \min_{v \in \mathcal{P}_1} \{ d_{v,v'} \} > Z_{\mathcal{P}_1, \mathcal{P}_2}$$

Consider the following set of nodes belonging to the two paths $u_0 \stackrel{\varphi_2}{\longleftrightarrow} v_1$ and $v'_1 \stackrel{\varphi_2}{\longleftrightarrow} u_1$:

$$S_{\ell} = \bigcup \left\{ v' \in u_0 \stackrel{\varphi_2}{\longleftrightarrow} v_1 \mid \exists v \in \mathcal{P}_1 \colon d_{v,v'} = \min_{v'' \in \mathcal{P}_2} \left\{ d_{v,v''} \right\} \right\}$$
$$S_r = \bigcup \left\{ v' \in v'_1 \stackrel{\varphi_2}{\longleftrightarrow} u_1 \mid \exists v \in \mathcal{P}_1 \colon d_{v,v'} = \min_{v'' \in \mathcal{P}_2} \left\{ d_{v,v''} \right\} \right\}$$

Since $u_0 \in S_\ell$ and $u_1 \in S_r$, it follows that $S_\ell \neq \emptyset$ and $S_r \neq \emptyset$. Note that

$$\bigcup \left\{ v \in u_0 \stackrel{\mathcal{P}_1}{\longleftrightarrow} u_1 \, \big| \, \exists \, v' \in \mathcal{S}_\ell \cup \mathcal{S}_r \colon d_{v,v'} = \min_{v'' \in \mathcal{P}_2} \left\{ d_{v,v''} \right\} \right\} = \bigcup_{\substack{v \in u_0 \stackrel{\mathcal{P}_1}{\longleftrightarrow} u_1}} \left\{ v \right\}$$

Thus, there exists two adjacent nodes v_4 and v'_4 on \mathcal{P}_1 such that both d_{v_4,v_3} and $d_{v'_4,v'_3}$ is at most $Z_{\mathcal{P}_1,\mathcal{P}_2}$. Using triangle inequality it follows that

$$d_{v_3,v_3'} \le d_{v_3,v_4} + d_{v_4,v_4'} + d_{v_4',v_3'} = 2 Z_{\mathcal{P}_1,\mathcal{P}_2} + 1$$

giving the following bounds

С

$$\ell\left(v_{3} \stackrel{\varphi_{2}}{\longleftrightarrow} v_{3}'\right) \leq \begin{cases} \mu \, d_{v_{3},v_{3}'} \leq 2 \mu \, Z \varphi_{1}, \varphi_{2} + \mu, \\ \text{if } \, \varphi_{2} \text{ is } \mu \text{-approximate short} \\ d_{v_{3},v_{3}'} + \varepsilon \leq 2 \, Z \varphi_{1}, \varphi_{2} + 1 + \varepsilon, \\ \text{if } \, \varphi_{2} \text{ is } \varepsilon \text{-additive-approximate short} \end{cases}$$

For any node v' on \mathcal{P}_3 , we can always use the following path to reach a node on \mathcal{P}_1 :

- if $d_{v',v_3} \leq d_{v',v'_3}$ then we take the path $v' \Leftrightarrow v_3 \Leftrightarrow v_4$ of length at most $\left\lfloor \frac{\ell \left(v_3 \leftrightarrow v'_3\right)}{2} \right\rfloor + Z_{\mathcal{P}_1,\mathcal{P}_2}$ to reach the node $v = v_4$ on \mathcal{P}_1 ;
- otherwise we take the path $v' \stackrel{\mathcal{P}_2}{\longleftrightarrow} v'_3 \stackrel{s}{\longleftrightarrow} v'_4$ of length at $most \left\lfloor \frac{\ell \left(v_3 \stackrel{\mathcal{P}_2}{\longleftrightarrow} v'_3 \right)}{2} \right\rfloor + Z_{\mathcal{P}_1, \mathcal{P}_2}$ to reach the node $v = v'_4$ on \mathcal{P}_1 .

This gives the following worst-case bounds for $d_{v,v'}$ *:*

 $d_{\nu,\nu'} \leq \begin{cases} \left\lfloor \left(\mu+1\right) Z_{\mathcal{P}_1,\mathcal{P}_2} + \frac{\mu}{2} \right\rfloor, \text{ if } \mathcal{P}_2 \text{ is } \mu\text{-approximate short} \\ \left\lfloor 2 Z_{\mathcal{P}_1,\mathcal{P}_2} + \frac{1+\varepsilon}{2} \right\rfloor, \text{ if } \mathcal{P}_2 \text{ is } \varepsilon\text{-additive-approximate short} \end{cases}$

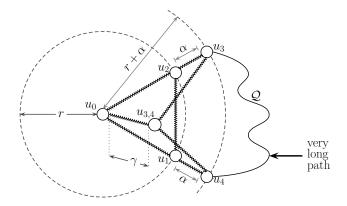


FIG. 13. Illustration of the claims in Theorem 10 and Corollary 11.

Appendix E: Theorem 10 and Corollary 11

Theorem 10 (see Fig. 13 for a visual illustration) Suppose that we are given the following:

- three integers $\kappa \ge 4$, $\alpha > 0$, $r > \left(\frac{\kappa}{2} 1\right) (6 \,\delta_{\text{worst}}^+(G) + 2)$,
- five nodes u_0, u_1, u_2, u_3, u_4 such that
 - $u_1, u_2 \in B_r(u_0)$ with $d_{u_1, u_2} \geq \frac{\kappa}{2} (6 \delta^+_{worst}(G) + 2),$
 - $d_{u_1,u_4} = d_{u_2,u_3} = \alpha$.

Then, the following statements are true for any shortest path \mathcal{P} between u_3 and u_4 :

(a) there exists a node v on \mathcal{P} such that

$$d_{u_{0,\nu}} \leq r - \left(\frac{3\kappa - 2}{12}\right) \left(6\,\delta_{\text{worst}}^+(G) + 2\right) = r - O\left(\kappa\,\delta_{\text{worst}}^+(G)\right)$$

(b) $\ell\left(\mathcal{P}\right) \geq \left(\frac{3\kappa - 2}{6}\right) \left(6\,\delta_{\text{worst}}^+(G) + 2\right) + 2\,\alpha = \Omega\left(\kappa\,\delta_{\text{worst}}^+(G) + \alpha\right).$

Corollary 11 (see Fig. 13 for a visual illustration) Consider any path Q between u_3 and u_4 that does not involve a node in $\bigcup_{r' \leq r} \mathcal{B}_{r'}(u_0)$. Then, the following statements hold:

(i): $\ell(Q) \geq 2^{\frac{\alpha}{6\delta_{\text{worst}}^+(G)+2} + \frac{\kappa}{4} + \frac{5}{6}} - 1 = 2^{\Omega\left(\frac{\alpha}{\delta_{\text{worst}}^+(G)} + \kappa\right)}$. In particular, if $\delta_{\text{worst}}^+(G)$ is a constant then $\ell(Q) = 2^{\Omega(\alpha + \kappa)}$ and thus $\ell(Q)$ increases at least exponentially with both α and κ .

(ii): if Q is a μ -approximate short path then

$$\mu \geq \frac{2^{\frac{\alpha}{6\delta_{\text{worst}}^{+}(G)+2} + \frac{\kappa}{4} - \frac{1}{6}}{12 \alpha + (3 \kappa - 26 - o(1)) (6 \delta_{\text{worst}}^{+}(G) + 2)} - \frac{1}{3} = \Omega \left(\frac{2^{\Theta \left(\frac{\alpha}{\delta_{\text{worst}}^{+}(G)} + \kappa \right)}}{\alpha + \kappa \delta_{\text{worst}}^{+}(G)} \right)$$

In particular, if $\delta^+_{\text{worst}}(G)$ is a constant then $\mu = \Omega\left(\frac{2^{\Theta(\alpha+\kappa)}}{\alpha+\kappa}\right)$ and thus μ increases at least exponentially with both α and κ .

(iii): if Q is a ε -additive-approximate short path then

$$\varepsilon > \frac{2^{\frac{\alpha}{6\delta_{\text{worst}}^+(G)+2} + \frac{\kappa}{4} - \frac{1}{6}}}{48\,\delta_{\text{worst}}^+(G) + \frac{17}{2}} - \log_2\left(48\,\delta_{\text{worst}}^+(G) + 16\right)$$

In particular, if $\delta^+_{\text{worst}}(G)$ is a constant then $\varepsilon = \Omega\left(2^{\Theta(\alpha+\kappa)}\right)$ and thus ε increases at least exponentially with both α and κ .

1. Proof of Theorem 10

Consider the shortest-path triangle $\Delta_{\{u_0,u_3,u_4\}}$ and let $u_{0,3}, u_{0,4}$ and $u_{3,4}$ be the Gromov product nodes of $\Delta_{\{u_0,u_3,u_4\}}$ on the sides (shortest paths) u_0 to u_3 , u_0 to u_4 and u_3 to u_4 , respectively. Thus, $d_{u_0,u_{0,3}} = d_{u_0,u_{0,4}}$, and $\beta = d_{u_3,u_{3,4}} = \left\lfloor \frac{d_{u_0,u_3}+d_{u_3,u_4}-d_{u_0,u_4}}{2} \right\rfloor = \left\lfloor \frac{d_{u_3,u_4}}{2} \right\rfloor$ since $d_{u_0,u_3} = d_{u_0,u_4} = r + \alpha$. We first claim that $d_{u_0,u_{0,3}} < r = d_{u_0,u_2}$. Suppose for the sake

We first claim that $d_{u_0,u_{0,3}} < r = d_{u_0,u_2}$. Suppose for the sake of contradiction that $d_{u_0,u_{0,3}} = d_{u_0,u_{0,4}} \ge r$. Then, by Theorem 3 we get $d_{u_1,u_2} \le 6 \,\delta^+_{\text{worst}}(G) + 2$ which contradicts the assumption that $d_{u_1,u_2} \ge \frac{\kappa}{2} \left(6 \,\delta^+_{\text{worst}}(G) + 2 \right)$ since $\kappa \ge 4$.

Thus, assume that $d_{u_0,u_{0,3}} = d_{u_0,u_{0,4}} = r - x$ for some integer x > 0. By Theorem 3, $d_{u_{0,3},u_{0,4}} \le 6\delta^+_{\text{worst}}(G) + 2$. Let $d_{u_{0,3},u_{0,4}} = 6\delta^+_{\text{worst}}(G) + 2 - y$ for some integer $0 < y \le 6\delta^+_{\text{worst}}(G) + 2$ and $d_{u_1,u_2} = \frac{\kappa}{2} (6\delta^+_{\text{worst}}(G) + 2) + z$ for some integer $z \ge 0$. Consider the 4-node condition for the four nodes $u_1, u_2, u_{0,3}, u_{0,4}$. The three relevant quantities for comparison are:

$$q_{\parallel} = d_{u_{1},u_{2}} + d_{u_{0,3},u_{0,4}} = \left(\frac{\kappa}{2} + 1\right) \left(6 \, \delta^{+}_{\text{worst}}(G) + 1\right) + z - y$$

$$q_{=} = d_{u_{0,3},u_{2}} + d_{u_{0,4},u_{1}} = \left(d_{u_{0},u_{2}} - d_{u_{0},u_{0,3}}\right) + \left(d_{u_{0},u_{1}} - d_{u_{0},u_{0,4}}\right) = 2x$$

$$q_{\parallel} = d_{u_{0,3},u_{1}} + d_{u_{0,4},u_{2}} \le \left(d_{u_{0,3},u_{0,4}} + d_{u_{0,4},u_{1}}\right) + \left(d_{u_{0,3},u_{0,4}} + d_{u_{0,3},u_{2}}\right)$$

$$= 12 \, \delta^{+}_{\text{worst}}(G) + 4 - 2y + 2x$$

We now show that $x > \left(\frac{3\kappa-2}{12}\right)(6\delta_{\text{worst}}^+(G)+2)$. We have the following cases.

• Assume that $q_{\parallel} \leq \min \{q_{\parallel}, q_{=}\}$. This implies

$$\begin{aligned} |q_{\parallel} - q_{=}| &\leq 2 \,\delta_{\text{worst}}^{+}(G) \\ &\equiv \left| \left(\frac{\kappa}{2} + 1 \right) \left(6 \,\delta_{\text{worst}}^{+}(G) + 2 \right) + z - y - 2x \right| &\leq 2 \,\delta_{\text{worst}}^{+}(G) \\ &\Rightarrow x \geq \frac{\left(\frac{\kappa}{2} + 1 \right) \left(6 \,\delta_{\text{worst}}^{+}(G) + 2 \right) + z - y - 2 \,\delta_{\text{worst}}^{+}(G) \\ &\geq \left(\frac{3\kappa - 2}{12} \right) \left(6 \,\delta_{\text{worst}}^{+}(G) + 2 \right) + \frac{1}{6} \end{aligned}$$

• Otherwise, assume that $q_{=} \leq \min \{q_{\parallel}, q_{\parallel}\}$. This implies

$$\begin{aligned} |q_{\parallel} - q_{\mathbb{N}}| &\leq 2 \, \delta_{\text{worst}}^{+}(G) \\ \Rightarrow q_{\mathbb{N}} &\geq q_{\parallel} - 2 \, \delta_{\text{worst}}^{+}(G) \\ \Rightarrow d_{u_{0,3},u_{1}} + d_{u_{0,4},u_{2}} &\geq \left(\frac{\kappa}{2} + 1\right) \left(6 \, \delta_{\text{worst}}^{+}(G) + 2\right) + z - y - 2 \, \delta_{\text{worst}}^{+}(G) \\ \Rightarrow (d_{u_{0,3},u_{0,4}} + d_{u_{0,4},u_{1}}) + (d_{u_{0,3},u_{0,4}} + d_{u_{0,3},u_{2}}) \geq d_{u_{0,3},u_{1}} + d_{u_{0,4},u_{2}} \\ &\geq \left(\frac{\kappa}{2} + 1\right) \left(6 \, \delta_{\text{worst}}^{+}(G) + 2\right) + z - y - 2 \, \delta_{\text{worst}}^{+}(G) \\ \Rightarrow 2x + 2 \left(6 \, \delta_{\text{worst}}^{+}(G) + 2 - y\right) \\ &\geq \left(\frac{\kappa}{2} + 1\right) \left(6 \, \delta_{\text{worst}}^{+}(G) + 2\right) + z - y - 2 \, \delta_{\text{worst}}^{+}(G) \\ \Rightarrow x \geq \left(\frac{3\kappa-2}{12}\right) \left(6 \, \delta_{\text{worst}}^{+}(G) + 2\right) + \frac{1}{6} \end{aligned}$$

• Otherwise, assume that $q_{\parallel} \leq \min \{q_{=}, q_{\parallel}\}$. This implies

$$\begin{aligned} |q_{=} - q_{\mathbb{N}}| &\leq 2\,\delta_{\text{worst}}^{+}(G) \\ &\equiv |2x - (d_{u_{0,3},u_{1}} + d_{u_{0,4},u_{2}})| \leq 2\,\delta_{\text{worst}}^{+}(G) \\ &\Rightarrow 2x \geq d_{u_{0,3},u_{1}} + d_{u_{0,4},u_{2}} - 2\,\delta_{\text{worst}}^{+}(G) \\ &\geq (d_{u_{1},u_{2}} - d_{u_{0,4},u_{1}}) + (d_{u_{1},u_{2}} - d_{u_{0,3},u_{1}}) - 2\,\delta_{\text{worst}}^{+}(G) \\ &\equiv 2x \geq \kappa \left(6\,\delta_{\text{worst}}^{+}(G) + 2\right) + 2z - 2x - 2\,\delta_{\text{worst}}^{+}(G) \\ &\Rightarrow x \geq \left(\frac{3\kappa-2}{12}\right) \left(6\,\delta_{\text{worst}}^{+}(G) + 2\right) + \frac{\delta_{\text{worst}}^{+}(G)}{2} + \frac{1}{6} \end{aligned}$$

Using Theorem 3, it now follows that

$$\begin{aligned} d_{u_0,u_{3,4}} &\leq d_{u_0,u_{0,3}} + d_{u_{0,3},u_{0,4}} \leq (r-x) + \left(6\,\delta^+_{\text{worst}}(G) + 2\right) \\ &< r - \left(\frac{3\kappa - 2}{12}\right) \left(6\,\delta^+_{\text{worst}}(G) + 2\right) \end{aligned}$$

This proves part (a) with $u_{3,4}$ being the node in question. To prove part (b), note that

$$|\mathcal{P}| = 2\beta \ge 2(r+\alpha) - 2d_{u_0, u_{3,4}} \ge 2\alpha + \left(\frac{3\kappa - 2}{6}\right) \left(6\,\delta_{\text{worst}}^+(G) + 2\right)$$

2. Proof of Corollary 11

Consider such a path Q and consider the node $u_{3,4}$ on the shortest path between u_3 and u_4 . Since every node of Q is at a distance strictly larger than $r + \alpha$ from u_0 , by Theorem 10 the following holds for every node $v \in Q$

$$d_{u_{3,4},v} \ge (r+\alpha) - d_{u_0,u_{3,4}} = (r+\alpha) - \left(r - \left(\frac{3\kappa - 2}{12}\right) (6\,\delta_{\text{worst}}^+(G) + 2)\right)$$
$$= \alpha + \left(\frac{3\kappa - 2}{12}\right) (6\,\delta_{\text{worst}}^+(G) + 2)$$

Thus, by Corollary 6 (with $\gamma = \alpha + \left(\frac{3\kappa-2}{12}\right) \left(6 \,\delta_{\text{worst}}^+(G) + 2\right)$), we get

$$\ell(Q) \ge 2^{\frac{\gamma}{6\delta_{\text{worst}}^+(G)+2}^{+1}} - 1 = 2^{\frac{\alpha}{6\delta_{\text{worst}}^+(G)+2} + \frac{\kappa}{4} + \frac{5}{6}} - 1$$

If Q is a μ -approximate short path, then by Corollary 9:

$$\begin{split} \mu &> \frac{2^{\frac{\gamma}{6\delta_{\text{worst}}^+(G)+2}}}{12\,\gamma - \left(24 + \text{o}(1)\right) \left(6\,\delta_{\text{worst}}^+(G) + 2\right)} - \frac{1}{3} \\ &= \frac{2^{\frac{\alpha}{6\delta_{\text{worst}}^+(G)+2} + \frac{\kappa}{4} - \frac{1}{6}}}{12\,\alpha + \left(3\,\kappa - 26 - \text{o}(1)\right) \left(6\,\delta_{\text{worst}}^+(G) + 2\right)} - \frac{1}{3} \end{split}$$

If Q is a ε -additive-approximate short path, then by Corollary 9:

$$\varepsilon > \frac{2^{\frac{\gamma}{6\delta_{\text{worst}}^+(G)+2}}}{48\,\delta_{\text{worst}}^+(G) + \frac{17}{2}} - \log_2\left(48\,\delta_{\text{worst}}^+(G) + 16\right)$$
$$= \frac{2^{\frac{\alpha}{6\delta_{\text{worst}}^+(G)+2} + \frac{\kappa}{4} - \frac{1}{6}}}{48\,\delta_{\text{worst}}^+(G) + \frac{17}{2}} - \log_2\left(48\,\delta_{\text{worst}}^+(G) + 16\right)$$
Appendix F: Lemma 12

Lemma 12 (equivalence of strong and weak domination; see Fig. 7 for a visual illustration) If $\lambda \ge (6\delta_{\text{worst}}^+(G) + 2)\log_2 n$ then

$$\mathfrak{M}_{u,\rho,\lambda} \stackrel{\text{def}}{=} \mathbb{E} \begin{bmatrix} \text{number of pairs of nodes} \\ v, y \text{ such that } v, y \text{ is weakly} \\ (\rho, \lambda) \text{-dominated by } u \end{bmatrix} \begin{bmatrix} v \text{ is selected uni-} \\ \text{formly randomly} \\ \text{from } \cup_{\rho < j \le \lambda} \mathcal{B}_j(u) \end{bmatrix}$$
$$= \mathbb{E} \begin{bmatrix} \text{number of pairs of nodes} \\ v, y \text{ such that } v, y \text{ is strongly} \\ (\rho, \lambda) \text{-dominated by } u \end{bmatrix} \begin{bmatrix} v \text{ is selected uni-} \\ \text{formly randomly} \\ \text{formly randomly} \\ \text{from } \cup_{\rho < j \le \lambda} \mathcal{B}_j(u) \end{bmatrix}$$

Proof. Suppose that v, y is weakly (ρ, λ) -dominated by u, i.e., there exists a shortest path $v \stackrel{\varphi}{\longleftrightarrow} y$ between $v, y \in \mathcal{B}_{\rho+\lambda}(u)$ such that for some node $v' \in v \stackrel{\varphi}{\longleftrightarrow} y$ we have $v' \in \mathcal{B}_{\rho}(u)$. Let $v \stackrel{Q}{\longleftrightarrow} y$ be any other path between v and y that does not contain a node from $\mathcal{B}_{\rho}(u)$. Then, by Corollary 11(i) (with $\kappa = 4$) we have

$$\ell(Q) \ge 2^{\frac{\lambda}{6\delta_{\text{worst}}^+(G)+2} + \frac{11}{6}} - 1 \ge 2^{\log_2 n + \frac{11}{6}} - 1 > n - 1$$

which contradicts the obvious bound $\ell(Q) < n$. Thus, no such path Q exists and v, y is strongly (ρ, λ) -dominated by u.

ACKNOWLEDGMENTS

B. DasGupta and N. Mobasheri were supported by NSF grants IIS-1160995. R. Albert was supported by NSF grants IIS-1161007 and PHY-1205840.

- [1] M. E. J. Newman, Networks: An Introduction (Oxford University Press, 2010).
- [2] R. Albert, A.-L. Barabási, Statistical mechanics of complex networks. Reviews in Modern Physics **74**, 47-97 (2002).

- [3] V. Colizza, A. Flammini, M. A. Serrano, A. Vespignani, Detecting rich-club ordering in complex networks. Nature Physics 2, 110-115 (2006).
- [4] V. Latora, M. Marchior, A measure of centrality based on network efficiency. New Journal of Physics 9, 188 (2007).
- [5] R. Albert, B. DasGupta, A. Gitter, G. Gürsoy, R. Hegde, P. Pal, G. S. Sivanathan, E. Sontag, A New Computationally Efficient Measure of Topological Redundancy of Biological and Social Networks. Physical Review E 84(3), 036117 (2011).
- [6] D. S. Bassett, N. F. Wymbs, M. A. Porter, P. J. Mucha, J. M. Carlson, S. T. Grafton, Dynamic reconfiguration of human brain networks during learning. Proc Natl Acad Sci USA 108(18), 7641-7646 (2011).
- [7] M. Gromov, Hyperbolic groups. Essays in group theory 8, 75-263 (1987).
- [8] E. A. Jonckheere, P. Lohsoonthorn, Geometry of network security. Proceedings of the American Control Conference 2, 976-981 (IEEE Press, 2004).
- [9] E. Jonckheere, P. Lohsoonthorn, F. Bonahon, Scaled Gromov hyperbolic graphs. Journal of Graph Theory **57(2)**, 157-180 (2007).
- [10] F. Ariaei, M. Lou, E. Jonckeere, B. Krishnamachari, M. Zuniga, Curvature of sensor network: clustering coefficient. EURASIP Journal on Wireless Communications and Networking, 213185 (2008).
- [11] D. Narayan, I. Saniee, Large-scale curvature of networks. Physical Review E 84, 066108 (2011).
- [12] F. Papadopoulos, D. Krioukov, M. Boguna, A. Vahdat, Greedy Forwarding in Dynamic Scale-Free Networks Embedded in Hyperbolic Metric Spaces. Proceedings of the IEEE Conference on Computer Communications, 1-9 (IEEE Press, 2010).
- [13] E. Jonckheerea, M. Loua, F. Bonahona, Y. Baryshnikova, Euclidean versus hyperbolic congestion in idealized versus experimental networks. Internet Mathematics 7(1), 1-27 (2011).
- [14] M. Bogun, F. Papadopoulos, D. Krioukov, Sustaining the Internet with hyperbolic mapping, Nature Communications 1(62) (2010).
- [15] F. de Montgolfier, M. Soto, L. Viennot, Treewidth and Hyperbolicity of the Internet. Proceedings of the 10th IEEE International Symposium on Networking Computing and Applications, 25-32 (IEEE Press, 2011).
- [16] N. Robertson, P. D. Seymour, Graph minors. i. excluding a forest. Journal of Combinatorial Theory Series B 35(1), 39-61 (1983).
- [17] H. L. Bodlaender, Dynamic programming on graphs with bounded treewidth, in Lecture Notes in Computer Science 317, T. Lepistö, A. Salomaa, Eds (Springer Berlin Heidelberg, 1988) pp. 105-118.
- [18] V. Chepoi, B. Estellon, Packing and covering δ-hyperbolic spaces by balls, in Lecture Notes in Computer Science 4627, M. Charikar, K. Jansen, O. Reingold, J. D. P. Rolim, Eds (Springer, 2007), pp. 59-73.
- [19] V. Chepoi, F. F. Dragan, B. Estellon, M. Habib, Y. Vaxès. Diameters, centers, and approximating trees of δ-hyperbolic geodesic spaces and graphs. Proceedings of the 24th Annual Symposium on Computational geometry, 59-68 (ACM Press, New York, 2008).
- [20] V. Chepoi, F. F. Dragan, B. Estellon, M. Habib, Y. Vaxès, Y. Xiang, Additive spanners and distance and routing labeling schemes for δ-hyperbolic graphs. Algorithmica 62(3-4), 713-732 (2012).
- [21] C. Gavoille, O. Ly, Distance labeling in hyperbolic graphs, in Lecture Notes in Computer Science 3827, X. Deng, D.-Z. Du, Eds (Springer Berlin Heidelberg, 2005) pp. 1071-1079.

- [22] I. Abraham, M. Balakrishnan, F. Kuhn, D. Malkhi, V. Ramasubramanian, K. Talwar, Reconstructing approximate tree metrics. Proceedings of the 26th annual ACM symposium on Principles of distributed computing, 43-52 (ACM Press, New York, 2007).
- [23] R. Krauthgamer, J. R. Lee, Algorithms on negatively curved spaces. Proceedings of the 47th Annual IEEE Symposium on Foundations of Computer Science, 119-132 (IEEE Press, 2006).
- [24] J. Roe, Index Theory, Coarse Geometry, and Topology of Manifolds. Conference Board of the Mathematical Sciences Regional Conference Series 90 (American Mathematical Society, 1996).
- [25] S. S. Shen-Orr, R. Milo, S. Mangan, U. Alon, Network motifs in the transcriptional regulation network of Escherichia coli. Nature Genetics 31, 64-68 (2002).
- [26] A. Ma'ayan, S. L. Jenkins, S. Neves, A. Hasseldine, E. Grace, B. Dubin-Thaler, N. J. Eungdamrong, G. Weng, P. T. Ram, J. Jeremy Rice, A. Kershenbaum, G. A. Stolovitzky, R. D. Blitzer, R. Iyengar, Formation of regulatory patterns during signal propagation in a mammalian cellular network. Science, 309 (5737), 1078-1083 (2005).
- [27] R. Zhang, M. V. Shah, J. Yang, S. B. Nyland, X. Liu, J. K. Yun, R. Albert, T. P. Loughran, Network model of survival signaling in large granular lymphocyte leukemia. Proc Natl Acad Sci USA 105 (42), 16308-16313 (2008).
- [28] R. Milo, S. Shen-Orr, S. Itzkovitz, N. Kashtan, D. U. Alon, Network motifs: simple building blocks of complex networks. Science 298, 824-827 (2002).
- [29] H. Jeong, B. Tombor, R. Albert, Z. N. Oltvai, A.-L. Barabasi, The large-scale organization of metabolic networks. Nature 407, 651-654 (2000).
- [30] G. von Dassow, E. Meir, E.M. Munro, G.M. Odell, The segment polarity network is a robust developmental module. Nature 406, 188-192 (2000).
- [31] S. Li, S. M. Assmann, R. Albert, Predicting essential components of signal transduction networks: a dynamic model of guard cell abscisic acid signaling. PLoS Biology 4(10), e312 (2006).
- [32] J. Thakar, M. Pilione, G. Kirimanjeswara, E. T. Harvill, R. Albert, Modeling Systems-Level Regulation of Host Immune Responses. PLoS Computational Biology 3(6), e109 (2007).
- [33] J. Saez-Rodriguez, L. Simeoni, J. A. Lindquist, R. Hemenway, U. Bommhardt, B. Arndt, U.-U. Haus, R. Weismantel, E. D. Gilles, S. Klamt, B. Schraven, A logical model provides insights into T cell receptor signaling. PLoS Computational Biology 3(8), e163 (2007).
- [34] A. Gitter, J. Klein-Seetharaman, A. Gupta, Z. Bar-Joseph, Discovering pathways by orienting edges in protein interaction networks. Nucleic Acids Research 39(4), e22 (2011).
- [35] D. Lusseau, K. Schneider, O. J. Boisseau, P. Haase, E. Slooten, S. M. Dawson, The bottlenose dolphin community of Doubtful Sound features a large proportion of long-lasting associations. Behavioral Ecology and Sociobiology 54(4), 396-405 (2003).
- [36] M. Girvan, M. E. J. Newman, Community structure in social and biological networks. Proc Natl Acad Sci USA 99(12), 7821-7826 (2002).
- [37] W. W. Zachary, An information flow model for conflict and fission in small groups. Journal of Anthropological Research 33, 452-473 (1977).
- [38] J. H. Michael, J. G. Massey, Modeling the communication network in a sawmill. Forest Products Journal 47, 25-30 (1997).
- [39] P. Gleiser, L. Danon, Community structure in Jazz. Advances in Complex Systems 6(4), 565-573 (2003).

- [40] C. P. Loomis, J. O. Morales, R. A. Clifford, O. E. Leonard, Turrialba: Social Systems and the Introduction of Change (*The Free Press, Glencoe, IL, 1953*), p. 45 and 78.
- [41] D. E. Knuth, The Stanford GraphBase: A Platform for Combinatorial Computing (Addison-Wesley, Reading, MA, 1993).
- [42] E. Jonckheere, P. Lohsoonthorn, F. Ariaei, Scaled Gromov Four-Point Condition for Network Graph Curvature Computation. Internet Mathematics 7(3), 137-177 (2011).
- [43] R. Kannan, P. Tetali, S. Vempala, Markov-chain algorithms for generating bipartite graphs and tournaments. *Random Structures and Algorithms* 14, 293-308 (1999).
- [44] B. Alberts, Molecular biology of the cell (New York: Garland Publishers, 1994).
- [45] T. I. Lee, N. J. Rinaldi, F. Robert, D. T. Odom, Z. Bar-Joseph, G. K. Gerber, N. M. Hannett, C. T. Harbison, C. M. Thompson, I. Simon, J. Zeitlinger, E. G. Jennings, H. L. Murray, D. B. Gordon, B. Ren, J. J. Wyrick, J.-B. Tagne, T. L. Volkert, E. Fraenkel, D. K. Gifford, R. A. Young, Transcriptional regulatory networks in Saccharomyces cerevisiae. Science 298(5594), 799-804 (2002).
- [46] M. R. Bridson, A. Haefliger, Metric Spaces of Non-Positive Curvature (Springer, 1999).
- [47] R. Albert, Scale-free networks in cell biology. Journal of Cell Science 118, 4947-4957 (2005).
- [48] R. S. Burt, Structural Holes: The Social Structure of Competition (Harvard University Press, 1995).
- [49] S. P. Borgatti, Structural Holes: Unpacking Burt's Redundancy Measures. Connections, 20(1), 35-38 (1997).
- [50] M. R. Garey, D. S. Johnson, Computers and Intractability A Guide to the Theory of NP-Completeness (W. H. Freeman & Co., 1979).
- [51] P. Gupta, R. Janardan, M. Smid, B. DasGupta, The rectangle enclosure and point-dominance problems revisited. International Journal of Computational Geometry & Applications 7(5), 437-455 (1997).

Supplemental Information

	name	brief description	# nodes	# edges	reference
		E. coli transcriptional regulatory network of			
1.	E. coli transcriptional	direct regulatory interactions between transcription	311	451	[25]
		factors and the genes or operons they regulate			
2	Mammalian signaling	Mammalian network of signaling pathways and	512	1047	[26]
4.	Manimanan signamig	cellular machines in the hippocampal CA1 neuron	512	1047	[20]
		E. coli transcriptional regulatory network of			
3.	E. coli transcriptional	direct regulatory interactions between transcription	418	544	#
		factors and the genes or operons they regulate			
4.	TICL signaling	Signaling network inside cytotoxic T cells in the context of	58	135	[27]
4.	T-LGL signaling	the disease T cell large granular lymphocyte leukemia	30	155	[27]
5.	S. cerevisiae	S. cerevisiae transcriptional regulatory network			
э.	transcriptional	showing interactions between transcription factor	690	1082	[28]
	uaisenpuoliai	proteins and genes			
6.	C. elegans metabolic	The network of biochemical reactions in C. elegans metabolism	453	2040	[29]
7.	Dresenhile	1-dimensional 6-cell version of the gene regulatory			
7.	Drosophila	network among products of the segment polarity	78	132	[20]
	segment polarity	gene family that plays an important role in the	/0	132	[30]
	(6 cells)	embryonic development of Drosophila melanogaster			
8.	ADA signaling	Guard cell signal transduction network for	55	88	[21]
0.	ABA signaling	abscisic acid (ABA) induced stomatal closure in plants	33	00	[31]
9.	Immune response	Network of interactions among immune cells and pathogens	18	40	[20]
	network	in the mammalian immune response against two bacterial species	18	42	[32]
10.	T cell receptor	Network for T cell activation mechanisms after engagement	94	138	[22]
	signaling	of the TCR, the CD ₄ /CD8 co-receptors and CD28.	94	138	[33]
11.	Originated yearst DDI	An oriented version of an unweighted PPI network constructed	786	2445	[34]
11.	Oriented yeast PPI	from S. cerevisiae interactions in the BioGRID database	/00	2445	[34]

TABLE XI. Details of 11 biological networks studied

Updated version of the network in [25]; see www.weizmann.ac.il/mcb/UriAlon/Papers/networkMotifs/coli1_1Inter_st.txt.

	name	brief description	type	# nodes	# edges	reference
1.	Dolphin social network	Social network of frequent associations between 62 dolphins in a community living off Doubtful Sound in New Zealand	undirected, unweighted	62	160	[35]
2.	American College Football	Network of American football games between Division IA colleges during the regular Fall 2000 season	undirected, unweighted	115	612	[36]
3.	Zachary Karate Club	Network of friendships between 34 members of a karate club at a US university in the 1970s	undirected, unweighted	34	78	[37]
4.	Books about US politics	Network of books about US politics published around the time of the 2004 presidential election and sold by the online bookseller amazon.com; edges between books represent frequent copurchasing of books by the same buyers.	undirected, unweighted	105	442	‡
5.	Sawmill communication network	A communication network within a small enterprise: a sawmill. All employees were asked to indicate the frequency with which they discussed work matters with each of their colleagues on a five-point scale ranging from less than once a week to several times a day. Two employees were linked in the network if they rated their contact as three or more.	undirected, unweighted	36	62	[38]
6.	Jazz Musician network	A social network of Jazz musicians	undirected, unweighted	198	2742	[39]
7.	Visiting ties in San Juan	Network for visiting relations between families living in farms in the neighborhood San Juan Sur, Costa Rica, 1948	undirected, unweighted	75	144	[40]
8.	World Soccer Data, Paris 1998	Members of the 22 soccer teams which participated in the World Championship in Paris in 1998 had contracts in 35 countries. Counts of which team exports how many players to which country are used to generate this network.	directed, weighted	35	118	t
9.	Les Miserables	Network of co-appearances of characters in Victor Hugo's novel "Les Miserables". Nodes represent characters as indicated by the labels and edges connect any pair of characters that appear in the same chapter of the book. The weights on the edges are the number of such coappearances.	undirected, weighted	77	251	[41]

‡ V. Krebs, unpublished manuscript, found on Krebs' website www.orgnet.com.

† Dagstuhl seminar: Link Analysis and Visualization, Dagstuhl 1-6, 2001. (see http://vlado.fmf.uni-lj.si/pub/networks/data/sport/football.htm)

Biological details of source, target and central nodes (u_{source} , u_{target} and $u_{central}$) used in Table VIII and Table IX

Node name	Node type	Details
fliAZY	<i>u</i> _{source}	Contains fliA gene (sigma factor), fliZ (possible cell-density responsive regulator of sigma) and fliY (periplasmic cystine-binding protein)
fecA	$u_{\rm source}$	Ferric citrate, outer membrane receptor
arcA	u_{target}	Aerobic respiration control, transcriptional dual regulator
aspA	u_{target}	Component of aspartate ammonia-lyase
crp	ucentral	Component of CRP transcriptional dual regulator (DNA-binding transcriptional dual regulator)
CaiF	ucentral	DNA-binding transcriptional activator
sodA	<i>u</i> _{central}	Component of superoxide dismutases that catalyzes the dismutation of superoxide into oxygen and hydrogen peroxide

NETWORK 1: E. COLI TRANSCRIPTIONAL

NETWORK 4: T-LGL SIGNALING NETWORK

Node name	Node type	Details
PDGF	<i>u</i> _{source}	Platelet-derived growth factor is one of the numerous growth factors, or proteins that regulates cell growth and division.
IL15	$u_{\rm source}$	Interleukin 15 is a cytokine.
Stimuli	$u_{\rm source}$	Antigen Stimulation
apoptosis	u_{target}	process of programmed cell death
IL2	u_{central}	Interleukin 2 is a cytokine signaling molecule in the immune system
Ceramide	<i>u</i> _{central}	A waxy lipid molecule within the cell membrane which can participate in variety of cellular signaling like proliferation and apoptosis
GZMB	<i>u</i> _{central}	A serine proteases that is released within cytotoxic T cells and natural killer cells to induce apoptosis within virus-infected cells, thus destroying them
NFKB	<i>u</i> _{central}	nuclear factor kappa-light-chain-enhancer of activated B cells, a protein complex that controls the transcription of DNA
MCL1	<i>u</i> _{central}	Induced myeloid leukemia cell differentiation protein Mcl-1