CYCLOPERMUTOHEDRON (TO NILOLAI DOLBILIN, WHO LOVES POLYTOPES)

GAIANE PANINA

ABSTRACT. It is known that the k-faces of the permutohedron Π_n can be labeled by (all possible) linearly ordered partitions of the set $[n] = \{1, ..., n\}$ into (n - k) non-empty parts. The incidence relation corresponds to the refinement: a face F contains a face F' whenever the label of F' refines the label of F.

In the paper we consider the cell complex CP_{n+1} defined in analogous way, replacing linear ordering by cyclic ordering. Namely, k-cells of the complex CP_{n+1} are labeled by (all possible) cyclically ordered partitions of the set $[n+1] = \{1, ..., n, n+1\}$ into (n+1-k) non-empty parts, where (n+1-k) > 2. The incidence relation in CP_{n+1} again corresponds to the refinement: a cell F contains a cell F' whenever the label of F' refines the label of F.

The complex CP_{n+1} cannot be represented by a convex polytope, since it is not a combinatorial sphere (not even a combinatorial manifold). However, it can be represented by some *virtual polytope* (that is, Minkowski difference of two convex polytopes) which we call "cyclopermutohedron" $C\mathcal{P}_{n+1}$. It is defined explicitly, as a weighted Minkowski sum of line segments. Informally, the cyclopermutohedron can be viewed as "permutohedron with diagonals". One of the motivations is that the cyclopermutohedron is a "universal" polytope for moduli spaces of polygonal linkages.

1. Preliminaries

Among all famous polytopes with combinatorial backgrounds, the *standard* permutohedron Π_n is the oldest and probably the most important one. It is defined (see [11]) as the convex hull of all points in \mathbb{R}^n that are obtained by permuting the coordinates of the point (1, 2, ..., n). It has the following properties:

- (1) Π_n is an (n-1)-dimensional polytope.
- (2) The k-faces of Π_n are labeled by ordered partitions of the set $[n] = \{1, 2, ..., n\}$ into (n k) non-empty parts.
- (3) In particular, the vertices are labeled by the elements of the symmetry group S_n . For each vertex, the label is the inverse permutation of the

Key words and phrases. Permutohedron, graph-associahedron, polygonal linkage, zonotope, virtual polytope. UDK 514.172.45.

coordinates of the vertex. Two vertices are joined by an edge whenever their labels differ by a permutation of two neighbor entries.

(4) A face F of Π_n is contained in a face F' iff the label of F is a refinement of the label of F'.

Here and in the sequel, we mean the order-preserving refinement. For instance, $(\{1,3\}, \{5,6\}, \{4\}, \{2\})$ refines $(\{1,3\}, \{5,6\}, \{2,4\})$, but does not refine $(\{1,3\}, \{2,4\}, \{5,6\})$.

- (5) Each face of Π_n equals the Cartesian product of standard permutohedra of smaller dimensions.
- (6) The permutohedron is a *zonotope*, that is, Minkowski sum of line segments.
- (7) The permutohedra Π_1 , Π_2 , and Π_3 are a one-point polytope, a segment, and a regular hexagon respectively. The permutohedron Π_4 is depicted in Figure 1.

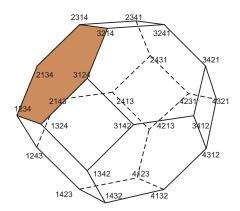


FIGURE 1. Permutahedron Π_4 with labels on the vertices. The shadowed face is labeled by $(\{1, 2, 3\}\{4\})$.

Historically, the permutohedron was followed by associahedron, cyclohedron (see [11]), permutoassociahedron (see [4]), and more advanced polytopes appearing first as combinatorially described cell complexes: secondary polytope [2], generalized associahedra [1]. The complexes luckily appeared to be combinatorial spheres, and moreover, representable by convex polytopes. A wider framework includes graph-associahedra, nestohedra [10], and other recently constructed polytopes.

In the paper, we proceed in the same manner: we first describe a cell complex CP_{n+1} , and then show that it can be represented by a *virtual polytope*, i.e., by Minkowski difference of two convex polytopes. We guess that virtual polytopes (as the tightest algebraic generalization of convex polytopes, originally introduced in [5]) provide us a reasonable framework for this particular complex.

CYCLOPERMUTOHEDRON (TO NILOLAI DOLBILIN, WHO LOVES POLYTOPES) 3

The combinatorics of the complex CP_{n+1} almost literally repeats the combinatorics of permutohedron with one essential difference: linear ordering is replaced by cyclic ordering. Thus defined, complex CP_{n+1} cannot be represented by a convex polytope, since it is not a combinatorial sphere (not even a combinatorial manifold). However, it can be represented by a virtual polytope which we call *cyclopermutohedron* CP_{n+1} . It is defined explicitly, as a weighted Minkowski sum of line segments. The word "weighted" means that some of the summands are negatively weighted, that is, we take not only Minkowski sum, but also *Minkowski difference*.

In an oversimplified way, the cyclopermutohedron \mathcal{CP}_{n+1} can be visualized as the permutohedron Π_n "with diagonals". This means that all the proper faces of Π_n are also faces of \mathcal{CP}_{n+1} . However, \mathcal{CP}_{n+1} has some extra faces in comparison with Π_n . The latter look like "diagonal" faces, see Figure 5.

The idea to replace linear ordering by cyclic ordering in the framework of "famous polytopes" is not new: replacing linear ordering in the combinatorics of associahedron yields the cyclohedron.

Although the cyclopermutohedron seems to be interesting for its own sake, we were initially motivated by yet another application: the cyclopermutohedron is a "universal" polytope for moduli spaces of polygonal linkages. That is, for any length assignment of a planar flexible polygon with (n + 1) edges, its moduli space admits a natural cell structure which embeds in the (cell structure of) the cyclopermutohedron \mathcal{CP}_{n+1} .

The paper is organized as follows. Section 2 describes a regular cell complex which we wish to realize as the face lattice of the cyclopermutohedron. Section 3 contains the construction, the main statements (Proposition 2 and Theorem 1), and low dimensional examples of the cyclopermutohedra. The main theorem (Theorem 1) establishes combinatorial equivalence of the cyclopermutohedron and the cell complex. Next, Section 4 explains the relationship with the moduli space of a planar polygonal linkage. The proofs of Theorem 1 and Proposition 2 are in Section 5. To make the paper self-contained, we put all necessary information on virtual polytopes in Section 6.

2. Cyclopermutohedron: the desired combinatorics

By a regular cell complex we mean a finite cell complex which can be constructed inductively by defining its skeleta. The 0-skeleton is a finite set of points endowed with discrete topology. Once the (k - 1)-skeleton is constructed, we attach a collection of closed k-dimensional balls C_i , called *closed cells*. For each of C_i , the attaching map is a homeomorphism between ∂C_i and a sphere homeomorphic subcomplex of the (k - 1)-skeleton.

By construction, the boundary of each closed cell has the induced structure of a regular cell complex.

To define a regular cell complex, it suffices to list all the closed cells of the complex together with the incidence relations. Following this rule, for a fixed number n > 2, we define the regular cell complex CP_{n+1} as follows.

- For k = 0, ..., n 2, the k-dimensional cells (k-cells, for short) of the complex CP_{n+1} are labeled by (all possible) cyclically ordered partitions of the set $[n + 1] = \{1, ..., n + 1\}$ into (n k + 1) non-empty parts.
- A (closed) cell F contains a cell F' whenever the label of F' refines the label of F. Here we mean orientation preserving refinement.

In particular, this means that the vertices of the complex CP_{n+1} are labeled by cyclic orderings on the set [n + 1]. Two vertices are joined by an edge whenever their labels differ on a permutation of two neighbor entries.

Let us first give an example, next agree how we depict the labels, and then prove the correctness of the above construction.

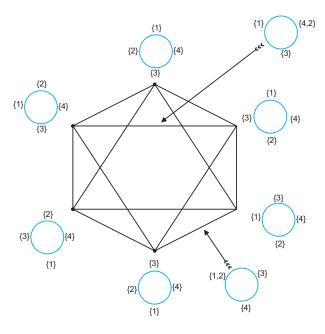


FIGURE 2. The complex CP_4 .

Example 1. For n = 3, the complex $CP_{n+1} = CP_4$ consists of six vertices and twelve edges. In the figure 2, all the vertices and two of the edges are labeled.

A convention about presenting the labels. Let us agree that instead of saying "the cell of the complex labeled by λ " we say for short "the cell λ ".

We shall write a cyclically ordered partition λ in the following ways:

- (1) Sometimes we depict λ as a counterclockwise oriented circle with subsets placed on the circle, as in Figure 2.
- (2) Alternatively, we cut λ at any place and get a string of sets $(I_1, I_2, ..., I_k)$. We keep in mind that

$$(I_1, I_2, ..., I_k) = cycl(I_1, I_2, ..., I_k) = (I_k, I_1, I_2, ..., I_{k-1}) =$$

= $cycl^2(I_1, I_2, ..., I_k) = (I_{k-1}, I_k, I_1, I_2, ..., I_{k-3}, I_{k-2})$, etc.

(3) For the vertices of CP_{n+1} , we use one more type of reduction. Given a label λ of a vertex (that is, a cyclic ordering on [n+1]), we write its label as the linear ordering on [n], which is obtained from λ by cutting through the entry (n + 1) and removing the entry (n + 1) from the string. The obtained label we denote by $\overline{\lambda}$.

For instance, the label

$$\lambda = (\{3\}, \{4\}, \{1\}, \{5\}, \{6\}, \{2\})$$

yields

$$\overline{\lambda} = (2, 3, 4, 1, 5).$$

Conversely, given a linear ordering $\overline{\lambda}$ on the set [n], we cook a cyclically ordered partitions of the set [n + 1] into (n + 1) singletons by adding at the end the set $\{n + 1\}$ and closing the string in a cycle.

For instance, $(3, 2, 1) \in S_3$ yields $(\{3\}, \{2\}, \{1\})$, and then the cyclically ordered partition

$$\begin{array}{c} \{3\} \\ \{2\} \\ \{1\} \end{array} \\
\left. \{4\}. \\
\end{array}$$

Proposition 1. For each $n \geq 3$, the complex CP_{n+1} is defined correctly and uniquely.

Proof. We construct the complex inductively. The 0-skeleton is obviously well-defined. Assume that we have already the k-skeleton and that we wish to attach a (k + 1)-cell C labeled by some cyclically ordered partition

$$(I_1, I_2, \dots, I_{n-k}) = (I_2, I_3, \dots, I_{n-k}, I_1) = (I_3, I_4, \dots, I_1, I_2) = \dots$$

All the cells of the k-skeleton that should be incident to C form a subcomplex of the k-skeleton which is combinatorially isomorphic to the boundary complex of the Cartesian product of permutohedra

$$\partial(\Pi_{n_1} \times \ldots \times \Pi_{n_{n-k}}),$$

where $n_i = |I_i|$. Obviously, it is a k-dimensional sphere, and there is a unique way to attach the boundary ∂C to the sphere.

Corollary 1. Each closed cell of the complex CP_{n+1} is combinatorially equivalent to a Cartesian product of permutohedra.

Lemma 1. Let $\lambda = (I_1, I_2, ..., I_k)$ be the label of some cell of the complex CP_{n+1} . We assume that the entry (n+1) belongs to the set I_k .

The (labels of the) vertices of the cell λ can be retrieved via the following algorithm:

- (1) Take the string $\lambda = (I_1, I_2, ..., I_k)$ and remove the entry n + 1 from I_k .
- (2) Take all possible orderings inside each of the sets I_j , j = 1, 2, ..., k, and list all the resulting strings. We get some set $V(\lambda)$.
- (3) Apply cyclic permutations $cycl^0, cycl^1, cycl^2, ..., cycl^{|I_k|-1}$ to all the elements of $V(\lambda)$. We get

$$V_0(\lambda) = V(\lambda), \ V_1(\lambda) := cycl^1 V(\lambda), \dots, V_{|I_k|-1}(\lambda) := cycl^{|I_k|-1}V(\lambda).$$

(4) The vertex set of the cell λ is the union of the sets:

$$Vert(\lambda) = V_0 \bigcup V_1 \bigcup V_2 \bigcup \dots \bigcup V_{|I_k|-1}. \quad \Box$$

Example 2. For $\lambda = (\{1, 2\}, \{3\}, \{4, 5, 6\})$, we have

$$Vert(\lambda) = \{(1,2,3,4,5), (1,2,3,5,4), (2,1,3,5,4), (2,1,3,4,5), (5,1,2,3,4), (4,1,2,3,5), (4,2,1,3,5), (5,2,1,3,4), (4,5,1,2,3), (5,4,1,2,3), (5,4,2,1,3), (4,5,2,1,3,)\}.$$

To give a reader more intuition, we complete the section by yet another example.

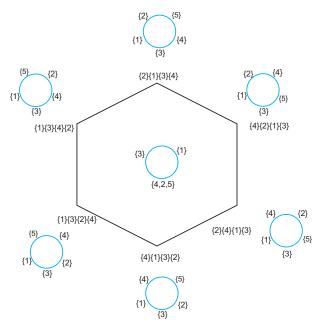


FIGURE 3. The 2-face of the complex CP_5 labeled by $(\{1\}\{3\}\{4,2,5\})$

Example 3. For n = 4, Figure 3 presents a hexagonal 2-face of the complex CP_5 and all the vertices of the face.

3. Cyclopermutohedron: realization as a virtual polytope

Assuming that $\{e_i\}$ are standard basic vectors in \mathbb{R}^n , define the points

$$R_i = \sum_{j=1}^n (e_j - e_i) = (-1, \dots, -1, n-1, -1, -1, -1, -1,) \in \mathbb{R}^n,$$

and the following two families of line segments:

$$q_{ij} = [e_i, e_j], \quad i < j$$

and

$$r_i = [0, R_i].$$

We also need the point $S = (1, 1, ..., 1) \in \mathbb{R}^n$.

Definition 1. The *cyclopermutohedron* is a virtual polytope defined as the weighted Minkowski sum of line segments:

$$\mathcal{CP}_{n+1} := \sum_{i < j} q_{ij} + S - \sum_{i=1}^{n} r_i.$$

Clearly, \mathcal{CP}_{n+1} lies in the hyperplane

$$x_1 + \dots + x_n = \frac{n(n+1)}{2},$$

so its actual dimension is (n-1).

Remark 1. The Minkowski sum

$$\sum_{i < j} q_{ij} + S$$

is known to be equal to the standard permutohedron Π_n (see [11]). Therefore we can write

$$\mathcal{CP}_{n+1} = \Pi_n - \sum_{i=1}^n r_i.$$

Remark 2. The symmetric group S_n acts on the \mathbb{R}^n by permuting the coordinates. The action preserves the sets $\{q_{i,j}\}$ and $\{r_i\}$, so both permutohedron and cyclopermutohedron are invariant under the action. We shall refer to this property as the symmetry property of the polytopes.

A curios and crucial feature of the cyclopermutohedron is the following:

Proposition 2. The set of vertices of \mathcal{CP}_{n+1} equals the set of vertices of the standard permutohedron Π_n :

$$Vert(\mathcal{CP}_{n+1}) = Vert(\Pi_n).$$

The proposition allows us to label the vertices of the cyclopermutohedron by the labels borrowed from the permutohedron.

More detailed, each vertex v of \mathcal{CP}_{n+1} is a vertex of Π_n , and therefore, its coordinates is some permutation on [n]. We label the vertex v by the inverse permutation. For instance, the vertex with coordinates (4, 1, 5, 3, 2) is labeled by $\lambda = (2, 5, 4, 1, 3)$.

Next, remind that each label yields automatically a cyclic ordering on the set [n+1] by adding to λ the entry (n+1) at the end and closing the label in the circle.

Therefore we have:

Corollary 2. The vertices of CP_{n+1} are canonically labeled by (all possible) cyclic orderings on the set [n + 1].

Definition 2. We define a bijection

 $\varphi: Vert(CP_{n+1}) \to Vert(\mathcal{CP}_{n+1})$

between the vertex sets of the cell complex CP_n and the cyclopermutohedron. Given a vertex $v \in Vert(CP_{n+1})$ labeled by λ , the bijection φ maps it to the vertex of the \mathcal{CP}_n labeled by $\overline{\lambda}$. By construction, it coincides with the vertex of Π_n labeled by $\overline{\lambda}$.

Theorem 1. The bijection φ extends to a combinatorial isomorphism between the complex CP_{n+1} and the cyclopermutohedron \mathcal{CP}_{n+1} .

More precisely, the following holds:

- (1) A subset $V \subset Vert(CP_{n+1})$ is the vertex set of some cell of the complex CP_{n+1} if and only if $\varphi(V)$ is the vertex set of some face of \mathcal{CP}_{n+1} .
- (2) The k-faces of CP_{n+1} can be labeled by (all possible) cyclically ordered partitions of the set [n+1] into (n-k+1) non-empty parts.
- (3) With this labeling, a face F' is a face of a face F if and only if the label of F' refines the label of F.

Example 4. CP_4 is a two-dimensional virtual polytope, however, the definition puts in in \mathbb{R}^3 . Figure 4, left depicts the virtual polytope

$$\sum_{1 \ge i > j \ge 3} q_{ij} - \sum_{i=1}^{3} r_i.$$

After the parallel translation by S = (1, 1, 1), we get the cyclopermutohedron \mathcal{CP}_4 (right). (A more detailed explanation of how to compute Minkowski

difference in the plane one finds in Section 6). In the figure, we indicate the coordinates of the vertices. After replacing coordinates by labels, we arrive exactly at the complex CP_4 (compare with Figure 2).

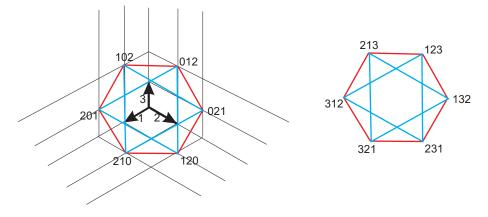


FIGURE 4. Basis vectors in \mathbb{R}^3 , the polytope $\sum_{i < j} q_{ij} - \sum_{i=1}^3 r_i$ (left), and the cyclopermutohedron \mathcal{CP}_4 with coordinates of the vertices (right).

Example 5. The cyclopermutogedron CP_5 is a 3-dimensional virtual polytope. Here is the complete list of its faces (see also Figure 5).

- (1) By Proposition 2, the vertices of \mathcal{CP}_5 are the vertices of the standard permutohedron Π_4 .
- (2) The edges are of two types: those coinciding with the edges of the standard permutohedron Π_4 , and diagonal edges equal to the parallel translates of the segments r_i . The labels of the endpoints of a diagonal edge differ by a cyclic permutation *cycl*.

For instance, the vertices (2, 1, 4, 3) and (1, 4, 3, 2) share a diagonal edge which is a parallel translate of $r_2 = [0, (-1, 3, -1, -1)]$.

- (3) The 2-faces fall into four categories (see Figure 5):
 - (a) Virtual hexagons of type $(q_{ij} r_i r_j)$. These are combinatorial permutohedra Π_3 .
 - (b) Convex quadrilaterals, faces of the standard permutohedron Π_4 .
 - (c) Quadrilaterals of type $q_{ij} \times (-r_k)$, and
 - (d) Convex hexagons, faces of the standard permutohedron Π_4 .

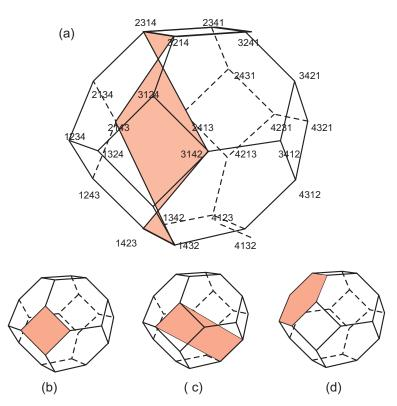


FIGURE 5. There are four types of 2-faces of the cyclopermutohedron \mathcal{CP}_5 . We depict here representatives of all the types. Their labels are: (a) ($\{1\}\{4\}\{2,3,5\}$), (b) ($\{1,3\}\{4,2\}\{5\}$), (c) ($\{1,3\}\{2\}\{4,5\}$), (d) ($\{1,2,3\}\{4\}\{5\}$).

4. Cyclopermutohedron is the universal polytope for the moduli spaces of planar polygonal linkages

A polygonal n-linkage is a sequence of positive numbers $L = (l_1, \ldots, l_n)$. It should be interpreted as a collection of rigid bars of lengths l_i joined consecutively in a chain by revolving joints.

We assume that L satisfies the triangle inequality.

A configuration of L in the Euclidean plane \mathbb{R}^2 is a sequence of points $R = (p_1, \ldots, p_n), p_i \in \mathbb{R}^2$ with $l_i = |p_i, p_{i+1}|$, and $l_n = |p_n, p_1|$.

The set M(L) of all configurations modulo orientation preserving isometries of \mathbb{R}^2 is the moduli space, or the configuration space of the linkage L.

We assume that no configuration of L fits a straight line. This assumption implies that the moduli space M(L) is a closed (n-3)-dimensional manifold.

Definition 3. A partition of the set $\{l_1, \ldots, l_n\}$ is called *admissible* if the total length of any part does not exceed the total length of the rest.

In the terminology of paper [3], all parts of an admissible partition are *short* sequences.

Instead of partitions of $\{l_1, \ldots, l_n\}$ we shall speak of partitions of the set [n], keeping in mind the lengths l_i .

It is proven (see [9]) that the moduli space M(L) admits a structure of a regular cell complex (denoted by $CWM^*(L)$) whose description reads as follows.

- (1) The k-cell of the complex are labeled by (all possible) admissible cyclically ordered partition of [n] into (n k) non-empty subsets. Given a cell C, its label is denoted by $\lambda(C)$.
- (2) A closed cell C belongs to the boundary of another closed cell C' whenever the label $\lambda(C')$ is finer than the label $\lambda(C)$.

In other words, the moduli space M(L) is patched of the admissibly labeled cells of the complex CP_n .

An immediate consequence of the construction is the following theorem:

Theorem 2. For any n-linkage L, the cell complex $CWM^*(L)$ embeds as a subcomplex in the face lattice of the cyclopermutohedron CP_n .

5. Proofs

Definition 7 says that given a virtual polytope K, its faces are associated to non-zero vectors ξ . Thus, to list all the faces of the cyclopermutohedron, we need to compute the face \mathcal{CP}_{n+1}^{ξ} for each ξ .

So we fix a non-zero vector $\xi = (x_1, x_2, ..., x_n)$, assuming by symmetry that $x_1 \ge x_2 \ge ... \ge x_n$.

Next, we assume that the values x_i appear in *m* clusters of equal entries, that is,

 $x_1 = x_2 = \dots = x_{i_1} > x_{i_1+1} = x_{i_1+2} = \dots = x_{i_2} > x_{i_2+1} = x_{i_2+2} = \dots$ etc.

Denote the clusters by U_p , and denote their lengths by $d_p = i_{p+1} - i_p$:

$$U_1 = \{1, 2, ..., i_1\}, U_2 = \{i_1 + 1, i_1 + 2, ..., i_2\}, \text{ etc.}$$

We say that a vector ξ is *diagonal-free* if ξ is orthogonal to none of r_i . Otherwise we call ξ a *diagonal* vector.

We first make two elementary observations:

Lemma 2. Assume that ξ is a diagonal vector, which means that ξ is orthogonal to some r_j . Then ξ is orthogonal to r_i if and only if the indices j and i belong to one and the same cluster.

Lemma 3. If η is a small perturbation of ξ , then the cluster scheme related to η refines the cluster scheme related to ξ . Moreover, given ξ , a suitable choice of a small perturbation η , one gets any prescribed refinement.

Since for virtual polytopes, "face of the sum equals sum of the faces" (see Proposition 4), we have:

$$\mathcal{CP}_{n+1}^{\xi} = \left(\sum_{i < j} q_{ij} + S - \sum_{i=1}^{n} r_i\right)^{\xi} = \sum_{i < j} q_{ij}^{\xi} + S + \sum_{i=1}^{n} (-r_i)^{\xi}.$$

So we first compute the faces of the summands. The latter are either points, or (either convex or inverse to convex) line segments.

Faces of the summands.

Lemma 4. The face of the line segment q_{ij} is either its vertex e_i , or the entire segment:

 $q_{ij}^{\xi} = \begin{cases} e_i, & \text{if } i \text{ and } j \text{ belong to different clusters }; \\ q_{ij}, & \text{if } i \text{ and } j \text{ belong to one and the same cluster.} \quad \Box \end{cases}$

Lemma 5. If ξ is diagonal-free, we have:

(1) Let $k(\xi) = k \in \mathbb{N}$ be such that

$$x_k > \frac{x_1 + \ldots + x_n}{n} > x_{k+1}.$$

Then the face of the line segment r_i is the point:

 $r_i^{\xi} = \begin{cases} R_i, & \text{if index } i \text{ preceeds } U_k, \text{ that is, } i < i_{k-1} + 1; \\ 0, & \text{otherwise.} \end{cases}$

(2) By Proposition 4, for the Minkowski inverse $-r_i$, we have

$$(-r_i)^{\xi} = \begin{cases} -R_i, & \text{if index } i \text{ preceeds } U_k, \text{ that is, } i < i_{k-1} + 1; \\ 0, & \text{otherwise.} \\ \Box \end{cases}$$

Lemma 6. If ξ is a diagonal vector, then there is a uniquely defined cluster U_k such that

$$\forall i \in U_k, \quad x_i = \frac{x_1 + \dots + x_n}{n}$$

Then we have:

$$r_i^{\xi} = \begin{cases} r_i, & \text{if } i \in U_k; \\ R_i, & \text{if index } i \text{ preceeds } U_k, \text{ that is, } i < i_{k-1} + 1; \\ 0, & \text{if index } i \text{ comes after } U_k, \text{ that is, } i > i_k. \end{cases}$$

and therefore,

$$(-r_i)^{\xi} = \begin{cases} -r_i, & \text{if } i \in U_k; \\ -R_i, & \text{if index } i \text{ preceeds } U_k, \text{ that is, } i < i_{k-1} + 1; \\ 0, & \text{if index } i \text{ comes after } U_k, \text{ that is, } i > i_k. \quad \Box \end{cases}$$

Proof of Proposition 2. Assume that $\xi = (x_1, ..., x_n) \in \mathbb{R}^n$ is a diagonal-free vector such that $x_1 > ... > x_n$ (that is, all the clusters are singletons).

Assume also that the index k satisfies

$$x_k > \frac{x_1 + \dots + x_n}{n} > x_{k+1}.$$

Prove that the face

$$C\mathcal{P}_{n+1}^{\xi} = (\Pi_n - \sum_{i=1}^n r_i)^{\xi} = \Pi_n^{\xi} - \sum_{i=1}^n (r_i)^{\xi}$$

is a one-point polytope that coincides with some vertex of Π_n . (n, The face of the permutohedron is the vertex

$$\Pi_n^{\xi} = (n - 1, n - 2, ..., 2, 1).$$

By Lemmata 5 and 4, in this particular case all the faces are also points, therefore it remains to sum them up. We have n - k + 1 summands:

The sum equals

$$((n-k), (n-k-1), (n-k-2), ..., 3, 2, 1, n, (n-1), ..., (n-k+1)) \in Vert(\Pi_n)$$

which is a vertex of the standard permutohedron. By the symmetry property, each of the vertices of Π_n arises in this way.

Note that in the framework of the proof, we dealt with the coordinates of the vertices, not with the labels. We remind that the label is the inverse permutation. In particular, the vertex we discussed is labeled by

$$(k, (k-1), (k-2), ..., 3, 2, 1, n, (n-1), ..., (k+1)).$$

Proof of Theorem 1. Basing on Lemmata 4, 5, and 6, we put labels on the faces of the cyclopermutohedron. By symmetry property, it suffices to assume that

$$x_1 \ge x_2 \ge \dots \ge x_n.$$

Before we start putting labels, observe that the face \mathcal{CP}_{n+1}^{ξ} depends only on the following three conditions: (1) whether ξ is diagonal or not, (2) the cluster scheme, and (3) the number $k = k(\xi)$ defined in Lemmata 5 and 6.

Putting labels on diagonal-free faces of \mathcal{CP}_{n+1} . For a diagonal-free vector ξ , we say that \mathcal{CP}_{n+1}^{ξ} is a *non-diagonal face*, and label the face as follows:

- (1) Start with the label $(U_1, U_2, ..., U_m)$, where U_i are the clusters associated with the vector ξ . We have a linearly ordered partition of [n].
- (2) Add the one-element set $\{n+1\}$ right after U_{k-1} , and close the string in a circle. We get the label

$$(U_1, U_2, \dots, U_{k-1}, \{n+1\}, U_k, U_{k+1}, \dots, U_m) =$$

= ((U_k, U_{k+1}, \dots, U_m, U_1, U_2, \dots, U_{k-1}, \{n+1\}),

which should be interpreted as a cyclically ordered partition of [n+1].

Putting labels on diagonal faces of \mathcal{CP}_{n+1} . For a diagonal vector ξ , we say that \mathcal{CP}_{n+1}^{ξ} is a *diagonal face*, and label the face as follows:

- (1) Start with the label $(U_1, U_2, ..., U_m)$, where U_i are the clusters associated with the vector ξ .
- (2) Add the entry (n + 1) in the set U_k , and close the string in a circle. We get the label

 $(U_1, U_2, \dots, U_{k-1}, \{(n+1)\} \cup U_k, U_{k+1}, \dots, U_m),$

which should be interpreted as a cyclically ordered partition of [n+1].

The following lemmata follow more or less directly from the construction, and complete the proof of Theorem 1.

Lemma 7. Let a vector η be a small perturbation of ξ . Then the label of $\mathcal{CP}_{n+1}^{\eta}$ refines the label of \mathcal{CP}_{n+1}^{ξ} . \Box

Lemma 8. Two vectors ξ and ξ' generate one and the same cyclic label if and only if the faces \mathcal{CP}_{n+1}^{ξ} and $\mathcal{CP}_{n+1}^{\xi'}$ coincide.

Proof. By the label, one easily distinguishes whether ξ is diagonal or not. As we know from above, each face equals weighted sum of (some of) the segments q_{ij} and r_i . Which ones should be taken, is understood from the cluster structure. This means that the faces with equal labels differ by translation. To prove that they are equal, it remains to observe that equal labels yield equal vertex sets.

Lemma 9. Let λ be the label of a face F, and λ' be its refinement. There exist a vector ξ and its small perturbation η such that $F = C\mathcal{P}_{n+1}^{\xi}$, and λ' is the the label of $C\mathcal{P}_{n+1}^{\eta}$.

6. VIRTUAL POLYTOPES

Virtual polytopes appeared in the literature as useful geometrization of Minkowski differences of convex polytopes. A detailed discussion can be found in [5, 6, 7].

Virtual polytopes: definitions. A convex polytope is the convex hull of a finite, non-empty point set in the Euclidean space \mathbb{R}^n . Degenerate polytopes are also included, so a closed segment and a point are polytopes, but not the empty set. We denote by \mathcal{P}^+ the set of all convex polytopes.

Definition 4. Let K and $L \in \mathcal{P}^+$ be two convex polytopes. Their *Minkowski* sum K + L is defined by:

$$K + L = \{ \mathbf{x} + \mathbf{y} : \mathbf{x} \in K, \mathbf{y} \in L \}.$$

Minkowski addition the set \mathcal{P}^+ to a commutative semigroup whose unit element is the convex set containing exactly one point $E = \{0\}$.

Definition 5. The group \mathcal{P} of *virtual polytopes* is the Grothendick group associated to the semigroup \mathcal{P}^+ of convex polytopes under Minkowski addition. The elements of \mathcal{P} are called *virtual polytopes*.

More instructively, \mathcal{P} can be explained as follows.

- (1) A virtual polytope is a formal difference K L.
- (2) Two such expressions $K_1 L_1$ and $K_2 L_2$ are identified, whenever $K_1 + L_2 = K_2 + L_1$.
- (3) The group operation is defined by

$$(K_1 - L_1) + (K_2 - L_2) := (K_1 + K_2) - (L_1 + L_2).$$

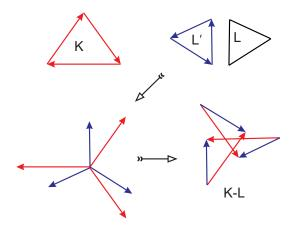


FIGURE 6. Minkowski difference of two polygons

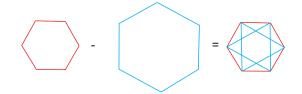


FIGURE 7. Minkowski difference of the polygons

$$\sum_{1 \ge i > j \ge 3} q_{ij} \text{ and } \sum_{i=1}^{3} r_i.$$

Algorithm 1. In \mathbb{R}^2 , virtual polytopes can be visualized as closed polygonal chains according a simple algorithm. For polygons with mutually non-parallel edges (this is what we have in the definition of cyclopermutohedron), it runs as follows.

- (1) To compute K L, orient the polygons K and the symmetric image L' of L clockwise and counterclockwise respectively.
- (2) Take the (oriented) edges of K and L' apart and order them by the slope.
- (3) Following the ordering, compose a closed polygonal chain, as is shown in Figure 6.

Example 6. For the particular case of Example 4, the algorithm gives us Figure 7. Observe that if we generically perturb one of the summands, the sum would have (instead of six) twelve vertices.

Faces of virtual polytopes. Similar to convex polytopes, the virtual polytopes also have well defined faces together with incidence relations.

To explain it, we first define in an appropriate way faces of convex polytopes.

Definition 6. Let $K \subset \mathbb{R}^n$ be a convex polytope, and ξ be a vector in \mathbb{R}^n . The polytope K^{ξ} is the subset of K where the scalar product (\cdot, ξ) attains its maximal value:

$$K^{\xi} = \{ x \in K | \ \forall y \in K, \ (x,\xi) \ge (y,\xi) \}.$$

 K^{ξ} is called the *face of* K with the normal vector ξ , or the *face of* K in direction ξ . If ξ is a non-zero vector, we get a *proper* face of the polytope.

Proposition 3. (1) A face of a convex polytope is a convex polytope.

- (2) A face of a face of K is again a face of K.
- (3) A face in the direction ξ of a Minkowski sum of two convex polytopes is the Minkowski sum of the faces in direction ξ from the summands: $(K + L)^{\xi} = K^{\xi} + L^{\xi}.$

The item (3) of the above proposition motivates us to define faces for virtual polytopes:

Definition 7. Given a virtual polytope $K = L - M \in \mathcal{P}$, where K and L are convex polytopes, and $\xi \in \mathbb{R}^n$, the face K^{ξ} is defined by

$$K^{\xi} = (L - M)^{\xi} := L^{\xi} - M^{\xi}.$$

As in the convex case, we rank the faces by their dimensions. The k-dimensional faces are called k-faces; the 0-faces and the 1-faces are called vertices and edges respectively.

The faces of virtual polytopes satisfy properties similar to the convex case:

Proposition 4. [6]

- (1) A face of a virtual polytope is a virtual polytope.
- (2) A face of a face of a virtual polytope K is again a face of K.
- (3) "Face of the sum is sum of faces".

$$(K+L)^{\xi} = K^{\xi} + L^{\xi}$$
, and $(-K)^{\xi} = -(K^{\xi})$.

Proposition 5. For a virtual polytope K and its face F, the faces of F can be obtained in the following way.

- (1) Take all possible ξ such that $F = K^{\xi}$.
- (2) Perturb ξ , that is, take all vectors η that are sufficiently close to ξ .
- (3) For all those η , take K^{η} . All the resulted virtual polytopes give the set of faces of F.

Proof. The statement is true for convex polytopes and extends by linearity to virtual polytopes as well. \Box

References

- F. Chapoton, S. Fomin and A. Zelevinsky, Polytopal Realizations of generalized associahedra, Canad. Math. Bull. 45 (2003), 537–566.
- [2] I.Gelfand, M. Kapranov, A. Zelevinskii, Discriminants, Resultants and Multidimensional Determinants, Birkhauser, Boston, 1994.
- [3] M. Farber and D. Schütz, Homology of planar polygon spaces, Geom. Dedicata, 125 (2007), 75-92.
- [4] M. Kapranov, The permutoassociahedron, Mac Lane's coherence theorem and asymptotic zones for the KZ equation, Journal of Pure and Applied Algebra, Vol. 85, 2 (1993), 119–142.
- [5] A. Khovanskii and A. Pukhlikov, *Finitely additive measures of virtual polytopes*, St. Petersburg Math. J., Vol. 4, 2 (1993), 337-356.
- [6] G. Panina, Virtual polytopes and some classical problems, St. Petersburg Math. J., Vol. 14, 5 (2003), 823–834.
- [7] G. Panina, New counterexamples to A.D. Alexandrov's uniqueness hypothesis, Advances in Geometry, Vol. 5, 2 (2005), 301-317.
- [8] G. Panina, Arifmetika mnogogrannikov (in Russian), Kvant, Vol. 4, (2010), 8-13. http://www.kvant.info/k/2009/4/01-10.pdf
- [9] G. Panina, Moduli space of a planar polygonal linkage: a combinatorial description, arXiv:1209.3241
- [10] A. Postnikov, Permutohedra, Associahedra, and Beyond, Int Math Res Notices Vol. 2009 (2009), 1026-1106.

[11] G.M. Ziegler, *Lectures on polytopes*, Graduate Texts in Mathematics. (Springer, Berlin 1995).

*[†] Institute for Informatics and Automation, St. Petersburg, Russia, Saint-Petersburg State University, St. Petersburg, Russia, e-mail:gaiane-panina@rambler.ru.