

Evidence for leptonic CP phase from NO ν A , T2K and ICAL: A chronological progression

Monojit Ghosh,^{*} Pomita Ghoshal,[†] Srubabati Goswami,[‡] and Sushant K. Raut[§]

Physical Research Laboratory, Navrangpura, Ahmedabad 380 009, India

We study the synergy between the long-baseline (LBL) experiments NO ν A and T2K and the atmospheric neutrino experiment ICAL@INO for obtaining the first hint of CP violation in the lepton sector. We also discuss how precisely the leptonic CP phase (δ_{CP}) can be measured by these experiments. The CP sensitivity is first described at the level of oscillation probabilities, discussing its dependence on the parameters – θ_{13} , mass hierarchy and θ_{23} . In particular, we discuss how the precise knowledge or lack thereof of these parameters can affect the CP sensitivity of LBL experiments. We follow a staged approach and analyze the δ_{CP} sensitivity that can be achieved at different points of time over the next 15 years from these LBL experiments alone and/or in conjunction with ICAL@INO. We find that the CP sensitivity of NO ν A /T2K is enhanced due to the synergies between the different channels and between the two experiments. On the other hand the lack of knowledge of hierarchy and octant makes the CP sensitivity poorer for some parameter ranges. Addition of ICAL data to T2K and NO ν A can exclude these spurious wrong-hierarchy and/or wrong-octant solutions and cause a significant increase in the range of δ_{CP} values for which a hint of CP violation can be achieved. In fact in parameter regions unfavourable for NO ν A /T2K, we may get the first evidence of CP violation by adding the ICAL data to these. Similarly the precision with which δ_{CP} can be measured also improves with inclusion of ICAL data.

I. INTRODUCTION

In the present status of neutrino oscillation physics, a fair amount of knowledge about the oscillation parameters has been gained from solar, atmospheric, accelerator and reactor experiments. In the standard 3-flavour scenario there are 6 parameters governing the oscillation of the neutrinos. These are the three mixing angles — θ_{12} , θ_{23} , θ_{13} , two mass squared differences – Δm_{31}^2 , Δm_{21}^2 ($\Delta m_{ij}^2 = m_i^2 - m_j^2$) and the Dirac CP phase δ_{CP} . Among these the unknown parameters are: (i)

^{*}Email Address: monojit@prl.res.in

[†]Email Address: pomita@prl.res.in

[‡]Email Address: sruba@prl.res.in

[§]Email Address: sushant@prl.res.in

the sign of Δm_{31}^2 ($\Delta m_{31}^2 > 0$ corresponds to Normal Hierarchy (NH); $\Delta m_{31}^2 < 0$ corresponds to Inverted Hierarchy (IH)) (ii) the octant of θ_{23} ($\theta_{23} > 45^\circ$ corresponding to Higher Octant (HO) or $\theta_{23} < 45^\circ$ corresponding to Lower Octant (LO)). (iii) the CP phase δ_{CP} ; a value of this parameter different from 0 or 180° would signal CP violation in the lepton sector.¹

CP violation has been observed in the quark sector and this can be explained by the complex phase of the CKM matrix [3–5]. The origin of this could be complex Yukawa couplings and/or complex vacuum expectation values of the Higgs field [6, 7]. In such cases it is plausible that there can be a complex phase analogous to the CKM phase, in the leptonic mixing matrix as well². This can lead to CP violation in the lepton sector [8]. However experimental detection of this phase is necessary to establish this expectation on a firm footing. The determination of the leptonic CP phase is interesting not only in the context of fully determining the MNSP mixing matrix but also because it could be responsible for the observed matter-antimatter asymmetry through the mechanism of leptogenesis [9, 10].

Since δ_{CP} occurs with the mixing angle θ_{13} in the MNSP matrix, the recent measurement of a non-zero and moderately large value of this angle by reactor and accelerator experiments is expected to be conducive for the measurement of δ_{CP} . The current best-fit value of θ_{13} from global oscillation analyses is $\sin^2 2\theta_{13} \approx 0.10 \pm 0.01$ [1, 11, 12]. If θ_{13} was very small then any measurement of δ_{CP} would have required high intensity sources [13]. However the moderately large value of θ_{13} makes it worthwhile to explore whether δ_{CP} can be measured and any evidence of CP violation can be obtained by the current and upcoming experiments using conventional beams. Many recent studies have investigated this issue [14–18] in the context of the LBL experiment T2K which is currently running [19] and NO ν A [20] which is expected to start taking data in near future. Earlier studies on measurement of leptonic CP violation by conventional superbeam experiments can be found in [21–25].

A potential problem in determining δ_{CP} comes from the lack of knowledge of hierarchy which gives rise to wrong hierarchy-wrong δ_{CP} solutions [26, 27]. A prior knowledge of hierarchy can help to eliminate these fake solutions thereby enhancing the CP sensitivity. However since the baselines of T2K and NO ν A are not too large they have limited hierarchy sensitivity. Moreover this depends

¹ The current best-fit value of θ_{23} is in the lower octant but at 2σ the higher octant values are allowed. Also reference [1] shows a preference for $\delta_{CP} = 180^\circ$ though this is not statistically significant. Recently a 1σ hint towards NH has been reported in [2].

² In the quark sector there is only one CP phase associated with the CKM matrix. However if neutrino are Majorana particle then the leptonic mixing matrix contains three phases in general. However oscillation experiments are sensitive only to the Dirac CP phase δ_{CP} .

on the true value of δ_{CP} chosen by nature [26, 28]. It has been shown recently in [17] that these experiments can determine hierarchy at 90% C.L. only for favourable combination of parameters — ($\{\delta_{CP} \in [-180^\circ, 0^\circ], \text{NH}\}$ or $\{\delta_{CP} \in [0^\circ, 180^\circ], \text{IH}\}$). However for the complementary unfavourable combinations, the hierarchy sensitivity of these experiments is low, because of which their δ_{CP} sensitivity is compromised.

In this paper, we expand on the observation made in [29] regarding the synergy between existing and upcoming atmospheric and long-baseline experiments for measuring δ_{CP} . The central idea is that due to the large value of θ_{13} atmospheric neutrinos passing through the earth experience appreciable matter effects leading to an enhanced hierarchy sensitivity. Moreover this sensitivity does not depend crucially on the true δ_{CP} values. Thus addition of atmospheric information to the data from LBL experiments can increase the hierarchy sensitivity in the unfavourable region for the latter. This feature leads to an enhanced CP sensitivity for LBL experiments when atmospheric data is included in the analysis [29]. This is despite atmospheric neutrino experiments themselves not having any appreciable sensitivity to δ_{CP} [30]. Usually, studies of CP sensitivity are done assuming hierarchy and octant to be known. In our study we quantify explicitly the exposures required by a realistic atmospheric neutrino experiment to achieve this.

We analyze in detail the individual and combined δ_{CP} sensitivity of LBL and atmospheric neutrino experiments, both at the level of oscillation probabilities and with simulations of relevant experimental set-ups. For the long-baseline experiments we consider T2K, which is already running and NO ν A which is expected to start taking data in 2014. For atmospheric neutrinos we choose the magnetized iron calorimeter detector (ICAL) which is being constructed by the India-based Neutrino Observatory (INO) collaboration³. For our study we adopt a staged approach where we look at the data which will be available to us from these experiments at different chronological points over the next 15 years. We explore whether the LBL experiments T2K and NO ν A can give any evidence of δ_{CP} being different from 0 and 180° by themselves or in combination with data from ICAL@INO. We also present results for the precision measurement of δ_{CP} individually for the LBL experiments and in combination with ICAL@INO. In addition to the role of atmospheric neutrino data in resolving hierarchy- δ_{CP} degeneracy, its impact on removing octant- δ_{CP} degeneracy is also examined. We also study how the CP sensitivity of the LBL experiments varies with θ_{13} in its current range.

³ There are other upcoming atmospheric neutrino experiments like Hyper-Kamiokande [31] and PINGU [32] which may provide similar results

Many future experiments are being planned for addressing the problem of resolution of mass hierarchy and determination of the CP phase δ_{CP} . This includes LBNE [33], LBNO [34], T2HK [35], ESS [36] etc. The planning of these facilities are expected to benefit from a detailed assessment of the capabilities of the currently running or under construction experiments [37]. In this context it also makes sense to survey if T2K and NO ν A do not see CP violation with their currently projected run times then whether they can achieve this with extended run times [14, 17, 18]. In this paper we expound this possibility to explore the ultimate reach of these experiments to detect δ_{CP} .

The paper is organized as follows. In Section II, we describe the δ_{CP} dependence of neutrino oscillation probabilities and how it is correlated with other parameters. Section III gives the experimental details of the long-baseline experiments (NO ν A and T2K) and atmospheric neutrino experiment (ICAL) considered in our study. Section IV outlines the results for the δ_{CP} measurement and CP violation discovery potential of NO ν A and T2K with different exposures corresponding to different points of time in the future. In Section V we discuss the dependence of the CP sensitivity of NO ν A and T2K on neutrino parameters and the synergies between different channels. Section VI analyzes the CP sensitivity of atmospheric neutrino experiments with a magnetized iron detector, focusing on the CP measurement potential for a combination of NO ν A and T2K with ICAL. We summarize the conclusions in Section VII.

II. EFFECT OF HIERARCHY AND OCTANT ON δ_{CP} SENSITIVITY

The sensitivity to δ_{CP} and potential for CP violation discovery can be understood from the oscillation probabilities in matter [32, 38, 39]. The predominant contribution to the δ_{CP} sensitivity is from the $\nu_\mu \rightarrow \nu_e$ oscillation probability ($P_{\mu e}$), which has a dependence on δ_{CP} in its sub-leading term which is suppressed by the small solar mass-squared difference. In matter of constant density, $P_{\mu e}$ can be expressed in terms of the small parameters $\alpha = \Delta_{21}/\Delta_{31}$ and s_{13} as [40–42]

$$\begin{aligned}
 P_{\mu e} = & 4s_{13}^2 s_{23}^2 \frac{\sin^2[(1 - \hat{A})\Delta]}{(1 - \hat{A})^2} \\
 & + \alpha \sin 2\theta_{13} \sin 2\theta_{12} \sin 2\theta_{23} \cos(\Delta + \delta_{CP}) \times \\
 & \frac{\sin \hat{A}\Delta \sin[(1 - \hat{A})\Delta]}{\hat{A} (1 - \hat{A})} + \mathcal{O}(\alpha^2)
 \end{aligned} \tag{1}$$

Here $\Delta_{ij} = m_i^2 - m_j^2$, $\Delta = \Delta_{31}L/4E$, $s_{ij}(c_{ij}) \equiv \sin \theta_{ij}(\cos \theta_{ij})$ and $\hat{A} = 2\sqrt{2}G_F n_e E/\Delta_{31}$. G_F is the Fermi constant and n_e is the electron number density. The behaviour of this expression depends on the neutrino mass hierarchy, i.e. the sign of the atmospheric mass-squared difference Δ_{31} . For

neutrinos, \hat{A} is positive for NH and negative for IH, while for antineutrinos it is the opposite. It can be seen that the δ_{CP} dependence of the second sub-leading term comprises of both $\sin \delta_{CP}$ and $\cos \delta_{CP}$, and has the potential for discovering CP violation.

From Eq.1, the following observations can be made:

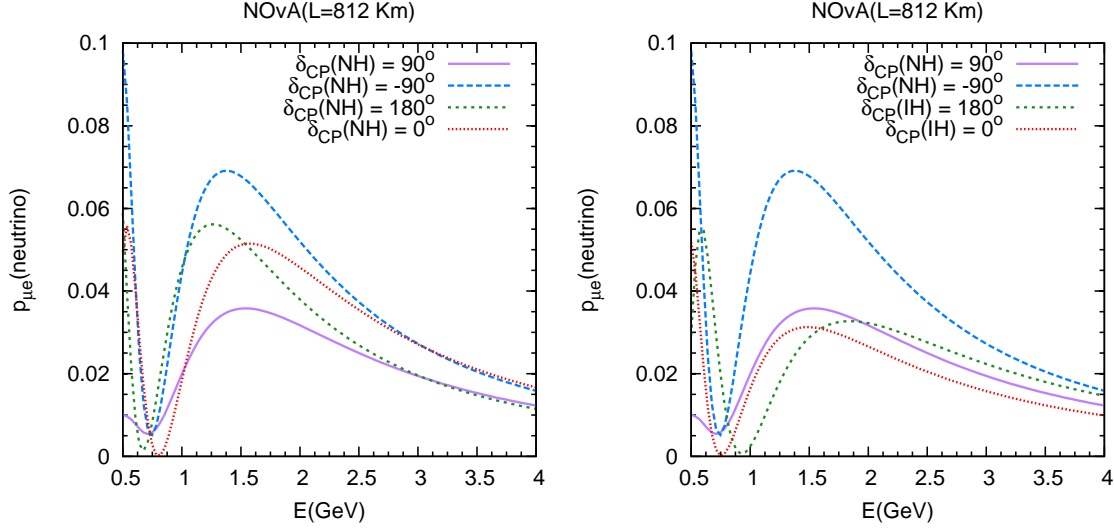


FIG. 1: $P_{\mu e}$ energy spectrum for true $\delta_{CP} = 90^\circ$ and -90° for true NH (both panels), test $\delta_{CP} = 0$ and 180° for NH (left panel) and IH (right panel). Here $\theta_{23} = 39^\circ$, $\sin^2 2\theta_{13} = 0.1$.

1. Since δ_{CP} appears in the expression coupled with the atmospheric mass-squared difference in the term $\cos(\Delta + \delta_{CP})$, it suffers from the hierarchy- δ_{CP} degeneracy which potentially limits the CP sensitivity [27]. The ambiguity shows up only in specific half-planes of true δ_{CP} depending on the true mass hierarchy [17]. For neutrinos, the probability $P_{\mu e}$ is higher for NH than for IH due to matter effects as seen from the first term in Eq. 1. Near the oscillation maximum ($\Delta = 90^\circ$), this increase in $P_{\mu e}$ can be compensated by the second term, if δ_{CP} lies close to 90° . Similarly, the lowering of $P_{\mu e}$ in case of IH can be compensated if δ_{CP} lies close to -90° . To summarize, it is difficult to disentangle the effects of hierarchy and δ_{CP} if the hierarchy is normal and δ_{CP} lies in the upper half-plane (UHP, $\delta_{CP} \in (0, 180^\circ)$) or if the hierarchy is inverted and δ_{CP} lies in the lower half-plane (LHP, $\delta_{CP} \in (-180^\circ, 0)$). These unfavourable combinations of parameters make the NH and IH probabilities overlap, making hierarchy determination difficult. On the other hand, if the combination of hierarchy and δ_{CP} in nature is either $\{\text{NH, LHP}\}$ or $\{\text{IH, UHP}\}$, then there is a substantial separation between NH and IH and it is easier to distinguish between the two hierarchies [17].

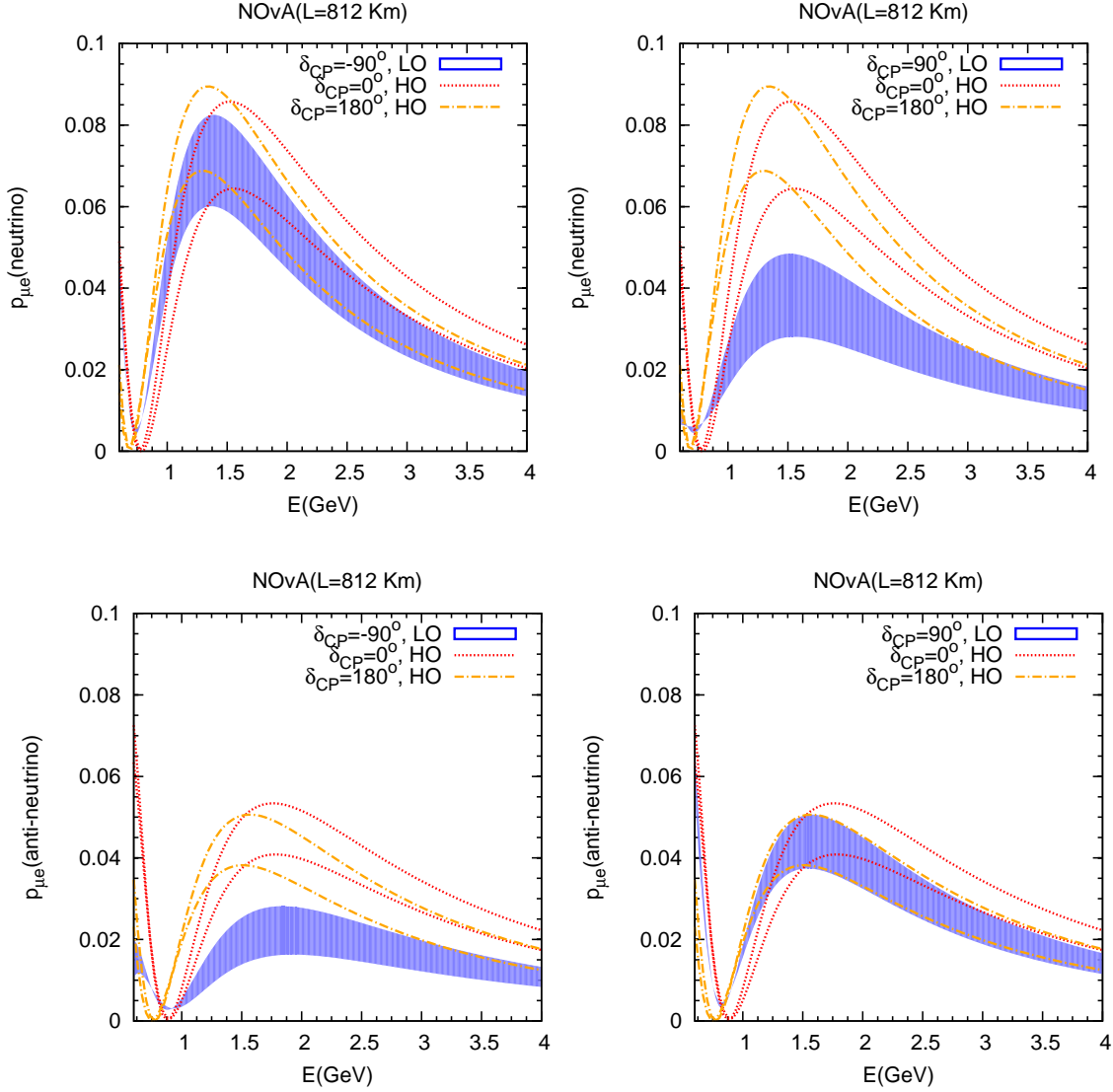


FIG. 2: $P_{\mu e}$ energy spectrum showing the octant- δ_{CP} degeneracy. The upper panels are for neutrinos whereas the lower panels are for antineutrinos.

We illustrate this point with the help of Fig.1. In this figure, $P_{\mu e}$ is plotted for the NO ν A baseline (812 Km) with the true values $\delta_{CP} = 90^\circ$ and -90° and true NH (in both panels). The test curves in the left(right) panel are for $\delta_{CP} = 0$ and 180° for NH(IH). Thus, the left(right) plots show the separation between CP-conserving test δ_{CP} and maximally CP-violating true δ_{CP} when the hierarchy is known(unknown). This is indicative of the CP violation discovery potential in each case. We see that the separations of the cases $\{NH, 90^\circ\}$ and $\{NH, -90^\circ\}$ from the CP conserving cases $\{NH, 0 \text{ or } 180^\circ\}$ are comparable. But if

the test hierarchy for the CP-conserving curves is inverted, the separation is considerably increased for $\delta_{CP} = -90^\circ$ and reduced for $\delta_{CP} = 90^\circ$. This indicates that a true value of δ_{CP} in the LHP would be effective for lifting the δ_{CP} -hierarchy degeneracy for true NH-test IH while true δ_{CP} lying in the UHP would worsen the degeneracy. For antineutrinos and test hierarchy NH, since the matter effect is less the probability will be somewhat lower than the corresponding ones for the neutrinos. In addition the curves for $+90^\circ$ and -90° will be interchanged but the separation for these two cases from the CP conserving values still remain comparable. When the test hierarchy is IH, the antineutrino probabilities are higher because of enhanced matter effects. This compounded with the flipping of the $+90^\circ$ and -90° probability curves for NH leads to LHP still being favorable for lifting the degeneracy. For true IH, the opposite is true, i.e. δ_{CP} values in the UHP are favourable for resolving the degeneracy for both neutrinos and antineutrinos.

2. Since the δ_{CP} -sensitive term occurs with $\sin 2\theta_{23}$, it gives rise to the intrinsic octant degeneracy: $P(\theta_{23}) = P(90^\circ - \theta_{23})$ [43]. However recently a more generalized form of the octant degeneracy: $P(\theta_{23}^{tr}, \theta_{13}, \delta_{CP}) = P(\theta_{23}^{wrong}, \theta'_{13}, \delta'_{CP})$ has been elucidated in detail in [44, 45], extending the conventional definition. This includes the possibility that the test value of θ_{23} occurring anywhere in the 'wrong' octant may give the same probability. The recent tighter constraint on the value of θ_{13} helps to weaken the degeneracy with this parameter, but the ambiguity between the two octants for different values of δ_{CP} still remains.

Whether this degeneracy is manifested in the results for CP sensitivity from an experiment depends on whether the experiment (or combination of experiments) is capable of determining the octant and resolving the octant- δ_{CP} degeneracy to a good enough confidence level. The octant sensitivity arises from the $\sin^2 \theta_{23}$ dependence in the leading term, and is significantly dependent on the true values of oscillation parameters δ_{CP} and θ_{23} [44]. Since $P_{\mu e}$ increases with θ_{23} and with δ_{CP} in the LHP, while δ_{CP} in the UHP pulls it down, a true value of θ_{23} lying in the higher octant (HO) would be more likely to suffer from the octant- δ_{CP} degeneracy if the true value of δ_{CP} is in the UHP. On the other hand, if true θ_{23} is in the lower octant (LO) then true δ_{CP} lying in the LHP would raise $P_{\mu e}$ and lead to an ambiguity with $P_{\mu e}$ values corresponding to test θ_{23} in the HO. Hence the LHP is favourable for resolving the octant δ_{CP} degeneracy in the case of true HO and the UHP is favourable for true LO. These features are reflected in Fig. 2 where we show the effect of octant degeneracy in distinguishing between the CP conserving and maximally CP violating

cases for $P_{\mu e}$, for the $\text{NO}\nu\text{A}$ baseline. The upper panel is for neutrinos whereas the lower panel is for antineutrinos. The shaded region corresponds to true LO. The first panel shows that for true LO and true $\delta_{CP} = -90^\circ$ (LHP) the two cases cannot be distinguished whereas in the second panel, for $\delta_{CP} = 90^\circ$ (UHP) a clear separation is seen. For antineutrinos the behaviour for LHP and UHP is opposite. This indicates that a combination of neutrinos and antineutrinos would be conducive for removal of octant- δ_{CP} degeneracy [14, 46]. For true HO the behaviour is opposite.

III. EXPERIMENTAL DETAILS

For the long-baseline experiments $\text{NO}\nu\text{A}$ and T2K, simulation is done using the GLoBES package [47–50]. T2K ($L = 295$ Km) is assumed to have a 22.5 kt Water Čerenkov detector and a 0.77 MW beam running effectively for $5(\nu) + 0(\bar{\nu})$ or $3(\nu) + 2(\bar{\nu})$ years by 2016. The initial plan of T2K was to run with 10^{21} protons on target (pot)/year for five years [51]. However because of natural calamity T2K has not been able to achieve its full capacity yet. We take into account its present lower power run as well as the planned upgrades to give a total of 5 effective T2K years till 2016 (i.e. a total of 5×10^{21} pot). We also consider the option of T2K running for $5(\nu) + 5(\bar{\nu})$ years by 2021, to ascertain whether such an extension would be advantageous. For $\text{NO}\nu\text{A}$ ($L = 812$ Km), we consider a 14 kt T ASD detector with a 0.7 MW beam with 7.3×10^{20} pot/year running for $3(\nu) + 3(\bar{\nu})$ years by 2020 and $5(\nu) + 5(\bar{\nu})$ years by 2024. In this work we use a re-optimized $\text{NO}\nu\text{A}$ experimental set-up with refined event selection criteria [16, 52]. Detailed specifications of these experiments are given in [16, 20, 23, 51, 53–55].

For atmospheric neutrinos, we analyze a magnetized iron calorimeter detector (ICAL) of the prototype planned by the India-based Neutrino Observatory (INO), which will detect muon events with the capability of charge identification [56]. We use constant neutrino energy and angular detector resolutions of 10% and 10° respectively, unless otherwise specified. Note that the neutrino resolutions using INO simulation codes are currently being generated. However we have checked that the resolutions used above gives similar results as obtained by the INO simulation code using muons [56]. We consider a 1 GeV neutrino energy threshold, 85% efficiency and 100% charge identification efficiency. We look at two detector exposures of 250 kT yr, corresponding to 5 years of running for a 50 kT detector, and 500 kT yr or 10 years of running with such a detector. The detector is currently under construction, with a projected time frame of 5 years to completion, so this data is expected to be available by about 2023 and 2028 respectively. Earth matter effects

are included in the atmospheric neutrino analysis using a standard Preliminary Reference Earth Model (PREM) density profile of the earth [57].

Henceforth, we give the exposure of NO ν A or T2K as $a + b$ where a and b respectively denote the number of years of neutrino and antineutrino running of the experiment.

For our study of T2K, NO ν A and ICAL, we look at the following chronological points:

- 2016, when T2K will have completed either a (5+0) or a (3+2) run
- 2020, when NO ν A will have completed a (3+3) run
- 2024, when NO ν A will have completed a (5+5) run and ICAL will have at least 5 years of data
- 2028, when ICAL will have 10 years of data

We also consider the case of T2K going on to a (5+5) run, which can be taken into account in the 2024 analysis along with NO ν A (5+5) and ICAL 5.

IV. CP SENSITIVITY OF T2K AND NO ν A : CHRONOLOGICAL PROGRESSION

In this section, we study the prospects for CP violation discovery and δ_{CP} precision measurement of NO ν A and T2K for different exposures corresponding to progressive points of time in the next 10 years. The experimental capabilities are demonstrated using CP violation discovery plots and δ_{CP} precision plots respectively.

The discovery potential of an experiment for CP violation is computed by considering a variation of the δ_{CP} over the full range $[0, 180^\circ)$ in the simulated true or ‘experimental’ event spectrum N_{ex} , and comparing this with $\delta_{CP} = 0$ or 180° in the test or ‘theoretical’ event spectrum N_{th} . The discovery χ^2 in its simplest statistical form is defined as ⁴

$$\chi^2 = \min \frac{(N_{ex}(\delta_{CP}^{tr}) - N_{th}(\delta_{CP}^{test} = 0, 180^\circ))^2}{N_{ex}(\delta_{CP}^{tr})} \quad (2)$$

In our calculation we include a marginalization over systematic errors and uncertainties for each experiment. ⁵ The resultant χ^2 from the various experiments are then added and finally marginalized

⁴ In this work we have used the standard definition of χ^2 and used the usual convention $N_\sigma = \sqrt{\Delta\chi^2}$. Note that since we have not included fluctuations in the simulated data in our case $\Delta\chi^2 = \chi^2$. For alternate statistical analysis using frequentist or Bayesian approach see [58–62].

⁵ We have not used correlated systematics for various experiments in this study. However, such an analysis would impose additional constraints on the systematic parameters and serve to improve the results presented here.

(unless specified otherwise) over the parameters θ_{23} , θ_{13} , $|\Delta_{31}|$ and hierarchy in the test spectrum. As expected, the discovery potential of the experiments is zero for true $\delta_{CP} = 0$ and 180° , while it is close to maximum at the maximally CP violating values $\delta_{CP} = \pm 90^\circ$. We use the following transformations relating the effective measured values of the atmospheric parameters $\Delta_{\mu\mu}$ and $\theta_{\mu\mu}$ to their natural values Δ_{31} and θ_{23} [63–65]:

$$\sin \theta_{23} = \frac{\sin \theta_{\mu\mu}}{\cos \theta_{13}} \quad , \quad (3)$$

$$\Delta_{31} = \Delta_{\mu\mu} + (\cos^2 \theta_{12} - \cos \delta \sin \theta_{13} \sin 2\theta_{12} \tan \theta_{23}) \Delta_{21} \quad . \quad (4)$$

The effective values $\Delta_{\mu\mu}$ and $\theta_{\mu\mu}$ correspond to parameters measured by muon disappearance experiments. It is advocated to use these values in the definitions of priors if the prior is taken from muon disappearance measurements. The corrected definition of $\theta_{\mu\mu}$ is significant due to the large measured value of θ_{13} , while for $\Delta_{\mu\mu}$ the above transformation is valid even for small θ_{13} values. In our analysis we do not use any external priors for these parameters as the experiments themselves are sensitive to these parameters. However it is to be noted that for the effective parameters, there is an exact mass hierarchy degeneracy between $\Delta_{\mu\mu}$ and $-\Delta_{\mu\mu}$ and an exact intrinsic octant degeneracy between $\theta_{\mu\mu}$ and $90^\circ - \theta_{\mu\mu}$. Therefore use of these values in the analysis ensures that one hits the exact minima for the wrong hierarchy and wrong octant in the numerical analysis for the muon disappearance channel. Measurements with the appearance channel and the presence of matter effects can break these degeneracies. Also, the generalized octant degeneracy occurring between values of $\theta_{\mu\mu}$ in opposite octants for different values of θ_{13} and δ_{CP} is still present for the effective atmospheric mixing angle. For such cases, a fine marginalization grid has to be used in the analysis in order to capture the χ^2 minima occurring in the wrong hierarchy and wrong octant.

The following true values and test ranges of parameters are used in our computation:

$$\begin{aligned} (\Delta_{21})^{tr} &= 7.6 \times 10^{-5} \text{ eV}^2 \\ (\sin^2 \theta_{12})^{tr} &= 0.31 \\ (\sin^2 2\theta_{13})^{tr} &= 0.1 \\ \Delta_{\mu\mu}^{tr} &= 2.4 \times 10^{-3} \text{ eV}^2 \quad , \end{aligned} \quad (5)$$

with specific values of $\theta_{\mu\mu}^{tr}$ and δ_{CP}^{tr} .

$$\begin{aligned} \theta_{\mu\mu}^{test} &\in (35^\circ, 55^\circ) \\ \sin^2 2\theta_{13}^{test} &\in (0.085, 0.115) \quad . \end{aligned}$$

$$\Delta_{\mu\mu}^{test} \in (2.2, 2.6) \times 10^{-3} \text{ eV}^2 \quad (6)$$

Δ_{21} and $\sin^2 \theta_{12}$ are fixed to their true values since their effect is negligible. External (projected) information on θ_{13} from the reactor experiments is added in the form of a prior on θ_{13} :

$$\chi_{prior}^2 = \left(\frac{\sin^2 2\theta_{13}^{tr} - \sin^2 2\theta_{13}}{\sigma(\sin^2 2\theta_{13})} \right)^2 \quad (7)$$

with the 1σ error range $\sigma_{\sin^2 2\theta_{13}} = 0.005$.

The CP sensitivity of an experiment can also be quantified by the precision measurement of δ_{CP} possible by the experiment. In this case we look at a variation of the δ_{CP} over the full range $[0, 360^\circ)$ in both the simulated true event spectrum N_{ex} and the test event spectrum N_{th} . Thus the precision χ^2 is given by

$$\chi^2 = \min \frac{(N_{ex}(\delta_{CP}^{tr}) - N_{th}(\delta_{CP}^{test}))^2}{N_{ex}(\delta_{CP}^{tr})} \quad (8)$$

We present precision plots which show the test δ_{CP} range allowed by the data for each true value of δ_{CP} , up to a specified confidence level. The allowed values of δ_{CP} are represented by the shaded regions in the figures. For an ideal measurement, the allowed values would be very close to the true value. Thus the allowed region would be along the $\delta_{CP}^{tr} = \delta_{CP}^{test}$ diagonal. However, due to finite precision of the parameters as well as the parameter degeneracies, other δ_{CP} values are also seen to be allowed.

A. CP sensitivity of T2K (3+2) and (5+0) (2016)

T2K is expected to have a neutrino run of 5 years. There are also discussions for a break-up of neutrino and antineutrino runs, for which we consider the case of (3+2) years [14]. In the left panels of Fig. 3, we depict the CP violation discovery for both these options (upper row) and 90% C.L. δ_{CP} precision for T2K (3+2) (middle row) and T2K (5+0) (bottom row) for $\theta_{\mu\mu} = 39^\circ$, $\sin^2 2\theta_{13} = 0.1$ (true values) and true NH. The figure shows that the CP sensitivity of T2K alone is quite low, especially for the (5+0) case, where the discovery potential remains below $\chi^2 = 2$ over the entire true δ_{CP} range. This is because the baseline of T2K (295 Km) is relatively short and earth matter effects are minimal, leading to the hierarchy- δ_{CP} degeneracy predominating in both half-planes when only a neutrino beam is taken. When we consider a neutrino-antineutrino combination, the different behaviours of the neutrino and antineutrino probabilities partially resolves the degeneracy in the favourable half-plane (in this case the LHP) for a (3+2) run. Therefore, as pointed out in

[14], a T2K (3+2) run provides better CP sensitivity than a T2K (5+0) run. This is also evident in the precision plots, where the allowed region of δ_{CP} (shaded area) is more for the (5+0) case, indicating that less regions of δ_{CP} are excluded at 90% C.L.

B. CP sensitivity of T2K (3+2) and (5+0) with NO ν A (3+3) (2020)

The experiments T2K and NO ν A are synergistic since the different baselines (295 Km for T2K and 812 Km for NO ν A) experience different degrees of earth matter effects and hence show somewhat different dependences on the neutrino parameters. In particular, the degeneracies observed in Fig. 3 can be resolved in some areas by combining T2K with NO ν A . We explore how addition of NO ν A affects the difference in CP sensitivity between T2K (3+2) and (5+0) runs.

The right panels of Fig. 3 shows the CP violation discovery (upper row) and 90% C.L. δ_{CP} precision (middle and lower rows) for T2K + NO ν A for true NH and the same values of parameters as the left panels. The upper row depicts the discovery potential for the combination of both T2K exposures with NO ν A (3+3). The middle and lower rows show the δ_{CP} precision for T2K (3+2) + NO ν A (3+3) and T2K (5+0) + NO ν A (3+3) respectively. A comparison of the left and right panels tells us that for both discovery and precision, the advantage offered by T2K (3+2) over (5+0) is lost when we combine T2K with NO ν A . While for T2K alone the discovery χ^2 can rise above 2 in the LHP for (3+2) but remains well below 2 for (5+0), the discovery χ^2 of NO ν A + T2K is nearly identical for T2K (3+2) and (5+0), and rises to values above $\chi^2 = 6$ (2.5σ) in the LHP. The allowed regions also look similar in the two cases.

This behaviour can be explained as follows. Since NO ν A already includes a combined neutrino-antineutrino run, it is capable of resolving the hierarchy- δ_{CP} degeneracy and providing significant CP sensitivity in the favourable half-plane. Therefore the hierarchy degeneracy resolution provided by T2K (3+2) in the favourable half-plane is no longer required when T2K is combined with NO ν A . Thus in the combined analysis, the T2K CP sensitivity adds to the NO ν A sensitivity irrespective of whether T2K has a (5+0) or (3+2) run. For the subsequent chronological analysis, we choose the T2K run to comprise of (5+0) years.

C. CP sensitivity of T2K (5+0) with NO ν A (5+5) (2024)

Although the current projection of NO ν A is to run for (3+3) years we also consider the possibility of a (5+5) run of NO ν A . This is to investigate the possibility of an enhanced sensitivity

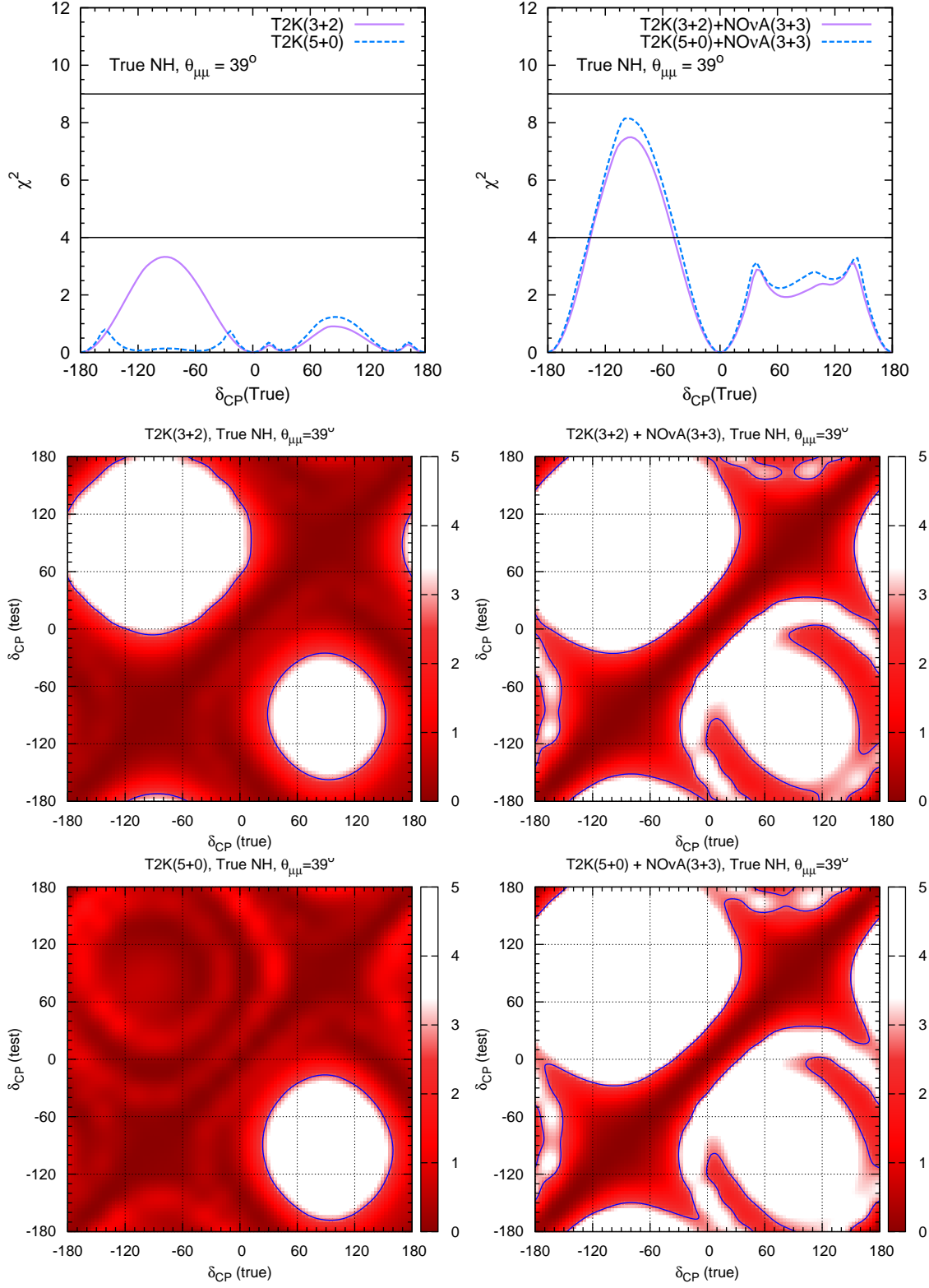


FIG. 3: CP violation discovery (upper row) and 90% C.L. δ_{CP} precision (middle and lower rows) for T2K (left panels) and T2K + NOvA (right panels) for $\theta_{\mu\mu} = 39^\circ$, $\sin^2 2\theta_{13} = 0.1$ and true NH.

to δ_{CP} using upgradation of current facilities. In Fig.4, we plot the CP violation discovery (upper row) and 90%/95% C.L. δ_{CP} precision (lower row) for true NH (left panel) or true IH (right panel). Comparing with Fig.3, it can be observed that the increased NO ν A exposure adds to the discovery potential, giving values as high as $\chi^2 = 9$ (3σ) for maximal CP violation in the favourable half-plane in each case and reaching close to $\chi^2 = 4$ (2σ) at some points in the unfavourable half-plane even though the discovery minima still lie in the wrong-hierarchy region there. In the precision figures, the allowed regions shrink to an area along the major diagonal (true δ_{CP} = test δ_{CP}) corresponding to the right-hierarchy solutions and some off-axis islands corresponding to the wrong-hierarchy solutions arising from the hierarchy- δ_{CP} degeneracy. These are, as expected, in the UHP for true NH and in the LHP for true IH.

D. CP sensitivity of T2K (5+5) with NO ν A (5+5) (2024, alternative T2K run)

In this section we consider the possibility of a (5+5) run for T2K in conjunction with NO ν A (5+5) run. This is a possible extension beyond the projected timescale of the experiments. Fig.5 illustrates the CP violation discovery potential, 90% C.L. δ_{CP} precision and 95% C.L. δ_{CP} precision for NO ν A (5+5) + T2K (5+5) for $\theta_{\mu\mu} = 39^\circ$, $\sin^2 2\theta_{13} = 0.1$ and true NH (left panel) or true IH (right panel). It may be observed that in this case the discovery potential rises to well above 3σ for maximal CP violation in the favourable half-plane, and stays above 3σ between $-120^\circ < \text{true } \delta_{CP} < -60^\circ$ for true NH and $60^\circ < \text{true } \delta_{CP} < 120^\circ$ for true IH. In the unfavourable half-plane a 2σ discovery signal is achieved over part of the true δ_{CP} range, but the discovery minima still occur with the wrong hierarchy. Similarly, while the off-axis islands in the precision plot corresponding to the wrong-hierarchy δ_{CP} solutions vanish at the level of 90% C.L., they are still not ruled out at 95% C.L. This shows the need for some additional input in order to resolve the hierarchy- δ_{CP} degeneracy in the unfavourable half-plane.

It is worthwhile to analyze the relative contributions of NO ν A and T2K in this case, where they have equal exposures with both neutrinos and antineutrinos. While T2K has better statistics, NO ν A enjoys greater hierarchy sensitivity due to a longer baseline and stronger earth matter effects. To study this, we plot in Fig.6 the allowed fraction of δ_{CP} values at 90% C.L. for T2K (5+5) and NO ν A (5+5) as a function of true δ_{CP} . This quantity indicates the fraction of test δ_{CP} values which lie in the allowed region for each specific value of true δ_{CP} . Hence smaller values of the allowed CP fraction signify better CP sensitivity.

The figure is plotted for true NH. The three panels correspond to test NH, test IH and a

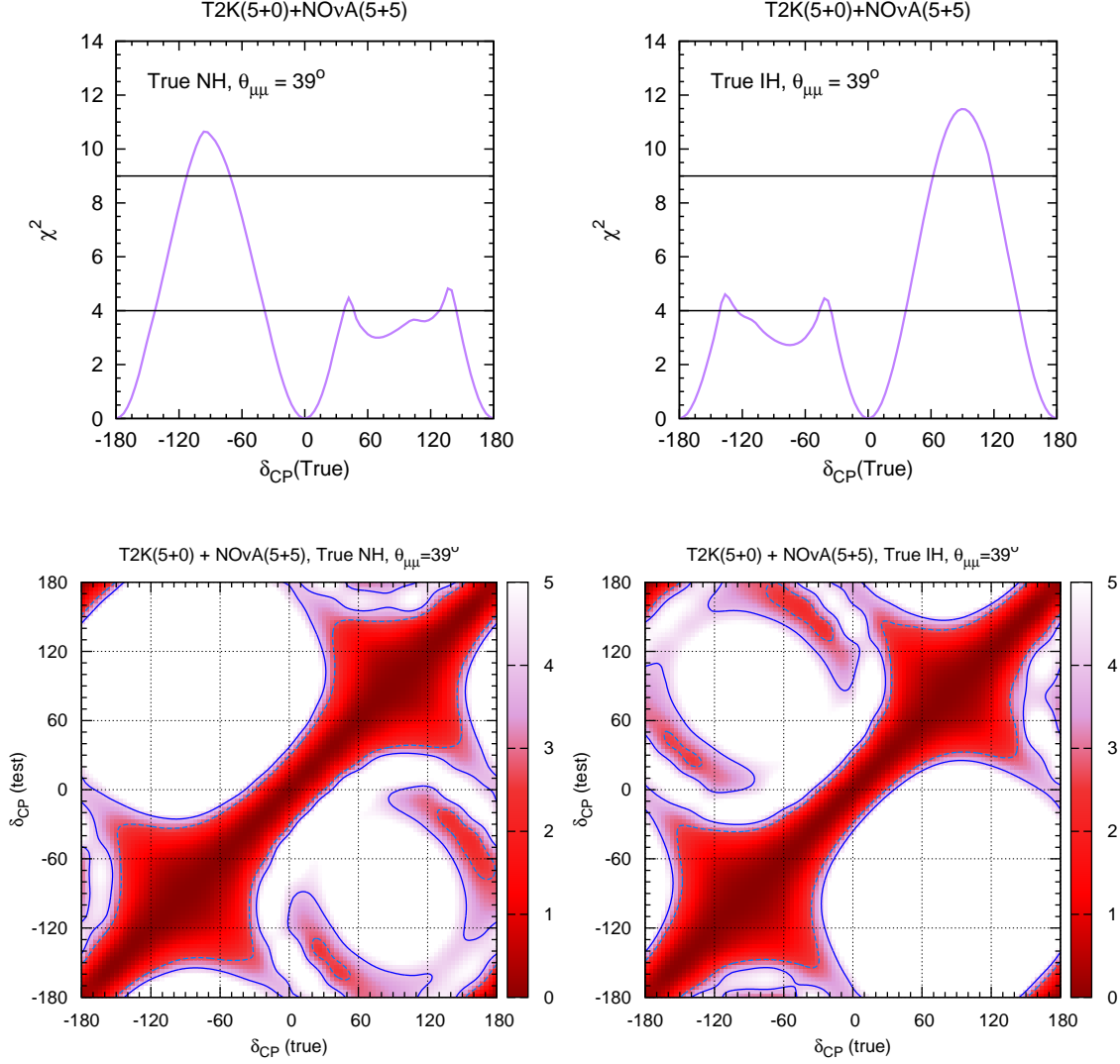


FIG. 4: CP violation discovery (upper row) and 90%/95% C.L. δ_{CP} precision (lower row) for $\text{NO}\nu\text{A (5+5)} + \text{T2K (5+0)}$ for $\theta_{\mu\mu} = 39^\circ$, $\sin^2 2\theta_{13} = 0.1$ and true NH (left panel) or IH (right panel).

marginalization over hierarchy. It is observed that for a fixed NH, $\text{NO}\nu\text{A}$ does slightly better than T2K. For test IH, $\text{NO}\nu\text{A}$ and T2K perform similarly in the unfavourable half-plane (UHP), but $\text{NO}\nu\text{A}$ is much better than T2K in the favourable half-plane (LHP) due to its superior hierarchy sensitivity. However, with a marginalization over the unknown hierarchy, $\text{NO}\nu\text{A}$ does much worse than T2K in the unfavourable half-plane.

This anomalous feature can be explained from the 90% C.L. δ_{CP} precision plots for T2K (5+5) and $\text{NO}\nu\text{A (5+5)}$ (true NH) in Fig.7. The three panels in each column correspond to test NH, test IH and marginalization over hierarchy. For fixed true and test NH (top row), T2K has a slightly

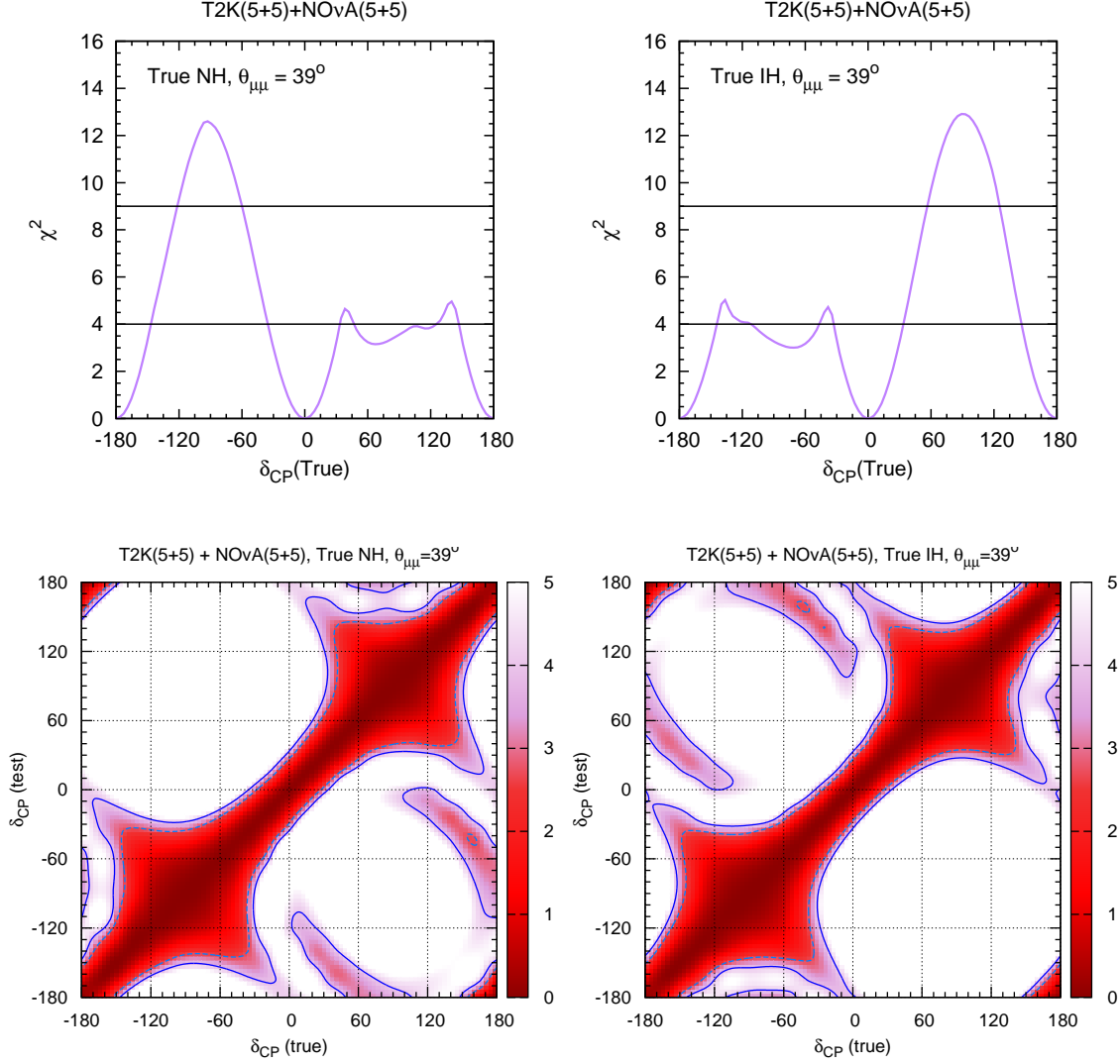


FIG. 5: CP violation discovery (upper row) and 90%/95% C.L. δ_{CP} precision (lower row) for NO ν A (5+5) + T2K (5+5) for $\theta_{\mu\mu} = 39^\circ$, $\sin^2 2\theta_{13} = 0.1$ and true NH (left panel) or IH (right panel).

larger allowed region than NO ν A. For test IH (middle row), NO ν A does much better than T2K in terms of the allowed range covered. However, the allowed region of NO ν A for test IH lies within the UHP of true δ_{CP} and LHP of test δ_{CP} , which is an excluded region for test NH. Because of these disparate allowed regions, with a marginalization over hierarchy (bottom row), NO ν A gives an allowed region along the axis as well as in the true UHP - test LHP region, increasing its allowed CP fraction. On the other hand, for T2K, there are significant overlaps between the allowed regions for test NH and test IH, and the true UHP - test LHP range remains excluded in both cases. So a marginalization over hierarchy does not cause as much of an increase in the allowed CP fraction

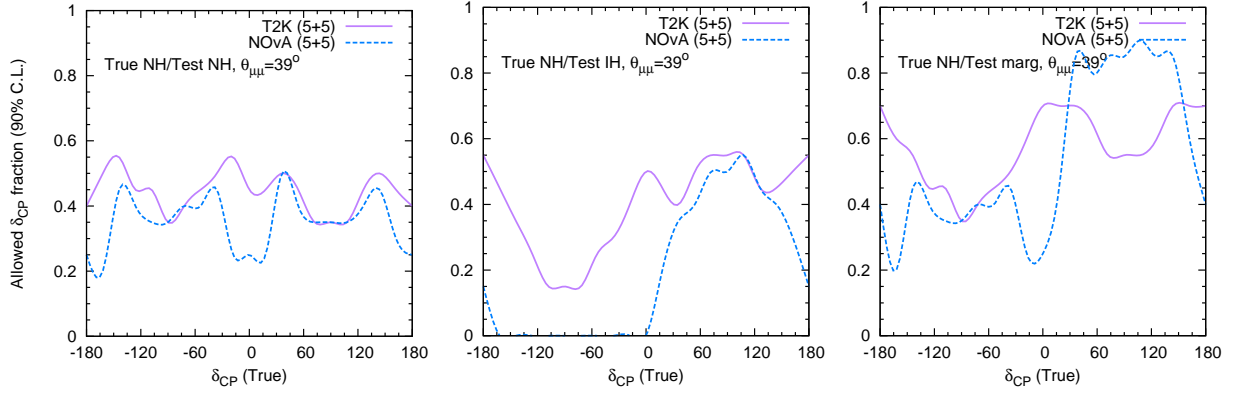


FIG. 6: Allowed CP fraction (90% C.L.) corresponding to each true δ_{CP} for NO ν A (5+5) and T2K (5+5) for $\theta_{\mu\mu} = 39^\circ$, $\sin^2 2\theta_{13} = 0.1$ and true NH, with test NH (left panel), test IH (middle panel) and marginalization over hierarchy (right panel).

for T2K as it does for NO ν A .

The reason for this difference in the behaviour of NO ν A and T2K can be seen at the level of probabilities. Fig.8 depicts the $P_{\mu e}$ energy spectrum for the T2K and NO ν A baselines for neutrinos and antineutrinos, showing the bands for NH and IH when δ_{CP} is varied over the full range. The curves for $\delta_{CP} = 90^\circ$ and -90° are highlighted. It is easy to see that due to the greater separation between the NH and IH bands for NO ν A , the true NH - test IH case shows a clear degeneracy between the two bands near true $\delta_{CP} = 90^\circ$ and test $\delta_{CP} = -90^\circ$, leading to the true UHP - test LHP allowed region in the NO ν A test IH precision figure. T2K has a much greater overlap between the NH and IH bands, but in this case, the overlap is more prominent in the regions of true UHP - test UHP and true LHP - test LHP, corresponding to the allowed areas in these ranges in the T2K test IH precision figure. Hence in spite of the smaller allowed regions for NO ν A compared to T2K especially for true NH/test IH, the location of the allowed regions leads to an anti-synergistic combination for NO ν A (5+5), giving an overall poorer CP sensitivity than T2K (5+5).

V. CP VIOLATION DISCOVERY POTENTIAL OF T2K/NO ν A : SYNERGIES AND DEPENDENCE ON PARAMETERS

In this section, we study the behaviour of the CP violation discovery potential as a function of the neutrino parameters θ_{13} , the neutrino mass hierarchy and the octant of θ_{23} . We also examine the synergy between the individual channels. The discussion of synergies and parameter dependence here is for the case T2K (5+0) + NO ν A (5+5), i.e. with a time frame till 2024.

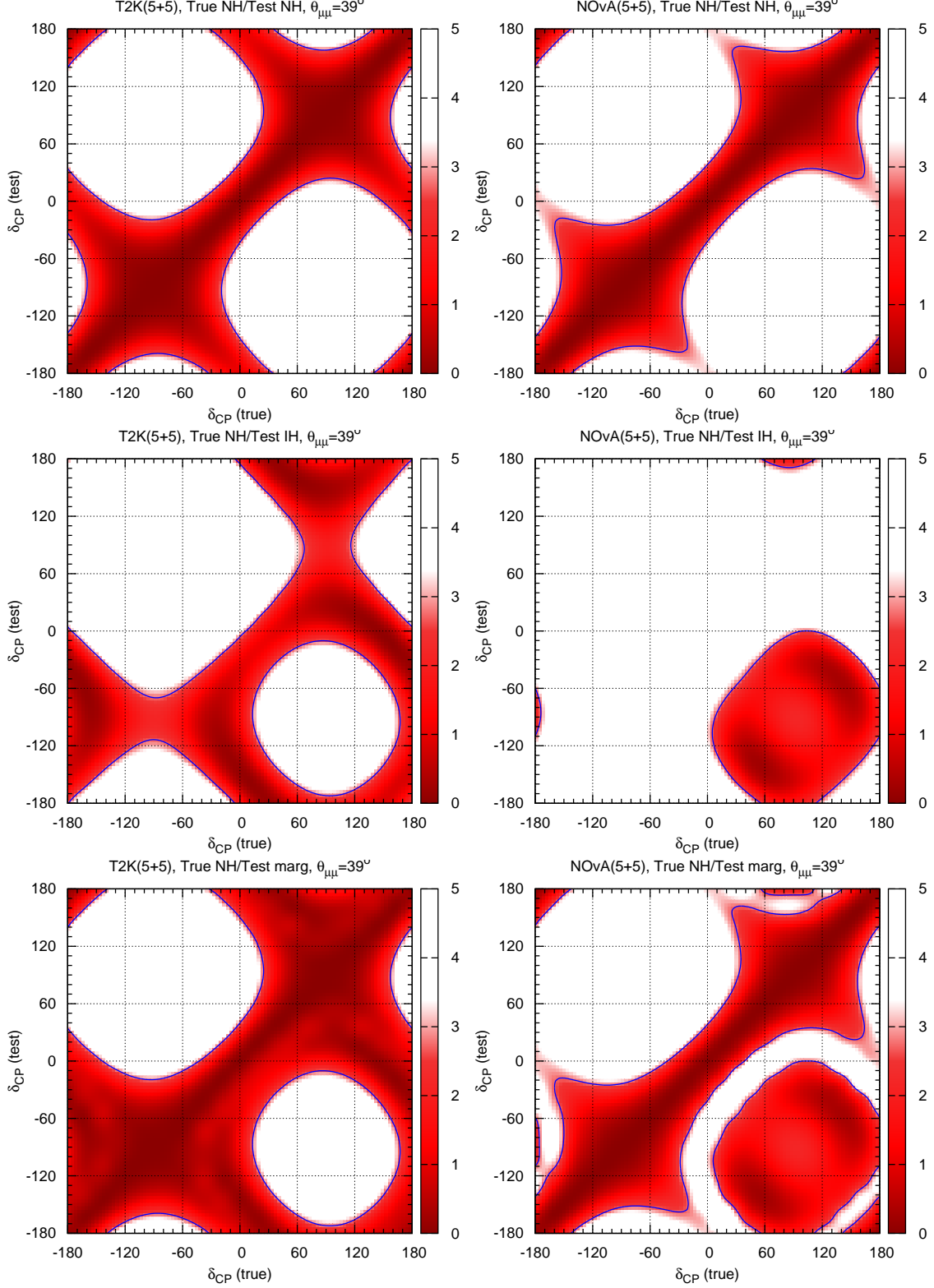


FIG. 7: 90% C.L. δ_{CP} precision for T2K (5+5) (left column) and NOvA (5+5) (right column) for $\theta_{\mu\mu} = 39^\circ$, $\sin^2 2\theta_{13} = 0.1$ and true NH. The three panels in each column correspond to test NH, test IH and marginalization over hierarchy.

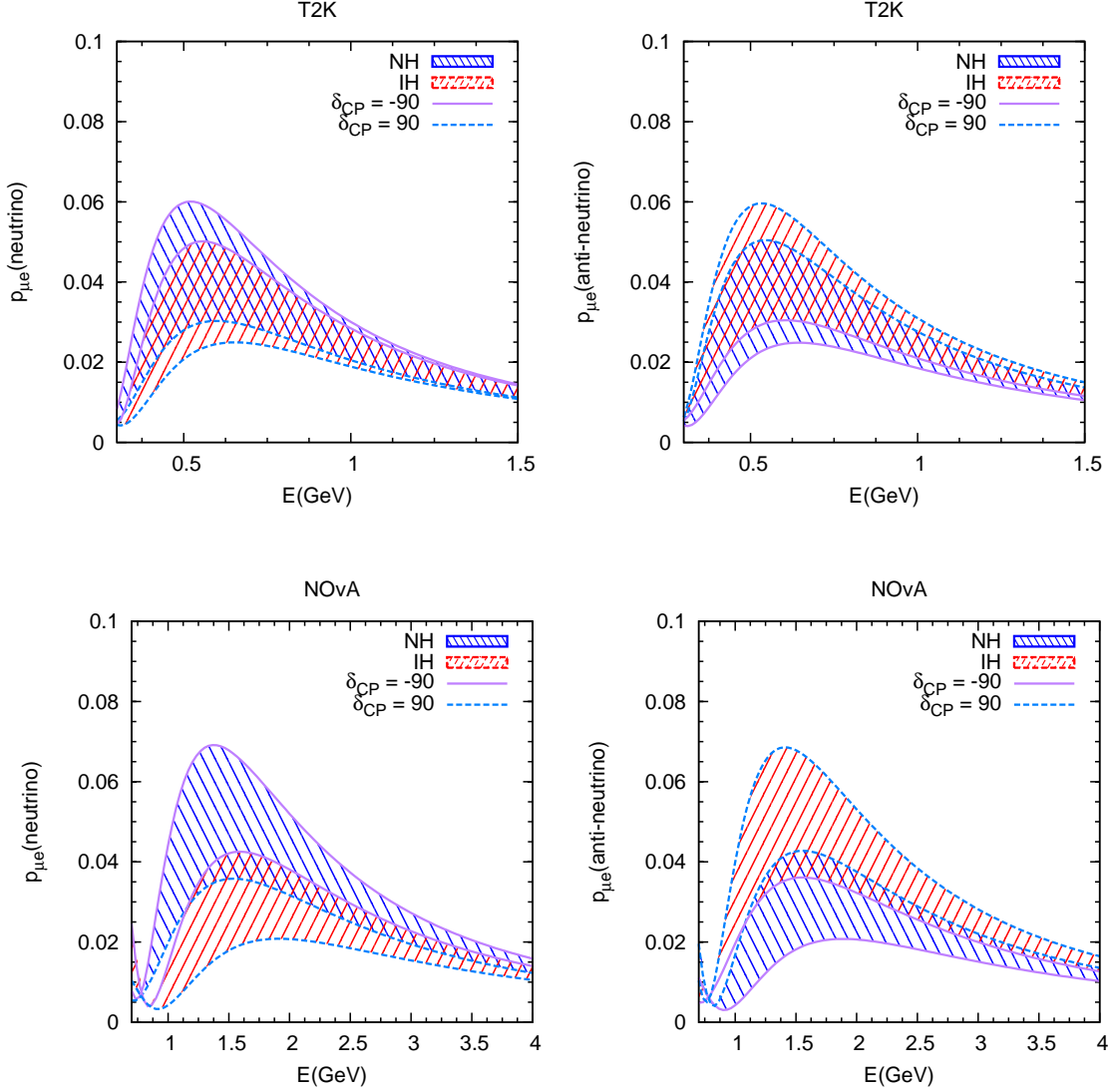


FIG. 8: $P_{\mu e}$ energy spectrum for T2K (upper row) and NO ν A (lower row) for neutrinos (left panel) and antineutrinos (right panel), showing the bands for NH and IH when δ_{CP} is varied over the full range. The curves for $\delta_{CP} = 90^\circ$ and -90° are highlighted.

A. Synergy between appearance and disappearance channels of T2K/NO ν A :

The event rates in T2K and NO ν A get contributions from both $P_{\mu\mu}$ and $P_{\mu e}$ channels. Due to the different behaviours of the two channels as a function of δ_{CP} and other oscillation parameters, there is a synergy between them which leads to an enhancement of the CP violation discovery potential of the combination. In Figure 9, the CP violation discovery is plotted as a function of true δ_{CP} for the appearance and disappearance channels of NO ν A and T2K for $\theta_{\mu\mu}^{tr} = 39^\circ$, $\sin^2 2\theta_{13}^{tr} = 0.1$ and true NH. The following features can be observed:

1. The CP violation discovery potential principally arises from the appearance channel of NO ν A/T2K, which is a function of $P_{\mu e}$, owing to its dependence on the quantity $\cos(\Delta + \delta_{CP})$ in the sub-leading term of Eq.1 as discussed in Section II. The disappearance channel offers a weaker δ_{CP} sensitivity through a sub-leading dependence on $\cos \delta_{CP}$ [40]. The blue curve shows that by itself, the disappearance channel ($P_{\mu\mu}$) has negligible discovery potential.
2. Due to the different behaviours of the two channels as a function of δ_{CP} and other oscillation parameters, there is a synergy between them which leads to an enhancement of the CP violation discovery potential of the combination. $P_{\mu e}$ is a function of both $\sin \delta_{CP}$ and $\cos \delta_{CP}$ while $P_{\mu\mu}$ depends only on $\cos \delta_{CP}$. From the green curve, it can be seen that the discovery potential of the combination is significantly greater than the sum of the discovery χ^2 of the individual channels.
3. Both NO ν A and T2K experience this synergy between the appearance and disappearance channels. In addition, there is a further enhancement of the discovery potential when the two experiments are combined, as discussed in the previous section.

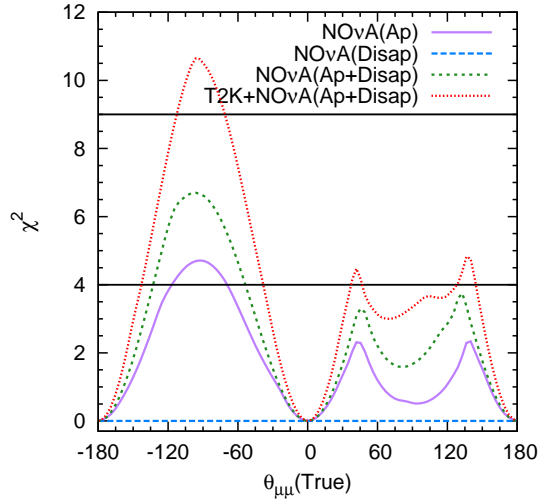


FIG. 9: CP violation discovery as a function of true δ_{CP} for appearance(ap) and disappearance(disap) channels of NO ν A (5+5) and T2K (5+0) for $\theta_{\mu\mu}^{tr} = 39^\circ$, $\sin^2 2\theta_{13}^{tr} = 0.1$ and true NH.

B. Dependence on θ_{13} :

The behaviour of CP sensitivity as a function of θ_{13} can be understood by looking at the θ_{13} -dependence of the $\nu_\mu \rightarrow \nu_e$ oscillation probability $P_{\mu e}$. As seen in Eqn. 1, $P_{\mu e}$ has a leading order term $\sim \sin^2 \theta_{13}$ that is independent of δ_{CP} , and a sub-leading term $\sim \sin 2\theta_{13}$ that is a function of δ_{CP} . In calculating CP sensitivity χ^2 , the leading order δ_{CP} -independent term cancels out from the true and test spectra in the numerator, but remains in the denominator. For illustrative purposes, the χ^2 can be expressed as

$$\chi^2 \sim \frac{P(\delta_{CP}) \sin^2 2\theta_{13}}{Q \sin^2 \theta_{13} + R(\delta_{CP}) \sin 2\theta_{13}}, \quad (9)$$

where P, Q, R are functions of the other oscillation parameters apart from δ_{CP} and θ_{13} . It is easy to show that for small values of θ_{13} , $\chi^2 \sim \theta_{13}$ which is an increasing function. It is also straightforward to consider the other limit, where θ_{13} is close to 90° . In this limit, $\chi^2 \sim (90^\circ - \theta_{13})^2$ which decreases with θ_{13} . This feature can be understood qualitatively by noting that the leading order term is independent of δ_{CP} and therefore acts as a background to the CP signal [22]. Therefore, CP sensitivity initially increases with θ_{13} , peaks at an optimal value, and then decreases with θ_{13} . These features are reflected in Fig.10 where we plot the CP violation discovery potential of NO ν A + T2K as a function of $\sin^2 2\theta_{13}^{tr}$ for two maximally CP-violating values of true δ_{CP} . We assume $\theta_{\mu\mu}^{tr} = 39^\circ$ and a fixed normal mass hierarchy. A marginalization over θ_{13} is done in the left panel and θ_{13} is fixed to its true values in the right panel. It can be seen that the discovery χ^2 rises for very small values of $\sin^2 2\theta_{13}$ and reaches its highest value in the range $\sin^2 2\theta_{13} \sim 0.08 - 0.2$ before starting to drop off gradually. The vertical lines denote the current θ_{13} range ($\sin^2 2\theta_{13} = 0.07 - 0.13$). This figure shows that the range of θ_{13} that nature has provided us with is a fortuitous one, since it happens to lie in a region where the sensitivity to CP violation is maximum with such experiments.

Fig.11 depicts the CP violation discovery as a function of true δ_{CP} for NO ν A + T2K (true NH, θ_{13} and hierarchy marginalized, $\theta_{\mu\mu}^{tr} = 39^\circ$) for two values of $\sin^2 2\theta_{13}^{tr}$ at the lower and higher end of its present range and two values θ_{13} prior. It can be seen that in the favourable half-plane of δ_{CP}^{tr} , there is a slight increase in the χ^2 with an increase in θ_{13}^{tr} in this range, as can be predicted from Fig.10. In the unfavourable half-plane, there is again a complicated dependence of the discovery χ^2 on the intrinsic CP violation discovery of the experiments as well as their hierarchy sensitivity, and since the latter increases significantly with θ_{13} , we observe a more definite improvement of the overall discovery potential with increasing θ_{13} .

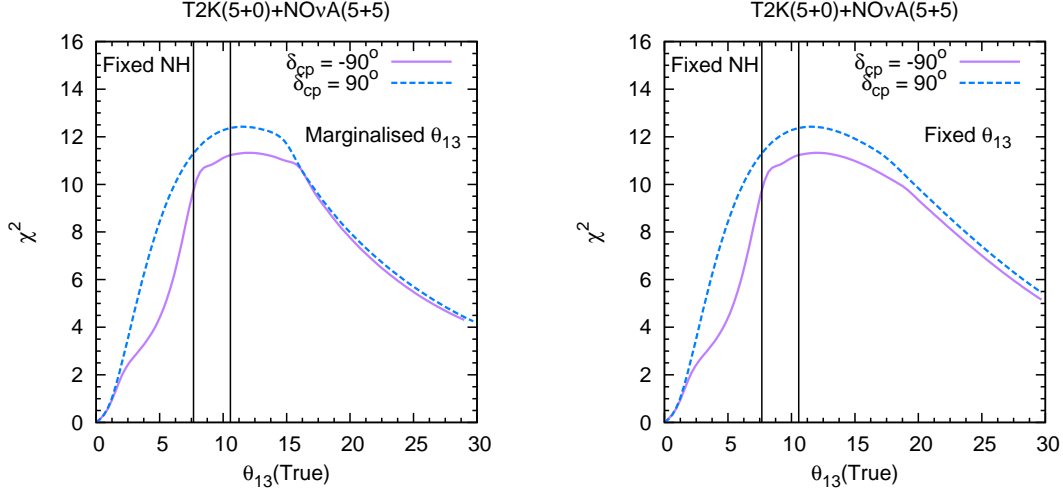


FIG. 10: CP violation discovery potential of NO ν A + T2K as a function of true θ_{13} for different values of true δ_{CP} . $\theta_{\mu\mu}^{tr} = 39^\circ$ and a fixed NH is assumed. θ_{13} is marginalized in the left panel and fixed in the right panel.

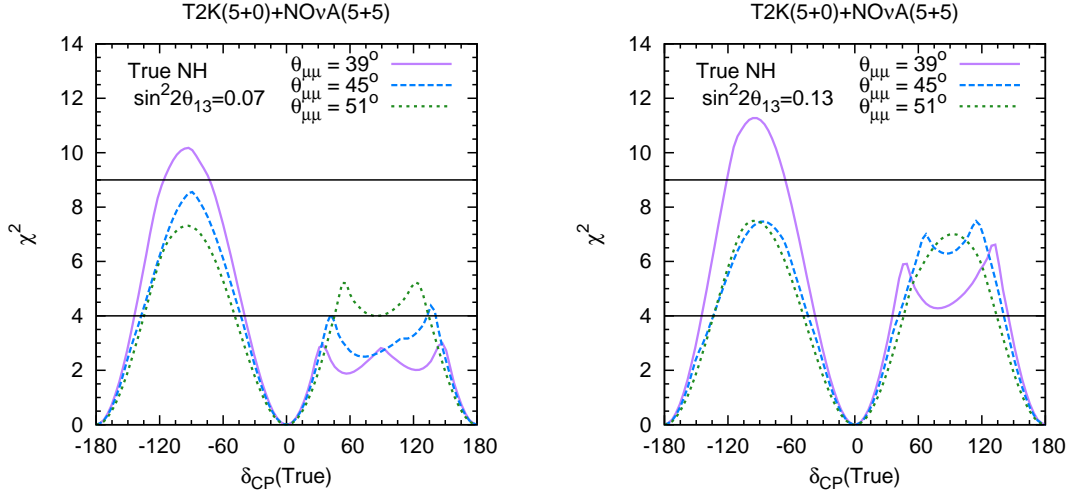


FIG. 11: CP violation discovery as a function of true δ_{CP} for NO ν A + T2K for three values of $\theta_{\mu\mu}^{tr}$, two values of $\sin^2 2\theta_{13}^{tr} = 0.07, 0.13$ and true NH, with a marginalization over the hierarchy and θ_{13} .

C. Dependence on the neutrino mass hierarchy:

This aspect has been discussed in detail in [29]. Fig.12 shows the CP violation discovery as a function of true δ_{CP} for NO ν A + T2K for three values of $\theta_{\mu\mu}^{tr}$, $\sin^2 2\theta_{13}^{tr} = 0.1$ and true NH (left panel) or IH (right panel). As expected, there is a drop in the discovery χ^2 in the unfavourable

half-plane in each case, i.e. in the UHP for true NH and in the LHP for true IH. In these regions, the discovery minima occur with the wrong hierarchy due to the hierarchy- δ_{CP} degeneracy, and the discovery χ^2 is a sum of the intrinsic discovery potential and the hierarchy sensitivity of NO ν A +T2K [29].

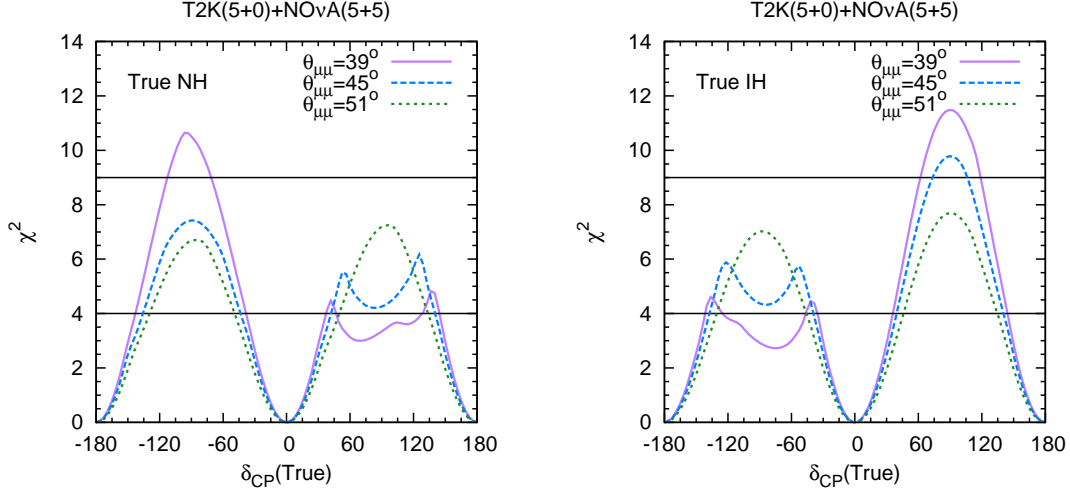


FIG. 12: CP violation discovery as a function of true δ_{CP} for NO ν A +T2K for three values of $\theta_{\mu\mu}$, $\sin^2 2\theta_{13} = 0.1$ and true NH (left panel) or IH (right panel).

D. Dependence on $\theta_{\mu\mu}$ and octant:

In Fig.12, we can also observe the dependence of the CP violation discovery χ^2 on the true value of $\theta_{\mu\mu}$. When true δ_{CP} lies in the favourable half-plane, the discovery potential decreases with increasing $\theta_{\mu\mu}$ in the current allowed range of $\theta_{\mu\mu}$. In the unfavourable half-plane, the behaviour is more complicated since the discovery minima lie in the wrong-hierarchy region for part of the range, and the hierarchy sensitivity adds to the discovery χ^2 . The hierarchy sensitivity is directly proportional to $\theta_{\mu\mu}$, and therefore the overall CP violation discovery potential in these regions also increases with $\theta_{\mu\mu}$.

As seen in Eqn. 1, $P_{\mu e}$ has a leading order δ_{CP} independent term $\sim \sin^2 \theta_{\mu\mu}$ and a sub-leading δ_{CP} dependent term $\sim \sin 2\theta_{\mu\mu}$. This is similar to the θ_{13} behaviour. Thus for smaller values of $\theta_{\mu\mu}$ the χ^2 is expected to rise, reaching a peak at an intermediate value of $\theta_{\mu\mu}$ and decreasing thereafter. This is reflected in the left panel of fig.13 where the CP violation discovery potential of NO ν A +T2K is shown as a function of true $\theta_{\mu\mu}$. This plot is drawn for two maximally CP-violating

values of true δ_{CP} , $\sin^2 2\theta_{13}^{tr} = 0.1$ and a fixed NH with test $\theta_{\mu\mu}$ fixed to its true value. The vertical lines give the present 3σ range of $\theta_{\mu\mu}$ ($\theta_{\mu\mu} = 35^\circ - 55^\circ$). Therefore, as we increase $\theta_{\mu\mu}$ in its allowed range, we see a drop of sensitivity.

The right panel of Fig. 13 is obtained by marginalizing over the octant i.e assuming no prior knowledge of the octant in which $\theta_{\mu\mu}$ lies. We find that for $\theta_{\mu\mu}^{tr} < 40^\circ$ or $> 49^\circ$, there is no effect of a marginalization over the octant. This is because the octant sensitivity of $\text{NO}\nu\text{A} + \text{T2K}$ is good enough (at least 2σ) in this range of $\theta_{\mu\mu}^{tr}$ to rule out CP discovery solutions in the wrong octant [44]. The octant χ^2 adds to the CP discovery χ^2 in the wrong octant and excludes any minima occurring in that region. For $40^\circ < \theta_{\mu\mu}^{tr} < 49^\circ$, the octant sensitivity of $\text{NO}\nu\text{A} + \text{T2K}$ is not high enough to exclude wrong-octant solutions, and we see a wiggle in the discovery χ^2 curves signaling the octant- δ_{CP} degeneracy. The behaviour is different for $\delta_{CP}^{tr} = \pm 90^\circ$, since the LHP is favourable for resolving the octant- δ_{CP} degeneracy for true HO and the UHP is favourable for true LO (in the neutrino mode, which gives the predominant contribution in these results). This is illustrated in Fig.14, where the discovery potential of $\text{NO}\nu\text{A} + \text{T2K}$ is plotted as a function of true δ_{CP} for $\theta_{\mu\mu}^{tr} = 43^\circ$ (left panel) and 49° (right panel) with and without a marginalization over the octant. $\sin^2 2\theta_{13}^{tr} = 0.1$ and a fixed NH is assumed. These values of $\theta_{\mu\mu}^{tr}$ lie within the range of unresolved octant- δ_{CP} degeneracy, which shows up as a drop in the curve in the LHP for $\theta_{\mu\mu}^{tr} = 43^\circ$ and in the UHP for $\theta_{\mu\mu}^{tr} = 49^\circ$ when the octant is assumed to be unknown, as expected from the above argument. The favourable half-plane in each case suffers from no degeneracy. We also see that the drop due to the octant degeneracy is greater in the case of $\theta_{\mu\mu}^{tr} = 43^\circ$ than for 49° since the former value lies in the central part of the degenerate region, while the latter is at the edge.

VI. CP VIOLATION DISCOVERY AND δ_{CP} PRECISION WITH COMBINED $\text{NO}\nu\text{A}$, T2K AND ATMOSPHERIC NEUTRINOS

In general, the CP sensitivity of atmospheric neutrino experiments are limited by the finite detector resolutions. In particular, the angular resolutions need to be very good to have any intrinsic CP sensitivity from these experiments [29, 66, 67]. It has been highlighted in [29], that in spite of this limitation the atmospheric neutrino experiments can play a crucial role in discovering CP violation in combination with the current generation LBL experiments T2K and $\text{NO}\nu\text{A}$. The main reason for this is the ability of the atmospheric neutrino experiments to lift the hierarchy- δ_{CP} degeneracy by excluding discovery χ^2 minima occurring with the wrong hierarchy in the unfavourable half-plane of δ_{CP}^{tr} . This is achieved due to the significant and largely δ_{CP} -independent

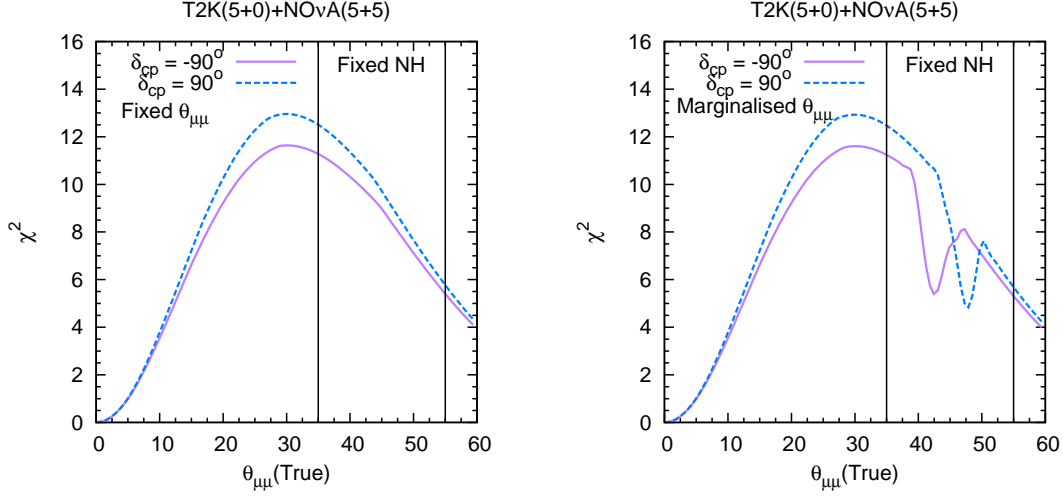


FIG. 13: CP violation discovery potential of NO ν A + T2K as a function of true $\theta_{\mu\mu}$ for two maximally CP-violating values of true δ_{CP} . $\sin^2 2\theta_{13}^{tr} = 0.1$ and a fixed NH is assumed. The $\theta_{\mu\mu}$ octant is fixed in the left panel and marginalized in the right panel.

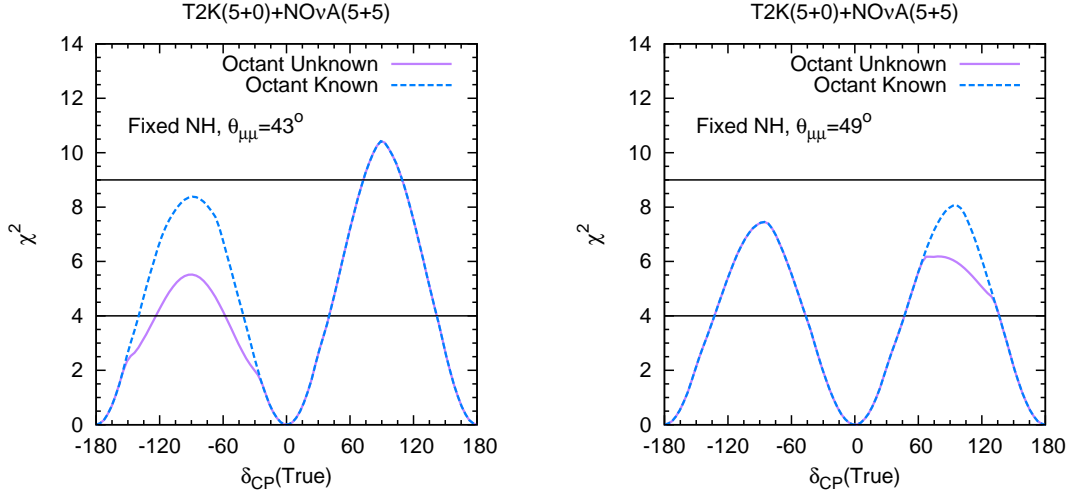


FIG. 14: CP violation discovery potential of NO ν A + T2K as a function of true δ_{CP} for $\theta_{\mu\mu}^{tr} = 43^\circ$ (left panel) and 49° (right panel), with and without a marginalization over the octant. $\sin^2 2\theta_{13}^{tr} = 0.1$ and a fixed NH is assumed.

hierarchy sensitivity of atmospheric neutrino experiments. This was demonstrated in in [29] taking ICAL@INO as the atmospheric neutrino detector. In this work we do a combined study for T2K + NO ν A + ICAL with different exposures and for both the CP violation discovery potential and the δ_{CP} precision.

A. CP sensitivity of ICAL

In this sub-section we explore some details of the CP sensitivity of atmospheric neutrino experiments. The main issue here is that the atmospheric neutrinos come from all directions. Hence these experiments face a further challenge of accurately reconstructing the direction apart from the energy. We investigate how the intrinsic CP sensitivity of atmospheric neutrinos depend on the energy and angular resolutions and how much sensitivity can be achieved for an ideal detector.

In Fig.15 the CP violation discovery potential of ICAL is plotted as a function of the energy and angular resolution. The curve for angular(energy) resolution is plotted by varying the respective smearing widths between $3^\circ - 15^\circ$ ($3\% - 15\%$) while holding the energy(angular) resolution fixed at $10\%(10^\circ)$. The figure illustrates the significant role played by the angular resolution of an atmospheric neutrino detector in its CP sensitivity. With present realistic values of detector smearing ($15\%, 15^\circ$), the CP sensitivity of such an experiment is washed out by averaging over bins in energy and direction, due to the coupling between δ_{CP} and $\Delta = \Delta_{31}L/4E$ in the term $\cos(\delta_{CP} + \Delta)$ in $P_{\mu e}$ [29]. With a hypothetical improved angular resolution of 3° , the CP violation discovery χ^2 may reach values close to 1, going up to 5 for ideal detector resolutions in both angle and energy.

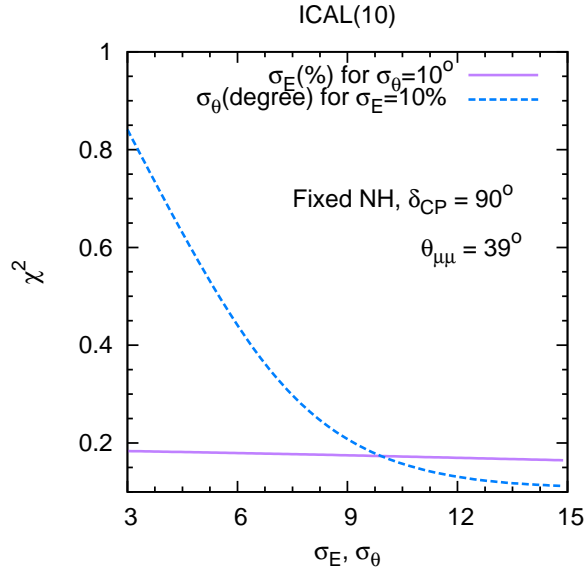


FIG. 15: CP violation discovery potential of ICAL as a function of the detector energy and angular resolutions for $\delta_{CP}^{tr} = 90^\circ$. $\theta_{\mu\mu}^{tr} = 39^\circ$ and a true NH is assumed.

B. CP sensitivity of T2K (5+0) with NO ν A (3+3) or (5+5) and ICAL 5 years (2024) or 10 years (2028)

Fig.16 shows the CP violation discovery χ^2 and 90%/95% C.L. δ_{CP} precision for NO ν A (5+5) + T2K (5+0) + ICAL (5 years). The discovery χ^2 is also given for NO ν A (3+3). for $\theta_{\mu\mu} = 39^\circ$, $\sin^2 2\theta_{13} = 0.1$, true NH (left panel) and true IH (right panel). Fig.17 plots the CP violation discovery for NO ν A (5+5) + T2K (5+0) with ICAL (10 years). The discovery plots show that with the addition of 5 years of ICAL data, while the discovery χ^2 in the favourable half-planes is unchanged compared to Fig.4 as expected, there is a rise of about 3-4 in the χ^2 values over a significant range in the unfavourable half-planes. The figure tells us that the unfavourable half-plane still exhibits a hierarchy- δ_{CP} degeneracy and has discovery minima with the wrong hierarchy, but the combination of the hierarchy sensitivity of ICAL (5 years) raises the discovery potential to about 2.5σ over the central part of the unfavourable half-plane for the NO ν A (5+5) case, i.e. in the range $-120^\circ < \text{true } \delta_{CP} < -60^\circ$ (true IH) or $60^\circ < \text{true } \delta_{CP} < 120^\circ$ (true NH). With NO ν A (3+3), the discovery potential reaches up to 2.5σ for maximal CP violation in both half-planes when ICAL 5 years data is added. From Fig.17, it can be seen that 10 years of ICAL data provides a complete resolution of the hierarchy- δ_{CP} degeneracy and the discovery potential goes up to 3σ for maximal CP violation in both favourable and unfavourable half-planes.

Regarding the δ_{CP} precision, it may be recalled from Fig.4 (lower row) that with NO ν A (5+5) + T2K (5+0) alone, the 90%/95% C.L. allowed regions include some islands in the off-axis region, i.e. with δ_{CP}^{tr} in the UHP and δ_{CP}^{test} in the LHP for true NH and vice versa for true IH. These correspond to the CP minima occurring with the wrong hierarchy due to the hierarchy- δ_{CP} degeneracy. From the precision plots in Fig.16, it can be observed that these wrong-hierarchy solutions go away at both 90% and 95% C.L. when atmospheric neutrino information from ICAL (5 years) is combined, since this degeneracy is resolved by the addition of hierarchy sensitivity from ICAL. Thus the combination of atmospheric neutrino experiments with NO ν A /T2K can aid the potential for δ_{CP} measurement of the long-baseline experiments by curtailing the allowed range, and for this purpose ICAL data of 5 years is enough to exclude the wrong-hierarchy solutions up to 95% C.L. or about 2σ .

We also study what happens to the octant- δ_{CP} degeneracy when ICAL is combined with NO ν A and T2K. Fig.18 shows the CP violation discovery potential of NO ν A (5+5) + T2K (5+0) with and without ICAL (10 years) as a function of true $\theta_{\mu\mu}$ for true $\delta_{CP} = \pm 90^\circ$ for $\sin^2 2\theta_{13}^{tr} = 39^\circ$ and a fixed NH, with a marginalization over $\theta_{\mu\mu}$. Comparing with Fig.13, we see that the wiggle

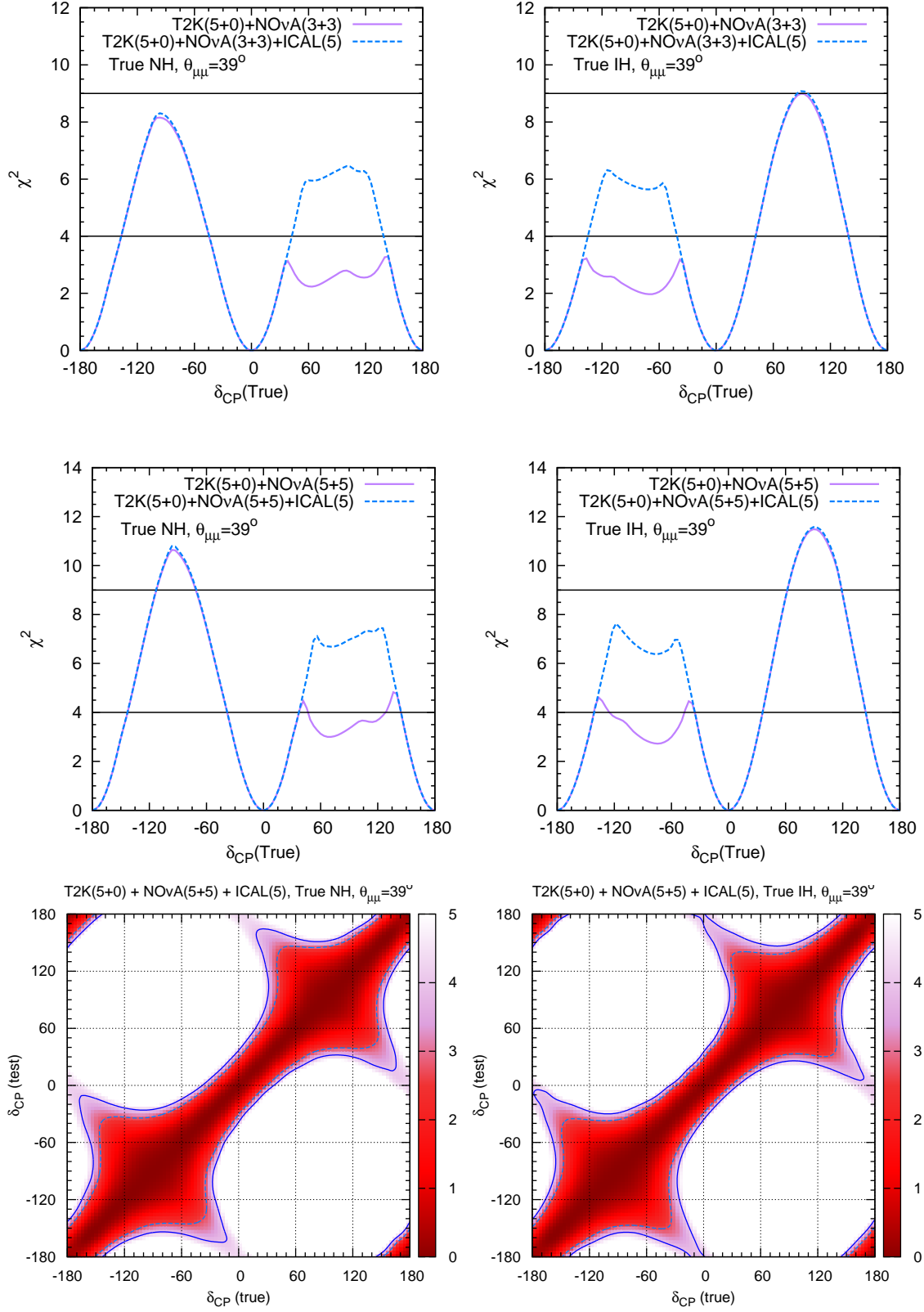


FIG. 16: CP violation discovery (upper row) and 90 %/95 % δ_{CP} precision (lower row) for NO ν A (5+5) +T2K (5+0) + ICAL (5 years) for $\theta_{\mu\mu} = 39^\circ$, $\sin^2 2\theta_{13} = 0.1$ and true NH (left panel) or IH (right panel).

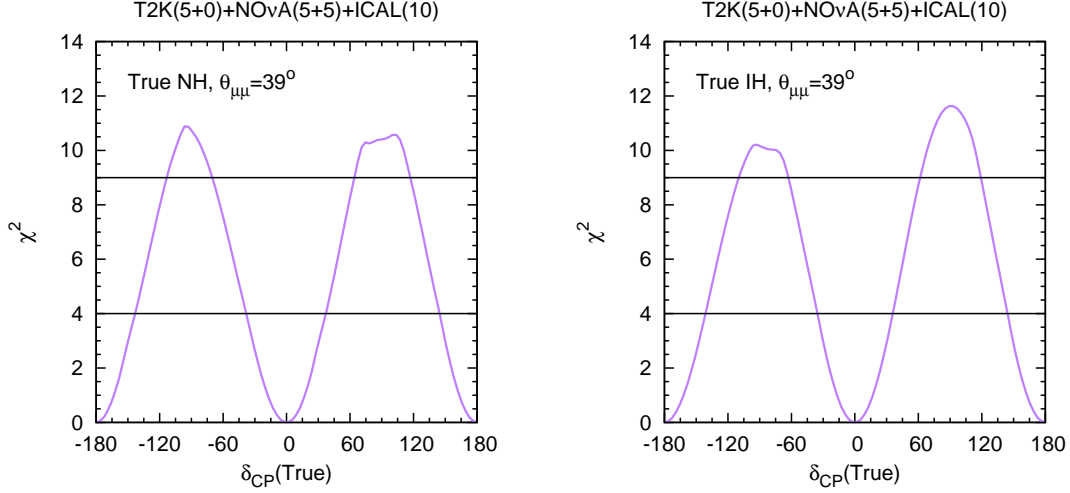


FIG. 17: CP violation discovery for NO ν A (5+5) + T2K (5+0) + ICAL (10 years) for $\theta_{\mu\mu} = 39^\circ$, $\sin^2 2\theta_{13} = 0.1$ and true NH (left panel) or IH (right panel).

in the $40^\circ < \theta_{\mu\mu}^{tr} < 49^\circ$ range corresponding to the octant- δ_{CP} degeneracy is reduced in amplitude and restricted to the range $41^\circ < \theta_{\mu\mu}^{tr} < 48^\circ$ when ICAL data is added. In Fig.19, the discovery potential of NO ν A + T2K with and without ICAL (10 years) is plotted as a function of true δ_{CP} for $\theta_{\mu\mu}^{tr} = 43^\circ$ (left panel) and 49° (right panel) with and without a marginalization over the octant, for $\sin^2 2\theta_{13}^{tr} = 0.1$ and a fixed NH. These values of $\theta_{\mu\mu}^{tr}$ lie within the range of unresolved octant- δ_{CP} degeneracy, even with the combination of ICAL, but an improvement in the discovery χ^2 is seen in the unfavourable half-plane in each case when ICAL is added. Since the drop due to the octant degeneracy is greater for $\theta_{\mu\mu}^{tr} = 43^\circ$ than for 49° , the addition of ICAL data entirely overcomes the degeneracy and compensates for the drop in the 49° case, while for 43° there is only a partial improvement in the χ^2 even when ICAL data is added.

The effect of ICAL information on the octant- δ_{CP} degeneracy is more modest than that for the hierarchy- δ_{CP} degeneracy since the octant sensitivity of ICAL is not as good as its hierarchy sensitivity [44]. It is still helpful to an extent since, like the hierarchy sensitivity, the octant sensitivity is nearly independent of δ_{CP} .

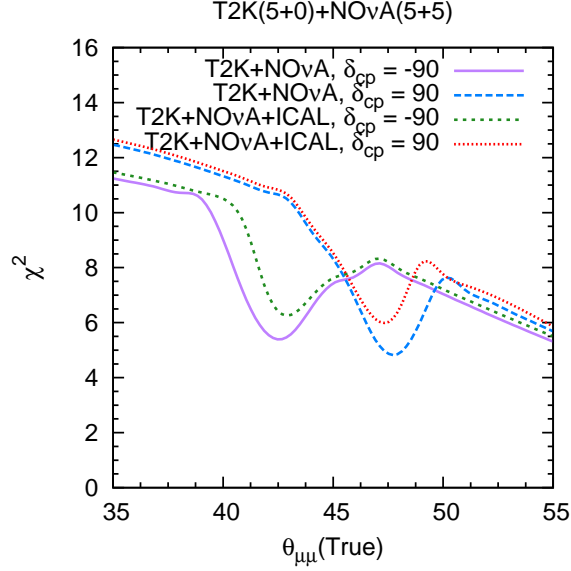


FIG. 18: CP violation discovery potential of NO ν A (5+5) + T2K (5+0) + ICAL (10 years) as a function of true $\theta_{\mu\mu}$ for two maximally CP-violating values of true δ_{CP} . $\sin^2 2\theta_{13}^{tr} = 0.1$ and a fixed NH is assumed and $\theta_{\mu\mu}$ is marginalized over both octants.

C. CP sensitivity of T2K (5+5) with NO ν A (5+5) and ICAL 5 years (2024) or 10 years (2028)

Finally, we examine the benefits of adding ICAL to the projected combination of T2K (5+5) + NO ν A (5+5). Fig.5 showed that while this combination provides good discovery potential ($> 3\sigma$) over the central part of the favourable half-plane, the unfavourable half-plane still suffers from the hierarchy- δ_{CP} degeneracy and barely reaches a discovery potential of 2σ over its central region. Further, the wrong-hierarchy solutions in the δ_{CP} precision figure get ruled out at 90% C.L. but not at 95% C.L.

In Fig.20 we plot the CP violation discovery and 95% C.L. δ_{CP} precision for NO ν A (5+5) + T2K (5+5) + ICAL (5 years). Fig.21 depicts the discovery potential for ICAL (10 years). The figures illustrate that with the addition of 5 years of ICAL data, the discovery potential in the unfavourable half-plane is improved to about 2.7σ over the range $-130^\circ < \text{true } \delta_{CP} < -50^\circ$ (true IH) or $50^\circ < \text{true } \delta_{CP} < 130^\circ$ (true NH), even though the hierarchy- δ_{CP} degeneracy is still present. The favourable half-plane, as expected, is unaffected by the addition of ICAL. Also, the small off-axis allowed regions at 95% C.L. in the precision plot for T2K (5+5) + NO ν A (5+5) get excluded when ICAL (5 years) is added. Hence the combination of ICAL constrains δ_{CP} with a higher level

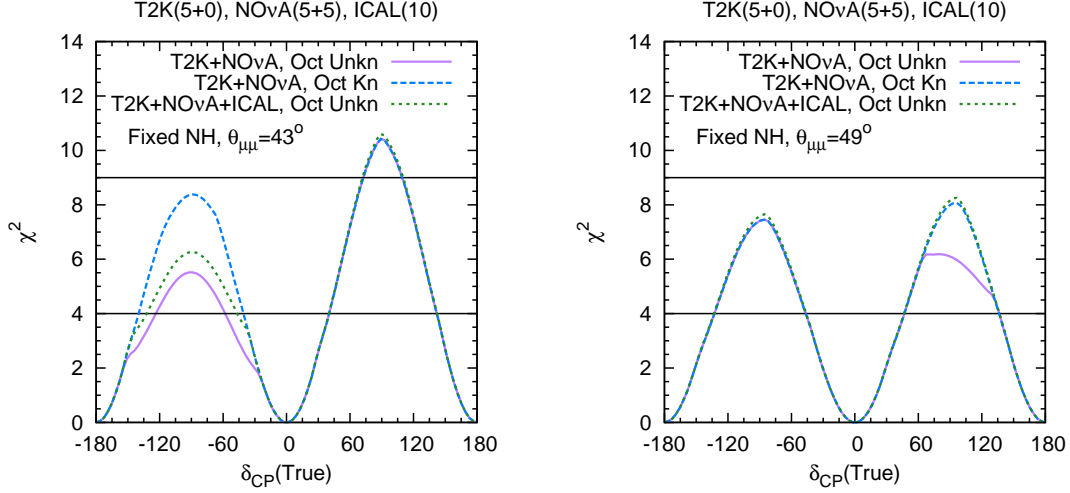


FIG. 19: CP violation discovery potential of $\text{NO}\nu\text{A}$ (5+5) + T2K (5+0) + ICAL (10 years) as a function of true δ_{CP} for $\theta_{\mu\mu}^{tr} = 43^\circ$ (left panel) and 49° (right panel), with and without a marginalization over the octant. $\sin^2 2\theta_{13}^{tr} = 0.1$ and a fixed NH is assumed.

of sensitivity. With 10 years of ICAL data, the hierarchy- δ_{CP} degeneracy is fully resolved and the discovery potential of the $\text{NO}\nu\text{A} + \text{T2K} + \text{ICAL}$ combination achieves values above 3σ over the ranges $-120^\circ < \text{true } \delta_{CP} < -60^\circ$ as well as $60^\circ < \text{true } \delta_{CP} < 120^\circ$, i.e. in both the favourable and unfavourable half-planes for both hierarchies. Thus the addition of ICAL can provide a more consistent signature of CP violation and a more constrained measurement of δ_{CP} .

VII. CONCLUSIONS

Measuring CP violation in the lepton sector is one of the most challenging problems today. We have performed a systematic chronological study of the CP sensitivity of the current and upcoming long-baseline experiments T2K and $\text{NO}\nu\text{A}$ and the atmospheric neutrino experiment with a prototype of ICAL@INO. We analyze the synergies between these set-ups which may aid in CP violation discovery and a precision measurement of δ_{CP} . This has been done for different combinations of these experiments which will be achievable at progressive points in time in the near future. The main role of the atmospheric data is to rule out the wrong hierarchy solutions which increases the CP sensitivity in the unfavourable parameter regions for T2K/ $\text{NO}\nu\text{A}$. Usually the analysis of CP sensitivity is done assuming the hierarchy/octant to be known –in which case the wrong hierarchy/wrong octant solutions are excluded a priori. We show how a realistic atmospheric

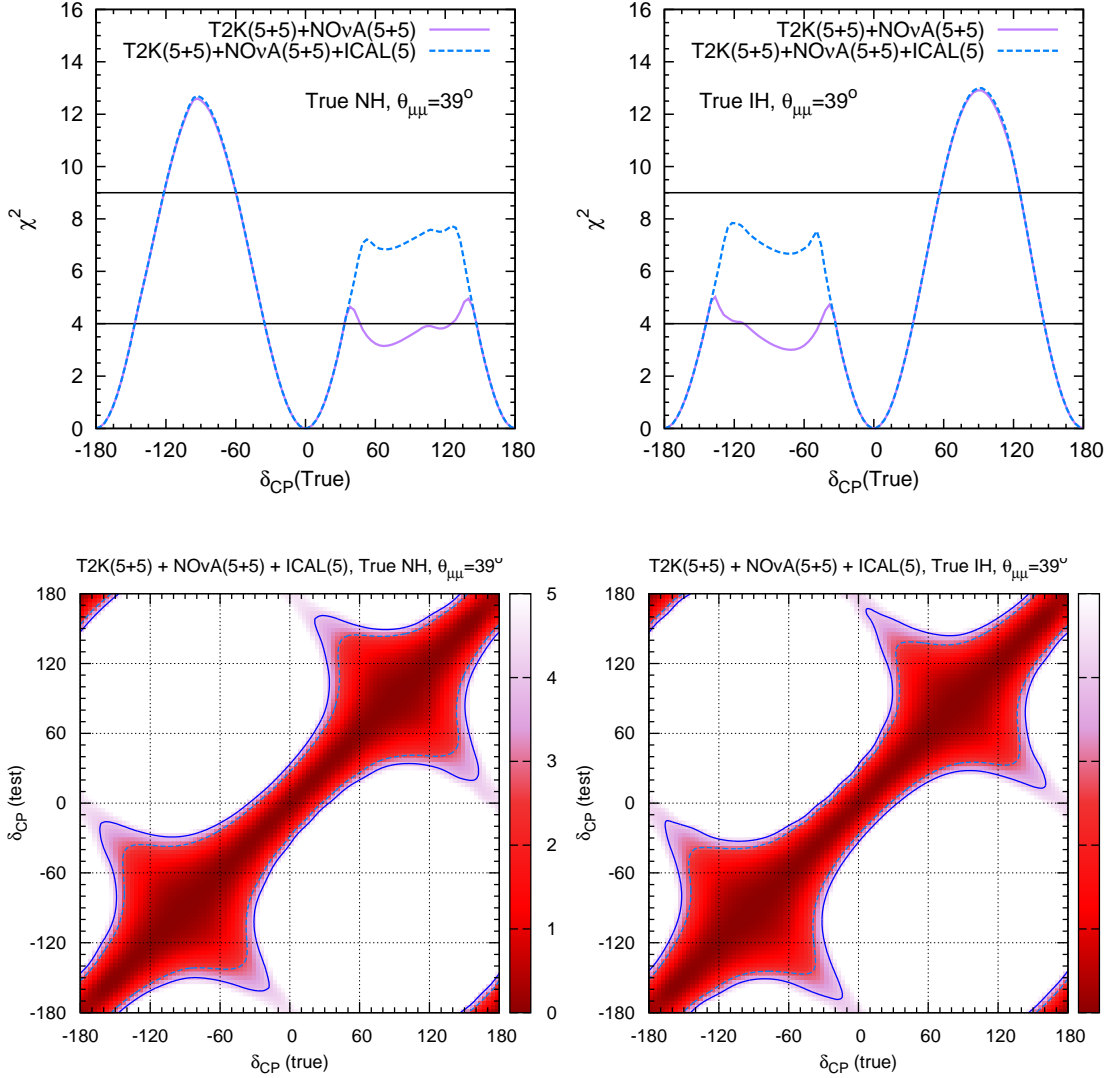


FIG. 20: CP violation discovery (upper row) and 90%/95% C.L. δ_{CP} precision (lower row) for NOνA (5+5) +T2K (5+5) + ICAL (5 years) for $\theta_{\mu\mu} = 39^\circ$, $\sin^2 2\theta_{13} = 0.1$ and true NH (left panel) or IH (right panel).

neutrino experiment can achieve this and quantify the exposure which enables one to disfavour the wrong hierarchy and/or wrong octant solutions. Below we list the salient features of our results.

Study of synergies and parameter dependence:

- While the CP sensitivity principally arises from the appearance channel of NOνA /T2K, the appearance and disappearance channels are synergistic due to their different dependences on δ_{CP} . $P_{\mu e}$ depends on δ_{CP} through the quantity $\cos(\Delta + \delta_{CP})$, while $P_{\mu\mu}$ only has a $\cos \delta_{CP}$ dependence. Thus their combination gives a CP sensitivity significantly higher than the sum of sensitivities of the two channels.

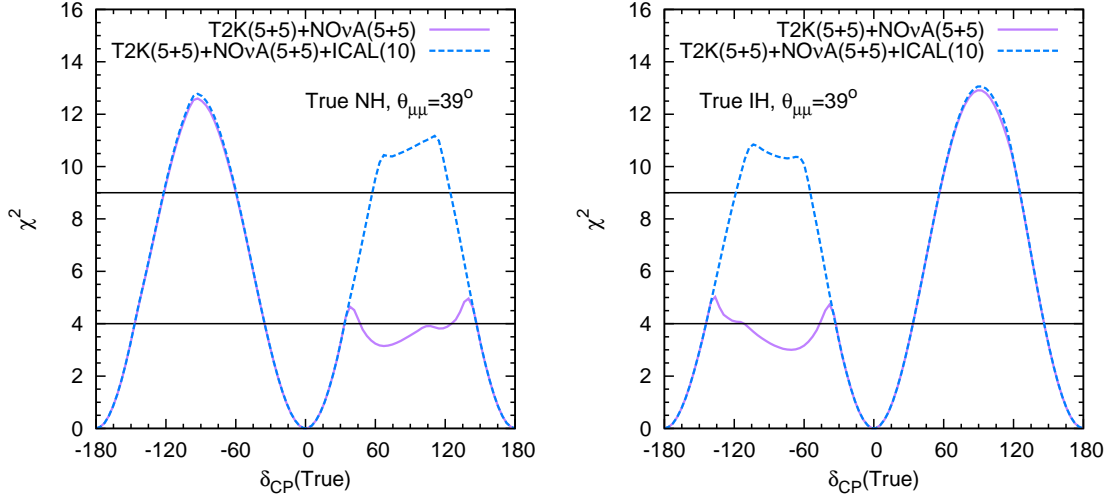


FIG. 21: CP violation discovery for NO ν A (5+5) + T2K (5+5) + ICAL (10 years) for $\theta_{\mu\mu} = 39^\circ$, $\sin^2 2\theta_{13} = 0.1$ and true NH (left panel) or IH (right panel).

- The results for a combination of T2K and NO ν A display hierarchy- δ_{CP} degeneracy. This is manifested as a drop in the CP violation discovery potential in the unfavourable half-plane of δ_{CP} , i.e. the UHP ($0 - 180^\circ$) for true NH and the LHP ($-180^\circ - 0$) for true IH.
- There is also a degeneracy of δ_{CP} with the octant. However because of significant octant sensitivity of the T2K + NO ν A combination, this occurs over a restricted range of $\theta_{\mu\mu}$ around the maximal value. For example, for a T2K (5+0) + NO ν A (5+5) combination, the degeneracy with the octant occurs over the range $40^\circ < \theta_{\mu\mu}^{tr} < 49^\circ$. The degeneracy shows up as a drop in the discovery potential in LHP for true LO ($\theta_{\mu\mu} < 45^\circ$) and in the UHP for true HO ($\theta_{\mu\mu} > 45^\circ$).
- Although a non-zero θ_{13} is essential for any measurement of δ_{CP} , large values of this parameter can also impede the CP sensitivity [68]. This is because of the presence of the δ_{CP} independent leading term in $P_{\mu e} \sim \sin^2 \theta_{13}$, which can act as a background for the sub-dominant δ_{CP} dependent term. However we note that for smaller values of θ_{13} the CP-discovery $\chi^2 \sim \theta_{13}$ and hence increases with θ_{13} . On the other hand, for larger values of θ_{13} the CP-discovery $\chi^2 \sim (90^\circ - \theta_{13})^2$ which decreases with θ_{13} . The discovery χ^2 attains its highest value in the range $\sin^2 2\theta_{13} \sim 0.08 - 0.2$. This tells us that the range of θ_{13} provided by nature lies in an optimal region which is favourable for CP sensitivity with such experiments.

Chronological study:

In Table I we summarize the maximum values of CP violation discovery potential in the unfavourable half-plane of true δ_{CP} , and the percentage of true δ_{CP} values capable of giving a CP violation discovery signal at 2σ and 3σ , for different combinations of the experiments T2K, NO ν A and ICAL at progressive points of time over the next 15 years. The following observations can be made from these results:

- By 2016, T2K is expected to have an effective 5-year run with 10^{21} pot/year. We consider the cases of a (5+0) versus a (3+2) run, and find that with T2K alone, a (3+2) run provides a better CP sensitivity than a neutrino only (5+0) run, due to the complementary behaviour of the neutrino and antineutrino probabilities which partially resolves the hierarchy- δ_{CP} degeneracy in the favourable half-plane of δ_{CP} .
- By 2020, NO ν A will complete a (3+3) run. We combine this with the T2K results for (3+2) and (5+0) and find that the combination offers similar CP sensitivity in both cases. This is because NO ν A, with its combined neutrino-antineutrino run, helps in resolving the hierarchy- δ_{CP} degeneracy in the favourable half-plane and overrides the necessity of resolving it with T2K. Thus a neutrino-only T2K run proves to be as efficient towards CP sensitivity as a combined (3+2) run when it is taken in tandem with NO ν A. In this way the combination of T2K and NO ν A provides a synergy, apart from the improved sensitivity of the combination purely due to the increased statistics and exposure.
- By 2024, NO ν A may have a (5+5) run. Combining this with T2K (5+0) adds to the CP sensitivity due to the higher NO ν A exposure, and can provide a CP violation discovery potential of up to 3σ in the favourable half-plane and up to 2σ at some points in the unfavourable half-plane. The δ_{CP} precision determination is also improved but still displays some additional allowed regions in δ_{CP} corresponding to the wrong-hierarchy solutions.
- We also look at an extended (5+5) run of T2K, and consider it with NO ν A (5+5). In this case the CP violation discovery potential rises well above 3σ for maximal CP violation in the favourable half-plane. The unfavourable half-plane gives a discovery signal of 2σ over parts of the true δ_{CP} range, but the discovery minima still occur with the wrong hierarchy. In the δ_{CP} precision plots, the wrong-hierarchy allowed regions are ruled out at 90% C.L. but not at 95% C.L.

Experiment (timeline)	max χ^2 in		δ_{CP} fraction for CPV	
	UVHP	FVHP	2σ	3σ
T2K (3+2) (2016)	0.9	3.3	—	—
T2K (5+0) (2016)	1.2	0.8	—	—
T2K (3+2) + NO ν A (3+3) (2020)	3.1	7.5	24%	—
T2K (5+0) + NO ν A (3+3) (2020)	3.3	8.2	25%	—
T2K (5+0) + NO ν A (5+5) (2024)	4.8	10.7	36%	11%
T2K (5+5) + NO ν A (5+5) (2024)	4.9	12.5	41%	17%
T2K (5+0) + NO ν A (3+3) + ICAL 5 (2024)	6.4	8.3	52%	—
T2K (5+0) + NO ν A (5+5) + ICAL 5 (2024)	7.4	10.8	60%	12%
T2K (5+5) + NO ν A (5+5) + ICAL 5 (2024)	7.7	12.7	62%	17%
T2K (5+0) + NO ν A (5+5) + ICAL 10 (2028)	10.7	11.0	60%	27%
T2K (5+5) + NO ν A (5+5) + ICAL 10 (2028)	11.1	12.7	62%	36%

TABLE I: Values of maximal CP violation discovery χ^2 in the favourable and unfavourable half-planes (FVHP and UVHP) and percentage of true δ_{CP} values allowing CP violation discovery at $2\sigma/3\sigma$ for combinations of experiments at different chronological points. Here $\theta_{\mu\mu}^{tr} = 39^\circ$, $\sin^2 2\theta_{13} = 0.1$ and true NH.

- Finally we look at a combination of ICAL@INO with NO ν A and T2K, and find that it resolves many of the issues with degeneracy observed in the NO ν A +T2K results. By 2024, ICAL will have at least 5 years of data. With a T2K (5+0) + NO ν A (5+5) + ICAL (5 years) combination, the CP violation discovery potential still exhibits a hierarchy- δ_{CP} degeneracy and has discovery minima with the wrong hierarchy, but due to the hierarchy sensitivity of ICAL, the discovery potential is raised to about 2.5σ over the central region of the unfavourable half-plane. The favourable half-plane is unaffected by the addition of ICAL. If we consider the situation in 2028, when ICAL is expected to have 10 years of data, the T2K (5+0) + NO ν A (5+5) + ICAL (10 years) combination completely resolves this degeneracy and the discovery potential goes up to 3σ in both the favourable and unfavourable half-planes. The wrong-hierarchy allowed regions in the precision plots that are present for T2K (5+0) + NO ν A (5+5) at 90% C.L. go away at both 90% and 95% C.L. with the T2K (5+0) + NO ν A (5+5) + ICAL (5 years) combination.
- Combining NO ν A and T2K with ICAL (10 years) also gives a modest improvement in lifting the octant- δ_{CP} degeneracy, reducing the range of its effect and improving the discovery potential in the unfavourable half-plane. The advantage in this case is less than for the

hierarchy- δ_{CP} degeneracy since the octant sensitivity of ICAL is not as good as its hierarchy sensitivity.

- For T2K (5+5) + NO ν A (5+5), a combination with ICAL (5 years) improves the discovery potential to about 2.7σ over the central part of the unfavourable half-plane but the hierarchy- δ_{CP} degeneracy is still present. Also, the small off-axis allowed regions at 95% C.L. in the precision plot for T2K (5+5) + NO ν A (5+5) get excluded when ICAL (5 years) is added. With 10 years of ICAL data, the hierarchy- δ_{CP} degeneracy is fully resolved and the discovery potential of the NO ν A +T2K+ICAL combination achieves values above 3σ over the central part of both the favourable and unfavourable half-planes. Thus the addition of ICAL can provide a more consistent signature of CP violation and a more constrained measurement of δ_{CP} .

In conclusion, the combination of T2K and NO ν A can provide reasonable CP sensitivity for some values of neutrino parameters but is severely compromised in this regard in other ranges. The addition of atmospheric neutrino information bearing uniform hierarchy sensitivity may be crucial in measuring δ_{CP} and detecting CP violation in case nature has chosen the parameter values unfavourable for LBL experiments. This fact has valuable ramifications for current experiments as well as for designing future LBL experiments like LBNO [34], where the inclusion of atmospheric neutrino data can significantly influence the exposures required for giving a high CP sensitivity over all allowed parameter values.

Acknowledgements

We thank Sanjib Kumar Agarwalla and Suprabh Prakash for useful discussions.

-
- [1] G. Fogli, E. Lisi, A. Marrone, D. Montanino, A. Palazzo, et al., Phys.Rev. **D86**, 013012 (2012), 1205.5254.
 - [2] Y. Zhang and B.-Q. Ma (2013), 1310.4443.
 - [3] J. Christenson, J. Cronin, V. Fitch, and R. Turlay, Phys.Rev.Lett. **13**, 138 (1964).
 - [4] B. Aubert et al. (BaBar Collaboration), Phys.Rev.Lett. **87**, 091801 (2001), hep-ex/0107013.
 - [5] K. Abe et al. (Belle Collaboration), Phys.Rev.Lett. **87**, 091802 (2001), hep-ex/0107061.
 - [6] T. Lee, Phys.Rev. **D8**, 1226 (1973).
 - [7] T. Lee, Phys.Rept. **9**, 143 (1974).

- [8] G. Branco, R. G. Felipe, and F. Joaquim, *Rev.Mod.Phys.* **84**, 515 (2012), 1111.5332.
- [9] A. S. Joshipura, E. A. Paschos, and W. Rodejohann, *JHEP* **0108**, 029 (2001), hep-ph/0105175.
- [10] T. Endoh, S. Kaneko, S. Kang, T. Morozumi, and M. Tanimoto, *Phys.Rev.Lett.* **89**, 231601 (2002), hep-ph/0209020.
- [11] D. Forero, M. Tortola, and J. Valle, *Phys.Rev.* **D86**, 073012 (2012), 1205.4018.
- [12] M. Gonzalez-Garcia, M. Maltoni, J. Salvado, and T. Schwetz, *JHEP* **1212**, 123 (2012), 1209.3023.
- [13] A. Bandyopadhyay et al. (ISS Physics Working Group), *Rept.Prog.Phys.* **72**, 106201 (2009), 0710.4947.
- [14] P. Machado, H. Minakata, H. Nunokawa, and R. Z. Funchal (2013), 1307.3248.
- [15] S. K. Agarwalla, S. Prakash, and S. U. Sankar (2013), 1304.3251.
- [16] S. K. Agarwalla, S. Prakash, S. K. Raut, and S. U. Sankar, *JHEP* **1212**, 075 (2012), 1208.3644.
- [17] S. Prakash, S. K. Raut, and S. U. Sankar, *Phys.Rev.* **D86**, 033012 (2012), 1201.6485.
- [18] M. Blennow, P. Coloma, A. Donini, and E. Fernandez-Martinez, *JHEP* **1307**, 159 (2013), 1303.0003.
- [19] K. Abe et al. (T2K Collaboration), *Phys.Rev.Lett.* **107**, 041801 (2011), 1106.2822.
- [20] D. Ayres et al. (NO ν A Collaboration) (2004), hep-ex/0503053.
- [21] J. Burguet-Castell, M. Gavela, J. Gomez-Cadenas, P. Hernandez, and O. Mena, *Nucl.Phys.* **B608**, 301 (2001), hep-ph/0103258.
- [22] P. Huber, M. Lindner, T. Schwetz, and W. Winter, *JHEP* **0911**, 044 (2009), 0907.1896.
- [23] M. Ishitsuka, T. Kajita, H. Minakata, and H. Nunokawa, *Phys.Rev.* **D72**, 033003 (2005), hep-ph/0504026.
- [24] O. Mena and S. J. Parke, *Phys.Rev.* **D70**, 093011 (2004), hep-ph/0408070.
- [25] O. Mena, S. Palomares-Ruiz, and S. Pascoli, *Phys.Rev.* **D73**, 073007 (2006), hep-ph/0510182.
- [26] H. Minakata and H. Nunokawa, *JHEP* **0110**, 001 (2001), hep-ph/0108085.
- [27] V. Barger, D. Marfatia, and K. Whisnant, *Phys.Rev.* **D65**, 073023 (2002), hep-ph/0112119.
- [28] H. Minakata and H. Sugiyama, *Phys.Lett.* **B580**, 216 (2004), hep-ph/0309323.
- [29] M. Ghosh, P. Ghoshal, S. Goswami, and S. K. Raut (2013), 1306.2500.
- [30] R. Gandhi, P. Ghoshal, S. Goswami, P. Mehta, S. U. Sankar, et al., *Phys.Rev.* **D76**, 073012 (2007), 0707.1723.
- [31] K. Abe, T. Abe, H. Aihara, Y. Fukuda, Y. Hayato, et al. (2011), 1109.3262.
- [32] E. K. Akhmedov, S. Razzaque, and A. Y. Smirnov, *JHEP* **02**, 082 (2013), 1205.7071.
- [33] T. Akiri et al. (LBNE Collaboration) (2011), 1110.6249.
- [34] A. Stahl, C. Wiebusch, A. Guler, M. Kamiscioglu, R. Sever, et al. (2012).
- [35] T. Ishida (Hyper-Kamiokande working group) (2013), 1311.5287.
- [36] E. Baussan et al. (ESSnuSB Collaboration) (2013), 1309.7022.
- [37] M. Ghosh, P. Ghoshal, S. Goswami, and S. K. Raut (2013), 1308.5979.
- [38] K. Kimura, A. Takamura, and H. Yokomakura, *Phys. Lett.* **B537**, 86 (2002), hep-ph/0203099.
- [39] T. Ohlsson, H. Zhang, and S. Zhou, *Phys.Rev.* **D87**, 053006 (2013), 1301.4333.
- [40] E. K. Akhmedov, R. Johansson, M. Lindner, T. Ohlsson, and T. Schwetz, *JHEP* **0404**, 078 (2004),

- hep-ph/0402175.
- [41] A. Cervera, A. Donini, M. Gavela, J. Gomez Cadenas, P. Hernandez, et al., Nucl.Phys. **B579**, 17 (2000), hep-ph/0002108.
 - [42] M. Freund, Phys.Rev. **D64**, 053003 (2001), hep-ph/0103300.
 - [43] G. L. Fogli and E. Lisi, Phys.Rev. **D54**, 3667 (1996), hep-ph/9604415.
 - [44] A. Chatterjee, P. Ghoshal, S. Goswami, and S. K. Raut, JHEP **1306**, 010 (2013), 1302.1370.
 - [45] V. Barger, R. Gandhi, P. Ghoshal, S. Goswami, D. Marfatia, et al., Phys.Rev.Lett. **109**, 091801 (2012), 1203.6012.
 - [46] S. K. Agarwalla, S. Prakash, and S. U. Sankar (2013), 1301.2574.
 - [47] P. Huber, M. Lindner, and W. Winter, Comput.Phys.Commun. **167**, 195 (2005), hep-ph/0407333.
 - [48] P. Huber, J. Kopp, M. Lindner, M. Rolinec, and W. Winter, Comput.Phys.Commun. **177**, 432 (2007), hep-ph/0701187.
 - [49] M. D. Messier (1999).
 - [50] E. Paschos and J. Yu, Phys.Rev. **D65**, 033002 (2002), hep-ph/0107261.
 - [51] Y. Itow et al. (T2K Collaboration), pp. 239–248 (2001), hep-ex/0106019.
 - [52] R. Patterson (NO ν A) (2012), talk given at the Neutrino 2012 Conference, June 3-9, 2012, Kyoto, Japan, <http://neu2012.kek.jp/>.
 - [53] P. Huber, M. Lindner, and W. Winter, Nucl.Phys. **B645**, 3 (2002), hep-ph/0204352.
 - [54] M. Fechner (2006).
 - [55] I. Kato (T2K Collaboration), J.Phys.Conf.Ser. **136**, 022018 (2008).
 - [56] A. Ghosh, T. Thakore, and S. Choubey, JHEP **1304**, 009 (2013), 1212.1305.
 - [57] A. Dziewonski and D. Anderson, Phys.Earth Planet.Interiors **25**, 297 (1981).
 - [58] M. Blennow, P. Coloma, P. Huber, and T. Schwetz (2013), 1311.1822.
 - [59] X. Qian, A. Tan, W. Wang, J. Ling, R. McKeown, et al., Phys.Rev. **D86**, 113011 (2012), 1210.3651.
 - [60] E. Ciuffoli, J. Evslin, and X. Zhang (2013), 1305.5150.
 - [61] T. Schwetz, Phys.Lett. **B648**, 54 (2007), hep-ph/0612223.
 - [62] M. Blennow (2013), 1311.3183.
 - [63] A. de Gouvea, J. Jenkins, and B. Kayser, Phys.Rev. **D71**, 113009 (2005), hep-ph/0503079.
 - [64] H. Nunokawa, S. J. Parke, and R. Zukanovich Funchal, Phys.Rev. **D72**, 013009 (2005), hep-ph/0503283.
 - [65] S. K. Raut, Mod.Phys.Lett. **A28**, 1350093 (2013), 1209.5658.
 - [66] A. Samanta, Phys.Rev. **D80**, 073008 (2009), 0907.3978.
 - [67] S.-F. Ge, K. Hagiwara, and C. Rott (2013), 1309.3176.
 - [68] K. Hiraide, H. Minakata, T. Nakaya, H. Nunokawa, H. Sugiyama, et al., Phys.Rev. **D73**, 093008 (2006), hep-ph/0601258.