The International Journal of Soft Computing and Software Engineering [JSCSE], Vol. 3, No. 3, Special Issue: The Proceeding of International Conference on Soft Computing and Software Engineering 2013 [SCSE'13], San Francisco State University, CA, U.S.A., March 2013 Doi: 10.7321/jscse.v3.n3.15 e-ISSN: 2251-7545

# License Plate Recognition (LPR): A Review with Experiments for Malaysia Case Study

Nuzulha Khilwani Ibrahim, Emaliana Kasmuri, Norazira A Jalil, Mohd Adili Norasikin, Sazilah Salam Faculty of Information and Communication Technology, Universiti Teknikal Malaysia Melaka (UTeM), Hang Tuah Jaya, 76100 Melaka, Malaysia nuzulha | emaliana | adili | sazilah @utem.edu.my

Abstract- Most vehicle license plate recognition use neural network techniques to enhance its computing capability. The image of the vehicle license plate is captured and processed to produce a textual output for further processing. This paper reviews image processing and neural network techniques applied at different stages which are preprocessing, filtering, feature extraction, segmentation and recognition in such way to remove the noise of the image, to enhance the image quality and to expedite the computing process by converting the characters in the image into respective text. An exemplar experiment has been done in MATLAB to show the basic process of the image processing especially for license plate in Malaysia case study. An algorithm is adapted into the solution for parking management system. The solution then is implemented as proof of concept to the algorithm.

Keyword- image processing, preprocessing, filtering, feature extraction, segmentation, recognition, experiment

#### I. INTRODUCTION

The advanced of computer application processed more than textual data solving everyday problems. Inputs from optical device are used in domain application such as medical, security, monitoring and control and engineering. Ability for computer to process image and translate it into something meaningful has become more popular. Therefore, the technology of image processing has adopted in managing vehicle parking system, vehicle access to restricted area, traffic monitoring system and highway electronic toll collection. For this purpose, the computer needs to capture the vehicle licence plate number and process it in the computer. Mohamad Riduwan Md Nawawi Faculty of Electrical Engineering, Universiti Teknikal Malaysia Melaka (UTeM), Hang Tuah Jaya, 76100 Melaka, Malaysia riduwan @utem.edu.my

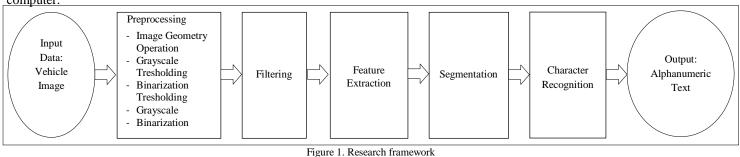
A camera captures the image of vehicle license plate. The image then feed into the computer for further processing. The output of from the process is the vehicle license plate number in textual form. For a parking system, the output is used for car identification, parking payment and authorization to access into the parking space. This paper reviews the processing of vehicle license plate that uses image processing and neural network technique.

The framework for this research is adapted from previous studies [1-4] as shown in Figure 1 which includes 5 stages: (a) pre-processing, (b) filtering, (c) feature extraction, (d) segmentation and (e) character recognition. The final output of the sample experiment is to recognize the alphanumeric characters on the license plate. The structure of this paper is organized by the stages of the process.

#### II. PREPROCESSING

Digital image preprocessing is an initial step to image processing improving the data image quality for more suitable for visual perception or computational processing. Preprocessing remove unwanted data and enhance the image by removing background noise, normalizing the intensity of individual image particles, image deblur and remove image reflections. Preprocessing for car license plate number uses three common subprocesses, which are geometric operation, grayscaling process and binarization process.

Many neural network techniques have been applied to these preprocessing techniques mainly to produce better image and to increase the speed of convergence of an image.



The research is funded for Malaysian Technical University Network -Centre of Excellence (MTUN CoE) program with grant no MTUN/2012/ UTeM-FTMK/11 M00018.



The Proceeding of International Conference on Soft Computing and Software Engineering 2013 [SCSE'13],

San Francisco State University, CA, U.S.A., March 2013 Doi: 10.7321/jscse.v3.n3.15

#### A. Geometric Operation

Geometric operation is a process to locate the car license plate. The purpose of this operation is to localize the car plate for faster character identification over a small region.

An improved Back Propagation network is used to overcome the weakness of convergence speed in [1]. Genetic algorithm and momentum term is introduced to the current network to increase the speed of convergence rate. The current BP network learning process is said to be easily produce error if initial weights is not set properly [1] and it is difficult to determine the number of hidden layer and hidden nodes. The improved network using BP momentum increase the speed and the accuracy to localize the car license place location. A grayscale image extracts the edge of the license plate using sobel operator [1].

Malviya and Bhirud in [2] uses iterative thresholding operation to identify license plate of a vehicle. Objects with geometric characteristics are labelled and selected. The process takes into account aspect ratio, total pixel per object, height, width and the presence of characters in the region.

For this, we propose the following algorithm, where the pseudo-code can be simplified as the following:

- to get the scale of the image for x-axis and yaxis
- to assign the new value of horizontal and vertical axis based on the scale of the x-axis and y-axis
- to get the grayscale thresholding value of the image

The input of the experiment is shown as Figure 2 while the example output can be viewed as Figure 3.



Figure 2. Input data for License Plate Image Processing



Figure 3. Image output after geometric operation process

The output from the extraction process will be used in the

next stage which is grayscaling process. B. Grayscaling Process

Grayscaling is a process to produce a gray scale image from a multicolor image. In this process, the threshold of an image is calculated. If it is less than the threshold, the image data is recalculated to get the correct grayscale value. The purpose of thresholding is to separate the object of interest from the background. Thresholding is important to provide sufficient contrast for the image so that different level of intensity between object and the background can be differentiated for later computational processing. Different intensity determines the value of the threshold.

e-ISSN: 2251-7545

Grayscaling process improves the quality of the image for later computational processing. Other preprocessing techniques to improve the quality of the image including image deblurring, image enhancement, image fusion and image reconstruction.

Image fusion is a process to enhance the image with multiple combinations of images [2-3]. This process is suitable to identify the car license registration number from a moving car. The technique integrates multi resolution image and produce a composite image using inverse multiresolution transform [3]. A template of image from a grayscale is shifted to vertical and horizontal direction. The contrast frequency is calculated for each position in the template and creates a new image using thresholding procedure. Any color below the threshold is set to back (zero) and above threshold is set to white (one). The value determines the gray level resulting black and white image.

A trained feedforward neural network (FFN) with Block Recursive LS algorithm is used to process car license plate [4]. The approach is to improve the convergence rate and stabilize the robustness of the solution. The location of the car license plate is extracted using Discrete Fourier Transform (DFT). DFT identifies maximum value of horizontal and vertical edges. Prior to that tone equalization and contrast reduction is used to improve the image. These techniques are preferred because it is more robust and suitable compared to edge enhancement.

For this, we propose the following algorithm, where the pseudo-code can be simplified as the following:

• to convert into grayscale image

The pseudo-code can be translated in MATLAB such as following:

• TestImg1=rgb2gray(TestImg1);

#### C. Binarization Process

Binarization is a process of converting grayscale image into black and white image or "0" and "1". Previously, the gray scale image consists of different level of gray values; from 0 to 255. To improve the quality and extract some information



The Proceeding of International Conference on Soft Computing and Software Engineering 2013 [SCSE'13],

San Francisco State University, CA, U.S.A., March 2013 Doi: 10.7321/jscse.v3.n3.15

from the image, the image needs to be process a few times and thus make the binary image more useful. Gray threshold value of an image is required in the binarization process as it is important to determine whether the pixels that having gray values will be converted to black or white.

For this, we propose the following algorithm, where the pseudo-code can be simplified as the following:

• to convert into black and white image

The pseudo-code can be translated in MATLAB such as following:

• ImgBW =im2bw(TestImg1,threshold

The example output can be viewed as Figure 4.



Figure 4. Image output after binarization process

The output from the extraction process will be used in the next stage of the processing in this framework which is filtering.

## III. FILTERING

To enhance the quality of processing image, filtering is required to solve contrast enhancement, noise suppression, blurry issue and data reduction. It is reported that most of preprocessing activities conducted in image restoration apply Neural Network approach [5].

Rectangles" filtering implemented on the real plate number involves convolution matrix, binarization filter with vertical and horizontal projection able to enhance the image quality and eliminates unwanted pieces on the plate. It is also recognize the number of rows and symbols in the plate number [6].

In [7], a simple filter is designed by implementing intensity variance and edge density to overcome illumination issue, distance changed and complex background. It is proposed that this approach convenient for real-time application.

The quality and selection of parameters on the camera extremely contributes the desired preprocessing image quality [8].

The example output can be viewed as Figure 5. The output from the extraction process will be used in the next stage which is image segmentation.

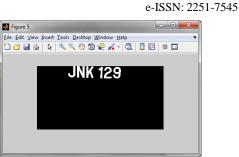


Figure 5. Image output after filtering process

## IV. FEATURE EXTRACTION

Features extraction is the part of measuring those relevant features to be used in recognition process. Selection of the right features is important in order to obtain best results in license plate recognition study. Colour features are very good potential for object detection. However the parameter such as colour of car, illumination condition and the quality of imaging system has been limited its practice [9]. According to [10], colour features have been studied by [11] and [12] but from the study, this feature not robust enough to various environments. However, there are many types of features that can aid license plate recognition such as aspect ratio, texture, edge density, and size of region [10]. In order to achieve better detection rate in license plate recognition, researchers in [10] and [13] had suggested a combination of features. For instance, a promising result for combination of colour and edge has been reported in [14]. Moreover, [9] has reported that the use of simple geometrical features such as shape, aspect ratio, and size are enough to find genuine license plate. However the researchers face problem such as clutter parts in the image and overcome it with edge density. Edge features of the car image are very important, and edge density can be used to successfully detect a number plate location due to the characteristics of the number plate [9]. The edge density features had been used in [9, 10, 13] because the density of vertical edges at the license plate area is considerably higher than its neighbourhood. In addition, this feature is more reliable and able to reduce processing time. Little computational time is one of important element in recognition especially in real-time detection. However, there is always trade-off between the number of features used in the system and the computational time [9, 13].

For this, we propose the following algorithm, where the pseudo-code can be simplified as the following:

- To compare the vertical and horizontal histogram in getting the required features.
- to extract the meaningful image based on the features selected

Then, the horizontal and vertical histograms are combined to get the matching region of a license plate is kept as candidate region or also known as meaningful image. The example output can be viewed as Figure 6 and Figure 7.



The Proceeding of International Conference on Soft Computing and Software Engineering 2013 [SCSE'13], San Francisco State University, CA, U.S.A., March 2013

Doi: 10.7321/jscse.v3.n3.15

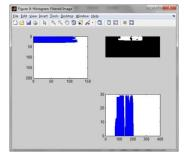


Figure 6. Image output after feature selection process



Figure 7. Image output after feature extraction process

The output from the extraction process will be used in the next stage which is image segmentation.

#### V. IMAGE SEGMENTATION

One of the most popular topics in image processing study is image segmentation. The segmentation process becomes important to the processing of the image to find the meaningful information where it comes from the meaningful regions which represent higher level of data. The analysis of image requires large amount of low level of data which is in pixel to be extracted into meaningful information.

Higher-level object properties can be incorporated into segmentation process, after completing certain preliminary segmentation process. Examples of higherlevel properties are as follow:

- i. shape, or
- ii. colour features

Then, it comes to the goal of segmentation which is to find regions that represent meaningful parts of objects. In segmentation, the image will be divided into regions based on the interest of the study.

Image segmentation methods will look for objects that either have some measure of homogeneity (within themselves), or contrast (with the objects on their border). Most image segmentation algorithms can be divided as the following:

- i. modifications,
- ii. extensions, or
- iii. combination of these 2 basic concepts

e-ISSN: 2251-7545

Classically, Umbaugh in [15] divide image segmentation techniques into three (3) which are:

- i. Region growing and shrinking: subset of clustering
- ii. Clustering methods
- iii. Boundary detection: extensions of the edge detection techniques

At the same point, Haralick and Shapiro [16] categorized image segmentation techniques into six (6) which are:

- i. Measurement space guided spatial clustering
- ii. Single linkage region growing schemes
- iii. Hybrid linkage region growing schemes
- iv. Centroid linkage region growing schemes
- v. Spatial clustering schemes
- vi. Split and merge schemes

Clustering is one of the segmentation technique as Haralick and Shapiro [16] differentiated clustering and segmentation such as follow:

- i. In clustering: the grouping is done in measurement space
- ii. In segmentation: the grouping is done in the spatial domain of the image

Clustering techniques can be used to any domain, eg: any Ndimensional color or feature space, including spatial domain"s coordinates. This technique segments the image by placing similar elements into groups, or clusters, based on some similarity measure. Clustering is differ from region growing and shrinking methods, where the mathematical space used for clustering. The details of each methods in segmentation are explained in the next sections.

A. Thresholding

Thresholding is one of the simplest and most popular method in image segmentation. Two common types of thresholding are outlined as follow:

- i. Local thresholding is referred when an image is partitioned into subregions, and each subregion carry different value of threshold. Local threshold method also called as adaptive thresholding schemes [17-19].
- ii. Global thresholding is referring to assigning only one threshold value to the entire image.

Thresholding techniques also can be categorized into two levels:

- i. Bilevel thresholding: the image is two (2) regions which are object (black) and background (white).
- ii. Multithresholding: the image is composed of few objects with different surface characteristics thus need multiple value of threshold.

Thresholding also can be analyzed as classification problem, such that classifiying bilevel segmentation of an image into object and background. Among the most common methods found for thresholding in image segmentation are listed as the following:

i. maximum entropy method [20-22]



The Proceeding of International Conference on Soft Computing and Software Engineering 2013 [SCSE'13], San Francisco State University, CA, U.S.A., March 2013

Doi: 10.7321/jscse.v3.n3.15

- ii. Otsu's method (maximum variance) [23-26]
- iii. k-means clustering [27-35]
- B. Edge
  - Detection

There will be edge and line detection in segmentation to divide regions into meaningful information. Edge detection techniques: Line detection/ line finding = Hough transform [37]. Hough transform is designed specifically to find lines. A line is a collection of edge points (that are adjacent and have the same direction). The Hough algorithm will take a collection of few edge points.

Edge detection techniques [38-53] have been used as the base of another segmentation technique. Basically, edge detection is also an independent process in image processing. Edge detection, or sometimes it is called as edge finding is also closely related to region detection. We need to find the region boundaries first before we can proceed to segment an object from an image. This is because the edges identified by edge detection are frequently disconnected. It means that we have to find the boundaries in order to get the edges.

In segmentation, line detection is done to divide regions into meaningful information. One of line detection technique is Hough transform. Hough transform is designed specifically to detect lines. A line is a collection of edge points (that are adjacent and have the same direction). The Hough algorithm will take a collection of few edge points.

C. Region-based image segmentation

This technique attempt to classify a particular image into several regions or classes according to the common properties of the image. There are few properties considered for this process which are pattern and texture, intensity values and spectral profiles of the image. In this method, we want to group the regions so that each of the pixels in the region will have similar value of the properties. There are many real applications used this method such as remote sensing, 2D and 3D images [54-55] while there are various models and algorithms used for this technique such as Markov Random Field Model [56-60] and Mumford-Shah Algorithm [61-64].

#### D. Compression-based methods

In this method, segmentation will be done in a way the image will be compressed based on the similarity of the patterns of textures or boundary shape of the image. This method aims to minimize the length of the data where the optimal segmentation can be achieved. There are few ways on how to calculate the coding length of the data such as e-ISSN: 2251-7545 Huffman coding or MDL (Minimum Description Length) principle

[65-66], where they can be found in previous studies [67-70].

#### E. Histogram-based methods

Histogram-based method [71-76] is one of the frequently used for image segmentation techniques. In this method, we will produce a vertical and a horizontal histogram accordingly. This process is to get a group of pixels in vertical and horizontal regions where they will lead to distinguishing the gray levels of the image.

In common, an image will have two regions: background and object. Normally, the background is assigned as one gray level whiles the object (or also called as subject) is another gray level. Usually, background will secure the largest part of the image so the gray level of it will have larger peak in the histogram compared to the object of the image.

## F. Region-growing methods

Region Growing and Shrinking [77-99] technique use row and column (r,c) based image domain. It can be considered as subset of clustering methods, but limited to spatial domain. The methods can be:

- Local : operating on small neighbourhoods, or
- Global : operating on the entire image, or
- Combination of both
- G. Split-and-merge methods

There is an alternative for segmentation method called split and merge [100-108]. Split and merge is also called as quadtree segmentation where it based on quadtree partition. The data structure used in split and merge is called quadtree where a tree which has nodes and each node can have four children. It divides regions that do not pass a homogeneity test, and combines regions that pass the homogeneity test.

For this, we propose the following algorithm, where the pseudo-code can be simplified as the following:

- to get width of y-axis of the image to divide into subregion
- to get width of y-axis of the image to divide into subregion
- to divide into subregion
- to remove blank space
- to get same size after region has been divided

The example output can be viewed as Figure 8.



The Proceeding of International Conference on Soft Computing and Software Engineering 2013 [SCSE'13], San Francisco State University, CA, U.S.A., March 2013 Doi: 10.7321/jscse.v3.n3.15 e-ISSN: 2251-7545



Figure 8. Image output after segmentation process

To wrap up, a good segmentation process should turn out uniform and homogeneous regions with respect to some characteristics such as gray tone or texture as well as simple regions without many small holes. The output from the segmentation will be used in the next stage which is character recognition.

#### **CHARACTER RECOGNITION**

Character recognition is the most important task in recognizing the plate number [109]. The recognition of characters has been a problem that has received much attention [110, 111] in the fields of image processing, pattern recognition and artificial intelligence. It is because there is a lot of possibility that the character produced from the normalization step differ from the database. The same characters may differ in sizes, shape and style [110] that could result in recognition of false character, and affect the effectiveness and increase the complexity of the whole system. In Malaysian car plate, there are two groups of character, which is alphabet and numeric. It is important for the system to differentiate the character correctly as sometimes the system may confuse due to the similarities in the form of shape.

When a plate number is put for visual recognition, it is expected to be consisting of one or more characters. However, it may also contain the unwanted information; for example, it may contain pictures and colors that do not provide any useful information to recognize the plate number. Thus, the image is first processed for noise reduction and normalization [111, 112]. Noise reduction is to ensure that the image is free from noise [112]. The normalization is where the isolated characters are resized to fit the characters into a binary window and form the input for recognition process [111, 112]. The characters are segment into a block that contains no extra white spaces in all side of the characters.

Next is the process of digitization [110]. Digitization of an image is converting the individual character into binary matrix based on the specified dimensions. This process will ensure the uniformity of dimensions between the input and stored patterns in the database. For example, in Figure 9, the alphabet A has been digitized into 24x15=360 binary matrix, each having either black or white color pixel [113,114,117,118]. It is important to convert the data into meaningful information. A binary image function can then be assign for each black pixel, the value is 0 (background) and for each white pixel, the value is 1

(foreground) [113, 115].






Figure 9. Image digitization

There are a few methods applied for the recognition of characters like template matching, feature extraction, geometric approach, neural network, support vector machine, Hidden Markov Model and Bayes net [111, 112, 116].

A. Template Matching

Template matching is a technique to identify the segmented character [114] by finding the small part in image that match with the template. This method need character image as their template to store in the database [111]. The identification is done by calculating the correlation coefficient where the template the score the highest coefficient is identified as the character of the input [111, 112]. There are three type of matching factor that represent the output which are exact matching, complete mismatching and confused matching [120]. However, due to some similarities in characters, there might be some error during the recognition [121]. Example of character similarities are like, B and 8 or 3, S and 5, Q and G or 0. It should be noted that the size of input image and the template must be exactly the same [114].

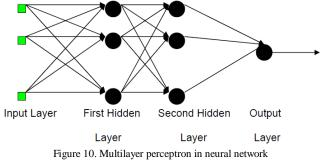
#### Neural В. Network

A Multi-Layer Perceptron Neural Network (MLP NN) [113, 115] in Figure 10 is commonly used in pattern recognition. MLP has been used to solve various problems by training it in supervise learning with the back-propagation algorithm [109, 110, 115, 119]. The training is done in order to make the input leads to a specific target output [111, 116]. The initial weight is randomly generated, and iteratively modified [113]. The weight is modified using the error between the corresponding outputs with desired output. Neural network learns through updating their weight [110]. The purpose of adjusting the weight is to make the output closer to the desired output. It is very important to expand the size of training database in neural network because the efficiency and accuracy of the character recognition will be improved [109].



The Proceeding of International Conference on Soft Computing and Software Engineering 2013 [SCSE'13],

San Francisco State University, CA, U.S.A., March 2013 Doi: 10.7321/jscse.v3.n3.15





Chain code is one of the techniques that are able to do the character recognition process [122]. It is one of the shape representations that are used to represent a boundary of a connected sequence of straight line segments [122]. The representation is based on 4connectivity and 8-connectivity of the segment that may proceed in clockwise or in anticlockwise direction like in Figure 11 [122, 123, 125]. Collision might be occurred when there is multi-connectivity in the character, and thus multiple chain codes is produces to represent the segment of the character [123, 126]. Besides, the same character might produce different chain code depend on the starting point and their connectivity direction [124]. Thus in order to standardize the character recognition, some additional parameter is needed and calculated [126]. Some constant parameters that need to justify are segment slope angle, character height and the index in the row [126].

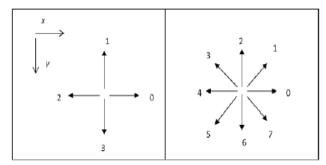


Figure 11. Direction number for 4-directional chain code and 8directional chain code adapted from N.A. Jusoh, J.M.

#### D. Hidden Markov Model

Hidden Markov Model (HMM) is another common used technique for character recognition. HMM is a probabilistic technique [127, 128] that is widely used in pattern recognition area like speech recognition, biological sequence and modeling [129, 130]. A HMM is defined as a doubly stochastic process that is not directly observable (hidden), but can only be observed through another set of stochastic process that produce the sequence of observed character [129, 131]. For character recognition,

#### e-ISSN: 2251-7545

two main approached is used to construct the model, either for each character or for each word [129]. The advantage of this technique is that it has the ability to learn the similarities and differences between the image samples [127]. For training stage, the sample image must be exactly the same size with the images to deal with [132]. The license plate is represented as a sequence of state as Figure 12, which can generate the observation vector, based on the associated probability distribution. The transition probability is responsible to observe the transition occurred between the states [131, 133]. The parameters or probabilities in HMM are trained using the observation vector extracted from the image samples of license plate [127, 131].

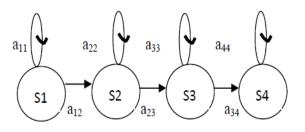


Figure 12. Hidden Markov Model topology for license plate image adapted from S.A. Daramola, E. Adetiba, et. al [127]

The example output can be viewed as Figure 13. The output from the recognition process will be the final output of the license plate recognition in this framework of study.



Figure 13. Image output after character recognition process

#### VI. CONCLUSION

To conclude this paper, we have presented the review of image processing techniques for license plate recognition with various approaches. The experiment has been done in MATLAB to show the basic process of the image processing especially for license plate in Malaysia case study. There are many more techniques and approaches have been studied for in various stages of image processing as well as there are also lack of studies in image processing stages, for example Pal and Pal in [134] reveals that earlier reviews on colour image segmentation have not given much attention.

#### VII. ACKNOWLEDGEMENT

We would like to acknowledge the Malaysian Technical University Network - Centre of Excellence (MTUN CoE) for the funding granted, MTUN/2012/UTeM-FTMK/11 M00019. We also would like to thank all friends and colleagues for their helpful comments and courage.



The Proceeding of International Conference on Soft Computing and Software Engineering 2013 [SCSE'13],

San Francisco State University, CA, U.S.A., March 2013 Doi: 10.7321/jscse.v3.n3.15 REFERENCS:

REFERENCS:

- Zhiwen WANG, Shaozi LI, "Research an Implement for Vehicle License Place Recognition Based on Improved BP Network."
- [2] A. Malviya, S.G Bhirud, "Image Fusion of Digital Images."
- [3] V. Koval, V. Turchenko, V. Kochan, A. Sachenko, G. Markowsky, "Smart License Plate Recognition System Based on Image Processing Using Neural Network."
- [4] R Parisi, E.D.Di Claudio, G Licarelli, G Orlandi, "Car Plate Recognition By Neural Networks and Image Processing."
- [5] Kumar Parasuraman and P.Vasantha Kumar, An Efficient Method for Indian Vehicle License. Patern Recognition 35, (2002), 2279-2301.
- [6] Plate Extraction and Character Segmentation, 2010, IEEE International Conference on Computational Intelligence and Computing Research.
- [7] Vahid Abolghasemi, Alireza Ahmadyfard., An edge-based color-aided method for license plate detection, Image and Vision Computing 27, (2009), 1134-1142.
- [8] J.A.G. Nijhuis, M.H. ter Brugge, K.A. Helmholt, Car License Plate Recognition with Neural Networks and Fuzzy Logic,
- [9] V. Abolghasemi, A. Ahmadyfard, 2009. An-edge-based color aided method for license plate detection In: Image and Vision Computing., vol.27 pp. 1135-1142.
- [10] D. Zheng, Y. Zhao, J. Wang., 2005. A efficient method of license plate location. In: Pattern Recognition Letters., vol. 26, pp. 2431-2438.
- [11] Zhu, W.G., Hou, G.J., Jia X., 2002. A study of locating vehicle license plate based on color feature and mathematical morphology. In: 6th Internat. Conf. on Signal Process., vol. 1, pp. 748-751.
- [12] Wei, W., Waang, M.J., Huang, Z.X., 2001. An automatic method of location for number-plate using color features. In: Proc. Internat.Conf. on Image Process., vol. 2, pp. 782-785.
- [13] N. A. Jusoh, J.M.Zain, 2009. Application of freeman chain codes: an alternative recognition technique for malaysian car plates. In: International Journal of Computer Science and Network Security., vol. 9, pp. 223-227.
- [14] S.L. Chang, L.S.Chen, Y.C.Chung, S.W.Chen., 2004. Automatic license plate recognition., In: IEEE Transactions on Intelligent Transportation System., vol. 5., pp. 43-53.
- [15] L. Hertz and R. W. Schafer, "Multilevel Thresholding Using Edge Matching" Computer Visual Graph Image Process, Vol. 44, pp. 279–295, 1988.
- [16] S.E Umbaugh, "Computer Imaging Digital Analysis and Processing," A CRC Press Book, 2005.
- [17] R. M. Haralick and L. G. Shapiro. Survey: Image Segmentation Techniques. Computer Vision Graphics and Image Process. Vol.29, pp. 100-132. 1985.
- [18] Siddhartha Bhattacharyya, Ujjwal Maulik, Paramartha Dutta.Multilevel Image Segmentation With Adaptive Image Context Based Thresholding. Applied Soft Computing, Volume 11, Issue 1, January 2011, Pages 946-962.
- [19] Nong Sang, Heng Li, Weixue Peng, Tianxu Zhang. Knowledge-Based Adaptive Thresholding Segmentation Of Digital Subtraction Angiography Images. Image and Vision Computing, Volume 25, Issue 8, 1 August 2007, pp. 1263-127.
- [20] J. Zhang, C.-H. Yan, C.-K. Chui, S.-H. Ong. Fast segmentation of bone in CT images using 3D adaptive thresholding. Computers in Biology and Medicine, Volume 40, Issue 2, February 2010, pp. 231-236.
- [21] Du Feng, Shi Wenkang, Chen Liangzhou, Deng Yong, Zhu Zhe Infrared image segmentation with 2-D maximum entropy method based on particle swarm optimization (PSO) Pattern Recognition Letters, Volume 26, Issue 5, April 2005, pp.

597-603.

[22] Wen-Bing Tao, Jin-Wen Tian, Jian Liu. Image Segmentation By Three-Level Thresholding Based On Maximum Fuzzy Entropy And Genetic Algorithm. Pattern Recognition Letters, Volume 24, Issue 16, December. 2003, pp. 3069-3078.

- e-ISSN: 2251-7545 [23] J Xie, H.T Tsui. Image segmentation based on maximum- likelihood estimation and optimum entropy-distribution (MLE– OED). Pattern Recognition Letters, Volume 25, Issue 10, 16 July 2004, pp. 1133-1141.
- [24] Liu, C.-C., Tsai, C.-Y.,Liu, J., Yu, C.-Y., Yu, S.-S., "A pectoral muscle segmentation algorithm for digital mammograms using Otsu thresholding and multiple regression analysis," Computers and Mathematics with Applications 64 (5), 2012, pp. 1100-1107.
- [25] Chen, Q., Zhao, L., Lu, J., Kuang, G., Wang, N., Jiang, Y., "Modified two-dimensional Otsu image segmentation algorithm and fast realisation," IET Image Processing 6 (4), 2012, pp. 426-433.
- [26] Xiangyang Xu, Shengzhou Xu, Lianghai Jin, Enmin Song, "Characteristic analysis of Otsu threshold and its applications," Pattern Recognition Letters, Volume 32, Issue 7, 1 May 2011, pp.956–961.
- [27] Deng-Yuan Huang, Chia-Hung Wang, "Optimal multi-level thresholding using a two-stage Otsu optimization approach," Pattern Recognition Letters, Volume 30, Issue 3, 1 February 2009, pp. 275-284.
- [28] Choong, M.Y., Khong, W.L.,Kow, W.Y., Angeline, L.,Teo, K.T.K., "Graph-based image segmentation using k-means clustering and normalised cuts," Proceedings - 2012 4th International Conference on Computational Intelligence, Communication Systems and Networks, CICSyN 2012, art. no. 6274360, 2012, pp. 307-312.
- [29] Siddiqui, F.U., Isa, N.A.M., "Optimized K-means (OKM) clustering algorithm for image segmentation," Opto-electronics Review20 (3), 2012, pp. 216-225.
- [30] Max Mignotte, "A de-texturing and spatially constrained K- means approach for image segmentation Pattern Recognition Letters," Volume 32, Issue 2, 15 January 2011, pp. 359-367.
- [31] D.A. Clausi, "K-means Iterative Fisher (KIF) unsupervised clustering algorithm applied to image texture segmentation," Original Research Article Pattern Recognition, Volume 35, Issue 9, September 2002, pp. 1959-1972.
- [32] Wen-Liang Hung, Yen-Chang Chang, E. Stanley Lee, "Weight selection in - Windans algorithm with an application in color image segmentation," Original Research Article Computers & Mathematics with Applications, Volume 62, Issue 2, July 2011, pp. 668-676.
- [33] P. Javier Herrera, Gonzalo Pajares, María Guijarro, "A segmentation method using Otsu and fuzzy k-Means for stereovision matching in hemispherical images from forest environments," Original Research Article Applied Soft Computing, Volume 11, Issue 8, December 2011, pp. 4738-474.
- [34] Li-Hong Juang, Ming-Ni Wu, "MRI brain lesion image detection based on color-converted K-means clustering segmentation," Original Research Article Measurement, Volume 43, Issue 7, August 2010, pp. 941-949.
- [35] Li-Hong Juang, Ming-Ni Wu, "Psoriasis image identification using k-means clustering with morphological processing," Original Research Article Measurement, Volume 44, Issue 5, June 2011, pp. 895-905.
- [36] P.V.(Sundar) Balakrishnan, Martha C. Cooper, Varghese S.Jacob, Phillip A. Lewis, "Comparative performance of the FSCL neural net and K-means algorithm for market segmentation," Original Research Article European Journal of Operational Research, Volume 93, Issue 2, 6 September 1996, pp. 346-357.
- [37] Chi-Han Chung, Shyi-Chyi Cheng, Chin-Chun Chang, "Adaptive image segmentation for region-based object retrieval using generalized Hough transform," Pattern Recognition, Volume 43, Issue 10, October 2010, pp. 3219-3232.
- [38] Hongzhi Wang, John Oliensis, "Generalizing edge detection to contour detection for image segmentation," Original Research Article Computer Vision and Image Understanding, Volume 114, Issue 7, July 2010, pp 731-744.
- [39] Mo Dai, Pierre Baylou, Louis Humbert, Mohamed Najim, "Image segmentation by a dynamic thresholding using edge detection based on cascaded uniform filters," Original Research Article Signal Processing, Volume 52, Issue 1, July 1996, pp 49-63.
- [40] Jing Huang, Xinge You, Yuan Yan Tang, Liang Du, Yuan Yuan, "A novel iris segmentation using radial-suppression edge detection," Original Research Article Signal Processing, Volume 89, Issue



The Proceeding of International Conference on Soft Computing and Software Engineering 2013 [SCSE'13],

San Francisco State University, CA, U.S.A., March 2013

Doi: 10.7321/jscse.v3.n3.15

- 12, December 2009, pp 2630-2643.
- [41] Ye Zhou, John Starkey, Lalu Mansinha, "Segmentation of petrographic images by integrating edge detection and region growing," Original Research Article Computers & Geosciences, Volume 30, Issue 8, October 2004, pp 817-831.

[42] Karina Waldemark, Thomas Lindblad, Vlatko Bečanović, Jose

- [42] Falina Watermark, Hornas Endotad, Viako Decatorio, 5050 L.L. Guillen, Phillip L. Klingner, "Patterns from the sky: Satellite image analysis using pulse coupled neural networks for pre-processing, segmentation and edge detection," Pattern Recognition Letters, Volume 21, Issue 3, March 2000, pp 227-237.
- [43] Yu Xiaohan, Juha Ylä-Jääski, Yuan Baozong, "A new algorithm for texture segmentation based on edge detection," Original Research Article Pattern Recognition, Volume 24, Issue 11, 1991, pp.1105-1112.
- [44] William E Higgins, Chaoming Hsu, "Edge detection using twodimensional local structure information," Original Research Article Pattern Recognition, Volume 27, Issue 2, February 1994, pp 277-294.
- [45] S. Ali Etemad, Tony White, "An ant-inspired algorithm for detection of image edge features," Original Research Article Applied Soft Computing, Volume 11, Issue 8, December 2011, pp.4883-4893.
- [46] T.N. Tan, "Texture edge detection by modelling visual cortical channels," Original Research Article Pattern Recognition, Volume 28, Issue 9, September 1995, pp
- 1283-1298.
- [47] Ardeshir Goshtasby, Hai-Lun Shyu, "Edge detection by curve fitting," Original Research Article Image and Vision Computing, Volume 13, Issue 3, April 1995, pp 169-177.
- [48] Sugata Ghosal, Rajiv Mehrotra, "Orthogonal moment operators for subpixel edge detection," Original Research Article Pattern Recognition, Volume 26, Issue 2, February 1993, pp 295-306.
- [49] Xiaoyi Jiang, Horst Bunke, "Edge Detection in Range Images Based on Scan Line Approximation," Original Research Article Computer Vision and Image Understanding, Volume 73, Issue 2, 1 February 1999, pp 183-

199.

- [50] T. Chen, Q.H. Wu, R. Rahmani-Torkaman, J. Hughes, "A pseudo tophat mathematical morphological approach to edge detection in dark regions," Original Research Article Pattern Recognition, Volume 35, Issue 1, January 2002, pp 199-210.
- [51] Zhengchun Lin, Jinska I, Junka J, Zhyan Wang, "Edge detection in the feature space," Original Research Article Image and Vision Computing, Volume 29, Issues 2–3, February 2011, pp 142-154.
- [52] V. Srinivasan, P. Bhatia, S.H. Ong, "Edge detection using a neural network," Original Research Article Pattern Article Pattern
- Recognition, Volume 27, Issue 12, December 1994, pp 1653-1662.
- [53] Marte A. Ramírez-Ortegón, Ernesto Tapia, Lilia L. Ramírez- Ramírez, Raúl Rojas, Erik Cuevas, "Transition pixel: A concept for binarization based on edge detection and gray-intensity histograms," Original Research Article Pattern Recognition, Volume 43, Issue 4, April 2010, pp 1233-1243.
- [54] Zhongwu Wang, John R. Jensen, Jungho Im. An automatic regionbased image segmentation algorithm for remote sensing applications. Environmental Modelling & Software, Volume 25, Issue 10, October 2010, Pages 1149-1165.
- [55] Hepzibah A. Christinal, Daniel Díaz-Pernil, Pedro Real. Region- based segmentation of 2D and 3D images with tissue-like P systemsOriginal Research Article Pattern Recognition Letters, Volume 32, Issue 16, 1 December 2011, Pages 2206-2212.
- [56] Chung-Lin Huang, Tai-Yuen Cheng, Chaur-Chin Chen. Color images' segmentation using scale space filter and markov random field. Pattern Recognition, Volume 25, Issue 10, October 1992, pp. 1217-1229.
- [57] Y. Kim, Hyun S. Yang. A systematic way for region-based image segmentation based on Markov Random Field model. Pattern Recognition Letters, Volume 15, Issue 10, October 1994, pp. 969-976.
- [58] Zoltan Kato, Ting-Chuen Pong. A Markov random field image segmentation model for color textured images. Image and Vision Computing, Volume 24, Issue 10, 1 October 2006, pp. 1103-1114.

e-ISSN: 2251-7545

- [59] Xiao Wang, Han Wang. Markov random field modeled range image segmentation. Pattern Recognition Letters, Volume 25, Issue 3, February 2004, pp. 367-375.
- [60] S.A. Barker, P.J.W. Rayner. Unsupervised image segmentation using Markov random field models. Pattern Recognition, Volume 33, Issue 4, April 2000, pp. 587-602.
- [61] Alfonso Vitti. The Mumford–Shah Variational Model For Image Segmentation: An Overview Of The Theory, Implementation And Use. ISPRS Journal of Photogrammetry and Remote Sensing, Volume 69, April 2012, pp. 50-64.
- [62] Xiaojun Du, Wumo Pan, Tien D. Bui. Text Line Segmentation In Handwritten Documents Using Mumford–Shah Model. Pattern Recognition, Volume 42, Issue 12, December 2009, pp. 3136-3145.
- [63] Noha El-Zehiry, Prasanna Sahoo, Adel Elmaghraby. Combinatorial Optimization Of The Piecewise Constant Mumford-Shah Functional With Application To Scalar/Vector Valued And Volumetric Image Segmentation. Image and Vision Computing, Volume 29, Issue 6, May 2011, pp. 365-381.
- [64] Jin-Ping Song, Shuai-Jie Li. An Improved Mumford-Shah Model and Its Applications to Image Processing with the Piecewise Constant Level Set Method. Acta Automatica Sinica, Volume 33, Issue 12, December 2007, pp. 1259-1262.
- [65] Lena Chang. Multispectral image compression using eigenregionbased segmentation. Pattern Recognition, Volume 37, Issue 6, June 2004, pp. 1233-1243.
- [66] Ragnar Nohre. Computer vision: Compress to comprehend.
- Pattern Recognition Letters, Volume 16, Issue 7, July 1995, pp. 711-717.
  [67] Sambhunath Biswas, "Segmentation based compression for graylevel images," Original Research Article Pattern Recognition, Volume 36, Issue 7, July 2003, pp 1501-1517.
- [68] Yibing Yang, Hong Yan, Donggang Yu, "Content-lossless document image compression based on structural analysis and pattern matching," Original Research Article Pattern Recognition, Volume 33, Issue 8, August 2000, pp 1277-1293.
- [69] Chung-Tao Chu, Dimitris Anastassiou, Shih-Fu Chang, "Hybrid objectbased/block-based coding in video compression at very low bitrate," Original Research Article Signal Processing: Image Communication, Volume 10, Issues 1–3, July 1997, pp 159-171.
- [70] Robert J. Bonneau, Henry E. Meadows, "A Multiresolution Markov Approach to Model-Based Image Compression," Original Research Article Digital Signal Processing, Volume 11, Issue 4, October 2001, pp 346-358.
- [71] Kun Qin, Kai Xu, Feilong Liu, Deyi Li, "Image segmentation based on histogram analysis utilizing the cloud model," Original Research Article Computers & Mathematics with Applications, Volume 62, Issue 7, October 2011, pp 2824-2833.
- [72] Alireza Khotanzad, Abdelmajid Bouarfa, "Image segmentation by a parallel, non-parametric histogram based clustering algorithm," Original Research Article Pattern Recognition, Volume 23, Issue 9, 1990, pp 961-973.
- [73] N Bonnet, J Cutrona, M Herbin, "A "no-threshold" histogram-based image segmentation method," Pattern Recognition, Volume 35, Issue 10, October 2002, pp.2319-2322.
- [74] Guang-Hai Liu, Jing-Yu Yang, "Content-based image retrieval using color difference histogram," Original Research Article Pattern Recognition, Volume 46, Issue 1, January 2013, pp 188-198.
- [75] Mohammad J. Abdollahifard, Karim Faez, Mohammadreza Pourfard, Mojtaba Abdollahi, "A histogram-based segmentation method for characterization of self-assembled hexagonal lattices," Original Research Article Applied Surface Science, Volume 257, Issue 24, 1 October 2011, pp 10443-10450.
- [76] A. Nakib, H. Oulhadj, P. Siarry, "Image histogram thresholding based on multiobjective optimization,O" riginal Research Article Signal Processing, Volume 87, Issue 11, November 2007, pp 2516-2534.
- [77] Liu, J., Ma, Y., Chen, K.,Li, S.-B., "A novel color image segmentation method based on improved region growing," Lecture Notes in Computer Science (including subseries Lecture Notes in Artificial Intelligence and Lecture Notes in Bioinformatics) 7530 LNAI, 2012, pp. 365-373.

[78] Angelina, S., Suresh, L.P., Veni, S.H.K., "Image segmentation based on genetic algorithm for region growth and region merging,"



The Proceeding of International Conference on Soft Computing and Software Engineering 2013 [SCSE'13],

San Francisco State University, CA, U.S.A., March 2013

Doi: 10.7321/jscse.v3.n3.15

- International Conference on Computing, Electronics and Electrical Technologies, ICCEET 2012, art. no. 6203833, pp. 970-974.
- [79] Ye Zhou, John Starkey, Lalu Mansinha, "Segmentation of petrographic images by integrating edge detection and region growing," Original Research Article Computers & Geosciences, Volume 30, Issue 8, October 2004, pp 817-831.
- [80] Chung-Chia Kang, Wen-June Wang, Chung-Hao Kang, "Image segmentation with complicated background by using seeded region growing," Original Research Article AEU -International Journal of Electronics and
- Communications, Volume 66, Issue 9, September 2012, pp 767-771. [81] Jean-Philippe Thiran, Vincent Warscotte, Benoît Macq, "A queuebased region growing algorithm for accurate segmentation of multi-dimensional digital images," Original Research Article Signal Processing, Volume 60, Issue 1, July 1997, pp 1-10.
- [82] Chantal Revol, Michel Jourlin, "A new minimum variance region growing algorithm for image segmentation," Original Research Article Pattern Recognition Letters, Volume 18, Issue 3, March 1997, pp 249-258.
- [83] A. Moghaddamzadeh, N. Bourbakis, "A fuzzy region growing approach for segmentation of color images," Original Research Article Pattern Recognition, Volume 30, Issue 6, June 1997, pp 867-881.
- [84] Z. Peter, V. Bousson, C. Bergot, F. Peyrin, "A constrained region growing approach based on watershed for the segmentation of low contrast
- growing approach based on watershed for the segmentation of low contrast structures in bone micro-CT images," Original Research Article Pattern Recognition, Volume 41, Issue 7, July 2008, pp 2358-2368.
   [85] Alain Tremeau, Nathalie Borel, "A region growing and merging described to the second structure in Particle Pattern in the second structure in the second stru
- algorithm to color segmentation," Original Research Article Pattern Recognition, Volume 30, Issue 7, July 1997, pp 1191-1203.
- [86] Maria Dolores Gil Montoya, C. Gil, I. Garc a, "The load unbalancing problem for region growing image segmentation algorithms," Original Research Article Journal of Parallel and Distributed Computing, Volume 63, Issue 4, April 2003, pp 387-395.
- [87] Yian-Leng Chang, Xiaobo Li, "Fast image region growing," Original Research Article Image and Vision Computing, Volume 13, Issue 7, September 1995, pp 559-571.
- [88] Aminah Abdul Malek, Wan Eny Zarina Wan Abdul Rahman, Arsmah Ibrahim, Rozi Mahmud, Siti Salmah Yasiran, Abdul Kadir Jumaat, "Region and Boundary Segmentation of Microcalcifications using Seed-Based Region Growing and Mathematical Morphology," Original Research Article Procedia - Social and Behavioral Sciences, Volume 8, 2010, pp 634-639.
- [89] Maria Kallergi, Kevin Woods, Laurence P. Clarke, Wei Qian, Robert A. Clark, "Image segmentation in digital mammography: Comparison of local thresholding and region growing algorithms," Original Research Article Computerized Medical Imaging and Graphics, Volume 16, Issue 5, September– October 1992, pp 323-331.
- [90] Hazem M Raafat, Andrew K.C Wong, "A texture informationdirected region growing algorithm for image segmentation and region classification," Original Research Article Computer Vision, Graphics, and Image Processing, Volume 43, Issue 1, July 1988, pp 1-21.
- [91] Ye Zhou, John Starkey, Lalu Mansinha, "Segmentation of petrographic images by integrating edge detection and region growing," Original Research Article Computers & Geosciences, Volume 30, Issue 8, October 2004, pp 817-831.
- [92] Todd R. Reed, Harry Wechsler, Michael Werman, "Texture segmentation using a diffusion region growing technique," Original Research Article Patter Recognition, Volume 23, Issue 9, 1990, pp 953-960.
- [93] Hazem M. Raafat, Andrew K.C. Wong, "A texture informationdirected region growing algorithm for image segmentation and region classification," Computer Vision, Graphics, and Image Processing, Volume 42, Issue 1, April 1988, pp 133-134.
- [94] Michel Kocher, Riccardo Leonardi, "Adaptive region growing technique using polynomial functions for image approximation," Original Research Article Signal Processing,

e-ISSN: 2251-7545

Volume 11, Issue 1, July 1986, pp 47-60.

- [95] Andrew Mehnert, Paul Jackway, "An improved seeded region growing algorithm," Original Research Article Pattern Recognition Letters, Volume 18, Issue 10, October 1997, pp.1065-1071.
- [96] Jean-Pierre Gambotto, "A new approach to combining region growing and edge detection," Original Research Article Pattern Recognition Letters, Volume 14, Issue 11, November 1993, pp.869-875.
- [97] Marc Willebeek-Lemair, Anthony P. Reeves, "Solving nonuniform problems on SIMD computers: Case study on region growing," Original Research Article Journal of Parallel and Distributed Computing, Volume 8, Issue 2, February 1990, pp.135-149.
- [98] N. Copty, S. Ranka, G. Fox, R.V. Shankar, "A Data Parallel Algorithm for Solving the Region Growing Problem on the Connection Machine," Journal of Parallel and Distributed Computing, Volume 21, Issue 1, April 1994, pp 160-168.
- [99] Bir Bhanu, Wilhelm Burger, "Approximation of displacement fields using wavefront region growing," Original Research Article Computer Vision, Graphics, and Image Processing, Volume 41, Issue 3, March 1988, pp 306-322.
- [100] Guillaume Damiand, Patrick Resch, "Split-and-merge algorithms defined on topological maps for 3D image segmentation," Original Research Article Graphical Models, Volume 65, Issues 1–3, May 2003, pp 149-167.
- [101] Shiuh-Yung Chen, Wei-Chung Lin, Chin-Tu Chen, "Split-and-merge image segmentation based on localized feature analysis and statistical tests," Original Research Article CVGIP: Graphical Models and Image Processing, Volume 53, Issue 5, September 1991, pp 457-475.
- [102] I.N. Manousakas, P.E. Undrill, G.G. Cameron, T.W. Redpath, "Splitand-Merge Segmentation of Magnetic Resonance Medical Images: Performance Evaluation and Extension to Three Dimensions," Original Research Article Computers and Biomedical Research, Volume 31, Issue 6, December 1998, pp393-412.
- [103] Lifeng Liu, Stan Sclaroff, "Deformable model-guided region split and merge of image regions," Original Research Article Image and Vision Computing, Volume 22, Issue 4, 1 April 2004, pp 343354.
- [104] Vincent Barra, "Robust segmentation and analysis of DNA microarray spots using an adaptative splitand merge algorithm," Original Research Article Computer Methods and Programs in Biomedicine, Volume 81, Issue 2, February 2006, pp 174-180.
- [105] Zhihua Zhang, Chibiao Chen, Jian Sun, Kap Luk Chan, "EM algorithms for Gaussian mixtures with split-and-merge operation," Original Research Article Pattern Recognition, Volume 36, Issue 9, September 2003, pp 1973-1983.
- [106] Robert H. Laprade, "Split-and-merge segmentation of aerial photographs," Computer Vision, Graphics, and Image Processing, Volume 44, Issue 1, October 1988, pp 77-86.
- [107] Karel C. Strasters, Jan J. Gerbrands, "Three-dimensional image segmentation using a split, merge and group approach," Original Research Article Pattern Recognition Letters, Volume 12, Issue 5, May 1991, pp 307-325.
- [108] Matti Pietikäinen, Azriel Rosenfeld, Ingrid Walter, "Split-and-link algorithms for image segmentation," Original Research Article Pattern Recognition, Volume 15, Issue 4, 1982, pp 287-298.
- [109] A.P. Nagare "License Plate Character Recognition System using Neural Network", International Journal of Computer Application, vol. 25 No.10.
- [110] Shashank Araokar "Visual Character Recognition using Artificial Neural Networks."
- [111] B. Indira, M. Shalini, M.V.R Murthy, M.S Shaik "Classification and Recognition of Printed Hindi Characters using Artificial Neural Networks."
- [112] L. Jin, H. Xian, J. Bie, Y. Sun, H.Hou, Q. Niu "License Plate Recognition Algorithm for Passanger Cars in Chinese Residential Areas", ISSN 1424-8220.
- [113] Otham Khalifa, Sheroz Khan, Rafiqul Islam, Ahmad Suleiman "Malaysian Vehicle License Plate Recognition", The International Arab Journal of International Technology, vol.4, No. 4, Oct 2007.
- [114] M.F Zakaria, S.A Suandi "Malaysian Car Number Plate Detection System Based on Template Matching and Colour Information", International Journal on Computer Science and Engineering, vol.2, No.4, 2010.
- [115] Stuti Asthana, Niresh Sharma, Rajdeep Singh "Vehicle Number Plate Recognition using Multiple Layer Back Propoagation Neural



The Proceeding of International Conference on Soft Computing and Software Engineering 2013 [SCSE'13],

San Francisco State University, CA, U.S.A., March 2013 Doi: 10.7321/iscse.v3.n3.15

Networks", International Journal of Computer Technology and Electronics Engineering, vol.1, Issue 1. e-ISSN: 2251-7545

- [116] C.N.E Anagnostopoulos, I.E Anagnostopoulos, V. Loumos, E. Kayafas "A License Plate-Recognition Algorithm for Intelligent Transportation System Applications", IEEE Transactions of Intelligent Transportation Systems, vol.7, No.3, Sept 2006.
- [117] M.F Zafar, D. Mohamad, R.M. Othman "On-line Handwritten Character Recognition: An Implementation of Counterpropagation Neural Net."
- [118] M. Meshesha, C.V. Jawahar "Optical Character Recognition of Amharic Documents."
- [119] H.A. Maarif, Sar Sardy "Plate Number Recognition by using Artificial Neural Network."
- [120] S. Saha, S. Basu, M. Nasipuri "Automatic Localization and Recognition of License Plate Characters for Indian Vehicles", International Journal of Computer Science and Emerging Technologies, vol.2, No.4, Aug 2011.
- [121] A. Guhe, S. Deshmukh, B. Borekar, A. Kailaswar, M.E. Rane "Coal Mines Security System", International Journal of Computer Science Issues, vol.9, Issue.3, No.3, May 2012.
- [122] N.A. Jusoh, J.M. Zain "Application of Freeman Chain Codes: An Alternative Recognition Technique for Malaysian Car Plates", International Journal of Computer Science and Network Security, vol.9, No.11, Nov 2009.
- [123] S.K. Sangame, R.J. Ramteke, Yogesh V.G "Recognition Of Isolated Handwritten Kannada Characters Using Invariant Moments And Chain Code", World Journal of Science and Technology, ISSN: 2231-2587, 2011.
- [124] A. Sulaiman, M.N. Sulaiman, M. Othman, R. Wirza "Chain Coding and Pre Processing Stages of Handwritten Character Image File", Electronic Journal of Computer Science and Information Technology, vol.2, No.1, 2010.
- [125] S. Madhvanath, G. Kim, V. Govindaraju "Chaincode Contour Processing for Handwritten Word Recognition" IEEE Transactions on Pattern Analysis and Machine Intelligence, vol.21, No.9, Sep 1999.
- [126] H. sarukhanyan, S. Alaverdyan, G. Petrosyan "Automation Number Plate Recognition System."
- [127] S.A. Daramola, E. Adetiba, A.U. Adoghe, J.A. Badejo, I.A. Samuel, T. Fagorusi "Automatic Vehicle Identification System Using License Plate", Internatinal Journal of Engineering Science and Technology, vol.3, No.2, Feb 2011.
- [128] A.B. Poritz "Hidden Markov Models: A Guided Tour", IEEE, 1988.
- [129] K. Aas, L. Eikvil, T. Andersen "Text Recognition from Grey Level Images Using Hidden Markov Models."
- [130] D.B. Paul "Speech Recognition Using Hidden Markov Models."
- [131] Phil Blunsom "Hidden Markov Models", Aug 2004.
- [132] T.D. Duan, T.L.H.Du, T.V. Phuoc, N.V. Hoang "Building an Automatic Vehicle License-Plate Recognition System" International Conference in Computer Science, Feb 2005.
- [133] "Hidden Markov Models With Duration-Dependent State Transition Probabilities", Electronics Letters, vol.27, No.8, Apr 1991.
- [134] A Review on Image Segmentation Techniques. N. R. Pal and S. K. Pal. Pattern Recognition Vol. 26, No. 9, pp. 1277-1294. Pattern Recognition Society. Pergamon Press Ltd. 1993