Journal Logo

Icarus 00 (2021) 1-20

# Coupled orbital-thermal evolution of Miranda

E. Verheylewegen<sup>a</sup>, Ö. Karatekin<sup>b</sup>, B. Noyelles<sup>a</sup>

<sup>a</sup>Namur Centre for Complex Systems, naXys, University of Namur, Namur, Belgium <sup>b</sup>Royal Observatory of Belgium, Brussels, Belgium

#### Abstract

Miranda has a unusually high inclination ( $I = 4.338^{\circ}$ ), and its surface reveals signs of past endogenic activity. Investigations of the dynamical aspects of its orbital evolution suggest probable resonant processes, in particular with Umbriel, as an explanation for the present high inclination of Miranda. The tidal heating induced by gravitational interactions can lead to the rise of eccentricities and, consequently, to the increased dissipation of energy inside the satellite and higher internal temperatures. We study here the possible increase in eccentricities caused by orbital resonances and the resulting endogenic heating on Miranda taking into account its temperature dependent rheology. The coupled orbital-thermal evolution model was run with different rheological models and the thermal parameters starting form a cold thermal state, in radiative equilibrium with the environment. For the nominal parameters of the evolution scenarios studied, the resonances were not sufficient to rise neither the eccentricities nor the internal temperatures significantly. Lowest dissipation function Q of around 100 and final eccentricity of  $e \approx 0.02$  were obtained during the resonance 3:1 with Umbriel.

Keywords: Uranus, satellites; Satellites, dynamics; Thermal histories; Resonances, orbital; moons, interior

# 1. Introduction

The flyby of the giant planets and their moons by *Voyager 2* resulted in the most valuable planetary data set on the outer Solar System. For the Uranian System, the southern hemispheres of the moons were the only enlightened part (Smith et al., 1986) but these images show that the surfaces of the main Uranian satellites present signs of both endogenic activity and of the impact environment in the early stages of the evolution (Brown et al., 1991). The spacecraft *Voyager* made closest encounter flyby with Miranda, and was able to capture details of the tectonic structures on the surface with relatively high resolution. The data from Miranda as well as Ariel show signs of endogenic resurfacing associated with cryo-volcanism process (Plescia 1987, 1988).

The moon Miranda is enigmatic because Miranda has a quite small size (Thomas, 1988) in comparison with other satellites of Uranus with complex geological features suggesting potentially interesting geological history. The surface is composed of two types of fields: older craterised regions and regions called coronae (Strobell and Masursky, 1987) showing signs of diapirism phenomenon (Pappalardo et al., 1997). Following Brown et al. (1991) the thermal history of Miranda is divided into at least 2 distinct periods where the coronae structures and diapirism appeared in the last period. A probable explanation of the coronae structures is given by a tidal heating induced by gravitational interaction between satellites. The sine-qua none condition is the pumping of eccentricities by resonance processes. For Miranda, Dermott et al. (1988) estimate an increase of 20 K with a pumped eccentricity of 0.1. Tittemore and Wisdom (1990) evaluate the tidal heating of Miranda induced by the 3:1 mean-motion resonance with Umbriel. They observe large variations in eccentricities during chaotic stages of the evolution but the final eccentricity of Miranda is not sufficiently maintained if the tidal heating is the only considered process. Another important dynamical element of the Uranian

System pointed out by Tittemore and Wisdom (1989) is the current high inclination of Miranda ( $I = 4.338^{\circ}$ ) implied by the probable capture in the 3:1 resonance with Umbriel.

In a same time, Peale (1988) shows that Miranda and Ariel are too small for being only heated by tidal effect. He gives the idea to consider another phenomenon like a catastrophic event to increase eccentricities. He also proposes to introduce reliable rheology models and thermal parameters.

Here, we study the possible increase of eccentricities by orbital resonance and the resulting endogenic heating by a coupled orbital thermal evolution model. The thermal evolution considers radiogenic and tidal heating involved by the change in the orbital elements when a pair of satellites passes through a mean-motion resonance. The orbital evolution modelizes this passage through the resonance with an averaged 3 body problem, and the coupling of the two parts depends on the tidal ratio  $(k_2/Q)_s$  for the satellite, computed in the thermal module and used in the dynamical one. We consider the heating on each satellite involved. By different rheological models (Maxwell, Burgers and Andrade), we compute the rigidity and the viscosity depending on the temperature inside the satellite. We implement next the ratios  $(k_2/Q)_s$  for each satellite and make evolve the orbital elements with these new ratios. We insist on the fact that we propose a coupled model. We do not consider independently the orbital and thermal evolutions but exchange information between both modules during the whole simulation.

We present the thermal evolution in the first section containing the process of resolution of the heat equation with source terms for a one dimensional sphere. These source terms are detailed and the thermal parameters are defined according to a homogenous mixture of silicates and ices. We also introduce the three rheological models and the associated computation of the dissipation function Q. The second section presents the dynamical module which introduces the resonance 3:1 between Miranda and Umbriel. The Hamiltonian formalism is used to model the 3 body problem and its averaging. The resulting dynamics is successfully compared with numerical outcomes of the complete 3 body problem. The coupled thermal and orbital evolution is presented in the third section and applied to the pair of satellites Miranda-Umbriel in the fourth section. This latter is divided in two cases : a *nominal scenario* showing the coupled evolution of Miranda with realistic thermal and dynamical parameters/variables, and an *extreme scenario* considering higher orbital eccentricity to try to enhance tidal heating. These two cases show the difficulty to heat a satellite starting form a relatively cold initial state with uniform interior temperatures and surface temperatures in radiative thermal equilibrium. Finally, we present in the last section the conclusions and perspectives.

## 2. Thermal Evolution

The satellites of the outer Solar System have various components. Although some of them are exclusively composed by rocks (i.e. Io), the majority of the moons are composed of silicates and ices. This mixture is sometimes homogenous or forms several layers creating a differentiated satellite. Constraints on the composition are given by methods like infrared spectrophotometry which shows for Miranda, a surface composed mainly by water ice (Brown and Clark, 1984). Miranda's bulk density  $\rho$ =1200 kg/m<sup>3</sup> suggests that its interior is mainly composed of water ice and silicate rocks. Whether it is differentiated or not is not known because of the lack of sufficient information on external gravitational field.

Following the accretion from a mixture of rock and ice, Miranda could have started differentiating if there was sufficient internal heating. The diverse and exotic surface and coronae suggest upwellings of warm material below the surface. The relatively young age and geology of the coronae is consistent with a temporary geological activity after its formation. It is likely that this internal activity was not active long time enough to alter the whole surface and differentiate the interior (Greenberg et al., 1991). The timing is uncertain but such internal activity could be caused by tidal heating and explained if Miranda was temporarily in a resonant obit with a forced eccentricity.

We start the calculations considering Miranda as a homogenous mixture of silicate rocks and water ice. The phase changes of ice are complex and the involvement of components like methane or ammonium, which decrease the melting point of temperature, complicates the study of internal structures evolution (Hussmann et al., 2009). The suspicion of liquid water in some of the moons (Hussmann et al., 2006) is only validated by an internal heating of the satellite. The main heating sources we consider are due to the radiogenic decay of elements in the silicates and the tides due to gravitational effects.

Considering typical ice and silicate densities of  $\rho_i = 917 \text{ kg/m}^3$  and  $\rho_s = 2500 \text{ kg/m}^3$ , the mass and volume fraction of silicate rocks are  $x_s = 0.37\%$  and  $f_s = 0.45\%$  respectively. The specific heat  $C_p = 900 \text{ J kg}^{-1} \text{ K}^{-1}$  and

thermal conductivity k = 5.2 W m<sup>-1</sup> K<sup>-1</sup> of the mixture are calculated based on mass and volume fractions of the silicates and ices (cf. Table 1):

$$C_p = x_s C_{ps} + (1 - x_s) C_{p_i}$$
  
 $k = f_s k_s + (1 - f_s) k_i$ ,

where the  $x_s$  and  $f_s$  correspond to the mass and volume fractions of silicates respectively.

Heat transfer occurs principally by conduction. The transfer of heat by conduction in a one dimension spherically symmetric body is described by the following differential equation (e.g. Schubert et al. (2001)):

$$\frac{\partial T(r,t)}{\partial t} = \alpha \left[ \frac{\partial^2 T(r,t)}{\partial r^2} + \frac{2}{r} \frac{\partial T(r,t)}{\partial r} \right] + \frac{H}{\rho C_p} , \qquad (1)$$

which shows variation of temperature as a function of satellite radius (r) and time (t). The parameter  $\alpha = \frac{k}{\rho C_p}$  is the thermal diffusivity. *H* is the rate of internal heat generation: in our case, we assume radiogenic heating and tidal dissipation. The heat transfer problem is solved numerically using the finite differences. The surface temperature  $T_{surf}$  is set to the equilibrium temperature  $T_{eq} = 84$  K and is kept constant along the simulation. To start the calculations, a constant initial temperature profile is assumed with  $T(r) = T_{surf}$ . In the center of the satellite (r = 0), we assumed thermal symmetry i.e.,  $\partial T(0, t)/\partial r = 0$ .

Table 1. Physical parameters of the thermal model.

	Symbol	Unit	Ice	Silicate rocks	Homogenous body
Density	ρ	kg m⁻³	917	2500	1200
Specific heat	Ср	$J kg^{-1} K^{-1}$	888.7	920	900
Conduction	k	$W m^{-1} K^{-1}$	5.4	4.2	5.2
Rigidity	$\mu$	Pa	$4.5 \times 10^{9}$	$65 \times 10^{9}$	$27 \times 10^{9}$

In the thermal evolution calculations, we did not consider changes in porosity and the average radius is assumed to remain constant over the simulation time (3-6 Myr). Note that the characteristic time scale of the conduction is proportional to  $R^2 \alpha^{-1}$  and is  $\approx$  360 million years.

Heat is generated inside the silicate part of the satellites through the radioactive decay of unstable isotopes. The energy emission and the rate of decay depend on the species of radioactive isotope. More than 98% of the total radiogenic heat arises from the decay of the single isotopes of uranium <sup>238</sup>U, <sup>235</sup>U, of thorium <sup>232</sup>Th and order of 1% for potassium <sup>40</sup>K. In the first stages of the evolution, the short-lived radioactive elements <sup>26</sup>Al, <sup>60</sup>Fe and <sup>53</sup>Mn, have a primordial role but are insignificant later. In this study, we consider the radioactive data for the long-lived radioactive elements described in Douce (2011) for the radiogenic heating. The short-lived elements will be used for the initial temperature profile (cf. Section 5.1). These elements are gathered in Table 2 from (Douce, 2011).

Taking concentrations consistent with the present Earth's mantle (Kargel and Lewis, 1993), the present day radioactive heat production in the mass fraction of silicate rocks of Miranda is  $7 \times 10^{-12}$  W/kg or  $\approx 10^8$  W. With the heat capacity of  $C_p = 900$  J kg<sup>-1</sup> K<sup>-1</sup>, the rate of increase in temperature due to radioactive decay is only  $\approx 0.2$  K over one million year. The short-lived radioactive elements on the other hand can provide  $2 \times 10^{-7}$  W/kg or  $\approx 5 \times 10^{12}$  W over the first few million years.

Tidal dissipation may produce enough heat to keep the internal temperatures, depending on the orbital eccentricity as well as the internal structure and the rheology. The quantity that characterizes the global dissipation resulting from the non-elastic rheology is the quality factor Q, defined as the ratio of the dissipated energy during one cycle of sinusoidal straining, to the peak energy stored in the system.

For a homogeneous spherical incompressible body with surface gravity g and density  $\rho$ , the surface potential Love numbers of degree 2, is expressed as:

$$k_2 = \frac{3}{2} \left( 1 + \frac{19\tilde{\mu}}{2\rho g R} \right)^{-1}, \tag{2}$$

	$H_{rad_i}$	$\lambda_i$	$t_{dv_i}$	$C_i^0$	$C_i^a$
Isotope	$W kg^{-1}$	$s^{-1}$	yrs		
<sup>238</sup> U	$9.46 \times 10^{-5}$	$4.19 \times 10^{-18}$	$4.47 \times 10^{9}$	0.992 75	
<sup>235</sup> U	$5.69 \times 10^{-4}$	$3.12 \times 10^{-17}$	$7.04 \times 10^{8}$	0.007 20	
<sup>232</sup> Th	$2.64 \times 10^{-5}$	$1.56 \times 10^{-18}$	$1.41 \times 10^{10}$	1	
<sup>40</sup> K	$2.92\times10^{-5}$	$1.72 \times 10^{-17}$	$1.28 \times 10^9$	$1.17\times10^{-4}$	
<sup>26</sup> Al	$4.55 \times 10^{-1}$	$3.06 \times 10^{-14}$	$7.17 \times 10^{5}$	0	$5.8 \times 10^{-5}$
<sup>60</sup> Fe	$7.19 \times 10^{-2}$	$1.46 \times 10^{-14}$	$1.50 \times 10^{6}$	0	$7 \times 10^{-7}$
<sup>53</sup> Mn	$6.38 \times 10^{-3}$	$5.87 \times 10^{-15}$	$3.74 \times 10^{6}$	0	$9 \times 10^{-6}$

Table 2. Decay information for the long and short-lived radioactive elements (Douce, 2011). The parameters  $H_{rad_i}$ ,  $\lambda_i$ ,  $C_i^0$  and  $C_i^c$  are respectively the rate of radioactive heat production per kg of the initial parent isotope, the decay constant, the half-lived time and the current and initial (4.56 Ga ago) isotopic abundances of each element.

where *R* is the radius of the body and  $\tilde{\mu}$  is a complex rigidity obtained by applying the correspondence principle (Peltier, 1974). Its expression for different rheological models is given in this section. Among these models Maxwell rheology provides the simplest non-elastic phenomenological rheology adequate for describing dissipation occurring during tidal forcing. The stress relaxation behavior is described in terms of the Maxwell time  $\tau_M = \eta/\mu$ . For forcing periods less than the characteristic Maxwell time  $\tau_M$ ,  $t < \tau_M$  the elastic response predominates and  $\tilde{\mu} \approx \mu$ . The dissipative effects are negligible. For much longer forcing periods  $t > \tau_M$  the viscous response predominates and the material behaves like a fluid,  $\tilde{\mu} \approx 0$ . Maxwell relaxation time for icy moons are in the order of days with a viscosity of  $\eta = 10^{15}$  Pa s, and rigidity  $\mu = 4.5 \times 10^9$  Pa.

There is little known about the exact rheology parameters of outer Solar System satellites. Their elastic properties can be estimated using the Voigt-Reuss-Hill approximation which provides an arithmetic mean between Voigt and Reuss models (Mavko et al., 2009):

$$\mu_{Voigt} = x_s \mu_s + (1 - x_s) \mu_i , \qquad (3)$$

and Reuss rigidity :

$$\mu_{Reuss} = \left[\frac{x_s}{\mu_s} + \frac{(1-x_s)}{\mu_i}\right]^{-1},\tag{4}$$

where  $\mu_s$  and  $\mu_i$  are the rigidities of silicates and ices respectively (cf. Table 1).

Rheology of ice can be complicated, involving several different deformation mechanisms, some of which are non-Newtonian. We assume a temperature dependent ice rheology, with a Newtonian viscosity  $\eta(T)$  that takes the form (see e.g. Parmentier and Zuber (2007)):

$$\eta(T) = \eta_0 \exp\left[\frac{E_a}{R_g T_m} \left(\frac{T_m}{T} - 1\right)\right],\tag{5}$$

where  $T_m$  is the reference temperature and  $\eta_0$  the viscosity at  $T = T_m$ . The constants  $E_a = 50 \ 10^3$ J/mol and  $R_g = 8.31$  J/mol/K are the activation energy and the gas constant respectively.

The tidal deformation and resulting deformation of the ice-rock mixture can be calculated using rheological models which combine elastic (Karato, 1998) and viscous deformations. We consider in this study three rheological models: Maxwell, Burgers and Andrade.

The linear viscoelastic Maxwell rheological model gives the complex rigidity  $\tilde{\mu} = Re(\tilde{\mu}) + Im(\tilde{\mu})$  as:

$$\tilde{\mu}(\omega) = \frac{\mu \eta^2 \omega^2}{\mu + \eta^2 \omega^2} + i \frac{\mu^2 \eta \omega}{\mu + \eta^2 \omega^2} , \qquad (6)$$

where the tidal forcing frequency  $\omega$  equals the mean motion *n* of a synchronously rotating satellite;  $\mu$  and  $\eta$  are the elastic rigidity and the steady-state viscosity respectively.

The Maxwell model tends to overvalue the elastic response of bodies, associated with high viscosities. However, the model depends only on 2 parameters which constitute a big advantage compared to other models.

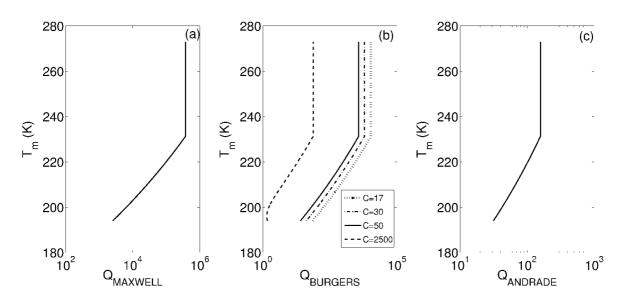


Figure 1. Value of Q obtained with Maxwell (a), Burgers (b) and Andrade (c) models in function of the melting temperature  $T_m$ .

The Burgers rheology considers a long and a short-term viscosity and is therefore more generic than the Maxwell model (Karato, 1998):

$$\tilde{\mu}(\omega) = \frac{\omega^2 \left(C_1 - \eta_1 C_2 / \mu_1\right)}{C_2^2 + \omega^2 C_1^2} + i \frac{\omega \left(C_2 + \eta_1 \omega^2 C_1 / \mu_1\right)}{C_2^2 + \omega^2 C_1^2} ,$$
(7)

with

$$C_1 = \frac{1}{\mu_1} + \frac{\eta_1}{\mu_1 \eta_2} + \frac{1}{\mu_2}$$
(8)

$$C_2 = \frac{1}{\eta_2} - \frac{\eta_1}{\mu_1 \mu_2} \omega^2 \,. \tag{9}$$

The Burgers model is more efficient than the Maxwell model in the case for instance of the response of terrestrial glaciers to tidal forces (Reeh et al., 2003). In icy satellite research, the Burgers body has been applied to calculate the despinning of Iapetus (Robuchon et al., 2010) and the tidal response of Enceladus (Shoji et al., 2013). Like Shoji et al. (2013), we assume  $\mu_2 = \mu_1$  and vary  $\eta_2/\eta_1$  between 17 and 50. As upper limit we can also consider  $\eta_2/\eta_1 = 2500$  as in (Shoji et al., 2013). The Burger rheology is relatively more complex than Maxwell model to incorporate since it requires adjustment of 4 parameters.

Andrade rheology is an empiric model based on model of viscous fluid in metals (Andrade, 1910). Resumed by (Efroimsky, 2012) in the case of bodies close to spin-orbit resonances, the model is given by :

$$\tilde{\mu} = \frac{1}{\mu} + \omega^{-\alpha} \beta \cos \frac{\alpha \pi}{2} \Gamma(\alpha + 1) - i \frac{1}{\eta \omega} - \omega^{-\alpha} \beta \sin \frac{\alpha \pi}{2} \Gamma(\alpha + 1) , \qquad (10)$$

where the parameter  $\alpha = 0.33 (0.3 - 0.38)$  is fixed like for Enceladus (Rambaux et al., 2010),

$$\beta = \mu^{\alpha - 1} / \eta^{\alpha} \approx \left[ 1 \times 10^{-13}; 1 \times 10^{-11} \right], \tag{11}$$

and  $\Gamma$  is the gamma function. The number of parameters to be determined in this model makes its handling complicated and difficult compared to Maxwell and Burger models. However, unlike the Maxwell model, the Andrade model can account for the ice anelastic response when forced at periods smaller than the material's Maxwell time (Efroimsky, 2012). The three rheology models are compared in Figure 2.

For a synchronously rotating body in an eccentric orbit the rate of energy dissipation is (see e.g Peale (1999)):

$$\frac{dE}{dt} = \left(\frac{k_2}{Q}\right)_s \frac{GM^2 n R_s^5}{a^6} \left(\frac{21}{2} e^2 + \frac{3}{2} \sin^2 \epsilon\right),$$
(12)

where G is the gravitational constant, M the mass of the planet and  $R_s$  is the satellite radius. The elements  $a, e, \epsilon$  are the semi-major axis, the eccentricity and the obliquity of the satellite, n is the mean motion. Their mean values are given following the JPL website. The value of the radius for the planet  $R_p$  corresponds to the values of  $J_2$  and  $J_4$ . The physical parameters considered for Uranus are in Table 3. The physical parameters and the orbital elements of the satellites are gathered in Tables 4 and 5 respectively.

Table 3. Uranus' physical properties

Parameter (unit)	Value	Reference
$GM (km^3/s^2)$	5 793 964 ± 6	Jacobson (2007)
$J_2   imes 10^6$	$3\ 341.29\pm 0.72$	Jacobson (2007)
$J_4 \times 10^6$	$-30.44 \pm 1.02$	Jacobson (2007)

The derivation of the formula (12) assumes that the body is incompressible, the rotation is uniform and synchronous.

The dissipated energy is associated with orbital parameters as it arises from two distinct sources of time dependence in the tide: time variation in the distance to the tide-raising planet, and the optical libration (the relative rocking motion of a uniformly rotating satellite relative to the planet that results from the nonuniform motion in the elliptic orbit). The dissipation depends on semi-major axis, eccentricity and inclination of the orbit, these last two parameters varying with the encounter of resonances. Although the effect is not significant, we keep the effect on the obliquity which is computed at the Cassini State 1 by Noyelles (2010):

$$\epsilon_{eq} \approx \frac{\sin I}{\alpha / \dot{\Omega} + \cos I} , \qquad (13)$$

where

$$\alpha = \frac{3}{2} \frac{(C-A)n}{C} , \qquad (14)$$

where A and C, the principal moments of inertia, are given by:

$$A = \frac{4}{15} \rho \pi abc (b^2 + c^2)$$

$$C = \frac{4}{15} \rho \pi abc (a^2 + b^2),$$
(15)

where a, b and c depend on the satellite shape. Their values are resumed in Table 4.

Internal heating due to tidal dissipation would increase the internal temperatures. The temperature dependent viscosity decreases with increasing temperatures resulting in an increase of  $k_2/Q$  and tidal dissipation. The orbital and thermal evolution are coupled through the parameter  $k_2/Q$  which affects the orbital parameters and resonances as described in the section 5.

#### 3. Dynamical Model

In this section, we introduce the modelization of the dynamical problem. The N-body problem of Uranus and its five main satellites has already been studied in details in (Verheylewegen et al., 2013) where we consider a planeto-centric reference frame and

Parameter (unit)	Miranda	Umbriel	Reference
$GM (km^3/s^2)$	$4.4 \pm 0.4$	$81.5 \pm 5.0$	Jacobson (2007)
Mean Radius (km)	$235.8\pm0.7$	$584.7\pm2.8$	Thomas (1988)
Subplanetary equatorial			
radius (km)	240.4		Archinal et al. (2011)
Along orbit equatorial			
radius (km)	234.2		Archinal et al. (2011)
Polar radius (km)	232.9		Archinal et al. (2011)

Table 4. Physical properties of Miranda and Umbriel

Table 5. Mean orbital elements of the five main satellites at J2000 (Laskar and Jacobson, 1987): *a* is the semimajor axis, *e* the eccentricity,  $\omega$  the pericenter, *M* the mean anomaly, *I* the inclination,  $\Omega$  the ascending node, *n* the mean motion. The variables *P* and *P*<sub> $\Omega$ </sub> stand for the orbital and the node periods respectively.

Satellites	а	е	ω	М	Ι	Ω	п	Р	$P_{\Omega}$
	(km)		(deg)	(deg)	(deg)	(deg)	(deg/day)	(days)	(yr)
Miranda	129 900	0.0013	68.312	311.330	4.338	326.438	254.6906576	2.520	17.727
Umbriel	266 000	0.0039	84.709	12.469	0.128	33.485	86.8688879	8.706	126.951

- the gravitational interactions of the five main satellites seen as point masses,
- the oblateness of Uranus up to the second order  $J_2$  and  $J_4$  (cf. Table 3).

To make evolve the system in time, we also add to these latest perturbations, the tidal effect using the Kaula's formulations (see e.g. Yoder and Peale (1981)):

$$\frac{da}{dt} = 3\left(\frac{k_2}{Q}\right)_p \frac{n \, m \, R_p^5}{a^4 \, M} \left(1 + \frac{51}{4}e^2\right) - 21\left(\frac{k_2}{Q}\right)_s \frac{n \, M R_s^5}{a^4 m} e^2$$

$$\frac{de}{dt} = \frac{57}{8}\left(\frac{k_2}{Q}\right)_p \frac{n \, m}{M} \left(\frac{R_p}{a}\right)^5 e - \frac{21}{2}\left(\frac{k_2}{Q}\right)_s \frac{n \, M}{m} \left(\frac{R_s}{a}\right)^5 e ,$$
(16)

where the index p and s refer to the planet and the satellite respectively,  $R_p$  is the mean radius of the planet and m the mass of the satellite (cf. Tables 3 and 4). Due to the small oblateness of Uranus, the resonances overlap and the assumption of an isolated resonance holds only in the particular cases of small inclinations and eccentricities. Therefore we have to take into account the six resonant arguments of second order in the 3:1 mean-motion resonance between Miranda and Umbriel, which are:

$2 \theta_1 = \lambda_5 - 3\lambda_2 + 2\Omega_5$	$[I_{M}^{2}]$
$2 \theta_2 = \lambda_5 - 3\lambda_2 + \Omega_5 + \Omega_2$	$[I_M I_U]$
$2 \theta_3 = \lambda_5 - 3\lambda_2 + 2\Omega_2$	$[I_{U}^{2}]$
$2 \theta_4 = \lambda_5 - 3\lambda_2 + 2\varpi_2$	$[e_U^2]$
$2 \theta_5 = \lambda_5 - 3\lambda_2 + \varpi_5 + \varpi_2$	$[e_M e_U]$
$2 \theta_6 = \lambda_5 - 3\lambda_2 + 2\varpi_5$	$[e_M^2]$ .

where, in the left column,  $\theta_k$ , k = 1: 6 are the resonant arguments for the primary resonances with  $\lambda_i$ , the mean longitudes,  $\Omega_i$  the ascending nodes and,  $\varpi_i$  the longitudes of the pericenters. The index 5 and 2 stand respectively for Miranda and Umbriel, following the label given by chronological order of discovery of each satellite. The right column is the type of the resonance and corresponds to the first non-zero term associated with the cosine of the angle  $\theta_i$  in the perturbative potential.

With new powerful methods, we studied the N-body problem and an averaged form in Verheylewegen et al. (2013). We retrieved the main result of Tittemore and Wisdom (1989, 1990), Malhotra and Dermott (1990), namely the high

value of Miranda due to the capture in the 3:1 mean-motion resonance with Umbriel. In particular, we showed with the frequency analysis tool (Laskar, 1993) that the exit at 4.5° for the inclination of Miranda can be due to the disruption of the primary resonance by a 2:1 secondary resonance, subsequent the capture into a 3:1 secondary resonance between the frequency of the libration argument of  $\theta_1$  and the frequency of the circulation argument of  $\theta_2$  (Malhotra and Dermott, 1990, Verheylewegen et al., 2013).

For the dynamical part, our first coupled model was based on the full N-body problem with an artificial increase of the tidal ratio  $(k_2/Q)_p$  of the planet: strengthening this ratio allows the increase of the rate of evolution of the system providing that the variations of the orbital elements remain adiabatic (see e.g. (Malhotra, 1991)).

Since the characteristic timescale for the evolution of the temperature inside the satellites is long and to preserve the physical significations related to the evolution of temperature, we choose to develop an averaged form of the full dynamical problem consistent with the idea of a coupling with a thermal long-term evolution and preserve a ratio  $(k_2/Q)_p$  in accordance with the studies of Tittemore and Wisdom (1988, 1989, 1990).

Averaged models of the Uranian system have already been studied by different authors 20 years ago. Tittemore and Wisdom (1988) constructed an Hamiltonian in a planar eccentric case and extended it in a inclined circular case in (Tittemore and Wisdom, 1989) considering the 2 body gravitational interaction, the perturbation due to the oblateness of the planet, the resonant terms, and finally the perturbation due to the secular interactions between the satellites. They eventually obtained an Hamiltonian in canonical coordinates with four degrees of freedom by the addition of the two previous cases. Malhotra and Dermott (1990) worked with an inclined circular or a planar eccentric Hamiltonian separately to analyze the role of the secondary resonances in the 3:1 mean-motion inclination or eccentricity resonances respectively.

We choose to implement the method explained in the case of the Saturnian System in Champenois (1998), to select rigorously the terms needed in our modelisation and to obtain an averaged Hamiltonian depending on the inclinations and on the eccentricities in the same time. The reason of this choice is the following : the thermal heating is more efficient when we have an increase in eccentricities (cf. Equation 12) but we also think that the increase in inclination for Miranda is a key point of the evolution of the system and that the capture into the resonance  $\theta_1$  is necessary to have a good approach of the problem.

# 3.1. The Averaged Hamiltonian

By introducing Jacobian coordinates, the usual Hamiltonian is written to the first order on satellite masses (Tittemore and Wisdom, 1988):

$$\mathcal{H} = -\sum_{i=1}^{N} \frac{\mathcal{G}Mm_i}{2a_i} \left[ 1 + \sum_{n=1}^{2} J_{2n} \left( \frac{R_p}{a_i} \right)^{2n} P_{2n}(\sin \phi_i) \right] - \mathcal{R}, \qquad (17)$$

where  $m_i$  is the mass of the satellite *i*. The variable  $R_p$  is the radius of the planet corresponding to the values of  $J_2$ and  $J_4$ ,  $a_i$  is the semi-major axis of the satellite *i*. The *N* first terms in the Hamiltonian (17) consider the two-body interaction between Uranus and each satellite. The second ones are the perturbation due to the oblateness of the planet developed in classical Legendre polynomial, with  $\phi_i$  the latitude of the satellite *i*. For the Uranian system we only consider the known spherical harmonics  $J_2$  and  $J_4$ . The last term is the perturbation due to the third body contained in the disturbing function  $\mathcal{R}$ , written in the first order of masses as (e.g. Champenois (1998)):

$$\mathcal{R}_{ij} = \frac{1}{a_j} \mathcal{G} M m_j \left( \frac{a_j}{r_{ij}} - a_j \frac{\mathbf{r_i} \cdot \mathbf{r_j}}{r_j^3} \right)$$
(18)

for the outer perturbation by a satellite *j* on a satellite *i* and

$$\mathcal{R}_{ji} = \frac{1}{a_j} \mathcal{G} M m_i \left( \frac{a_j}{r_{ij}} - a_j \frac{\mathbf{r_i} \cdot \mathbf{r_j}}{r_j^3} \right)$$
(19)

in the case of the inner perturbation by a satellite *i* on a satellite *j*.

Considering the effect of Umbriel on Miranda (resp. of Miranda on Umbriel), we can rewrite the external disturbing function (18) (resp. the internal disturbing function (19)) as: E. Verheylewegen et al. / Icarus 00 (2021) 1-20

$$\mathcal{R}_{52} = \frac{1}{a_2} \mathcal{G}Mm_2 \left(\frac{a_2}{\Delta_{52}} - a_2 \frac{\mathbf{r}_5 \cdot \mathbf{r}_2}{r_2^3}\right)$$
(20)

$$\mathcal{R}_{25} = \frac{1}{a_2} \mathcal{G}Mm_5 \left(\frac{a_2}{\Delta_{52}} - a_2 \frac{\mathbf{r}_5 \cdot \mathbf{r}_2}{r_2^3}\right)$$
(21)

where  $\Delta_{52}$  is the distance between Miranda and Umbriel. Classically (see e.g. Murray and Dermott (1999)), we expand these perturbative functions to the second order in eccentricity-inclination and select the long period terms. These period terms are typically of about 100 years. The selection of these terms are introduced in the following subsections with the objective to determine the perturbative function needed in the averaged model.

# 3.1.1. The resonant terms

The resonant terms are the arguments associated with the second order mean-motion resonance 3:1 between Miranda and Umbriel. Typically we consider the six possible resonant angles summarized in the beginning of the section 3. Each resonant angle in the perturbative function is associated with a Laplace coefficient function  $f_k(\alpha)$ , k = 1 : 6 (see e.g. Murray and Dermott (1999)):

$$\begin{split} f_1(\alpha) &= \frac{1}{2} \gamma_5^2 \alpha \, b_{3/2}^{(2)} \\ f_2(\alpha) &= -\gamma_5 \, \gamma_2 \, \alpha \, b_{3/2}^{(2)} \\ f_3(\alpha) &= \frac{1}{2} \gamma_2^2 \, \alpha \, b_{3/2}^{(2)} \\ f_4(\alpha) &= \frac{1}{8} e_2^2 \left( 17 + 10 \, \alpha \, D + \alpha^2 \, D^2 \right) b_{1/2}^{(1)} \\ f_5(\alpha) &= -\frac{1}{4} e_5 \, e_2 \left( 20 + 10 \, \alpha \, D + \alpha^2 \, D^2 \right) b_{1/2}^{(2)} \\ f_6(\alpha) &= \frac{1}{8} e_5^2 \left( 21 + 10 \, \alpha \, D + \alpha^2 \, D^2 \right) b_{1/2}^{(3)} , \end{split}$$

where  $\gamma_i = \sin \frac{l_i}{2}$ ,  $\alpha = a_5/a_2$  is the ratio of semi-major axes and  $b_s^{(j)}(\alpha)$  are the coefficients of Laplace defined by (see e.g. Murray and Dermott (1999)):

$$\frac{1}{2} b_s^j(\alpha) = \frac{1}{2\pi} \int_0^{2\pi} \frac{\cos j \,\Psi \, d\Psi}{(1 - 2\alpha \cos \Psi + \alpha^2)^s} \,, \tag{22}$$

and D,  $D^2$  are the differential operators related to  $\alpha$  of first and second order of these coefficients.

The six resonant terms selected in this section are part of the **direct** resonant perturbative function. Due to our choice of a planetocentric frame, we need to consider also the **indirect** resonant terms (which are absent in the case of a barycentric frame) expressed as:

$$\mathcal{R}_{E} = -\frac{27}{8} e_{2}^{2} \cos(\lambda_{5} - 3\lambda_{2} + 2\varpi_{2})$$
(23)

$$\mathcal{R}_{I} = -\frac{3}{8} e_{2}^{2} \cos(\lambda_{5} - 3\lambda_{2} + 2\varpi_{2}), \qquad (24)$$

for an outer or an inner perturbation respectively.

The expressions of the perturbative functions (20) and (21) for the resonant terms are given by:

$$\mathcal{R}_{52}^{R} = \frac{\mathcal{G}Mm_2}{a_2} \left( \sum_{k=1}^{6} f_k \cos 2\theta_k - a_2 \mathcal{R}_E \right)$$
(25)

$$\mathcal{R}_{25}^{R} = \frac{\mathcal{G}Mm_{5}}{a_{2}} \left( \sum_{k=1}^{6} f_{k} \cos 2\theta_{k} - a_{2} \mathcal{R}_{I} \right).$$

$$(26)$$

9

## 3.1.2. The secular terms

The secular terms are the independent expressions and the terms depending on the difference between nodes and pericenters in the expansion of the perturbative functions (20) and (21), each term being associated with a Laplace coefficient function  $C_k(\alpha)$ , k = 0: 4 (see e.g. Murray and Dermott (1999)):

$$\begin{array}{rcl} C_0(\alpha) &=& \frac{1}{2} \, b_{1/2}^{(0)} \\ C_1(\alpha) &=& \frac{1}{8} \left( 2\alpha \, D + \alpha^2 D^2 \right) b_{1/2}^{(0)} \\ C_2(\alpha) &=& -\frac{1}{2} \, \alpha \, b_{3/2}^{(1)} \\ C_3(\alpha) &=& \frac{1}{4} \left( 2 - 2\alpha D - \alpha^2 \, D^2 \right) b_{1/2}^{(1)} \\ C_4(\alpha) &=& \alpha \, b_{3/2}^{(1)} \, . \end{array}$$

The expressions of the perturbative functions (20) and (21) for the secular terms are given by:

$$\mathcal{R}_{52}^{S} = \frac{\mathcal{G}Mm_{2}}{a_{2}} \left( C_{0} + C_{1} \left( e_{5}^{2} + e_{2}^{2} \right) + C_{2} \left( \gamma_{5}^{2} + \gamma_{2}^{2} \right) + C_{3} e_{5} e_{2} \cos(\varpi_{2} - \varpi_{5}) + C_{4} \gamma_{5} \gamma_{2} \cos(\Omega_{2} - \Omega_{5}) \right)$$
(27)

$$\mathcal{R}_{25}^{S} = \frac{\mathcal{G}Mm_{5}}{a_{2}} \left( C_{0} + C_{1} \left( e_{5}^{2} + e_{2}^{2} \right) + C_{2} \left( \gamma_{5}^{2} + \gamma_{2}^{2} \right) + C_{3} e_{5} e_{2} \cos(\varpi_{2} - \varpi_{5}) + C_{4} \gamma_{5} \gamma_{2} \cos(\Omega_{2} - \Omega_{5}) \right).$$
(28)

# 3.1.3. The oblateness terms

It remains to complete the perturbative function by the oblateness term. An averaging version to the second order of this term can be find in Murray and Dermott (1999):

$$\mathcal{R}_{i}^{A} = \frac{\mathcal{G}M}{2a_{i}} \left[\frac{3}{2} J_{2} \left(\frac{R_{p}}{a_{i}}\right)^{2} - \frac{9}{8} J_{2}^{2} \left(\frac{R_{p}}{a_{i}}\right)^{4} - \frac{15}{4} J_{4} \left(\frac{R_{p}}{a_{i}}\right)^{4}\right] e_{i}^{2} - \frac{\mathcal{G}M}{2a_{i}} \left[\frac{3}{2} J_{2} \left(\frac{R_{p}}{a_{i}}\right)^{2} - \frac{27}{8} J_{2}^{2} \left(\frac{R_{p}}{a_{i}}\right)^{4} - \frac{15}{4} J_{4} \left(\frac{R_{p}}{a_{i}}\right)^{4}\right] \sin^{2} I_{i} .$$
(29)

#### 3.2. The equations of motion

The equations defined up to now depend on the orbital elements of the satellites  $(a, e, i, \varpi, \Omega)$  and on the resonant arguments  $\theta_k$ , k = 1: 6. We choose to work here with the Lagrangian variables (e.g. Duriez (1977)):

$$z_i = e_i \exp\left(\sqrt{-1}\,\varpi_i\right) \tag{30}$$

$$\zeta_i = \gamma_i \exp(\sqrt{-1} \Omega_i), \qquad (31)$$

with i = 2, 5 for Umbriel or Miranda. The definition of these variables avoids the problem of indetermination of the pericenters and/or the nodes when the eccentricities and/or the inclinations are equal to zero. In these variables and following Duriez (1977), the equations of the motion are written as:

$$\frac{da_i}{dt} = \frac{2}{n_i a_i} \frac{\partial \mathcal{R}_i^L}{\partial \lambda_i}$$
(32)

$$\frac{dz_i}{dt} = \frac{\sqrt{-1}\phi_i}{n_i a_i^2} \left[ 2\frac{\partial \mathcal{R}_i^L}{\partial \bar{z}_i} + \frac{\sqrt{-1}}{(1+\phi_i)} z_i \frac{\partial \mathcal{R}_i^L}{\partial \lambda_i} + \frac{z_i}{2\phi_i^2} \left( \zeta_i \frac{\partial \mathcal{R}_i^L}{\partial \zeta_i} + \bar{\zeta}_i \frac{\partial \mathcal{R}_i^L}{\partial \bar{\zeta}_i} \right) \right]$$
(33)

$$\frac{d\zeta_i}{dt} = \frac{\sqrt{-1}}{2n_i a_i^2 \phi_i} \left[ \frac{\partial \mathcal{R}_i^L}{\partial \bar{\zeta}_i} + \sqrt{-1} \,\zeta_i \,\frac{\partial \mathcal{R}_i^L}{\partial \lambda_i} - \zeta_i \left( z_i \,\frac{\partial \mathcal{R}_i^L}{\partial z_i} - \bar{z}_i \,\frac{\partial \mathcal{R}_i^L}{\partial \bar{z}_i} \right) \right] \tag{34}$$

$$\frac{d\lambda_i}{dt} = n_i - \frac{2}{n_i a_i} \frac{\partial \mathcal{R}_i^L}{\partial a_i} + \frac{\phi_i}{n_i a_i^2 (1 + \phi_i)} \left( z_i \frac{\partial \mathcal{R}_i^L}{\partial z_i} + \bar{z}_i \frac{\partial \mathcal{R}_i^L}{\partial \bar{z}_i} \right) + \frac{1}{2n_i a_i^2 \phi_i} \left( \zeta_i \frac{\partial \mathcal{R}_i^L}{\partial \zeta_i} + \bar{\zeta}_i \frac{\partial \mathcal{R}_i^L}{\partial \bar{\zeta}_i} \right), \tag{35}$$

with  $\phi_i = \sqrt{1 - z_i \bar{z_i}}$ . The expression  $\mathcal{R}_i^L$  i = 2, 5 is the perturbative function containing all the long period terms selected in the previous section and is expressed by:

$$\mathcal{R}_i^L = \mathcal{R}_{ij}^R + \mathcal{R}_{ij}^S + \mathcal{R}_i^A , \qquad (36)$$

with i = 2, 5 for the two satellites Umbriel and Miranda and j = 5, 2 for the perturbation due to the third body. We integrate a set of 11 differential equations:

$$\left(\frac{da_i}{dt}, \frac{dk_i}{dt}, \frac{dh_i}{dt}, \frac{dq_i}{dt}, \frac{dp_i}{dt}, \frac{d\Psi}{dt}\right),\tag{37}$$

the variables  $k_i$ ,  $h_i$ ,  $p_i$  and  $q_i$  being defined by

$$k_i = e_i \cos \varpi_i = \operatorname{Re} \left( z_i \right) \tag{38}$$

$$h_i = e_i \sin \varpi_i = \operatorname{Im} (z_i) \tag{39}$$

$$q_i = \gamma_i \cos \Omega_i = \operatorname{Re}\left(\zeta_i\right) \tag{40}$$

$$p_i = \gamma_i \sin \Omega_i = \operatorname{Im} \left(\zeta_i\right). \tag{41}$$

The variable  $\Psi = 3\lambda_2 - \lambda_5$  is the exact resonant angle.

This set of equations of motion (37) is integrated with the same Adams-Bashforth-Moulton 10<sup>th</sup> order predictorcorrector integrator than in Verheylewegen et al. (2013) and we invite the reader to refer to this last article for the validation of the numerical code. To validate the results of the integration of the averaged model presented here, we proceed in the same way as in Verheylewegen et al. (2013).

We represent the 3:1 mean motion resonance between Miranda and Umbriel with color maps. To obtain Figure 2, we perform 10<sup>4</sup> numerical integrations over 1500 years, each one associated with a different initial condition. We choose a time step of 17/300 years corresponding to 1/300<sup>th</sup> of the smallest nodal period i.e. the nodal period of Miranda. The color scale here contains the variations of the semi-major axis of Miranda: at the end of the simulation, the color is the difference between the largest value of the semi-major axis and the smallest one. In a libration zone, the semi-major axis is locked and we have a difference between the maximum and the minimum value near zero, corresponding to a light color. For a more chaotic zone (like a separatrix), the variations are larger, corresponding to a dark color. This type of color scale has already been compared with the chaos indicator Mean Exponential Growth of Nearby Orbits (MEGNO) (Cincotta and Simò, 2000) in Verheylewegen et al. (2013).

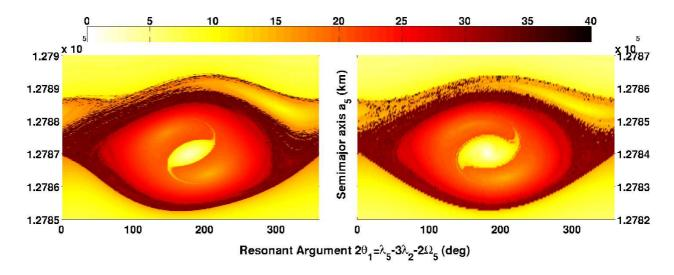


Figure 2. Phase spaces semimajor axis  $a_5$  versus resonant argument  $\theta_1$  resulting from the 3 body problem Uranus, Miranda, Umbriel with the Adams-Bashforth-Moulton integrator over 1500 years (left hand side figure) and its averaged version (right-hand side figure). For the complete version, the integration step is set to 1/80 day. The initial conditions are the current ones at J2000 (cf. Tables 3, 4 and 5) except for the mean anomaly  $M_5$ , the semimajor axis  $a_5$  and the inclination of Miranda  $I_5$ . The two first variables are set respectively between [0-360[ and [127850 km - 127900 km]. For the averaged version, the integration step is set to 17/300 years. The semimajor axis  $a_5$  is between [127820 km - 127870 km]. The initial inclination for Miranda is  $4.338^\circ$  in both cases. The colorbar considers the variations of semimajor axis  $a_5$  (km) on each simulation.

On the left-hand side in Figure 2, we plot the result of the 3 body problem integration presented in Verheylewegen et al. (2013) which considers the gravitational perturbations between Uranus, Miranda and Umbriel and the oblateness effect and containing in particular all the short period terms. On the right-hand side of Figure 2, we plot the result of the numerical integration of the equations of motion (37) containing the same perturbations as in the complete system but considering only the long period terms. We observe that the two figures are almost the same with more precision in the case of the integration of the complete system. But our averaged form maintains the global points of the dynamics of the mean motion resonance 3:1 between Miranda and Umbriel with the presence of the large separatrix delimiting the border of the resonance. We can also distinguish the two secondary resonances zones in the center of libration playing a role in the exit of the primary resonance (Malhotra and Dermott, 1990). We conclude this section by saying that our averaged form is validated by the study of the dynamical part of the problem.

## 4. Coupling of the dynamical and the thermal parts: procedure

Coupling studies mixing dynamic and thermal aspects of evolution are rather rare. Indeed they generate difficulties in the combination of the two approaches. The characteristic times for instance are very different with changes in the orbital motion on several days/years while the temperature inside the satellites needs millions of years to vary. Therefore, it is sometimes needed to make a choice between a plausible dynamical evolution and a physical thermal evolution.

In Schubert et al. (2010), the authors analyze the role of the resonances in the internal evolution of the satellites: they show the influence of eccentricity pumping on the tidal heating. In particular, for the Galilean satellites, the tidal heating of Io exceeds easily the radiogenic heating involving the well-known volcanism in its surface. An important dynamical element is the Laplace resonance between the three satellites Io, Europa and Ganymede whose libration argument is given by:

$$\theta = \lambda_1 - 3\lambda_2 + 2\lambda_3 , \qquad (42)$$

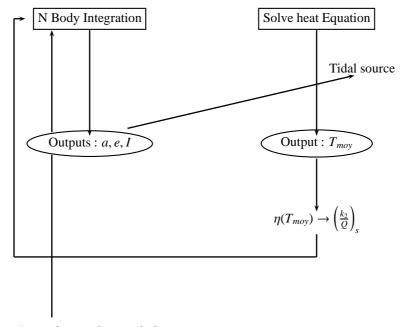
where  $\lambda_i$ , i = 1:3 are the mean longitudes of Io, Europa and Ganymede respectively. This configuration is stable and has the particularity to make evolve Io in a hot state to a cold state and vice-versa when the satellites evolve inside the resonance. This heating cycles process is proposed by Ojakangas and Stevenson (1986). Two important things here are the maintenance of the resonance in time and the convection form of heat transfer for Io. On the same system, we can also cite the work of Showman et al. (1997) which presents a coupled dynamical-thermal model for Ganymede in the case of a satellite with homogenous temperature, without radial variation of temperature. In the case of the Uranian System, there is to our knowledge, no coupled approach. The authors who studied thermal questions in the cases of Miranda and Ariel (Dermott et al. 1988; Peale 1988; Tittemore and Wisdom 1988, 1989, 1990) investigated the two aspects separately.

The solution procedure of the coupled model is presented in Figure 3. In a dynamical point of view, the averaged equations of motion (37) are solved and give the orbital parameters. These latter involved in the computation of the tidal heating in the resolution of the heat equation (1). The thermal module provides temperature dependent viscosity and the value of the dissipation function using Maxwell, Burgers or Andrade models. The new ratio  $k_2/Q$  obtained for the satellite is then used in the dynamical module.

Following its accretion, the satellite's interior starts to cool down since the internal heating dominated by the radiogenic elements decay is not sufficient. If the satellite is captured in a resonance which pumps the orbital eccentricity sufficiently, the tidal heating becomes important and dominates the radiogenic heating. The viscosity is then decreasing with increasing temperature. If the temperature is high enough, the satellite can be differentiated in several layers with the heavy elements in the core. The tidal dissipation damps orbital eccentricity. The tidal dissipation in return, diminishes with lower eccentricities (cf. Equation 12).

# 5. Coupling of the dynamical and the thermal parts: results

In this section, we will show the difficulty to heat a satellite like Miranda when we start calculations with a relatively cold interior. The coupled simulation focus on a capture in a resonance in eccentricity. Since there is



Averaging on short periods

Figure 3. Schematic representation of the coupled approach.

no geological evidence for resurfacing of Umbriel (Smith et al., 1986), we do not consider a rise in eccentricity for Umbriel and we select a resonance of type  $e_M^2$  allowing us to observe a larger increase in the eccentricity of Miranda. We suppose that the inclination of Miranda is already 4.5°. We present the results in different cases with various rheological models.

#### 5.1. Initial conditions

The satellite radius is discretized in  $N_i$  points. The temperature is then computed in each predetermined layer *i*. When the temperature has been calculated in the whole satellite, we compute an averaged temperature associated with an averaged viscosity and  $(k_2/Q)_s$  for each satellite. The heating by the radiogenic elements is weak because it does not consider the short-lived elements. The order of this heating is  $10^{-14}$  W/kg.

As initial conditions, we first consider a homogenous satellite at the constant equilibrium temperature  $T_{eq}$ , which value is 84 K for Miranda. For comparison, Castillo-Rogez et al. (2007) obtain  $T_{eq} = 90$  K for Iapetus. To be more realistic we choose another approach consisting of a thermal profile on the entire satellite. These thermal profiles are determined by the resolution of the equation (1) with the boundary and initial conditions previously defined. As source term, we consider the effect of the radiogenic heating since the formation of the satellites over 4.6 Gyr. In this case, we have to take into account the short-lived radioactive elements which are listed in the Table 2 (Douce, 2011) because they are active in the early stage of the evolution of the satellites.

In the case of Miranda and Umbriel, the results of this simulation is given in Figure 4 which shows the colder and warmer possible profiles. The scenarios presented in the following subsections select the warmer profile as initial temperature profile.

# 5.2. Nominal Scenario

The nominal scenario presented here is a first coupled approach of our problem with realistic thermal parameters and orbital variables.

Let us consider the satellites Miranda and Umbriel with the orbital parameters fixed to the current ones (cf. Table 5) except for the semi-major axes considered at the resonance in eccentricity  $e_M^2$  and the eccentricities fixed to a smaller value. The dynamical evolution inside the resonance is led by the tidal equations (16) with the parameter

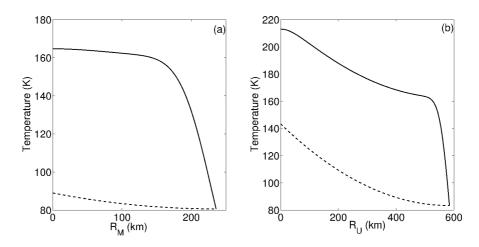


Figure 4. Maximal (plain lines) and minimal (dashed lines) profiles for Miranda (a) and Umbriel (b) obtained by the radiogenic heating on 4.6 Gyr.

 $(k_2/Q)_p = 5.2 \, 10^{-5}$  for Uranus (Tittemore and Wisdom, 1988). For the satellites, the ratio  $(k_2/Q)_s$  is directly determined by the thermal code. The thermal parameters are fixed as resumed in Table 1. The dissipation function Q is computed by the Maxwell model.

The results of this first coupled orbital-thermal model are given in Figure 5. The tidal effect on semi-major axes pushes the satellite inside the resonance zone and makes them evolve on a timescale of 6 Myr. Inside this resonance  $e_M^2$ , we observe the libration of the resonant argument  $\theta_6$  (a), involving the rise of the eccentricity of Miranda (b). The value of this eccentricity at the exit of the resonance is

$$e_5 \approx 0.02$$
. (43)

This value being quite moderate and, by the tidal synchronization which tends to damp the eccentricities of the orbits, we do not observe any heating in Miranda with our choice of initial conditions. With a Maxwell rheology, the viscosity of Miranda is extremely high (>  $10^{19}$  Pa s) involving an important Maxwell characteristic time compared with the orbital periods leading to a full elastic response of the satellite. The rise of eccentricity is not sufficient to dominate the radiogenic heating in the heat equation (1) and the dissipation inside the satellite is approximately null. Looking at the tidal equations (16), the second term is insignificant and the tidal evolution is dominated by the dissipation inside the planet: Miranda moves away from the planet and its orbit is circularized.

An alternative scenario to enhance tidal heating of Miranda would consider another rheological model but, despite smaller values of the dissipation function Q with those models, the viscosity of Miranda stays nevertheless high to provide significant heating by tides.

It is possible to diminish this viscosity considering a lower melting temperature (< 273 K) allowing the decrease of this viscosity. Melting temperature as low as 200 K is possible for Miranda especially if there are ice clathrates and elements such as ammonia and salts inside (Greenberg et al., 1991). Several tests have been performed with different melting temperatures with the three rheological models but none of them gives the heating of Miranda as a result, leading us to conclude that the tidal heating is not effective on Miranda with a classical approach and the chosen parameters.

We confirm this hypothesis by considering the following approximation. Looking at the equation (12) with f = 1 and  $\epsilon = 0$ , we write :

$$C = \frac{21}{2} k_2 \frac{G m_0^2 n R_s^5}{a^6} , \qquad (44)$$

where C is constant. The energy by unit of mass evaluated in e and Q is given by :

$$E = \frac{C}{m_5} \frac{e^2}{Q},$$
 (45)

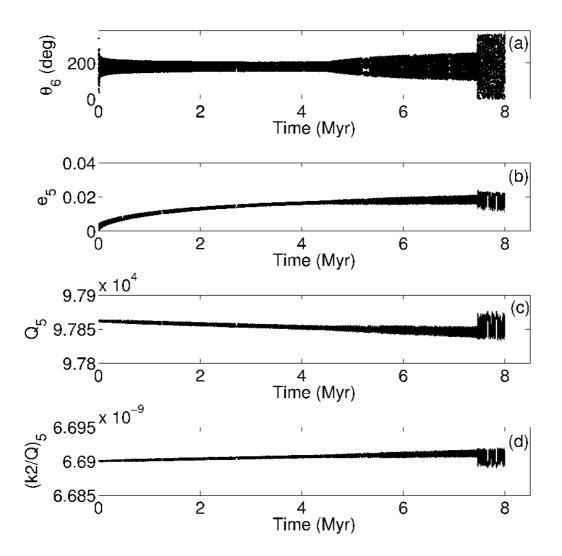


Figure 5. Results of the coupled orbital-thermal approach with a Maxwell rheology. During the libration of the resonant argument (a), the associated eccentricity increases (b). Its final value at the exit of the resonance is not maintained and is insufficient to involve a rise of temperature inside Miranda. Consequently the value of Q is rather high with as result a very small value for the ratio  $(k_2/Q)_s$ , associated with no dissipation inside Miranda.

where  $m_5$  is the mass of Miranda. The total energy is represented in Figure 6 (a). Considering a large dissipation (Q = 5) we note a value close 1GW for  $e \approx 0.06$ . Dividing this energy (45) by the specific heat of Miranda, we obtain the variation of internal temperature (K) in one year. The figure 6 (b) gives this variation on one million years in a plane eccentricity  $e_5$  versus dissipation function Q. The color scale is, in this last case, logarithmic.

The approximation given by Figure 6 (b) confirms the impossibility to heat Miranda in the chosen conditions in the first test: indeed, with the obtained eccentricity lower than 0.05, the rise of temperature over one million years is less than 1 K for values below 100 for the dissipation function Q. To observe a slight rise of temperature, we need to consider an higher eccentricity close to 0.4 and maintain it on a period of several million years.

We also need quite small values for the dissipation function Q, invalidating the use of the Maxwell rheology in our conditions (cf. Figure 2).

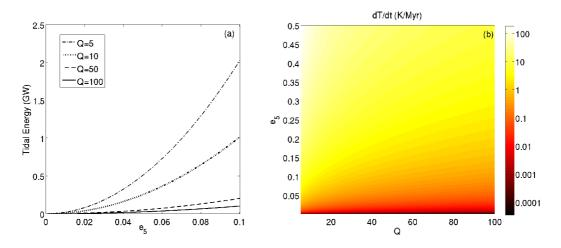


Figure 6. Variation of the tidal energy of dissipation versus the eccentricity for fixed values of Q (a). Variation of the temperature on one million years in a plane eccentricity  $e_5$  versus dissipation function Q (b). The color scale is logarithmic.

#### 5.3. Extremal Scenario

The extremal scenario presented in this section considers the rheologies of Burgers and Andrade. We choose to preserve the physical significance of the thermal parameters to the detriment of plausible dynamical elements in order to obtain a heating of the satellite interior corresponding to the approximation given in Figure 6 (b).

As the eccentricity of Miranda does not increase sufficiently with the capture and the evolution in the primary resonance  $e_M^2$ , we consider a high initial eccentricity ( $e_5 = 0.5$ ) at the beginning of the simulation in order to show the effect of the coupling approach. In this case, as explained in Champenois (1998), the eccentricity decreases until an equilibrium value and the exit of the resonance.

Figure 7 presents the results with a Burger rheology with C = 50 (plain lines) and an Andrade model with  $\alpha = 0.33$  (dashed lines). In both cases, the value of the melting temperature is set to 200 K to diminish the initial viscosity of Miranda and attempt to have a viscous response of the body. With the two different rheological models, the orbital evolutions are uniform: we observe the exit of the primary resonance illustrated by the end of the libration regime of the angle  $\theta_6$  (a). The high eccentricity decreases to an equilibrium value close to 0.38 (b). The coupled thermal evolution differs from the *nominal case* as we observe a strong tidal dissipation for Miranda: the value of Q is rather small and the ratio  $(k_2/Q)_s$  is the same order than the ratio  $(k_2/Q)_p$ . Associated with a large eccentricity, the tidal evolution differs from the *nominal case* by a predominance of the second term in the equation (16): the evolution is now dominated by the dissipation inside the satellite. This involves a motion of the satellite towards the planet instead of distancing it and Miranda goes back inside the resonance zone.

The thermal part depends on the chosen model. We observe a slight increase in the averaged temperature with the Burgers model (plain lines (c)). This increase of approximately 1 K on a million of years corresponds to the increase given by the approximation approach illustrated in Figure 6 (b). The value of the dissipation function Q is, in both cases, pretty small (d), involving a reasonable value for the ratio  $(k_2/Q)_s$  for Miranda (e). However, as the eccentricity value decreases on a quite small scale (the tidal damping prevents the maintaining of the large value for the eccentricity), we observe nevertheless an increase in the dissipation resulting in a cooling of the satellite even with an extremal approach.

## 6. Conclusions and Perspectives

In this work, we present on a coupled thermal orbital model based on a 3:1 mean motion resonance in eccentricity between Miranda and Umbriel.

The dynamical module consists of an averaging of the short periodic terms of the complete 3 body problem presented in Verheylewegen et al. (2013). This approach, using the Hamiltonian formalism, allows us to obtain a 3

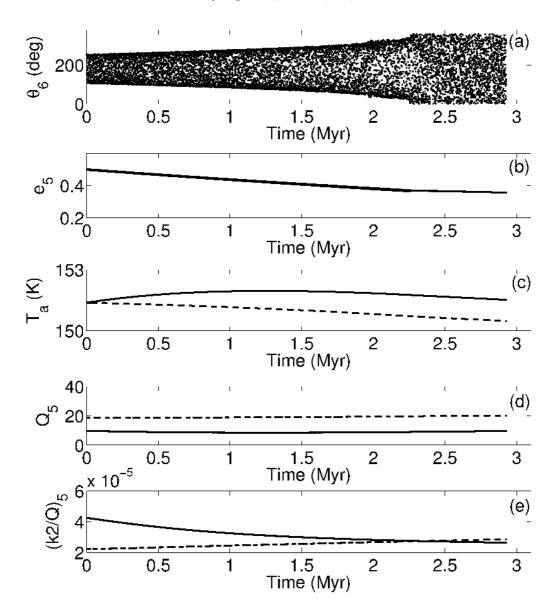


Figure 7. Results of the coupled orbital-thermal approach with a Burgers (plain lines) and an Andrade (dashed lines) rheologies. During the libration of the resonant argument (a), the associated eccentricity decreases (b) until an equilibrium value. In both cases, the value of Q is rather small (d) with as a result a reasonable value for the ratio  $k_2/Q$  (e), associated with a huge dissipation inside Miranda. The large initial eccentricity, combined with a melting temperature set to 200 K, involves a slight increase in the averaged temperature with the Burgers model.

dimensional model with the eccentricities and the inclinations of the orbits. It is coupled to a thermal module via the tidal effect.

The thermal module presents the resolution of the heat equation for a one dimensional homogenous sphere composed by a mixture of silicates and ices. We considered a temperature dependent viscosity and different rheological models. The main mode of heat transfer is conduction since in the simulations, the internal heat is not sufficient to start convection. The temperature inside the satellite can increase due to the decay of radiogenic elements or with the tidal dissipation depending on orbital elements. The thermal parameters depend on the averaged temperature inside the satellites.

A coupled approach of the orbital and internal dynamics has never been applied in the case of the main satellites of Uranus. The solutions depend essentially on the chosen rheological model and on the eccentricities of the satellites. Regardless the eccentricity, the Maxwell model is ineffective with our conductive approach given the important values of the dissipation function Q for the satellites. The other two models (Burgers and Andrade) give values of Q around 100 for Miranda. However its final eccentricity  $e \approx 0.02$ , obtained by the capture into the resonance 3:1 with Umbriel, is not maintained due to the tidal damping acting on a short time-scale and Miranda cools down.

An alternative scenario is studied with higher initial eccentricity leading to a slight heating of Miranda on one million of years. Orbital evolution in this extreme case results in a decrease of the eccentricity until an equilibrium value associated with a diminution of the dissipated tidal energy is reached after which Miranda cools down again.

These results of cooling Miranda do not exclusively depend on the eccentricities and on the rheological models but are also associated with our model's choice of a conductive homogenous sphere, initially at a low temperature. They do not invalidate any possibility of internal heating for Miranda.

By comparison, Enceladus and Mimas on the system of Saturn have many similarities with the Uranian satellites and, in particular, with Miranda. Mimas, despite its large eccentricity and closer distance to Saturn, does not show past or present geological activity whereas Enceladus is geologically very active today.

Indeed, Cassini's composite infrared spectrometer of Enceladus' south polar terrain, which is marked by linear fissures, indicates that the internal heat-generated power is about 15.8 GW (Howett et al., 2011) or, more recently, about 4.7 GW (Spencer et al., 2013). Water-rich plume venting from the moon's south polar region associated with the large internal heating makes very likely the presence of liquid water below the Enceladus surface.

A south polar sea between the moon's outer ice shell and its rocky interior would increase the efficiency of the tidal heating by allowing greater tidal distortions of the ice shell. The difference between the recent geological history of Mimas, Miranda and Enceladus is associated with their temperature dependent material properties such as viscosity  $\eta$  and dissipation factor Q. An increase of internal temperatures due to for instance radiogenic heating, orbital resonance or catastrophic events would enhance tidal heating since  $\eta$  and Q would decrease exponentially with increasing temperatures.

Despite Enceladus being further from Saturn and lower eccentricity, its current high-energy thermal state is likely linked to its thermal evolution. The high internal heating is generally attributed to the tidal heating enhanced by orbital resonances. The heating in Enceladus in an equilibrium resonant configuration with other Saturnian satellites is studied by Meyer and Wisdom (2007). They showed that equilibrium tidal heating cannot account for the heat that is observed to be coming from Enceladus unless we consider high dissipation in Saturn (Lainey et al., 2012). The equilibrium heating in possible past resonances likewise cannot explain prior resurfacing events. While the exact source and mechanism of Enceladus' internal heating is currently not known, it provides a good analogy for Uranian satellites that we will consider in future studies.

# Acknowledgments

The work of Emilie Verheylewegen is supported by an FNRS PhD Fellowship. The work of Benoît Noyelles is supported by an FNRS Postdoctoral Research Fellowship. Özgür Karatekin benefits from the financial support of the Belgian PRODEX, managed by the ESA, in collaboration with the Belgian Federal Science Policy Office. This research used resources of the "Plateforme Technologique de Calcul Intensif (PTCI)" (http://www.ptci.unamur.be) located at the University of Namur, Belgium, which is supported by the F.R.S.-FNRS. The authors want to thank Attilio Rivoldini for his valuable advice and discussion for the thermal module and André Füzfa for his advice in EDP resolution.

#### References

Andrade, E. (1910). On the viscous flow in metals, and allied phenomena. In Royal Society Proceedings, volume 84, pages 1-12. The Royal Society of London.

Archinal, B., A'Hearn, M., Bowell, E., et al. (2011). Report of the IAU Working group on Cartographic Coordinates and Rotational Elements: 2009. Celestial Mechanics and Dynamical Astronomy, 109:101–135.

Brown, R. and Clark, R. (1984). Surface of Miranda - Identification of water ice. Icarus, 58:288-292.

Brown, R., Johnson, T., Synnott, S., Anderson, J., and Jacobson, R. (1991). Physical properties of the Uranian Satellites. In Uranus, Space Science Series, pages 513–527. The University of Arizona Press.

18

19

- Castillo-Rogez, J., Matson, D., Sotin, S., Johnson, T., Lunine, J., and Thomas, P. (2007). Iapetus' geophysics: Rotation rate, shape, and equatorial ridge. *Icarus*, 190:179–202.
- Champenois, S. (1998). Dynamique de la résonance entre Mimas et Téthys, premier et troisième satellites de Saturne. PhD thesis, Observatoire de Paris, France.
- Cincotta, P. and Simò, C. (2000). Simple tools to study global dynamics in non-axisymmetric galactic potentials I. Astronomy and Astrophysics, 147:205–228.
- Dermott, S., Malhotra, R., and Murray, C. (1988). Dynamics of the Uranian and Saturnian satellite systems- A chaotic route to melting Miranda? *Icarus*, 76:295–334.
- Douce, E. (2011). Thermodynamics of the Earth and Planets. Cambridge University Press, New York, 1st edition.
- Duriez, L. (1977). Théorie Générale Planétaire en Variables Elliptiques. I. Développement des Equations. Astronomy and Astrophysics, 54:93–112. Efroimsky, M. (2012). Tidal Dissipation Compared to Seismic Dissipation: In Small Bodies, Earths, and Super-Earths. The Astrophysical Journal, 746:150–170.
- Greenberg, S., Croft, J., Janes, D., Kargel, J., Lebofsky, L., Lunine, J., Marcialis, H., Melosh, G., G.W., O., and Strom, R. (1991). Miranda. In Bergstralh, J., Miner, E., and Matthews, S., editors, *Uranus*. The University of Arizona Press.
- Howett, C. J. A., Spencer, J. R., Pearl, J., and Segura, M. (2011). High heat flow from Enceladus' south polar region measured using 10-600 cm<sup>-1</sup> Cassini/CIRS data. *Journal of Geophysical Research (Planets)*, 116:3003.
- Hussmann, H., Sohl, F., and Spohn, T. (2006). Subsurface oceans and deep interiors of medium-sized outer planet satellites and large transneptunian objects. *Icarus*, 185:258–273.
- Hussmann, H., Sotin, C., and Lunine, J. (2009). Interiors and Evolution of Icy Satellites, volume 10 of Planets and Moons: Treatrise on Geophysics, chapter 15. Elsevier, Germany.
- Jacobson, R. (2007). The Gravity Field of the Uranian System and the Orbits of the Uranian Satellites and Rings. In AAS/Division for Planetary Sciences Meeting Abstracts #39, volume 39, page 453. Bulletin of the American Astronomical Society.
- Karato, S. (1998). Deformation of Earth Materials: An Introduction to the Rheology of Solid Earth. Cambridge University Press, New York.

Kargel, J. and Lewis, J. (1993). The Composition and Early Evolution of Earth. Icarus, 105:1-25.

Lainey, V., Karatekin, Ö., Desmars, J., et al. (2012). Strong tidal dissipation in Saturn and constraints on Enceladus' thermal state from astrometry. *The Astrophysical Journal*, 752:14–23.

Laskar, J. (1993). Frequency analysis of a dynamical system. Celestial Mechanics and Dynamical Astronomy, 56:191-196.

Laskar, J. and Jacobson, R. (1987). GUST86. An analytical ephemeris of the Uranian satellites. Astronomy and Astrophysics, 188:212-224.

Malhotra, R. (1991). Tidal origin of the Laplace Resonance and the resurfacing of Ganymede. *Icarus*, 94:399–412.

Malhotra, R. and Dermott, S. (1990). The role of secondary resonances in the orbital history of Miranda. Icarus, 85:444-480.

- Mavko, G., Mukerji, T., and Dvorkin, J. (2009). The Rock Physics Handbook : Tools for Seismic Analysis of Porous Media. Cambridge University Press, New York, 2ème edition.
- Meyer, J. and Wisdom, J. (2007). Tidal heating in Enceladus. Icarus, 188:535-539.

Murray, C. and Dermott, S. (1999). Solar System Dynamics. Cambridge University Press, New York.

Noyelles, B. (2010). Theory of the rotation of Janus and Epimetheus. Icarus, 207:887-902.

- Ojakangas, G. and Stevenson, D. (1986). Episodic Volcanism of Tidally Heated Satellites with Application to Io. Icarus, 66:341-358.
- Pappalardo, R., Reynolds, S., and Greeley, R. (1997). Extensional tilt blocks on Miranda: Evidence for an upwelling origin of Arden Corona. Journal of Geophysical Research, 102:13369–13379.
- Parmentier, E. and Zuber, M. (2007). Early evolution of Mars with mantle compositional stratification or hydrothermal crustal cooling. *Journal of Geophysical research*, 112:2007–2018.

Peale, S. (1988). Speculative histories of the Uranian satellite system. Icarus, 74:153-171.

- Peale, S. (1999). Origin and Evolution of the Natural Satellites. Annual Review of Astronomy and Astrophysics, 37:533-602.
- Peltier, W. (1974). The impulse response of a Maxwell earth. Reviews of Geophysics and Space Physics, 12:649-669.
- Plescia, J. (1987). Geological terrains and crater frequencies on Ariel. Nature, 327:201–204.

Plescia, J. (1988). Cratering history of Miranda - Implications for geologic processes. Icarus, 73:442-461.

- Rambaux, N., Castillo-Rogez, J., Williams, J., and Karatekin, Ö. (2010). Librational response of Enceladus. Geophysical Research Letters, 37:4202–4207.
- Reeh, N., Christensen, E., Meyer, C., and Olesen, O. (2003). Tidal bending of glaciers: A linear viscoelastic approach. Annals of Glaciology, 37:83-89.
- Robuchon, G., Choblet, G., Tobie, G., Čadek, O., Sotin, C., and Grasset, O. (2010). Coupling of thermal evolution and despinning of early Iapetus. *Icarus*, 207:959–971.
- Schubert, G., Hussmann, H., Lainey, V., et al. (2010). Evolution of Icy Satellites. Space Science review, 153:447-484.
- Schubert, G., Turcotte, D., and Olson, P. (2001). Mantle convection in the Earth and Planets. Cambridge University Press, New York, 1st edition.
- Shoji, D., Hussmann, H., Kurita, K., and Sohl, F. (2013). Ice rheology and tidal heating of Enceladus. Icarus, 226:10–19.

Showman, A., Stevenson, D., and Malhotra, R. (1997). Coupled Orbital and Thermal Evolution of Ganymede. Icarus, 129:367–383.

Smith, B., Soderblom, L., Beebe, R., et al. (1986). Voyager 2 in the Uranian system - Imaging science results. Science, 233:43-64.

- Spencer, J. R., Howett, C. J., Verbiscer, A. J., Hurford, T. A., Segura, M., and Spencer, D. C. (2013). A New Estimate of the Power Emitted by Enceladus' Tiger Stripes. In AAS/Division for Planetary Sciences Meeting Abstracts, volume 45 of AAS/Division for Planetary Sciences Meeting Abstracts, page #403.03.
- Strobell, M. E. and Masursky, H. (1987). New Features Named on the Moon and Uranian Satellites. In Lunar and Planetary Institute Science Conference Abstracts, volume 18, page 964. Lunar and Planetary Inst. Technical Report.

Thomas, P. (1988). Radii, shapes, and topography of the satellites of Uranus from limb coordinates. Icarus, 73:427-441.

Tittemore, W. and Wisdom, J. (1988). Tidal Evolution of the Uranian Satellites- I. Passage of Ariel and Umbriel through the 5 : 3 Mean-Motion Commensurability. *Icarus*, 74:172–230.

Tittemore, W. and Wisdom, J. (1989). Tidal Evolution of the Uranian Satellites- II. An Explanation of the Anomalously High Orbital Inclination

of Miranda. Icarus, 78:63-89.

Tittemore, W. and Wisdom, J. (1990). Tidal Evolution of the Uranian Satellites- III. Evolution through the Miranda-Umbriel 3 : 1, Miranda-Ariel 5 : 3, and Ariel-Umbriel 2 : 1 Mean-Motion Commensurabilities. *Icarus*, 85:394–443.

Verheylewegen, E., Noyelles, B., and Lemaître, A. (2013). A numerical exploration of Miranda's dynamical history. *The Monthly Notices of the Royal Astronomical Society*, 435:1776–1787.

Yoder, C. and Peale, S. (1981). The tides of Io. Icarus, 47:1-35.