

Nuclear Structure Functions at Low- x in a Holographic Approach

L. Agozzino^{a,b}, P. Castorina^{a,b,c}, P. Colangelo^d

^a*Dipartimento di Fisica, Università di Catania, via S. Sofia 62, I-95125 Catania, Italy*

^b*INFN, Sezione di Catania, via S. Sofia 62, I-95125 Catania, Italy*

^c*PH Department, TH unit, CERN, CH-1211 Geneva 23, Switzerland*

^d*INFN, Sezione di Bari, via Orabona 4, I-70126 Bari, Italy*

Nuclear effects in deep inelastic scattering at low- x are phenomenologically described changing the typical dynamical and/or kinematical scales characterizing the free nucleon case. In a holographic approach, this rescaling is an analytical property of the computed structure function $F_2(x, Q^2)$. This function is given by the sum of a conformal term and of a contribution due to quark confinement, depending on IR hard-wall parameter z_0 and on the mean square distances, related to a parameter Q' , among quarks and gluons in the target. The holographic structure function per nucleon in a nucleus A is evaluated showing that a rescaling of the typical nucleon size, z_0 and Q' , due to nuclear binding, can be reabsorbed in a Q^2 -rescaling scheme. The difference between neutron and proton structure functions and the effects of the longitudinal structure functions can also be taken into account. The obtained theoretical results favourably compare with the experimental data.

PACS numbers: 11.25.Tq, 11.10.Kk, 12.38.Lg, 24.85.+p

I. INTRODUCTION

Deep inelastic scattering (DIS) experiments of charged leptons off nuclei have shown that the structure functions of nucleons bound in nuclei differ from the structure functions of free, isolated nucleons. Although in some cases a deviation could be expected considering, e.g., the Fermi motion of nucleons in nuclei, in general the interpretation and the predictions of the nuclear modifications have presented considerable difficulties and, not surprisingly, the measurements have generated an intense theoretical and phenomenological activity [1, 2].

Nuclear effects can be described comparing the structure functions of the nuclear target, normalized to the number of nucleons, to the free nucleon ones. For electroproduction, if F_2^D is the structure function of the deuterium D and F_2^A the structure function per nucleon of the nucleus A , the ratio $R_A = F_2^A(x, Q^2)/F_2^D(x, Q^2)$ is measured for various values of the Bjorken variable x and the squared momentum transferred Q^2 . Nuclear modifications are observed to depend on x . For $x \leq 0.1$ the ratio R_A is found $R_A < 1$: this is the so-called shadowing region. In the range $0.1 < x < 0.25$ there is the anti-shadowing, with $R_A > 1$. For large x the so-called EMC effect appears: again a decreasing behaviour.

There are different approaches aimed at interpreting such observations. A few of them make use, both for the EMC and the shadowing effect, of the idea that the nuclear modifications are mainly due to the change of the effective mean square distances among quarks and gluons in a nuclear environment with respect to free nucleons [1]. Such a geometric modification can be accounted for by a rescaling of the kinematical variables, x or Q^2 , in the structure functions of a free nucleon. This is the case, for example, of the so-called x -rescaling model, where the EMC effect is described by rescaling the Bjorken x

variable in the free nucleon F_2^D [3]:

$$F_2^A(x, Q^2) = F_2^D(x/\hat{z}, Q^2) . \quad (1)$$

The factor \hat{z} is defined as $\hat{z} \simeq 1 - \epsilon/M$, in terms of the proton mass M and of the energy ϵ necessary to emit a nucleon from a nucleus. A difficulty of this model is that the values of the energy ϵ to fit the large- x data exceed the calculations of the nuclear binding [1].

The Q^2 -rescaling model of the EMC effect is based on the relation [4, 5]

$$F_2^A(x, Q^2) = F_2^D(x, \chi_A Q^2) , \quad (2)$$

indicating that the effective Q^2 for a bound nucleon is different from the free one. Such a dynamical property is related to the modification of the quark confinement scale in the nucleus [4, 5]: quarks and gluons are no longer confined to specific nucleons, but spread over distances larger than the free nucleon size. By studying the moments of the structure function, starting from a Q^2 region where the valence picture is a good approximation, one can show that in QCD, for large Q^2 , the change of scale is related to the strong coupling constant α_s . It is worth remarking that the x - and Q^2 -rescaling models, although different in their assumptions, can be related [6].

A different nonperturbative approach considers that the low- x region is governed by the Pomeron exchange [7]. In a nuclear environment, the nucleon overlap produces a suppression of the effective quark-Pomeron coupling. Indeed, although quarks and gluons are no longer confined to specific nucleons and spread over distances larger than the free nucleon size, the average spatial separation between the quarks before color neutralization decreases, and this reduces the Pomeron coupling which is related to such a typical size [8].

The idea that the description of the nuclear modifications requires to evaluate the change of the free nucleon

wave function induced by the nuclear binding can find a support in an analysis based on the holographic approach. The AdS/CFT, or gauge/gravity correspondence principle [9] is important to access the nonperturbative sector of gauge theories, and can be used to study features of QCD [10]. The method has been applied to DIS at strong coupling [11, 12]. In particular, at low- x the nucleon structure function $F_2^N(x, Q^2)$ has been computed in Ref. [13], and has been represented as a conformal contribution and an additional term accounting for quark confinement. Both contributions involve the holographic nucleon wave function: since the confinement dynamics determines the modification of the structure functions of a nucleon in nuclei, the holographic baryon wave function in nuclei affects the nuclear structure functions. Following this viewpoint, in the study [14] we attempted a description of shadowing in a gauge/gravity framework, using in the low- x region the AdS/CFT strong coupling BPST Pomeron kernel computed in [15]. The holographic free nucleon wave function is assumed to be peaked at a distance $1/Q'$ close to the boundary z_0 . In the description of the nuclear binding effects, the wave function of the bound nucleon must involve a different effective distance $1/Q'_A$ and a new confinement boundary z_0^A . Studying the scaling properties of the holographic expression for F_2 under the replacement $Q' \rightarrow Q'_A$ and $z_0 \rightarrow z_0^A$, nuclear effects turn out to be described by a rescaling of the confinement parameters, with a remarkable agreement with measurements.

Here, we discuss this idea in more details, including the difference between proton and neutron structure functions, analyzing a few approximations adopted in Ref.[14], considering the x -rescaling scheme, carrying out a more complete comparison with the experimental data, evaluating the effects of the longitudinal structure function. The paper is organized as follows: in Sec. II we review the low- x behavior of the proton structure functions in a holographic approach, and discuss the neutron-proton difference. Sec. III contains the model for the nuclear modifications of the structure functions, which is compared with data in Sec. III B. In Sec. IV we discuss the longitudinal structure function in nuclei, and in Sec. V we present our conclusions.

II. HOLOGRAPHIC PROTON STRUCTURE FUNCTIONS

The AdS/CFT calculation of DIS at low- x on a proton was first considered by Polchinski and Strassler in [11]. After this seminal proposal, several calculations have been carried out in various holographic frameworks [12]. In particular, in [13] the nucleon structure function F_2 was computed analyzing the virtual γ^*p total cross section, and two contributions were obtained, a term for conformal gauge theories and an additional term accounting for confinement. A slice of the dual AdS space was used to break the conformal invariance. As shown in [14],

this result can be used to analyze nuclear effects on F_2 .

The definition in QCD of the structure functions $F_1(x, Q^2)$ and $F_2(x, Q^2)$ of a hadron of momentum P and charge Q is based on the matrix element of two electromagnetic currents

$$T^{\mu\nu} \equiv i \int d^4y e^{iq \cdot y} \langle P Q | T (J^\mu(y) J^\nu(0)) | P Q \rangle, \quad (3)$$

which can be written as

$$T^{\mu\nu} = F_1(x, Q^2) \left(\eta^{\mu\nu} - \frac{q^\mu q^\nu}{q^2} \right) + \frac{2x}{q^2} F_2(x, Q^2) \left(P^\mu + \frac{q^\mu}{2x} \right) \left(P^\nu + \frac{q^\nu}{2x} \right). \quad (4)$$

μ, ν are four-dimensional indices, $\eta^{\mu\nu}$ the Minkowski metric, the Bjorken variable x is $x = \frac{Q^2}{2P \cdot q}$, with $Q^2 = -q^2$.

The AdS/CFT calculation involves R -currents in (3), and the couplings

$$g_s = \frac{g_{YM}^2}{4\pi} = \alpha_{YM} = \frac{\lambda}{4\pi N_C}, \quad R = \alpha'^{\frac{1}{2}} \lambda^{\frac{1}{4}}. \quad (5)$$

g_{YM} is the Yang-Mills coupling constant, N_C the number of colors, in the regime $g_s \ll 1$ and $\lambda \gg 1$. R is the AdS radius.

The dual string calculation of the matrix element (3), or of its imaginary part appearing in DIS processes, describes the photon-hadron scattering $\gamma^*p \rightarrow \gamma^*p \equiv 1, 2 \rightarrow 3, 4$ as occurring in the AdS space. Various quantities are needed, starting from the states dual to the initial-final hadron p . For protons, these states are represented by normalizable wave functions $\phi^p(z)$, in principle obtained from a suitable equation of motion, with some dependence on the holographic coordinate z . For the calculation of the matrix element (3) the transition function is required:

$$P_{24}(z) = \sqrt{-g} \left(\frac{z}{R} \right)^2 \phi^p(z) \phi^p(z). \quad (6)$$

The current that couples to the hadrons in the matrix element (3) excites non-normalizable modes of the gauge fields \mathcal{A} , which in the bulk obey Maxwell's equations. In the Lorentz gauge and for $R = 1$ there are the solutions: $\mathcal{A}_\mu(y, z) = n_\mu(Qz) K_1(Qz) e^{iq \cdot y}$ and $\mathcal{A}_z(y, z) = i(q \cdot n)(Qz) K_0(Qz) e^{iq \cdot y}$, given in terms of Bessel functions K_1 and K_0 and of the polarization vector n_μ . The calculation of the structure function F_2 in (??,3) requires the transition function

$$P_{13}(z, Q^2) = \frac{1}{z} (Qz)^2 [K_0^2(Qz) + K_1^2(Qz)], \quad (7)$$

with $Q = \sqrt{Q^2}$, while

$$P_{13}(z, Q^2) = \frac{1}{z} (Qz)^2 K_1^2(Qz) \quad (8)$$

is needed for $2xF_1$. From now on, we focus on F_2 : the effect of the nuclear modification on the longitudinal structure function $F_L = F_2 - 2xF_1$ will be discussed in Sec. IV.

Finally, the scattering kernel is needed. Expressing it in terms of a Pomeron Regge pole contribution [15], at low- x the structure function F_2 can be written as an eikonal sum [13]:

$$F_2^p(x, Q^2) = \frac{Q^2}{2\pi^2} \int d^2b \int dz dz' P_{13}(z, Q^2) P_{24}(z') \times \text{Re} \left(1 - e^{i\chi(s, b, z, z')} \right). \quad (9)$$

s is the center-of-mass energy squared of the γ^* -target system and b the impact parameter. The derivation of the eikonal χ for conformal theories and including conformal breaking effects is in Refs. [13, 15].

A. Conformal term

An expression of the proton structure function F_2^p in the conformal case, derived from Eq.(9), as been worked out in Ref. [13]:

$$F_{2cf}^p(x, Q^2) = \frac{g_0^2 \rho^{3/2}}{32\pi^{5/2}} \int dz dz' \frac{z z' Q^2}{\tau^{1/2}} P_{13}(z, Q^2) P_{24}(z') \times e^{(1-\rho)\tau} \exp[\Phi(z, z', \tau)]. \quad (10)$$

g_0^2 is a parameter and $x \simeq Q^2/s$; ρ is defined in terms of the 't Hooft coupling in (5), $\rho = 2/\sqrt{\lambda}$. The function τ , defined as $\tau = \log(\rho z z' s/2)$, is a conformal invariant. Φ is the BPTS Pomeron kernel integrated in impact parameter [15]:

$$\Phi(z, z', \tau) = -\frac{(\log z - \log z')^2}{\rho\tau}. \quad (11)$$

Eqs.(9) and (10) involve the transition functions P_{24} and P_{13} . The proton wave function in the bulk $\phi^p(z)$, needed in P_{24} , should be determined by an explicit holographic model for the baryon. An approximation has been used in Ref. [13], assuming that $\phi^p(z)$ is peaked close to the infrared boundary z_0 , with $1/Q' \leq z_0$ and Q' of the order of nucleon mass, giving:

$$P_{24}(z') \simeq \delta\left(z' - \frac{1}{Q'}\right). \quad (12)$$

Moreover, also P_{13} can be replaced by a local expression

$$P_{13}(z, Q^2) \simeq C\delta\left(z - \frac{1}{Q}\right), \quad (13)$$

with $C \simeq 1$ [13]. This is justified by the shape of the function P_{13} in Eq.(10), which is peaked for $z \simeq 1/Q$. In Fig. 1 we depict F_{2cf}^p obtained using the exact expression in Eq.(7) and the local approximation Eq.(13) for two

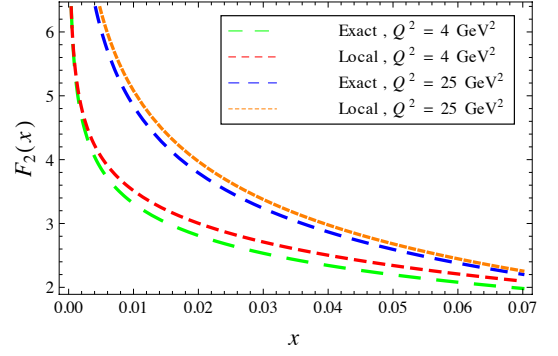


Figure 1: Comparison between F_{2cf}^p in Eq.(10), obtained using Eq.(7) (labeled as Exact) and the approximation Eq.(13) (labeled as Local), for $Q^2 = 4$ and 25 GeV^2 .

values of the squared transferred momentum: the relative difference between the two expressions is within few per cent for $x < 0.07$.

The resulting F_{2cf}^p reads [13]:

$$F_{2cf}^p(x, Q^2, Q') = \frac{g_0^2 \rho^{3/2}}{32\pi^{5/2}} \frac{Q}{Q'} \frac{e^{(1-\rho)\tau}}{\tau^{1/2}} e^{-[\log^2(Q/Q')/\rho\tau]}. \quad (14)$$

B. Confinement term

The expression for the proton structure function F_{2cf}^p , based on the conformal BPST Pomeron, does not fit the HERA data in the low- Q^2 range, where confinement is the main dynamical mechanisms [13]. Confinement can be described in the holographic approach including an infrared boundary z_0 on the z bulk coordinate, a so-called hard-wall holographic model of QCD. This confinement scale can be related to Λ_{QCD} . The eikonal is modified and a non-conformal contribution to F_2^p should be considered, which reads for a single Pomeron [13]:

$$F_{2ct}^p(x, Q^2, z_0) = \frac{g_0^2 \rho^{3/2}}{32\pi^{5/2}} \int dz dz' \frac{z z' Q^2}{\tau^{1/2}} P_{13}(z, Q^2) P_{24}(z') \times e^{(1-\rho)\tau} e^{-\frac{\log^2(z z' / z_0^2)}{\rho\tau}} G(z, z', \tau). \quad (15)$$

The z_0 dependence is shown explicitly. The function $G(z, z', \tau)$ is

$$G(z, z', \tau) = 1 - 2\sqrt{\rho\pi\tau} e^{\eta^2} \text{erfc}(\eta), \quad (16)$$

with

$$\eta = \frac{-\log(z z' / z_0^2) + \rho\tau}{\sqrt{\rho\tau}}. \quad (17)$$

Adopting the approximation (12) and (13), Eq.(15) reduces to

$$F_{2ct}^p(x, Q^2, Q', Q_0^2) = \frac{g_0^2 \rho^{3/2}}{32\pi^{5/2}} \frac{Q}{Q'} \frac{e^{(1-\rho)\tau}}{\tau^{1/2}} \times e^{-\frac{\log^2(Q_0^2/(QQ'))}{\rho\tau}} G\left(\frac{1}{Q}, \frac{1}{Q'}, \tau\right), \quad (18)$$

with $Q_0 = 1/z_0$ [13].

The proton structure function F_2^p results from the sum of the conformal and confinement contribution,

$$F_2^p(x, Q^2) = F_{2cl}^p(x, Q^2, Q') + F_{2ct}^p(x, Q^2, Q', Q_0^2), \quad (19)$$

and can successfully be compared with proton DIS data [13].

It is interesting to analyze the relative weight of the conformal and confinement contributions to F_2^p at low- x . In Fig. 2 three values of Q^2 are considered: at $Q^2 \simeq 4$ GeV² the structure function is essentially determined by the conformal term. On the other hand, the confinement term is the main contribution at very low Q^2 for all the considered values of the Bjorken- x .

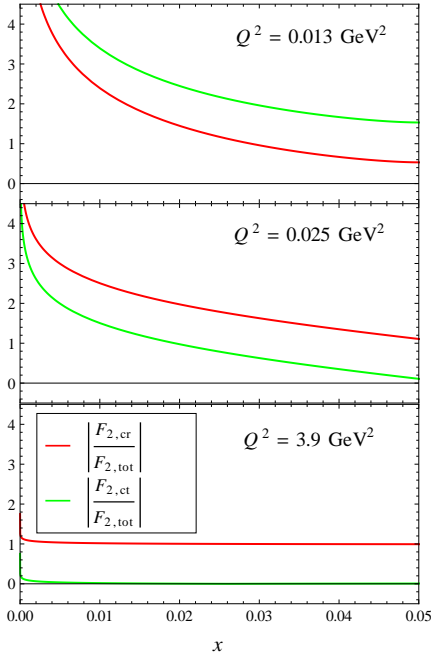


Figure 2: Comparison between conformal and confinement contributions to $F_2^p(x, Q^2)$ at low- x , for three values of Q^2 . The red (dark) lines correspond to the absolute value $|F_{2cf}^p/F_2^p|$ of the ratio of the conformal term F_{2cf}^p in Eq.(19) over the full structure function; the green (light) lines correspond to ratio $|F_{2ct}^p/F_2^p|$ of the confinement contribution F_{2ct}^p to the full structure function. For the lowest value of Q^2 the confinement term dominates.

C. Accounting for isospin effects: neutron structure function

Isospin effects play an important role in detailed analyses of nuclear structure functions (normalized to the total number of nucleons). These effects represent the difference between the proton and neutron structure function. In the holographic model, the difference can be implemented in a rather simple way replacing the scales Q_0 and Q' for the proton with corresponding scales Q_{0n} and Q'_n for the neutron. Therefore, the neutron structure function F_2^n can be represented by the expression

$$F_2^n = F_{2cl}^n(x, Q^2, Q'_n) + F_{2ct}^n(x, Q^2, Q'_n, Q_{0n}^2), \quad (20)$$

with $Q_{0n} \simeq Q_0$, since proton and neutron have a similar color confinement scale.

The experimental information on the neutron structure function comes from DIS on a deuterium target; therefore, the comparison of the expression (20) with data requires implementing the nuclear effects discussed in the next section. Here we anticipate the proposal to describe the isospin difference in the holographic formula mainly through the parameter Q'_n .

III. NUCLEAR STRUCTURE FUNCTIONS IN HOLOGRAPHIC FRAMEWORK

In the Introduction we have mentioned that a physical description of the EMC and of the shadowing effects can be obtained considering an effective modification of the dynamical length/momentum scales in deep inelastic scattering processes on a nuclear target with respect to a free nucleon. It is remarkable that such a rescaling, in particular the Q^2 rescaling, is a property of the analytic expression of the holographic structure function, not only in the conformal term but also in the term taking the confinement dynamics into account.

Let us focus on the conformal contribution (14) to F_2^N (N = nucleon, neglecting for the moment the proton-neutron difference), which depends on the ratio Q/Q' . The description of the modification of the structure function (per nucleon) F_2^A in the nucleus A , using the rescaling

$$Q'_A = \lambda_A Q', \quad (21)$$

corresponds to the rescaling $Q^2 \rightarrow Q^2/\lambda_A^2$. In (21) Q'_A is identified with the typical scale of the wave function of the bound nucleon. Consequently, one has

$$F_{2cf}^A(x, Q^2) = F_{2cf}^N\left(x, \frac{Q^2}{\lambda_A^2}, Q'\right), \quad (22)$$

and the Q^2 -rescaling at low- x naturally arises in the conformal contribution to the holographic expression of F_2 .

In the confinement term in Eqs.(15), (16) and (17) a nontrivial Q^2 behavior appears in the log-factors and in

η , due to the infrared scale Q_0 . The rescaling $Q'_A = \lambda_A Q'$ can be reabsorbed in the Q^2 rescaling, $Q^2 \rightarrow Q^2/\lambda_A^2$, as in the conformal term. Since the dependence on Q_0 in Eqs.(15), (16) and (17) is in the combination Q_0^2/QQ' , the modification $Q'_A = \lambda_A Q'$ can be reabsorbed in the same Q^2 rescaling also in the confinement term, provided that the confinement length in the nuclear environment scales in the same way:

$$Q_0^2 \rightarrow Q_0^2/\lambda_A^2. \quad (23)$$

The origin of the rescaling (21) and (23) in the AdS/CFT framework comes from the identification of the bulk coordinate with the energy scale of the dual theory: from the form of the *AdS* metric in Poincaré coordinates, a coordinate rescaling $x_\mu \rightarrow \lambda x_\mu$ on the boundary corresponds to $z \rightarrow \lambda z$ in the bulk. In nuclei, due to the nucleon overlap, the average distance among quarks and gluons decreases and the color neutralization infrared (confinement) scale increases. These modifications in the boundary correspond in the bulk, respectively, to $z' \rightarrow z'/\lambda$ and $z_0 \rightarrow \lambda z_0$: these are the prescription (21) and (23) used to describe the nuclear effects by redefining the momenta.

In our phenomenological analysis, the following expression of the structure function F_2^A (per nucleon) in the nucleus A will be used:

$$F_2^A(x, Q^2) = F_{2cl}^N\left(x, \frac{Q^2}{\lambda_A^2}, Q'\right) + F_{2ct}^N\left(x, \frac{Q^2}{\lambda_A^2}, Q', \frac{Q_0^2}{\lambda_A^2}\right). \quad (24)$$

This formula involves the parameter λ_A , specific of the various nuclei, to be fitted from data; moreover, one has to include the proton-neutron difference, discussed below.

A. Deuterium structure function

Accounting for the isospin effects is required in the analysis of nuclear DIS data. We implement such effects using the neutron Q_{0n} and Q'_n scales, and representing the structure function F_2^D (per nucleon) in deuterium as

$$F_2^D = \frac{1}{2} \left[F_2^{pD} + F_2^{nD} \right], \quad (25)$$

where

$$F_2^{pD} = F_2^p\left(x, \frac{Q^2}{\lambda_D^2}, Q', \frac{Q_0}{\lambda_D^2}\right), \quad (26)$$

$$F_2^{nD} = F_2^n\left(x, \frac{Q^2}{\lambda_D^2}, Q'_n, \frac{Q_{0n}}{\lambda_D^2}\right). \quad (27)$$

Since deuterium is a weakly bound system, nuclear effects are small, and one expects $\lambda_D \simeq 1$. Indeed, a best fit to data of the expression (25), shown in Fig. 3, is obtained for $\lambda_D = 1.011$, with $Q_{0n} = 0.192713$ and $Q'_n = 0.177866$. Using these values of Q'_n and Q_{0n} together with the corresponding parameters for the proton: $Q_{0p} = 0.201613$ and $Q'_p = 0.4333$ [13], the neutron/proton ratio is determined, and can be favourably

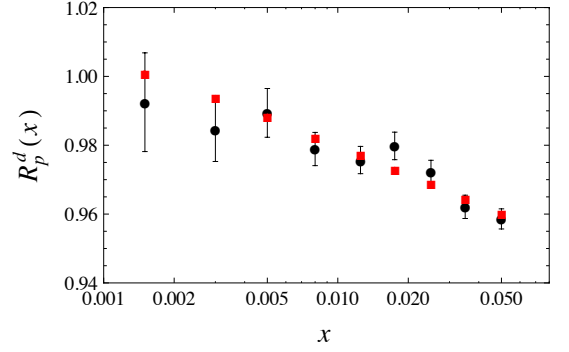


Figure 3: Comparison between the measurements of the ratio of deuterium and proton structure functions F_2^D/F_2^p (black points) [16] and the expression obtained by Eqs. (25), (26) and (27) (red squares). In the theoretical formula, the experimental average Q^2 for given x is used: the Q^2 values (in GeV^2), from the first to the last bin in x , vary in the range $[0.37 - 5.8]$. The χ^2 of the fit is $\chi^2/d.o.f. = 0.85$.

compared to data in Fig. 3 and in Fig. 4. As expected, the proton and neutron confinement scales Q_0 nearly coincide.

B. Heavy nuclei

Before analyzing the nuclear DIS data, it is worth pointing out that nuclear modifications of the structure functions for heavy nuclei have important phenomenological consequences. A prime example is the identification of the experimental signatures of the formation of a possible new state of matter in relativistic heavy ion collisions, at the CERN Large Hadron Collider (LHC) and at the Brookhaven RHIC. The identification re-

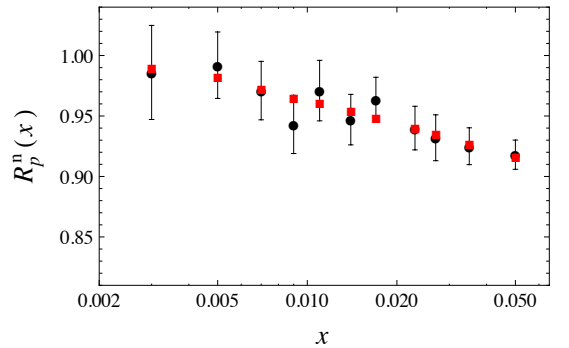


Figure 4: Experimental measurements of the ratio F_2^n/F_2^p (black points) [17] compared to the ratio of the neutron and proton structure function evaluated by Eq. (20) (red squares). In the theoretical expression, the experimental average Q^2 for given x is used: from the first to the last bin in x , the experimental average Q^2 (in GeV^2) varies in the range $[0.4 - 2.6]$. The χ^2 of the fit is $\chi^2/d.o.f. = 0.23$.

quires a detailed control of the background processes. In the investigation of a possible new state of matter, the so-called "hard-probes" are crucial, i.e. the dynamical processes originating from hard-parton scattering. The experimental analyses are focused on the differences in the same phenomenon (jet production, J/ψ suppression, etc.) observed in nucleus-nucleus collisions with respect to proton-proton and proton-nucleus scattering, where the obtained energy density is not enough to produce the transition to the new phase. Since the hard-parton scattering involves the parton distribution functions (pdfs), statements on the experimental signature of the new state of matter using hard-probes crucially depend on the control on the modifications of structure functions induced by the ordinary nuclear dynamics [18–20].

Coming to the analysis of nuclear DIS data, the holographic expression of F_2^A for a nucleus with charge Z can be written as

$$F_2^A(x, Q^2) = \left(\frac{Z}{A}\right) F_2^p\left(x, \frac{Q^2}{\lambda_A^2}, Q', \frac{Q_0}{\lambda_A^2}\right) + \left(1 - \frac{Z}{A}\right) F_2^n\left(x, \frac{Q^2}{\lambda_A^2}, Q', \frac{Q_0}{\lambda_A^2}\right), \quad (28)$$

with the proton and neutron structure functions in Eqs.(19) and (20), and the scaling parameter λ_A accounting for the nuclear modification. For different nuclei, the ratio $R_A = F_2^A/F_2^D$ can be analytically evaluated at small Q^2 and small x , in a regime where the perturbative approach cannot be applied. The results can be compared to the experimental data, using the data sets in Table I for the various nuclei, together with the values of λ_A in Table II. The comparison is shown in Figs. 5 and 6. Considering the $\chi^2/d.o.f.$ reported in Table I for each nucleus, the agreement of the theoretical formula with data is remarkable, and the x -dependence exhibited by data is closely followed by the theoretical results.

It is interesting to comment on the isospin breaking effects, since fits of the nuclear structure functions could also be done neglecting the proton-neutron difference. The inclusion of the isospin effect improves the accuracy of the fits, as one can infer from the various $\chi_{d.o.f.}^2$ in Table I; the only exceptions are Be and Fe, where $\chi_{d.o.f.}^2$ remain essentially unchanged if the isospin breaking is considered.

C. x -rescaling

We have shown that, in the holographic approach, the nucleon structure function F_2^A at low- x in a nuclear environment can be obtained rescaling the effective lengths appearing in the nucleon wave function in nuclei. It is interesting to notice that, using the local approximation (12) and (13), one has the combination $\tau = \log(\rho Q/2xQ')$. Therefore, the rescaling $Q'_A = \lambda_A Q'$ could be reabsorbed not in the Q^2 rescaling, but rather in $x \rightarrow \lambda_A x$. However, due to the Q^2 dependence of F_2 in

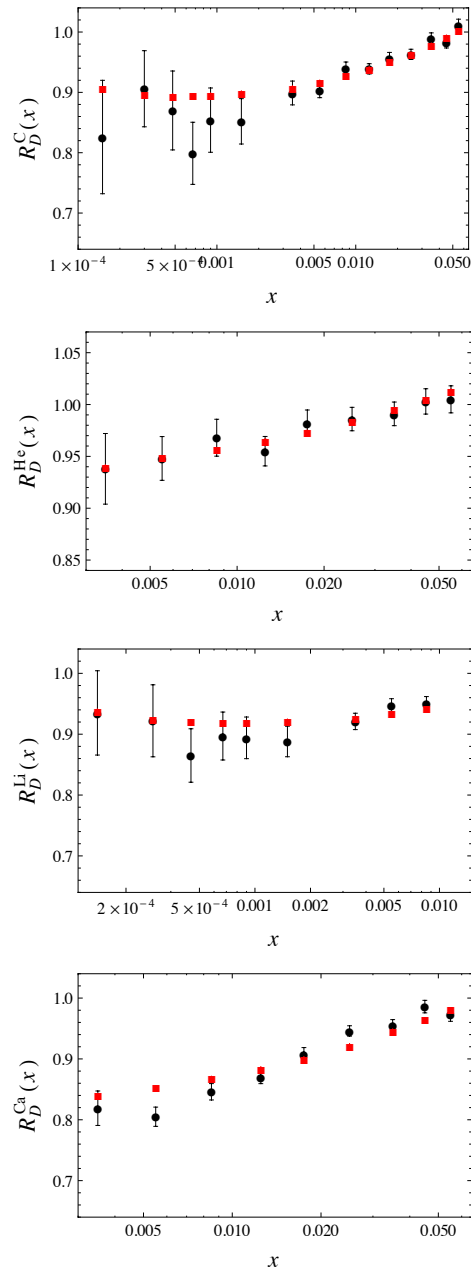


Figure 5: Ratio F_2^A/F_2^D for various nuclei. The black points correspond to the experimental measurements with the data sets in Table I, the red boxes to the holographic formulae with parameters λ_A in Table II. The isospin breaking effect has been taken into account. From top-down, the panels correspond to: C/D, He/D, Li/D, Ca/D. The $\chi_{d.o.f.}^2$ of the fit of the structure functions is in Table I.

Eq.(14), the x -rescaling is not equivalent to the Q^2 rescaling, and consequently $F_2^A(x, Q^2/\lambda^2) \neq F_2^A(\lambda x, Q^2)$. One can wonder if the x -rescaling is in agreement with data: looking at Fig. 7 we conclude that this is not the case, not surprisingly, since the x -rescaling has been proposed as a possible explanation of the EMC effect at large- x .

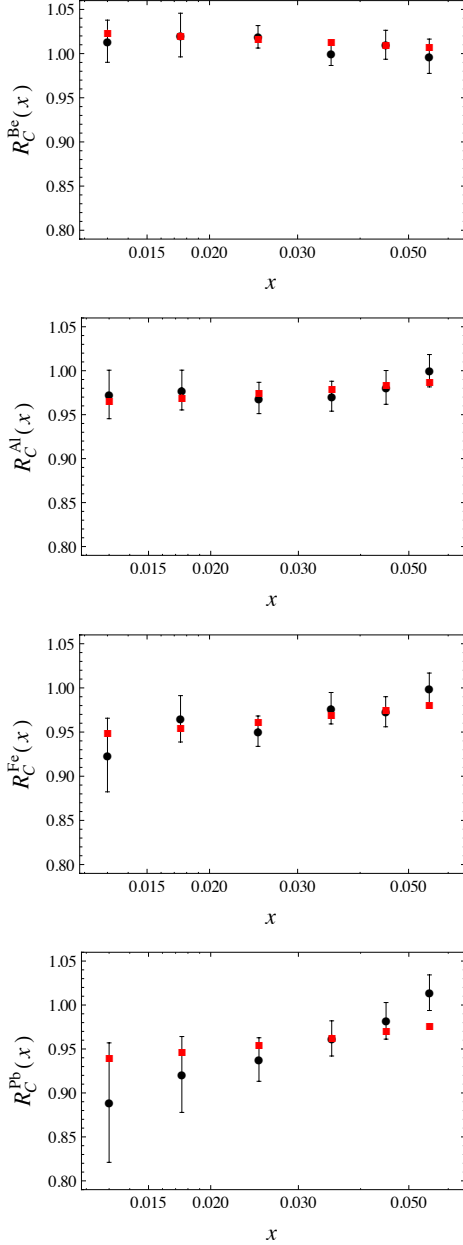


Figure 6: Ratio F_2^A/F_2^C for various nuclei. The black points correspond to the experimental measurements with the data sets in Table I, the red boxes to the holographic formulae with parameters λ_A in Table II. The isospin breaking effect has been taken into account. From top-down, the panels correspond to: Be/C, Al/C, Fe/C, Pb/C. The $\chi_{d.o.f}^2$ are in Table I.

D. Remarks

As we have discussed, in the holographic formula the nuclear effects in the DIS structure functions can be described by a Q^2 -rescaling, corresponding to a modification of the confinement length for a bound nucleon. Other different methods produce similar results. An example is the QCD dipole model [22, 23], where the struc-

nucleus	n. points	$\chi_{d.o.f}^2$	n. points	$\chi_{d.o.f}^2$	range of $\langle Q^2 \rangle$
He	9	1.09	9	0.24	[0.77 – 6.3]
Li	9	0.93	9	0.79	[0.03 – 1.4]
Be	6	0.21	6	0.30	[3.4 – 11.4]
C	9	1.61	15	0.89	[0.03 – 6.4]
Al	6	0.23	6	0.21	[3.4 – 11.6]
Ca	9	8.0	9	3.87	[0.6 – 6.8]
Fe	6	0.41	6	0.42	[3.4 – 11.8]
Pb	6	1.11	6	0.93	[3.4 – 11.6]

Table I: Experimental data sets [21] and $\chi_{d.o.f}^2$ of the fit of the structure function F_2^A for each nucleus. The third column reports the $\chi_{d.o.f}^2$ of fits without isospin breaking, the fourth and fifth columns correspond to fits with the isospin breaking effect included. In the last column, the experimental average Q^2 ranges (in GeV^2) for the various cases are indicated, from the first to the last bin of the Bjorken x .

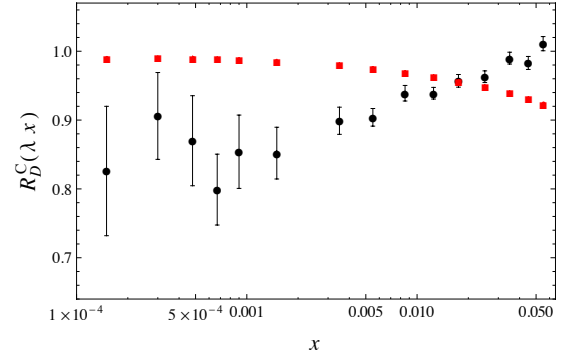


Figure 7: Comparison of experimental data for the ratio F_2^C/F_2^D (black points) with the result obtained by x -rescaling in the holographic expression of the structure function (red boxes).

ture functions are determined considering a virtual photon γ^* splitting in a quark-antiquark dipole which interacts with the target T . Encoding the energy and target size dependence of the dipole-target cross section σ^{γ^*T} in the saturation scale $Q_{S,T}(x)$ [24], σ^{γ^*T} turns out to depend only on the ratio $\tau_T^2 = Q^2/Q_{S,T}^2(x)$. This implies a geometric scaling between the nucleus and the nucleon cross sections [24]:

$$\frac{\sigma^{\gamma^*A}(\tau_A)}{\pi R_A^2} = \frac{\sigma^{\gamma^*N}(\tau_N)}{\pi R_N^2}, \quad (29)$$

with radii $R_{N,A}$ and

$$\tau_A^2 = \tau_N^2 \left(\frac{\pi R_A^2}{A \pi R_N^2} \right)^{1/\delta}. \quad (30)$$

The consequence is

$$Q_{S,A}^2 = Q_{S,N}^2 \left(\frac{A \pi R_N^2}{\pi R_A^2} \right)^{1/\delta}. \quad (31)$$

Since the cross section only depends on $Q^2/Q_{S,T}^2(x)$, the replacement $Q_{S,N}^2 \rightarrow Q_{S,A}^2$ corresponds to rescaling

$$Q^2 \rightarrow Q^2 / \lambda_{A,dip}^2, \quad (32)$$

with

$$\lambda_{A,dip} = \left(\frac{A\pi R_N^2}{\pi R_A^2} \right)^{1/2\delta}. \quad (33)$$

In the dipole model low- x nuclear data are reproduced for $R_A = (1.12A^{1/3} - 0.86A^{-1/3})$ fm, $\pi R_N^2 = 1.55$ fm², and $\delta = 0.79$ [24].

nucleus	λ_A (holography)	$\lambda_{A,dip}$ [24]
Li	1.843	1.130
Be	1.764	1.140
C	1.775	1.160
Al	1.972	1.264
Ca	2.006	1.338
Fe	2.090	1.413
Pb	2.286	1.780

Table II: Rescaling parameter λ_A obtained using the holographic expression for F_2^A and taking into account the isospin breaking. The values in the last column are obtained within the QCD dipole model [24].

In Table II we compare the rescaling parameters λ_A obtained in the holographic and in the QCD dipole model. Regardless of the difference between the two theoretical approaches, the rescaling parameters differ by less than 30 – 35%; however, the deviation is larger than in the case where the isospin breaking is neglected [14].

IV. NUCLEAR MODIFICATION OF THE LONGITUDINAL STRUCTURE FUNCTION

The experimental determination of the structure function per nucleon in a nucleus is usually done by cross section data, assuming a minor nuclear effect on the longitudinal structure function $F_L = F_2 - 2xF_1$, hence using the value of the free nucleon F_L^N . This procedure has to be checked, because it introduces an uncertainty in the evaluation of the nuclear structure functions which, in turn, implies an uncertainty in the determination of the modified pdfs.

A holographic expression for the longitudinal structure function F_L can be obtained from Eqs. (10) and (15), using the local approximation for P_{24} , and for P_{13}

$$P_{13}(z, Q^2)|_{F_L} = \frac{1}{z} (Qz)^2 K_0^2(Qz). \quad (34)$$

For the proton, the comparison with the experimental data [25] is shown in Fig. 8. For the nuclear case, using the values of the parameters determined above, we obtain for the ratio F_L^A/F_L^p the results in Fig. 9.

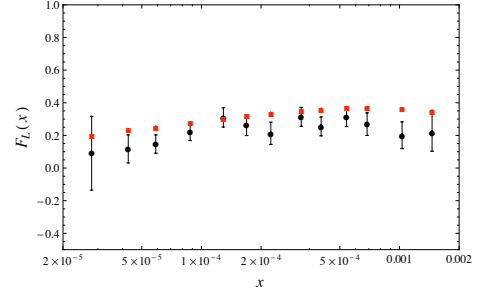


Figure 8: Comparison with experimental data (black dots) [25] of the longitudinal structure function of the proton evaluated using the holographic formulae (red squares). The experimental $\langle Q^2 \rangle$, from the first to the last bin in x , varies in the range [1.5 – 45] GeV². The $\chi_{d.o.f}^2$ is $\chi_{d.o.f}^2 \simeq 1.1$.

In order to evaluate the uncertainty in the extraction of the nuclear structure functions, we recall that the structure function is experimentally determined by data on the reduced cross section σ_r :

$$\sigma_r = F_2 \left[1 - f(y) \frac{F_L}{F_2} \right], \quad (35)$$

where

$$f(y) = \frac{y^2}{1 + (1 - y)^2}. \quad (36)$$

Let us call \hat{F}_2^A the structure function per nucleon ob-

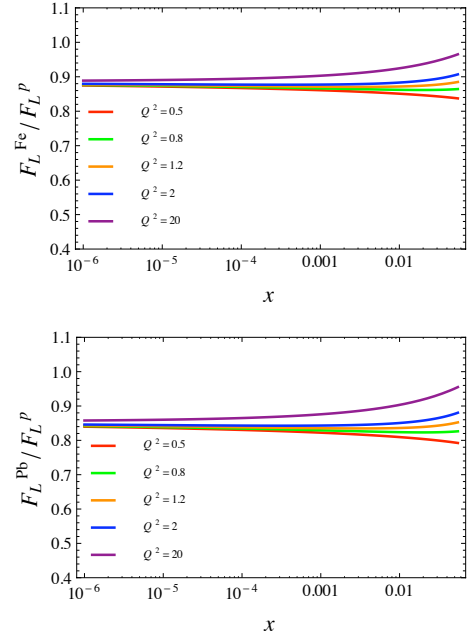


Figure 9: Ratio between the longitudinal nuclear structure function per nucleon and for free nucleon. From top-down, the panels correspond to Fe and Pb.

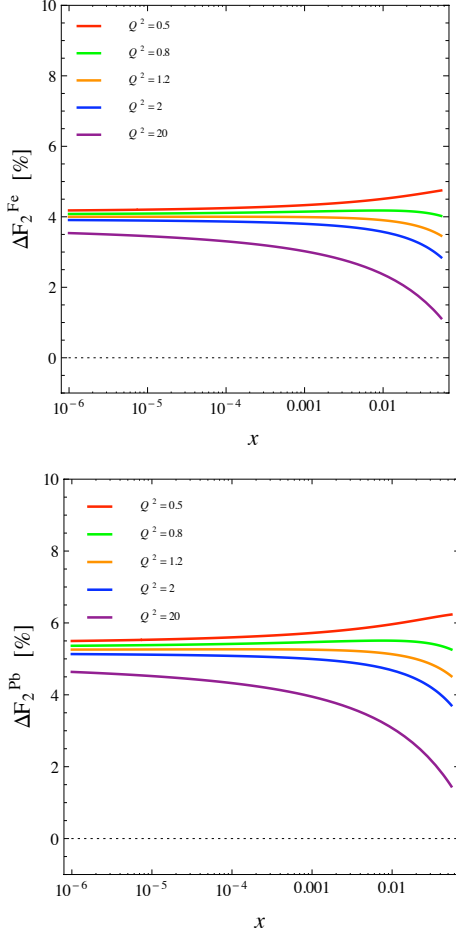


Figure 10: Maximum uncertainty ($y = 1$) in the experimental determination of the structure function F_2^A due to the absence of nuclear effects in F_L . The top panel corresponds to Fe, the bottom one to Pb.

tained by the relation

$$\sigma_r = \hat{F}_2^A - f(y)F_L^N, \quad (37)$$

i.e., using the longitudinal structure function of the free nucleon, without nuclear effects. \hat{F}_2^A is an approximation of F_2^A which should be determined by the relation

$$\sigma_r = F_2^A - f(y)F_L^A. \quad (38)$$

By the expression of F_2^A in Eq. (24), and using the previous equations, one can evaluate the uncertainty on F_2^A :

$$\Delta F_2^A = \frac{\hat{F}_2^A - F_2^A}{\hat{F}_2^A} = 1 - \frac{F_2^A}{F_2^A + f(y)(F_L^N - F_L^A)}. \quad (39)$$

As shown in Fig. 10, the maximum uncertainty (corresponding to $y = 1$) in the extraction of F_2^A is of few percent also in the region of very low x and Q^2 . This is consistent with the results in Ref. [26], where the longitudinal structure function in nuclear DIS at small x and $Q^2 \geq 4 \text{ GeV}^2$ is discussed in the framework of

universal parton densities obtained in DGLAP analysis at next-leading-order (NLO), with the conclusion that the uncertainty in F_2^A is less than 10%.

V. CONCLUSIONS AND PERSPECTIVES

A description of nuclear shadowing, i.e. the distortion at low- x of the nuclear DIS structure functions, can be obtained by a rescaling the virtual photon momentum Q^2 , and this modification naturally emerges in a holographic approach. Experimental data for electroproduction are theoretically reproduced, hence the AdS/CFT formulation captures the relevant dynamics to describe the nuclear DIS effects.

The next step of the study would be the analysis of the experimental results for DIS neutrino scattering on nuclear target, an interesting issue due to the large theoretical uncertainties in current calculations of neutrino cross section at high energy and very low x [27]. Universality of nuclear effects in DIS has been recently shown [28] by the analysis of neutrino data which takes into account the different normalizations of independent experiments: the nuclear modifications are found to be the same as in electroproduction. A calculation in the holographic framework would require the solution of the equation of motion for charged currents in the bulk, to obtain an expression analogous to (7): this analysis deserves a dedicated study. For the time being, simple arguments are encouraging. Indeed, for a correct normalization procedure and to facilitate the data comparison with theory, in Ref. [28] the ratio between neutrino data on nuclear target and the theoretical proton cross-section (i.e. without nuclear effects) are considered, instead of the absolute experimental cross section. The average value of this ratio, R_A^ν , in the small- x bins, turns out to be $R_A^\nu \simeq 0.94 \pm 0.09$ for $x = 0.015$, $R_A^\nu \simeq 1 \pm 0.08$ for $x = 0.045$ and $R_A^\nu \simeq 1.03 \pm 0.05$ for $x = 0.08$ [28]. Neglecting the contribution of the structure function $x F_3$ to the cross section, which should be small in the considered kinematical region, a comparison can be done between R_A^ν and the ratio F_2^{Fe}/F_2^p evaluated in the holographic approach for the corresponding average values of x and Q^2 . One obtains: $F_2^{Fe}/F_2^p \simeq 0.88, 0.93, 0.97$ for $x = 0.015, 0.045, 0.08$, respectively, consistent with the corresponding R_A^ν . The conclusion is that the approach based on the holographic method is also promising for other analyses, for instance neutrino scattering, and that the method can be applied to small Q^2 values, confirming the complementarity of the AdS/CFT inspired techniques with the perturbative calculations.

Acknowledgments

Paolo Castorina acknowledges the CERN TH Unit for hospitality.

-
- [1] For a review see: M. Arneodo, Phys. Rept. **240**, 301 (1994).
- [2] L. Frankfurt, V. Guzey and M. Strikman, Phys. Rept. **512**, 255 (2012).
- [3] S. V. Akulinichev et al., Phys. Lett. B **158**, 485 (1985); Phys. Rev. Lett. **55**, 2239 (1985).
- [4] F. E. Close, R. G. Roberts and G. G. Ross, Phys. Lett. B **129**, 346 (1983); F. E. Close, R. L. Jaffe, R. G. Roberts and G. G. Ross, Phys. Rev. D **31**, 1004 (1985); R. L. Jaffe, Phys. Rev. Lett. **50**, 228 (1983).
- [5] R. L. Jaffe, F. E. Close, R. G. Roberts and G. G. Ross, Phys. Lett. B **134**, 449 (1984).
- [6] F. E. Close, R. G. Roberts and G. G. Ross, Phys. Lett. B **168**, 400 (1986); R. P. Bickerstaff and G. A. Miller, Phys. Lett. B **168**, 409 (1986).
- [7] P. Castorina and A. Donnachie, Phys. Lett. B **215**, 589 (1988), Z. Phys. C **45**, 141 (1989).
- [8] B. Povh and J. Hufner, Phys. Rev. Lett. **58**, 1612 (1987).
- [9] J. M. Maldacena, Adv. Theor. Math. Phys. **2**, 231 (1998) [Int. J. Theor. Phys. **38**, 1113 (1999)]; S. S. Gubser, I. R. Klebanov and A. M. Polyakov, Phys. Lett. B **428**, 105 (1998); E. Witten, Adv. Theor. Math. Phys. **2**, 253 (1998).
- [10] See, e.g., G. F. de Teramond and S. J. Brodsky, Phys. Rev. Lett. **94**, 201601 (2005); J. Erlich, E. Katz, D. T. Son and M. A. Stephanov, Phys. Rev. Lett. **95**, 261602 (2005); O. Aharony, J. Sonnenschein and S. Yankielowicz, Annals Phys. **322**, 1420 (2007); J. Casalderrey-Solana, H. Liu, D. Mateos, K. Rajagopal and U. A. Wiedemann, arXiv:1101.0618 [hep-th].
- [11] J. Polchinski and M. J. Strassler, Phys. Rev. Lett. **88**, 031601 (2002), JHEP **0305**, 012 (2003).
- [12] C. A. Ballon Bayona, H. Boschi-Filho and N. R. F. Braga, JHEP **0803**, 064 (2008), JHEP **0810**, 088 (2008); L. Cornalba and M. S. Costa, Phys. Rev. D **78**, 096010 (2008); L. Cornalba, M. S. Costa and J. Penedones, JHEP **1003**, 133 (2010), Phys. Rev. Lett. **105**, 072003 (2010); Y. Hatta, E. Iancu and A. H. Mueller, JHEP **0801**, 026 (2008), JHEP **0801**, 063 (2008); J. L. Albacete, Y. V. Kovchegov and A. Taliotis, JHEP **0807**, 074 (2008); B. Pire, C. Roiesnel, L. Szymanowski and S. Wallon, Phys. Lett. B **670**, 84 (2008); Y. V. Kovchegov, Z. Lu and A. H. Rezaeian, Phys. Rev. D **80**, 074023 (2009); A. H. Mueller, A. I. Shoshi and B. -W. Xiao, Nucl. Phys. A **822** (2009) 20; E. Avsar, E. Iancu, L. McLerran and D. N. Triantafyllopoulos, JHEP **0911**, 105 (2009); C. Marquet, B. -W. Xiao and F. Yuan, Phys. Lett. B **682**, 207 (2009); Y. V. Kovchegov, Phys. Rev. D **82**, 054011 (2010); A. Watanabe and K. Suzuki, Phys. Rev. D **86**, 035011 (2012).
- [13] R. C. Brower, M. Djuric, I. Sarcevic and C. -I Tan, JHEP **1011**, 051 (2010).
- [14] L. Agozzino, P. Castorina and P. Colangelo, arXiv:1306.5072 [hep-ph], to appear in PRL.
- [15] R. C. Brower, J. Polchinski, M. J. Strassler and C. -I Tan, JHEP **0712**, 005 (2007).
- [16] M. Arneodo *et al.* [New Muon. Collaboration], Nucl. Phys. B **487**, 3 (1997).
- [17] P. Amaudruz *et al.* [New Muon Collaboration], Nucl. Phys. B **371**, 3 (1992).
- [18] K. J. Eskola, H. Paukkunen and C. A. Salgado, JHEP **0904**, 065 (2009).
- [19] K. J. Eskola, V. J. Kolhinen, H. Paukkunen and C. A. Salgado, JHEP **0705**, 002 (2007).
- [20] A. Accardi, F. Arleo, N. Armesto, R. Baier, D. G. d'Enterria, R. J. Fries, O. Kodolova and I. P. Lokhtin *et al.*, hep-ph/0310274.
- [21] P. Amaudruz *et al.* [New Muon Collaboration], Nucl. Phys. B **441**, 3 (1995); M. Arneodo *et al.* [New Muon. Collaboration], Nucl. Phys. B **441**, 12 (1995); M. Arneodo *et al.* [New Muon Collaboration], Nucl. Phys. B **481**, 3 (1996).
- [22] N. N. Nikolaev and B. G. Zakharov, Z. Phys. C **49**, 607 (1991).
- [23] A. H. Mueller, Nucl. Phys. B **415**, 373 (1994).
- [24] J. L. Albacete, N. Armesto, J. G. Milhano, C. A. Salgado and U. A. Wiedemann, Eur. Phys. J. C **43**, 353 (2005), Phys. Rev. D **71**, 014003 (2005).
- [25] F. D. Aaron *et al.* [H1 Collaboration], Eur. Phys. J. C **71**, 1579 (2011).
- [26] N. Armesto, H. Paukkunen, C. A. Salgado and K. Tywoniuk, Phys. Lett. B **694**, 38 (2010).
- [27] M. Kuroda and D. Schildknecht, Phys. Rev. D **88**, 053007 (2013).
- [28] H. Paukkunen and C. A. Salgado, Phys. Rev. Lett. **110**, 212301 (2013).