Probabilistic Model Checking for Energy Analysis in Software Product Lines*

Technical Report

Clemens Dubslaff[†] Sascha Klüppelholz Christel Baier

Technische Universität Dresden, Faculty of Computer Science, Germany {dubslaff,klueppel,baier}@tcs.inf.tu-dresden.de

Abstract

In a *software product line (SPL)*, a collection of software products is defined by their commonalities in terms of features rather than explicitly specifying all products one-by-one. Several verification techniques were adapted to establish temporal properties of SPLs. Symbolic and family-based model checking have been proven to be successful for tackling the combinatorial blow-up arising when reasoning about several feature combinations. However, most formal verification approaches for SPLs presented in the literature focus on the *static* SPLs, where the features of a product are fixed and cannot be changed during runtime. This is in contrast to *dynamic* SPLs, allowing to adapt feature combinations of a product dynamically after deployment.

The main contribution of the paper is a compositional modeling framework for dynamic SPLs, which supports probabilistic and nondeterministic choices and allows for *quantitative analysis*. We specify the feature changes during runtime within an automatabased coordination component, enabling to reason over strategies how to trigger dynamic feature changes for optimizing various quantitative objectives, e.g., energy or monetary costs and reliability. For our framework there is a natural and conceptually simple translation into the input language of the prominent probabilistic model checker PRISM. This facilitates the application of PRISM's powerful symbolic engine to the operational behavior of dynamic SPLs and their family-based analysis against various quantitative queries. We demonstrate feasibility of our approach by a case study issuing an energy-aware bonding network device.

1. Introduction

In order to meet economic requirements and to provide customers individualized solutions, the development and marketing of modern hardware and software products often follows the concept of *product lines*. Within this concept, customers purchase a base system extendible and customizable with additional functionalities, called *features*. Although product lines are commonly established in both, hardware and software development, they have been first and foremost considered in the area of software engineering. A *software product line (SPL)* (see, e.g., [12]) specifies a collection of software systems built from features according to rules describing realizable feature combinations. Such rules for the composition of features are typically provided using *feature diagrams* [6, 28]. Feature combinations are often assumed to be static, i.e., some realizable feature combination is fixed when the product is purchased by a customer and is never changed afterwards. However, this do not

* This work is partly supported by the German Research Foundation (SFB 912 HAEC, the DFG-project QuaOS and the DFG/NWO-project ROCKS) and the EU 7th Framework Programme under grant no. 295261 (MEALS).

faithfully reflect adaptations of modern software during its lifetime. For instance, when a software is updated or when a free trial version expires, features are activated or deactivated during runtime of the system. SPLs which model such adaptations are called *dynamic SPLs* [22], for which the design of specification formalisms is an active and emerging field in SPL engineering [16, 18, 24, 37].

The goal of this paper is provide a *compositional framework* for modeling *dynamic SPLs* which allows for a *quantitative analysis* in order to reason, e.g., about system's resource requirements.

Verification of SPLs. In order to meet requirements in safetycritical parts of SPLs or to guarantee overall quality, verification is highly desirable. This is especially the case for dynamic SPLs, where side-effects arising from dynamic feature changes are difficult to predict in development phases. Model checking [4, 9] is a fully automatic verification technique for establishing temporal properties of systems (e.g., safety or liveness properties). Indeed, it has been successively applied to integrate features in components and to detect feature interactions [35]. However, as observed by Classen et al. [10, 11], the typical task for reasoning about static SPLs is to solve the so-called *featured model-checking problem*:

Compute the set of all feature combinations such that the considered temporal property φ holds for the corresponding software products.

This is in contrast to the classical model-checking problem that amounts to prove that φ holds for some fixed system, such as one software product obtained from a feature combination. The standard approach solving the featured model-checking problem is to verify the products in the SPL one-by-one (see, e.g., the productline analysis taxonomy in [44]). However, already within static SPLs this approach certainly suffers from an exponential blow-up, since the number of different software products may rise exponentially in the number of features. To tackle this potential combinatorial blow-up, family-based [44] and symbolic approaches [31] are very successful. Within family-based analysis, all products in an SPL are checked at once rather than one-by-one. This requires a model which represents all behaviors of all the products of the SPL. In [10, 11], the concept of featured transition systems (FTSs) has been introduced to encode the operational behaviors of all products in an SPL. The transitions in an FTS are annotated by feature combinations within which the transition can be taken. Based on symbolic techniques [31], the featured model-checking problem for SPLs represented by FTSs could be solved efficiently for both linear-time [11] and branching-time properties [10]. An extension of FTSs allowing for dynamic adaptions of feature combinations was presented by Cordy et al. [14], annotating further transition guards with possible feature combination switches.

Besides classical temporal properties, the quality of software products crucially depends on quantitative (non-functional) prop-

[†] supported by Deutsche Telekom Stiftung

erties. While measurement-based approaches for reasoning about feature-oriented software have been studied intensively (see e.g. [33, 41, 42]), probabilistic model-checking techniques have been studied only recently. These use purely probabilistic operational models based on discrete-time Markov chains and probabilistic computation tree logic. The approach by Ghezzi and Sharifloo [21] relies on parametric sequence diagrams analyzed using the probabilistic model-checking tool PARAM. Recently, a family-based approach for Markov chains has been presented by [43].

Our Compositional Framework. For the compositional design of software products with parallel components, Markov chains are known to be less adequate than operational models supporting both, nondeterministic and probabilistic choices (see, e.g., [39]). A *Markov decision process (MDP)* is such a formalism, extending labelled transition systems by internal probabilistic choices taken after resolving nondeterminism between actions of the system. In this paper, we present a compositional framework for dynamic SPLs relying on MDPs with annotated costs, used, e.g., to reason about resource requirements, energy consumption or monetary costs. In particular, our contribution consists of

- feature modules: MDP-like models for the operational featuredependent behavior of the components and their interactions,
- (2) a parallel operator for feature modules that represents the parallel execution of independent actions by interleaving, supporting communication according to the handshaking principle and over shared variables, and
- (3) a feature controller: an MDP-like model for the potential dynamic switches of feature combinations.

An SPL naturally induces a compositional structure over features, where features or collections thereof correspond to components. In our framework, these components are called feature modules (1), which can contain both, nondeterministic and probabilistic choices. The former might be useful in early design stages, whereas probabilistic choices can be used to model the likelihood of exceptional behaviors (e.g., if some failure appears) or to represent randomized activities (e.g., coin tossing actions to break symmetry). Both kinds of choices may depend on other features – for instance, whether another feature is activated during runtime or not.

Feature Modules are composed using a parallel operator (2), which combines the operational behaviors of all features represented by the feature modules into another feature module. This composition is defined upon compatible feature interfaces of the feature modules, which keep track of the features owned by the feature modules and those which the behavior of the feature modules depends on. Closest to our compositional approach with MDP-like models is the approach by [32] that works with nonprobabilistic finite-state machines and addresses conformance checking.

Feature activation and deactivation is described through feature controllers (3), which is a state-based model controlling valid changes in the feature combinations. As within feature modules, choices between feature combinations can be probabilistically (e.g., on the basis of statistical information on feature combinations and their adaptations over time) or nondeterministically (e.g., if feature changes rely on internal choices of the controller or are triggered from outside by an unknown or unpredictable environment) and combinations thereof. To the best of our knowledge, this concept is novel in the probabilistic setting and has also been only merely considered in the nonprobabilistic case [16].

The semantics of a feature module under a given feature controller is defined as a parallel composition of both formalisms, providing an elegant formalization of the feature module's behavior within the dynamic SPL represented by the feature controller. This parallel composition roughly arises by augmenting probabilistic automata [39] with feature interfaces. Note that our approach separates between computation and coordination [20, 34, 38], which allows for specifying features in the context of various different dynamic SPLs. Feature-oriented extensions of programming languages and specialized composition operators such as *superimposition* are an orthogonal approach [1–3, 29]. The effect of superimposition can be encoded into our framework, e.g., using techniques proposed by Plath and Ryan [35], but there is no direct support for composing feature modules using superimposition.

Quantitative Analysis. Fortunately, the semantics of feature modules under feature controllers rise a standard MDP, such that our approach permits the application of standard but sophisticated probabilistic model-checking techniques to reason about quantitative properties. This is in contrast to existing (nonprobabilistic) approaches, which require model-checking algorithms specialized for SPLs. Within our approach, temporal or quantitative queries such as "minimize the energy consumption until reaching a target state" or "maximize the utility value to reach a target state for a given initial energy budget" can be answered. Corresponding to the nonprobabilistic case, the solution of the featured model-checking problem would then provide answers of these queries for all initial feature combinations. In the setting of dynamic SPLs, we go a step further and define the strategy synthesis problem aiming to find an optimal strategy of resolving the nondeterminism between feature combination switches in the feature controller. This strategy includes the initial step of the dynamic SPL by selecting an initial feature combination, which suffices to solve the featured model-checking problem. However, our approach additionally provides the possibility to reason over worst-case scenarios concerning feature changes during runtime. Note that solving the strategy synthesis problem imposes a family-based analysis approach of the dynamic SPL, which is also novel in the nonprobabilistic setting.

As in the nonprobabilistic case, symbolic techniques can help to avoid the exponential blow-up when analyzing probabilistic SPLs. This is even more crucial for dynamic SPLs, since the number of feature changes during runtime also yield an exponential blow-up. Our compositional framework nicely fits with guarded-command languages such as the input language of the symbolic probabilistic model checker PRISM [27]. PRISM uses multi-terminal binary decision diagrams for the symbolic encoding of the probabilistic model and thus ensures a compact representation. We expressed a case study based on a real-case scenario from the hardware domain according to our framework to demonstrate applicability of PRISM. This case study details the energy-aware network device EBOND+, an extension of the recently presented EBOND device [23]. We explain how PRISM can be used to solve the aforementioned strategy synthesis problem w.r.t. to several quantitative queries formalizing requirements, e.g., on the energy consumption of the EBOND+ device. Our case study also illustrates that our approach is not restricted to SPLs, but can also be applied to product lines in general.

Outline. In Section 2 we briefly summarize basics on SPLs, feature models and relevant principles of MDPs and their quantitative analysis. The compositional framework for specifying feature combinations by means of feature modules and feature controllers as a formal operational model for dynamic features changes is presented in Section 3. We illustrate applicability of our approach within our energy-aware case study in Section 4. The paper ends with some concluding remarks in Section 5.

2. Preliminaries

Notations for Sets and Boolean Expressions. The powerset of a set X is denoted by 2^X . For convenience, we sometimes use symbolic notations based on Boolean expressions (propositional formulas) for the elements of 2^X , i.e., the subsets of X. Let $\mathbb{B}(X)$ de-

note the set of all Boolean expressions ρ built by elements $x \in X$ as atoms (Boolean variables) and the usual connectives of propositional logic (negation \neg , conjunction \land , etc.). The satisfaction relation $\models \subseteq 2^X \times \mathbb{B}(X)$ is defined in the obvious way. E.g., if $X = \{x_1, x_2, x_3\}$ and $\rho = x_1 \land \neg x_2$, then $Y \models \rho$ iff $Y = \{x_1\}$ or $Y = \{x_1, x_3\}$. To specify binary relations on 2^X symbolically, we use Boolean expressions $\rho \in \mathbb{B}(X \cup X')$, where X' is the set consisting of pairwise distinct, fresh copies of the elements of X. Then, the relation $R_\rho \subseteq 2^X \times 2^X$ is given by:

$$(Y,Z) \in R_{\rho}$$
 iff $Y \cup \{z' : z \in Z\} \models \rho$

E.g., the Boolean expression $\rho = (x_1 \vee x'_3) \wedge \neg x_2$ represents the relation R_{ρ} consisting of all pairs $(Y, Z) \in 2^X \times 2^X$, where (1) $x_1 \in Y$ or $x_3 \in Z$ and (2) $x_2 \notin Y$. For $Y \subseteq X$, we use Y = Y' as a shortform notation for the Boolean expression $\bigwedge_{y \in Y} y \leftrightarrow y'$.

Distributions. Let S be a countable nonempty set. A distribution over S is a function $\sigma : S \to [0, 1]$ with $\sum_{s \in S} \sigma(s) = 1$. The set $\{s \in S : \sigma(s) > 0\}$ is called the *support of* σ and is denoted by $supp(\sigma)$. Distr(S) denotes the set of distributions over S. Given $t \in S$, the distribution $Dirac[t] \in Distr(S)$ defined by

$$Diract = 1$$
 and $Dirac[t](s) = 0$ for all $s \in S \setminus \{t\}$

is called the *Dirac distribution of t over* S. The *product* of two distributions $\sigma_1 \in Distr(S_1)$ and $\sigma_2 \in Distr(S_2)$ is defined as the distribution $\sigma_1 * \sigma_2 \in Distr(S_1 \times S_2)$, where $(\sigma_1 * \sigma_2)(s_1, s_2) = \sigma_1(s_1) \cdot \sigma_2(s_2)$ for all $s_1 \in S_1$ and $s_2 \in S_2$.

2.1 Feature Models

According to [12], a software product line (SPL) is a collection of software products, which have commonalities w.r.t. assets called *features*. When F denotes the set of all such features in an SPL, a *feature combination* is a subset C of F, which is said to be valid if there is a corresponding product in the SPL consisting exactly of the features in C. An SPL can hence be formalized in terms of a *feature signature* (F, \mathcal{V}) , where \mathcal{V} is the set of valid feature combinations. Feature diagrams [28] provide a compact representation of feature signatures via a tree-like hierarchical diagram (see, e.g., Figure 1). Nodes in feature diagrams correspond to features of F, where nodes with a circle on top denote optional features. If the node for feature f' is a son of the node for feature f, then feature f' requires f. Several types of branchings from a node for feature f towards its sons f'_1, \ldots, f'_n are possible. Standard branchings denote that all nonoptional sons are required by f (AND connective), connected branchings indicate that exactly one son is required by f (XOR connective) and solid ones require at least one son (OR connective). An additional arrow from a node for feature f towards a node for feature f' can be used to indicate that f' is required by f. Boolean expressions over F may be further used as constraints on possible feature combinations. For analyzing SPLs, various approaches annotating additional data to feature models were considered. E.g., [15] amends feature diagrams with statistical data, which yields probability distribution over valid feature combinations.

Static vs. Dynamic SPL. Usually, SPLs are static in the sense that a valid feature combination is fixed prior the execution of the system. SPLs allowing for activation and deactivation of features during runtime of a system are called *dynamic SPLs*. The common approach towards dynamic SPLs is to indicate disjoint sets of *dynamic features D* and *environment features E*, which respectively include features that can be activated or deactivated at runtime either by the system itself (features of *D*) or by the environment (features of *E*). Intuitively, an activation and deactivation of an environment feature may impose (de-)activations of dynamic features [14]. In [18] dynamic SPLs are formalized using a generalization of feature diagrams where dashed nodes represent elements of $D \cup E$. Costs for feature activations in dynamic SPLs have been considered in [45]. The following example details a dynamic SPL for a productivity system, provided by a feature diagram with annotated costs.

Example 2.1. Features of the dynamic SPL represented by the feature diagram shown in Figure 1 have underlined symbols used

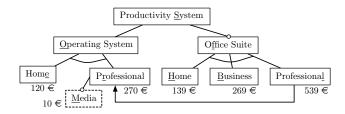


Figure 1. A feature diagram representing an SPL

as abbreviations, i.e., the set of features in the SPL would be $F = \{s, o, e, r, m, f, h, b, l\}$. According to the semantics of feature diagrams, $\{s, o, e\}$ (briefly written soe) is the smallest valid feature combination and, e.g., soefb describes a valid feature combination with a business feature in the office suite. The media center feature m is an optional environment feature, i.e., if the customer is unsatisfied with the media functionalities, she can downgrade to the plain professional version of the operating system and allowed to upgrade again if she changed her mind. Note that the professional office suite requires the professional operating system. Thus, the feature combination soefl is invalid but sorfl is valid.

2.2 Markov Decision Processes

The operational model used in this paper for modeling and analyzing the behavior of the instances represented by a dynamic SPL is given in terms of *Markov decision processes (MDPs)* [36]. We deal here with MDPs where transitions are labeled with decision identifiers and a cost value. MDPs with multiple cost functions of different types (e.g. for reasoning energy and memory requirements and utility values) can be defined accordingly. Formally, the notion of an MDP is a tuple

$$\mathcal{M} = (S, S^{init}, \mathsf{Moves}),$$

where S is a finite set of states, $S^{init} \subseteq S$ is the set of initial states and Moves $\subseteq S \times \mathbb{N} \times Distr(S)$ specifies the possible moves of \mathcal{M} and their costs. We require Moves to be finite and often write $s \stackrel{c}{\longrightarrow} \sigma$ iff $(s, c, \sigma) \in$ Moves. Intuitively, the operational behavior of \mathcal{M} is as follows. The computations of \mathcal{M} start in some nondeterministically chosen initial state of S^{init} . If during \mathcal{M} 's computation the current state is s, one of the moves $s \stackrel{c}{\longrightarrow} \sigma$ is selected nondeterministically first, before there is an internal probabilistic choice, selecting a successor state s' with probability $\sigma(s')$. Value c specifies the cost for taking the move $s \stackrel{c}{\longrightarrow} \sigma$.

Steps of \mathcal{M} , written in the form $s \stackrel{c}{\hookrightarrow}_{p} s'$, arise from moves when resolving the probabilistic choice by plugging in some state s' with positive probability, i.e., $p = \sigma(s') > 0$. Paths in \mathcal{M} are sequences of consecutive steps. In the following, we assume a finite path π having the form

$$\pi = s_0 \stackrel{c_1}{\hookrightarrow}_{p_1} s_1 \stackrel{c_2}{\hookrightarrow}_{p_2} s_2 \stackrel{c_3}{\hookrightarrow}_{p_3} \dots \stackrel{c_n}{\hookrightarrow}_{p_n} s_n.$$

We refer to the number n of steps as the length of π . If $0 \le k \le n$, we write $\pi[k]$ for the prefix of π consisting of the first k steps (then, $\pi[k]$ ends in state s_k). Given a finite path π , the probability $Pr(\pi)$ is defined as the product of the probabilities in the steps of π and the accumulated costs $cost(\pi)$ are defined as the sum of the costs of π 's steps. Formally,

$$Pr(\pi) = p_1 \cdot p_2 \cdot \ldots \cdot p_n$$
 and $cost(\pi) = c_1 + c_2 + \ldots + c_n$.

State $s \in S$ is called *terminal* if there is no move $s \xrightarrow{c} \sigma$. A path is *maximal*, if it is either infinite or ends in a terminal state. The set of finite paths starting in state s is denoted by FPaths(s). Likewise, we write Paths(s) for the set of all maximal paths starting in s.

Schedulers and Probability Measure. Reasoning about probabilities in MDPs requires the selection of an initial state and resolution of the nondeterministic choices between possible moves. The latter is formalized via *schedulers*, also called policies or adversaries, which take as input a finite path and decide which move to take next. For the purposes of this paper, it suffices to consider deterministic, possibly history-dependent schedulers, i.e., partial functions

$$\mathfrak{S}: FPaths \to \mathbb{N} \times Distr(S),$$

which are undefined for finite maximal paths and for which if $\mathfrak{S}(\pi) = (c, \sigma)$, then $s \xrightarrow{c} \sigma$ for all finite paths π that end in a nonterminal state *s*. A \mathfrak{S} -*path* is any path that arises when the nondeterministic choices in \mathcal{M} are resolved by \mathfrak{S} . Thus, a finite path π as in (*) is a \mathfrak{S} -path iff there are distributions $\sigma_1, \ldots, \sigma_k \in Distr(S)$ such that $\mathfrak{S}(\pi[k-1]) = (c_k, \sigma_k)$ and $p_k = \sigma_k(s_k)$ for all $1 \le k \le n$. Infinite \mathfrak{S} -paths are defined accordingly.

Given a scheduler \mathfrak{S} and some initial state $s \in S^{i\overline{n}i\overline{t}}$, the behavior of \mathcal{M} under \mathfrak{S} is purely probabilistic and can be formalized by a tree-like infinite-state Markov chain $\mathcal{M}_s^{\mathfrak{S}}$.¹ Using standard concepts, a probability measure $\mathbb{P}_s^{\mathfrak{S}}$ for measurable sets of maximal branches in the Markov chain $\mathcal{M}_s^{\mathfrak{S}}$ is defined and can be transferred to maximal \mathfrak{S} -paths in \mathcal{M} starting in *s*. For further details we refer to standard text books such as [25, 30, 36].

Quantitative Properties and Queries. The concept of schedulers permits to talk about the probability of a measurable path property φ for fixed starting state s under a given scheduler \mathfrak{S} . Typical examples for such a property φ are reachability conditions of the following type, where T and V are sets of states:

- ordinary reachability: $\varphi = \Diamond T$ states that eventually some state in T will be visited
- constrained reachability: φ = VUT imposes the same constraint as ◊T with the side-condition that all states visited before reaching T belong to V

For a worst-case analysis of a system modeled by an MDP \mathcal{M} , one ranges over all initial states and all schedulers (i.e., all possible resolutions of the nondeterminism) and considers the maximal or minimal probabilities for φ . If φ represents a desired path property, then $\mathbb{P}_s^{\min}(\varphi) = \inf_{\mathfrak{S}} \mathbb{P}_s^{\mathfrak{S}}(\varphi)$ is the probability for \mathcal{M} satisfying φ that can be guaranteed even for the worst-case scenarios. Similarly, $\mathbb{P}_s^{\max}(\varphi) = \sup_{\mathfrak{S}} \mathbb{P}_s^{\mathfrak{S}}(\varphi)$ is the least upper bound that can be guaranteed for the likelihood of \mathcal{M} to satisfy φ .

One can also reason about bounds for expected costs of paths in \mathcal{M} . We consider here accumulated costs to reach a set $T \subseteq S$ of target states from a state $s \in S$. Formally, if \mathfrak{S} is a scheduler such that $\mathbb{P}_s^{\mathfrak{S}}(\Diamond T) = 1$, then the *expected accumulated costs* for reaching T from s under \mathfrak{S} are defined by:

$$\mathbb{E}_s^{\mathfrak{S}}(\Diamond T) = \sum_{\pi} \operatorname{cost}(\pi) \cdot \Pr(\pi),$$

where π ranges over all finite \mathfrak{S} -paths with $s_n \in T$, $s_0 = s$ and $\{s_0, \ldots, s_{n-1}\} \cap T = \emptyset$. If $\mathbb{P}_s^{\mathfrak{S}}(\Diamond T) < 1$, i.e., with positive probability T will never be visited, then $\mathbb{E}_s^{\mathfrak{S}}(\Diamond T) = \infty$. Furthermore,

$$\mathbb{E}_{s}^{\min}(\Diamond T) = \inf_{\mathfrak{S}} \mathbb{E}_{s}^{\mathfrak{S}}(\Diamond T) \text{ and } \mathbb{E}_{s}^{\max}(\Diamond T) = \sup_{\mathfrak{S}} \mathbb{E}_{s}^{\mathfrak{S}}(\Diamond T)$$

specify the greatest lower bound (least upper bound, respectively) for the expected accumulated costs reaching T from s in \mathcal{M} .

There are several powerful probabilistic model-checking tools that support the algorithmic quantitative analysis of MDPs against temporal specifications, such as formulas of linear temporal logic (LTL) or probabilistic computation-tree logic (PCTL) [5, 7]. In our case study, we will use the prominent probabilistic model checker PRISM [27] that offers a symbolic MDP-engine for PCTL, dealing with a compact internal representation of the MDP using multi-terminal binary decision diagrams. PCTL provides an elegant formalism to specify various temporal properties, reliability and resource conditions. For the purpose of the paper, the precise syntax and semantics of PCTL over MDPs is not relevant. We only give brief explanations for PCTL formula patterns and queries that will be used in our case study.

Let $q \in [0, 1]$ be a rational number that serves as a probability bound and let φ be a path property, e.g., one of the reachability conditions stated above. Then, the formula $\Phi = \exists \mathsf{P}_{>q}(\varphi)$ holds for a state s, denoted $s \models \Phi$, if $\mathbb{P}_s^{\mathbb{S}}(\varphi) > q$ for some scheduler \mathfrak{S} . This is equivalent to $\mathbb{P}_s^{\max}(\varphi) > q$ for reachability as above (and all path conditions expressible in PCTL). Likewise, the Poperator can be used with nonstrict lower or upper probability bounds and universal rather than existential quantification over schedulers. We write $\mathcal{M} \models \Phi$ to indicate that all initial states of \mathcal{M} satisfying Φ . $\mathbb{P}^{\max=?}[\varphi]$, respectively $\mathbb{P}^{\min=?}[\varphi]$ denote the PCTL-queries to compute for all states s the maximal, respectively minimal probability for φ . In our case study, we will also use queries of the form $\mathbb{E}^{\min=?}[\Diamond T]$, which amount computing the values $\mathbb{E}_s^{\min}(\Diamond T)$ for all states s defined above.

3. Compositional Framework

An SPL naturally induces a compositional structure, where features correspond to modules composed, e.g., along the hierarchy of features provided by feature diagrams. Thus, it is rather natural that our modeling framework for dynamic SPLs relies on a compositional approach. We formalize feature implementations by socalled *feature modules* that might interact with each other and can depend on the presence of other features and their current configurations. Dependencies between feature modules are represented in form of guarded transitions in the feature modules, which can impose constraints on the current feature combination and ask for synchronizing actions. The interplay of the feature modules can be also described by a single feature module, which arises from the feature implementations via parallel composition and hence only depends on the dynamic feature changes. Unlike other models for dynamic SPLs, there is no explicit representation of the dynamic feature combination changes inside the feature modules. Instead, we adopt the clear separation between computation and coordination as it is central for coordination languages [20, 34, 38]. In our approach, the dynamic activation and deactivation of features is represented in a separate module, called *feature controller*. This separation yields the usual advantages: feature modules can be replaced and reused for many scenarios that vary in constraints for switching feature combinations and that might even rely on different feature signatures.

We model both, feature modules and feature controllers, as MDP-like automata models with annotations for (possibly featuredependent) interactions between modules and the controller. To reason about resource constraints, cost functions are attached to the transitions of both, the feature modules and the feature controller. Through parallel composition operators, the complete dynamic SPL has a standard MDP semantics, which facilitates the use of standard model-checking techniques for the functional and quantitative analysis. This is in contrast do other but similar but nonprobabilistic and noncompositional approaches, which require specialized feature-dependent analysis algorithms. We show that

¹Markov chains are MDPs that do not have any nondeterministic choices, i.e, where S^{init} is a singleton and $|\mathsf{Moves}(s)| \leq 1$ for all states $s \in S$.

our approach towards dynamic SPLs is more expressive than existing approaches by providing embeddings into our framework. The compositional framework we present here aims also to provide a link between abstract models for feature implementations and the guarded command languages supported by state-of-the art probabilistic model checkers. As stated in the introduction, this approach is orthogonal to the compositional approaches for SPLs that have been proposed in the literature (see, e.g., [3, 26, 32, 35]) presenting an algebra for the nonprobabilistic feature-oriented composition of modules that covers several subtle implementation details.

3.1 Feature Modules

For our definitions, let us fix some feature signature (F, \mathcal{V}) . To keep the mathematical model simple, we put the emphasis on the compositional treatment of features and therefore present first a data-abstract lightweight formalism for the feature modules. In this setting, feature modules can be seen as labeled transition systems, where the transitions have guards that formalize feature-dependent behaviors and are annotated with probabilities and costs to model stochastic phenomena and resource constraints.

We start with the definition of a feature interface that declares which features are "implemented" by the given feature module (called *own features*) and on which *external* features the behavior of the module depends on.

Definition 3.1 (Feature interface). A feature interface is a pair $F = \langle OwnF, ExtF \rangle$ consisting of two subsets OwnF and ExtF of *F* such that OwnF \cap ExtF = \emptyset .

With abuse of notations, we often write F to also denote the set $OwnF \cup ExtF$ of features affected by the feature interface F. We now define feature modules as an MDP-like formalism according to a feature interface, where moves may depend on features of the feature interface and the change of own features can be triggered, e.g., from the environment.

Definition 3.2 (Feature module). A feature module *is a tuple* Mod = (Loc, Loc^{*init*}, F, Act, Trans),*where*

- Loc *is a set of locations*,
- $Loc^{init} \subseteq Loc$ is the set of initial locations,
- $F = \langle OwnF, ExtF \rangle$ is a feature interface,
- Act is a finite set of actions, and
- Trans = TrAct \cup TrSw *is a finite transition relation.*

The operational behavior of Mod specified through Trans is given by feature-guarded transitions that are either labeled by an action (TrAct) or by a switch event describing own features changes (TrSw). Formally:

$$\mathsf{TrAct} \ \subseteq \ \mathsf{Loc} \times \mathbb{B}(\mathsf{F}) \times \mathsf{Act} \times \mathbb{N} \times \mathit{Distr}(\mathsf{Loc})$$

 $\mathsf{Tr}\mathsf{Sw} \subseteq \mathsf{Loc} \times \mathbb{B}(\mathsf{F}) \times \mathbb{B}(\mathsf{Own}\mathsf{F} \cup \mathsf{Own}\mathsf{F}') \times \mathbb{N} \times \mathit{Distr}(\mathsf{Loc})$

Recall that $\mathbb{B}(\cdot)$ *stands for the set of Boolean expressions over the augmented set of features.*

Let us go more into detail concerning the operational behavior of feature modules. Both types of transitions in Mod, action-labeled transitions and switch transitions, have the form $\theta = (\ell, \phi, *, c, \lambda)$, where

- ℓ is a location, called *source location* of θ ,
- $\phi \in \mathbb{B}(\mathsf{F})$ is a Boolean expression, called *feature guard*,
- $c \in \mathbb{N}$ specifies the cost caused by executing θ ,² and

 λ is a distribution over Loc specifying an internal choice that determines the probabilities for the successor locations.

For action-labeled transitions, the third component * is an action $\alpha \in$ Act representing some computation of Mod. Hence, wether an action-labeled is enabled or not depends on the current feature combination (fulfilling the feature guard or not) and on the interaction with other feature modules (see Section 3.2). For switch transitions, * is a Boolean expression $\rho \in \mathbb{B}(\text{OwnF} \cup \text{OwnF}')$, enabling Mod to react or impose constraints on dynamic changes of features owned by Mod. In Section 3.3, we introduce feature controllers to describe the operational behavior of feature changes during runtime. A switch transition is then only enabled if the feature guard is fulfilled and the controller permits a change of own features of Mod as described by ρ . The precise meaning of switch transitions will become more clear from the operational behavior of Mod in the context of such controllers presented in Section 3.4.

Note that we defined feature modules in a generic way, such that feature modules need not to be aware of the feature signature and realizable feature switches, which makes them reusable for different dynamic SPLs.

3.2 Parallel Composition

We formalize the interactions of feature modules by introducing a parallel operator on feature modules. Thus, starting with separate feature modules for all features $f \in F$ one might generate feature modules that "implement" several features, and eventually obtain a feature model that describes the behavior of all "controllable" features of the SPL over the feature signature (F, \mathcal{V}) . Additionally, there might be some features in the set of features F provided by an unknown environment, where no feature modules are given.

We now consider a parallel operator for two composable feature modules in the style of parallel composition of probabilistic automata [39, 40] using *synchronization* over shared actions (handshaking) and interleaving for all other actions. Let

where $F_i = \langle OwnF_i, ExtF_i \rangle$ and $Trans_i = TrAct_i \cup TrSw_i$. Composability of Mod₁ and Mod₂ means that $OwnF_1 \cap OwnF_2 = \emptyset$. Own features of Mod₁ might be external for Mod₂ and vice versa, influencing each others behavior.

Definition 3.3 (Parallel composition). Let Mod_1 , Mod_2 be two composable feature modules as above. The parallel composition of Mod_1 and Mod_2 is defined as the feature module

$$Mod_1 \| Mod_2 = (Loc, Loc^{init}, F, Act, Trans),$$

where the feature interface $F = \langle OwnF, ExtF \rangle$ and the other components are defined as follows:

Loc	=	$Loc_1 \times Loc_2$
Loc^{init}	=	$Loc_1^{init} imes Loc_2^{init}$
OwnF	=	$OwnF_1\cupOwnF_2$
ExtF	=	$(ExtF_1 \cup ExtF_2) \setminus OwnF$
Act	=	$Act_1 \cup Act_2$

The treansition relation $Trans = TrAct \cup TrSw$ is defined by the rules shown in Figure 2.

Obviously, $Mod_1 || Mod_2$ is again a feature module. In contrast to the (nonprobabilistic) superimposition approach for composing modules representing feature implementations [29, 35], the parallel operator || is commutative and associative. More precisely, if Mod_i for $i \in \{1, 2, 3\}$ are pairwise composable feature modules, then:

$$\begin{array}{rcl} \mathsf{Mod}_1\|\mathsf{Mod}_2 &=& \mathsf{Mod}_2\|\mathsf{Mod}_1\\ (\mathsf{Mod}_1\|\mathsf{Mod}_2)\|\mathsf{Mod}_3 &=& \mathsf{Mod}_1\|(\mathsf{Mod}_2\|\mathsf{Mod}_3) \end{array}$$

 $^{^{2}}$ For simplicity, we deal here a single cost value for each guarded transition. Feature modules with multiple cost values will be considered in the case study and can be defined accordingly.

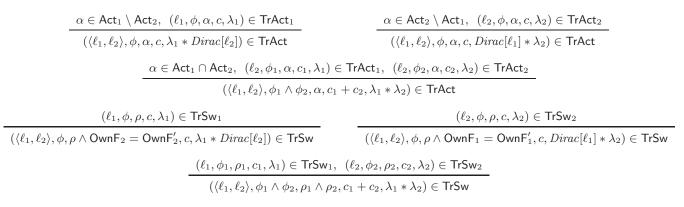


Figure 2. Rules for the parallel composition of feature modules

For the parallel composition of feature modules with multiple cost functions, one has to declare which cost functions are combined. This can be achieved by dealing with types (e.g., energy, money, memory requirements) of cost functions and accumulate costs of the same type.

3.3 Feature Controller

After we defined feature modules and described how their operational behavior is influenced via interacting with other feature modules, we now turn to feature controllers, which specify the rules for the possible changes of feature combinations during runtime of the system. We start with purely nondeterministic controllers switching feature combinations similar to [16] (Definition 3.4). Then, we extend such simple controllers by assigning probabilities to the feature switch events (Definition 3.5).

Definition 3.4. A simple feature controller *over the feature signature* (F, \mathcal{V}) *is a tuple*

$$\mathsf{Con} = (\mathcal{V}, \mathcal{V}^{init}, \mathsf{SwRel}),$$

where $\mathcal{V}^{init} \subseteq \mathcal{V}$ is the set of initial feature combinations and SwRel $\subseteq \mathcal{V} \times \mathbb{N} \times \mathcal{V}$ is a relation, called (feature) switch relation, that formalizes the possible dynamic changes of the feature combinations and their cost. We refer to elements in SwRel as (feature) switch events and require that $(C, d_1, C'), (C, d_2, C') \in$ SwRel implies $d_1 = d_2$.

If there are several switch events $(C, d_1, C_1), (C, d_2, C_2), \ldots$ that are enabled for the feature combination C, then the choice which switch event fires is chosen nondeterministically. This is adequate, e.g., to represent potential upgrades or downgrades of a software product or express environmental influences.

Although our focus is on reasoning about dynamic SPLs, we like to mention that our framework is also applicable for static SPLs, where one valid feature combination is selected initially and is never be changed at runtime. Static SPLs can easily be modeled using the simple feature controller $Con_{static} = (\mathcal{V}, \mathcal{V}, \emptyset)$, where the switch relation is empty.

The concept of simple feature controllers also covers the approach of [14, 18], where dynamic SPLs are represented by feature signatures (F, V) extended with disjoint sets of dynamic features $D \subseteq F$ and environment features $E \subseteq F$. The features in $D \cup E$ can be activated or deactivated at any time, while the modes of all other features remain unchanged. This dynamic behavior of the feature combinations is formalized using the controller (we omit the cost values of switch events):

$$\mathsf{Con}_{D,E} = (\mathcal{V}, \mathcal{V}, \mathsf{SwRel}_{D,E}),$$

where $(C, C') \in \mathsf{SwRel}_{D,E}$ iff $\emptyset \neq C \ominus C' \subseteq D \cup E$ for all $C, C' \in \mathcal{V}$. Here, $C \ominus C'$ denotes the symmetric difference of C and C', i.e., $C \ominus C' = C \setminus C' \cup C' \setminus C$.

As already mentioned when detailing feature modules, switch events can require interactions between the feature controller and the feature modules. Thus, feature modules can trigger or prevent switch events by offering or refusing the required interactions with the feature controller. For example, suppose some software product is only distributed in a basic version. Potential upgrades after purchasing the software product will be triggered by the user, represented in our framework by some feature module.

There might be other switch events that are uncontrollable by the feature modules, e.g., the deactivation of features that are damaged due to environmental influences (electrical power outage, extreme hotness, etc.). Such switch events in the controller do not rely on interactions with the feature modules. Instead, statistical data might be available that permits to model the frequency of such uncontrollable switch events by probabilities. This leads to the more general concept of *probabilistic feature controllers*, where switch events are pairs (C, d, γ) consisting of a feature combination C, a cost value $d \in \mathbb{N}$ and a distribution γ over \mathcal{V} . Thus, probabilistic feature controllers can be seen MDPs with switch events as moves.

Definition 3.5 (Controller). A probabilistic feature controller over the signature (F, V), briefly called controller, is a tuple Con = $(V, V^{init}, SwRel)$ as in Definition 3.4, but

SwRel
$$\subseteq \mathcal{V} \times \mathbb{N} \times Distr(\mathcal{V}).$$

Again, we require that the switch relation is finite and that (C, d_1, γ) , $C, d_2, \gamma) \in SwRel$ implies $d_1 = d_2$.

Clearly, each simple feature controller Con can be seen as a (probabilistic feature) controller. For this, we just have to identify each switch event (C, d, C') with (C, d, Dirac[C']). The following example shows a controller of our productivity system detailed already in Example 2.1.

Example 3.6. Let us consider the feature signature (F, \mathcal{V}) , where $F = \{s, o, e, r, m, f, h, b, l\}$ given by the feature diagram in Example 2.1 and the controller Con_{ps} depicted in Figure 4 with the initial feature combinations soe, sor, sorm. States are valid feature combinations in \mathcal{V} and arrows describe feature combination switches. These switches are amended with a probability, which is supposed to be estimated from statistical user data and costs for taking the switch (upgrade/downgrade). For instance, the step sor $\stackrel{e,269}{\rightarrow}_{0.15}$ sorfb indicates that with probability 15%, a user is buying a business office feature (b) for 269 \in , given she has a professional operating system (r). Although Con_{ps} is purely probabilistic (i.e., Con_{ps} can be seen as a Markov chain) in the sense

$$\begin{array}{c} (\ell, \phi, \alpha, c, \lambda) \in \operatorname{TrAct}, \ C \models \phi \\ \hline (\langle \ell, C \rangle, c, \lambda * Dirac[C]) \in \operatorname{Moves} \end{array} \\ \hline \begin{array}{c} C \xrightarrow{d} \gamma, \ C \models \phi, \ \forall C' \in supp(\gamma).C \cap \operatorname{OwnF} = C' \cap \operatorname{OwnF} \\ \hline (\langle \ell, C \rangle, d, Dirac[\ell] * \gamma) \in \operatorname{Moves} \end{array} \\ \hline \begin{array}{c} (\langle \ell, C \rangle, c, \lambda) \in \operatorname{TrSw}, \ C \models \phi, \ C \xrightarrow{d} \gamma, \ \exists C' \in supp(\gamma).(C \cap \operatorname{OwnF} \neq C' \cap \operatorname{OwnF}), \ \forall C' \in supp(\gamma).(C, C') \in R_{\rho} \\ \hline (\langle \ell, C \rangle, c + d, \lambda * \gamma) \in \operatorname{Moves} \end{array} \end{array}$$

Figure 3. Rules for the moves in the MDP Mod \bowtie Con

that in all states precisely one move is enabled, it also formalizes the rules for upgrade or downgrade features. For better readability, self-loops with the remaining probability value are not depicted in this figure. Note that the media center feature (m) can be activated

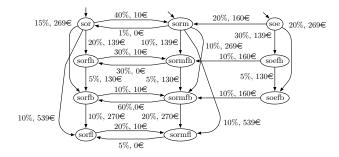


Figure 4. A probabilistic controller

and deactivated at any time if the professional operating system feature (r) is activated. Upgrades from the home edition (e) of the operating system are only possible to the professional edition including the media center feature (m). However, downgrading from the professional operating system (r) to the home edition (e) is prohibited. The home edition (h) of the office suite can only be upgraded to the professional one (l) if the operating system is professional (r).

3.4 MDP-semantics of Feature Modules

The semantics of a feature module Mod under some controller Con is given in terms of an MDP. If Mod stands for the parallel composition of all modules that implement one of the "internal" features of a given SPL and the controller Con specifies the dynamic adaptions of the feature combinations, then this MDP formalizes the operational behavior of the composite system. In what follows, we fix a feature module and a controller

as in Definition 3.2 and Definition 3.5 where $F \subseteq F$. Intuitively, taking an action-labeled transition $(\ell, \phi, \alpha, c, \lambda)$ of Mod is a possible behavior of Mod in location ℓ , provided that the current state C of the controller Con (which is simply the current feature combination) meets the guard ϕ . Switch events of the controller can be performed independently from Mod if they do not affect the own features of Mod, whereas if they affect at least one feature in OwnF, the changes of the mode have to be executed synchronously.

Definition 3.7 (Semantics of feature modules). *Let* Mod *and* Con *be as before. The behavior of* Mod *under the controller* Con *is formalized by the MDP*

$$\mathsf{Mod} \Join \mathsf{Con} = (S, S^{init}, \mathsf{Moves}),$$

where $S = \text{Loc} \times \mathcal{V}$, $S^{init} = \text{Loc}^{init} \times \mathcal{V}^{init}$ and where the move relation Moves is defined by the rules in Figure 3. In the last rule,

 $\rho \in \mathbb{B}(\mathsf{OwnF} \cup \mathsf{OwnF}')$ is viewed as a Boolean expression over $F \cup F'$. Thus, ρ specifies a binary relation R_{ρ} over $2^F \times 2^F$.

Observe that due to the MDP semantics of feature modules under a controller, standard probabilistic model-checking techniques for the quantitative analysis can be directly applied. This includes properties about current feature combinations, since they are encoded into the states of the arising MDP.

3.5 Remarks on our Framework

Feature Modules with Variables. So far, we presented a lightweight data-abstract formalism for feature modules with abstract action and location names. This simplified the presentation of the mathematical model. From the theoretical point of view, feature modules in the sense of Definition 3.2 are powerful enough to encode systems where the modules operate on variables with finite domains. Even communication over shared variables can be mimicked by dealing with handshaking and local copies of shared variables. However, in case studies the explicit use of assignments for variables and guards for the transitions that impose constraints for local and shared variables is desirable; not only to avoid unreadable encodings, but also for performance reasons of the algorithmic analysis. Although message passing via channels would be more in the spirit of coordination paradigms, the concept of shared variables can help to generate more compact representations of the MDP for the composite system, which makes it useful for the application of model-checking tools. The formal definition of an extension of feature modules by variables is rather technical, but fairly standard. We present their syntax and MDP-semantics under a given controller in the Appendix. These extended feature modules directly yield a translation in PRISM's input language that we used in our case study described in the next section.

Other Variants. Besides amending feature modules by variables, the basic formalisms of our framework can be refined in various directions. We briefly mention here a few of them.

With the presented formalism the switch events appear as nondeterministic choices and require interactions between the controller and all modules that provide implementations for the affected features. Employing the standard semantics of MDPs, where one of the enabled moves is selected nondeterministically, this rules out the possibility to express that certain switch events might be unpreventable. Unpreventable switch events can be included into our framework, refining the concept of feature controllers by explicitly specifying which switch events must be taken whenever they are enabled in the controller. This could modeled by adding an extra transition relation for *urgent* switch events or prioritizing switches.

Instead of urgency or priorities, one might also keep the presented syntax of feature modules and controllers, but refine the MDP-semantics by adding *fairness conditions* that rule out computations where enabled switch events are postponed ad infinitum.

Another option for refining the nondeterministic choices in the controller is the distinction between switch events that are indeed controllable by the controller and those that are triggered by the environment. This naturally leads to a game-based view of the MDP for the composite system (see also Section 5).

Controllers as Feature Modules. To emphasize the featureoriented aspects of our framework, we used a different syntax for controllers and feature modules. Nevertheless, controllers can be viewed as special feature modules when we discard the concept of switch events and switch transitions and rephrase them as actionlabeled transitions. To transform controllers syntactically to feature modules, we have to add the trivial guard and introduce names for all switch events. When turning the switch transitions of the feature modules into action-labeled transitions, matching names must be introduced to align the parallel operators || and \bowtie . Note that in the constructed feature modules, all features are external and the locations coincide with feature combinations. However, an extended version of controllers can also be considered, where in addition to feature combinations, arbitrary other internal locations of the controller can be specified.

4. Quantitative Feature Analysis

Within the compositional framework presented in the last section, let us assume that we are given feature modules $Mod_1, \ldots Mod_n$ which stand for abstract models of certain features $f \in F$ and a feature controller Con specifying the rules for feature combination changes. The feature set F might still contain other features where no implementations are given, which are external features controlled by the environment. Alternatively, one of the feature modules can formalize the interference of the feature implementations with a partially known environment, e.g., in form of stochastic assumptions on the workload or the frequency of user interactions. Applying the compositional construction by putting feature modules in parallel and joining them with the feature controller, we obtain an MDP of the form

$$\mathcal{M} = (\mathsf{Mod}_1 \| \dots \| \mathsf{Mod}_n) \bowtie \mathsf{Con}.$$

This MDP \mathcal{M} formalizes the operational behavior of a dynamic SPL and can now be used for quantitative analysis. Hence, the task of a quantitative analysis of dynamic SPLs is reduced to standard algorithmic problems for MDP and permits the use of generic probabilistic model-checking techniques. This is in contrast to other family-based model-checking approaches for SPLs, where feature-adapted algorithms were constructed [10, 11].

4.1 Quantitative Analysis and Strategy Synthesis Problem

A quantitative worst-case analysis in the MDP \mathcal{M} that establishes least upper or greatest lower bounds for the probabilities of certain properties or for the expected accumulated costs by means of the queries $\mathsf{P}^{\max=?}[\varphi]$, $\mathsf{P}^{\min=?}[\varphi]$ or $\mathsf{E}^{\min=?}[\Diamond T]$ (see Section 2.2) can be carried out with standard probabilistic model-checking tools. These values provide guarantees on the probabilities under all potential resolutions of the nondeterministic choices in \mathcal{M} , possibly imposing some fairness constraints to ensure that continuously enabled dynamic adaptions of the feature combinations (switch events) cannot be superseded forever by action-labeled transitions of the feature modules.

Although the quantitative worst-case analysis can give important insights in the correctness and quality of an SPL, in our framework with separate specifications of the potential dynamic adaptions of feature combinations (the controller) and the implementations of the features (the feature modules), it appears naturally to go one step further by asking for *optimal strategies* for triggering switch events. Optimality can be understood with respect to queries like minimizing the probability for undesired behaviors or minimizing the expected energy consumption while meeting given deadlines, or maximizing the utility value when an initial energy budget is given.

Several variants of this problem can be considered. The basic variant that we address in our case study relies on the assumption

that the nondeterminism in the MDP \mathcal{M} for the composite system stands for decisions to be made by the controller, i.e., only the switch events appear nondeterministically, whereas the feature modules behave purely probabilistically (or deterministically) when putting them in parallel with the controller. More formally, we suppose that in each state s of \mathcal{M} , either there is a single enabled move representing some action-labeled transition of one or more feature modules or all enabled moves stand for switch events. In this case, an optimal strategy for the controller is just a scheduler for \mathcal{M} that optimizes the quantitative measure of interest. Thus, the natural task that we address is the strategy synthesis problem, where \mathcal{M} and some PCTL-query Φ as in Section 2 are given and the task is to construct a scheduler \mathfrak{S} for \mathcal{M} that optimizes the solution of the query Φ . Indeed, the standard probabilistic model-checking algorithms for PCTL are applicable to solve the strategy synthesis problem.

4.2 Case Study

In this section, we describe a case study to show the applicability of our framework to a real-case scenario. Our case study is based on EBOND, which is an energy-aware network device allowing for energy savings on the server-side [23]. The EBOND device supports bonding of (heterogenous) network interface cards (NICs) with different performance and energy characteristics into a single device. Individual NICs can be switched on at any time whenever more bandwidth is needed and switched off otherwise. In [23], simulation-based techniques were used to show that within EBOND, energy savings up to 75% can be achieved when demands for bandwidth varies, e.g., between day and night time.

Original EBOND. The simulation in [23] was carried out for a fixed EBOND device with exactly two NICs. The first NIC requires much energy but supports up to 10 GBit bandwidth, whereas the second NIC is a slow 1 GBit NIC with low energy consumption. The NICs were only allowed to be used exclusively, i.e., the bonding of the two devices was not considered. Furthermore, three energy saving algorithms have been detailed:

- an aggressive algorithm, in which the 10GBit NIC is switched off whenever possible (i.e., the last observed bandwidth request is at most 1GBit),
- (2) a *high saving* algorithm, which assumes a higher requested bandwidth, thus switching later to the slow NIC and earlier to the fast NIC, and
- (3) a *balanced* algorithm, which behaves as the high saving algorithm, but introduces an additional cool-down phase delaying card switches even further.

The setting from [23] can be interpreted in terms of features, where we assume the energy saving algorithms to be enclosed in a coordination feature. The arising feature signature of this static SPL could be specified as a feature diagram shown in Figure 5. Note that the energy saving algorithm is chosen initially when the EBOND device is deployed.

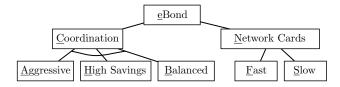


Figure 5. Feature diagram for an eBond product line

The EBOND model operates in two phases, where a 5 minutes operating phase alternates with a reconfiguration phase, in which the active NIC is chosen by the energy saving algorithm. The analysis carried out in [23] issued the measurement of the energy consumption for the different NICs in their sleeping mode and under load, as well as counting the number of service-level agreement (SLA) violations. An SLA violation was assumed to happen whenever the demanded bandwidth could not be delivered by the server, i.e., when the 1Gbit NIC has been activated by the energy saving algorithm but the requested bandwidth exceeds 1Gbit. The different energy saving algorithms have been simulated using bandwidth requirements from two real-case scenarios. In particular, the total energy consumption and number of SLA violations over 43 days have been detailed.

Dynamic EBOND+. We extend the static SPL setting of EBOND towards a dynamic SPL, gaining more flexibility in bonding NICs. Our extended version, called EBOND+, allows for more than one NIC being active at the same time and involves dynamics by supporting to change the NIC combinations at runtime. We furthermore distinguish between a standard and a professional bundle which are for sale. In the standard bundle a costumer can plug up to two NICs, whereas the professional bundle supports up to three NICs. When buying an EBOND+ device, the costumer decides for either the standard or the professional bundle. We assume that this decision if fixed and that there is no upgrade option later on. Also the energy saving algorithm is fixed on purchase. For the NICs we support the same two types of cards as in the original EBOND. The customer selects on the number and type of NICs the EBOND+ device will be shipped with. The NICs can be bought or dropped also after the purchase. Interpreting each of the described functionality as features, the feature signature of EBOND+ can be specified by a feature diagram (see Figure 6). Note the additional constraint on the upper right of Figure 6, indicating that in the standard bundle only two NICs can be plugged into the system, i.e., if the standard bundle s is selected, it is not possible to purchase all three NICs.

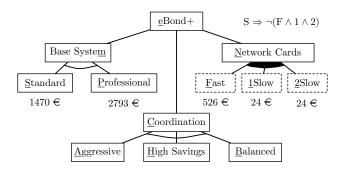


Figure 6. Feature diagram of the EBOND+ product line

We formalized the dynamic feature combination switches, i.e., plugging or unplugging NICs of the system, via a feature controller according to the framework developed in the previous section (see Section 3.3). The controller implements the constraints on plugging and unplugging NICs. We made the following assumptions on the dynamics of the feature switches: a NIC can only be bought (dropped) and plugged into (unplugged from) the device when there is a need, meaning that whenever the required bandwidth becomes either too high or too low w.r.t. the current configuration of the EBOND+ device. Furthermore, we assume that any change of the NICs requires a minimal amount of time. In contrast to the EBOND model, the EBOND+ model operates in three phases rather than two, as we introduce an additional feature controller step allowing dynamic feature switches. The initial phase is controlled by the costumer, who decides on the initial configuration of the EBOND+ device.

For the NICs, the energy saving algorithms and the system environment in terms of the requested bandwidth are formalized as feature modules in the spirit of our compositional framework. The standard or professional system features are only influencing the number of NIC features activated and are hence specified within the feature controller. For the operational behavior of the NICs we introduced a probabilistic choice with low probability modeling the possibility of failing network cards. In this case, the respective NIC feature is active but does not provide any functionality. The coordination features are implemented as for EBOND [23], where waking up and putting NICs into sleep follows a purely deterministic strategy (without any probabilistic or nondeterministic behavior). The environment feature, which models the requested bandwidth, is present in all valid feature combinations and behaves probabilistically. The exact distribution is derived from statistical user data.

Reasoning over EBOND+. With the above model of the EBOND+ device, we obtain a standard MDP

$$\mathcal{M}_{+} = (\underbrace{\mathsf{Fast} \| 1\mathsf{Slow} \| 2\mathsf{Slow}}_{\mathsf{network cards}} \| \underbrace{\mathsf{A} \| \mathsf{H} \| \mathsf{B}}_{\mathsf{coordination}} \| \underbrace{\mathsf{Env}}_{\mathsf{environment}}) \bowtie \mathsf{Con}$$

having exactly one starting state, which yields the basis for any kind of quantitative analysis. We equip \mathcal{M}_+ with three different cost functions. Beyond the cost measures for the energy consumption of the active NICs and the number of SLA violations as considered in [23], we introduce here a third cost measure for money. Costs in terms of money include purchasing costs of the initial system, money spent for buying new NICs, paying the card switches as well as the cost of SLA violations. As SLA violations are rather expensive, it is clear that a customer tries to avoid SLA violations by purchasing a device whose reliability guarantees the desired throughput functionality. On the other hand, a customer also tries to save initial costs when buying the device. The strategy synthesis problem for \mathcal{M}_+ thus aims to find an optimal strategy (w.r.t. the introduced costs) for the customer resolving nondeterminism in the feature controller Con (plugging/unplugging NICs) to fulfill her needs assuming that the workload behaves as modeled by the environment feature Env.

In the analysis part of our EBOND+ case study, we consider four different strategy synthesis problems for \mathcal{M}_+ w.r.t. queries

$$\Phi_p = \mathsf{P}^{\max=?}[(\neg Sla) \mathcal{U} T] \qquad \Phi_e = \mathsf{E}_{\text{energy}}^{\min=?}[\langle \nabla T] \\ \Phi_m = \mathsf{E}_{\text{money}}^{\min=?}[\langle \nabla T] \qquad \Phi_s = \mathsf{E}_{\text{slave}}^{\min=?}[\langle \nabla T]$$

Here, the type of the expected minimal costs is annotated to the query (i.e., energy, money and slavio). Furthermore, *Sla* stands for the set of states in \mathcal{M}_+ where an SLA violation occurred and T for the set of states in \mathcal{M}_+ where some fixed time horizon is reached. Hence, the strategy synthesis problem for \mathcal{M}_+ corresponds to the optimization problem of maximizing the probability of not raising an SLA violation (i.e., reliability of the device), minimizing the expected energy consumption, money spent or percentage of SLA violations, respectively, all within the fixed time horizont.

4.3 Quantitative analysis of EBOND+ in PRISM

Using the compositional framework presented in Section 3, we modeled a parameterized version of EBOND+ within PRISM as MDP \mathcal{M}_+ .³ All features were translated into individual PRISM modules, which results in \mathcal{M}_+ when parallel composed by PRISM. The types of NICs and their energy consumption profile are according to [23], i.e., the fast 10 GBit NIC corresponds to an Intel Ethernet Server Adapter X520-T featuring an E76983 CPU, whereas the remaining (at most two) NICs are supposed to be 1 GBit Intel

³ The full PRISM model and the selected queries are available online at http://wwwtcs.inf.tu-dresden.de/ALGI/features/ebond.zip.

EXPI9301CTBLK NICs with an E25869 CPU. The purchase costs for the system and the network cards (in \in) are taken from a leading vendor's online store and an SLA violation is assumed to cost 200 \in each. Whereas the coordination features were implemented according to the energy saving algorithms of EBOND, the environment feature modeling the bandwidth requirements differs. Instead of employing the statistical user data from one of the two setting addressed in [23], we assume a maximal bandwidth bound *b* [GBit/s]. Dependent on the current bandwidth requirements the bandwidth requirement rises and falls – the lower (higher) the current bandwidth is below (above) b/2, the higher is the probability that the environment requires more (less) bandwidth in the next phase.

Model Parameters. For the case study we fixed certain model parameters. First, we chose a time horizon of T=12 hours and a delay of 20 minutes for reconfiguring the system. Other timing constraints are taken from the EBOND case study, involving a reconfiguration timer of 5 minutes and a cool-down timer of 30 minutes for the balanced coordination. For the high savings and balanced coordination feature, we assumed a predictor 10% hysteresis (also taken from EBOND). The probability that a NIC fails is set to 0.1%. Bandwidth values are evaluated with an accuracy of 100 MBit/s.

4.4 Empirical Evaluation.

In our experiments, we parameterized over the maximal bandwidth bound from values between 200 MBit/s and 7200 MBit/s, solving the strategy synthesis problem for \mathcal{M}_+ w.r.t. each query Φ_p , Φ_e , Φ_s and Φ_m as detailed above. The figures illustrate the influence the initial EBOND+ configuration when purchasing the system. The encoding is of the initial configurations is of the form "XY_B_A", where X stands for the number of 10 GBit NICs, Y stands for the number of 1 Gbit NICs, $B \in \{S,P\}$ stands for either the standard or the professional bundle, and $A \in \{A, H, B\}$ stands for either the aggressive, high saving, or balanced energy saving algorithm.

Our results for all queries show that the chosen energy saving algorithm has a very similar influence on the results as determined in [23]. Although, our results indicate that there is no significant difference between the high savings and aggressive energy saving algorithm. The reason is that the aggressive energy saving algorithm relies mainly on switching cards as in EBOND, whereas in EBOND+ also bonding of two and more cards is supported.

Utility Analysis. We first look at Φ_p , i.e., the maximum probability of avoiding SLA violation within the given fixed time period, corresponding to a measure of reliability for an EBOND+ device. In

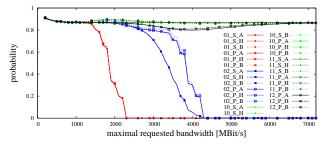


Figure 7. Evaluation of Φ_p for the different EBOND+ variants

Figure 7 it can be seen that when the maximal required bandwidth is low, the probability of avoiding an SLA violation within the considered time bound is nearly 90%, independent from the initial feature configuration. For initial feature combinations that have only one 1 GBit NIC activated, an SLA violation can hardly be avoided for maximal requested bandwidths greater than b=2 GBit/s. This is due to the fact that the expected average bandwidth is b/2=1 GBit/s, which agrees with the maximal available bandwidth of the NIC. Within the 20 minutes required to change the initial feature combination and upgrade to more NICs, an SLA violation becomes very likely. The same phenomenon appears with only two 1 GBit NICs activated, but there the probability value drops below 50% at a maximal bandwidth of 4 GBit/s. Note that in this setting with the two 1 GBit NICs activated and being under load, only with the professional bundle the additional 10 GBit NIC can be bought and plugged, such that the impact of the slower NICs is superseded. With the fast NIC initially activated, the probability can be maximized always at around 88%, since the required bandwidth can always be complied up to the case the 10 GBit NIC fails. Note that whenever the balanced coordination feature is activated, the maximized probability avoiding an SLA violation is higher than within the other coordination features.

Energy Analysis. When turning to the minimization of the expected energy consumption, i.e., solving query Φ_e for \mathcal{M}_+ , things are different as shown in Figure 8. Since the other cost measures are

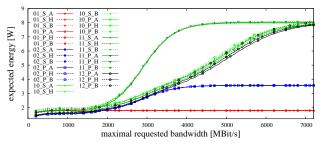


Figure 8. Evaluation of Φ_e for the different EBOND+ variants

independent from the energy costs, the smallest configuration with only one slow card initially activated performs best with only 1.78 W energy consumption⁴. However, the standard bundles where the fast card is activated at the beginning have significant higher energy consumption for increasing maximal required bandwidth. This is due to the fact that the feature controller cannot unplug the fast NIC under load. For the same reason when activating a slow card in situations with maximal requested bandwidth above 2 GBit/s the fast card is very likely to be under load. Within a professional bundle, the feature controller is more flexible, allowing to plug the fast NIC on demand, such that the corresponding feature combinations have similar expected energy consumptions.

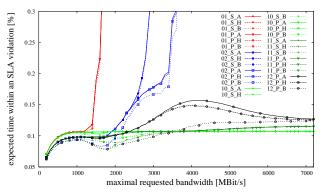


Figure 9. Evaluation of Φ_s for the different EBOND+ variants

⁴ according to [23] the NIC requires 1.92 W on full load

SLA violation analysis. When minimizing the expected number of SLA violations, i.e., solving query Φ_s for \mathcal{M}_+ , similar phenomena as within our utility analysis can be observed. In Figure 9 it can be seen that when choosing initial configurations with slow NICs, the expected percentage of time within an SLA violation rises significantly when the maximal required bandwidth exceeds the supported bandwidth of the activated NICs. When choosing an appropriate initial feature combination, the minimal expected time run with SLA violations is between 0.06% and 0.11%, which is in the range of the values from the EBOND case study [23]. Note that as in EBOND case study, the balanced energy saving algorithm minimizes SLA violations always best, followed by the high savings and aggressive energy saving algorithms.

Monetary Analysis. A novel aspect not considered in the case study by [23] is the expected run-time costs in terms of money. Figure 10 shows the results of evaluating query Φ_m for \mathcal{M}_+ minimizing the expected monetary costs for all initial feature combinations. As one expects, choosing a system with a fast 10 GBit NIC

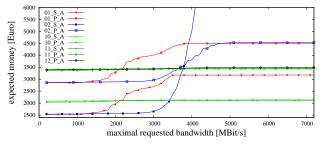


Figure 10. Evaluation of Φ_m for the different EBOND+ variants

does not yield to additional costs after the purchase, since SLA violations are unlikely (see utility analysis with evaluating Φ_p). However, when purchasing only slow cards, increasing the maximal required bandwidth leads to additional costs for SLA violation which may even supersede system configurations with higher initial costs. Thus, the customer may purchase a better performing but more expensive system if the maximal required bandwidth is high. However, if the maximal required bandwidth is below 2 GBit/s, it is always advisable to purchase the standard bundle with only one 1 GBit NIC, eventually plugging an additional 1 GBit NIC.

Statistical Evaluation. We analyzed the above queries on an Intel Xeon X5650 @ 2.67 GHz using PRISM 4.1 and employing the sparse engine with a precision of 10^{-5} . It is well-known that an explicit engine is usually faster than a symbolic one when many different probability values appear in the model. Due to the dynamic changes of bandwidth probabilities in the environment feature, this is also the case for our model. Hence, symbolic approaches are only used for the construction of the model and reachability analysis, which however have great impact on the instance of the strategy synthesis problem we considered in our case study. Due to the family-based symbolic representation, the complete model is small compared to the accumulated model size when constructing models for all initial feature combinations one-by-one. The model size also influences the time spent for the evaluation of the queries, as well as its maximal memory consumption. The logarithmically scaled Figure 11 shows a comparison of these characteristics, where solid curves stand for our family-based approach and the dashed ones for the one-by-one approach. In Table 1, these characteristics are exemplified with a fixed maximal bandwidth of 2.4 GBit/s. The entire computation for bandwidth constraints of 0.2 till 7.2 GBit/s in steps of 0.1 GBit/s took 123 hours of CPU time and consumed at most 6244 MBytes of memory using our approach, whereas the one-byone approach took more than 782 hours with a maximal memory

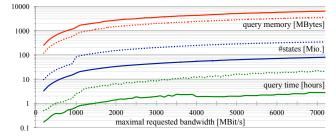


Figure 11. Statistical evaluation of the experiments

consumption of 3482 MBytes. All these statistics illustrate that the family-based approach for our framework outperforms the one-byone approach and is around six times faster. Note that in our case study, we only considered 27 different feature combinations. Due to the exponential blow-up in the number of feature combinations, an even greater speed-up can be expected for bigger SPLs.

	family-based (\mathcal{M}_+)	one-by-one
#states	37 Mio.	427 Mio.
query time	1.3 hours	6.9 hours
query memory	2970 MBytes	1680 MBytes

Table 1. Evaluation statistics (maximal bandwidth = 2.4 GBit/s)

5. Conclusions

We presented a compositional modeling framework for dynamic SPLs that relies on dynamic adaptions of the feature combinations expressed by means of an MDP-like model. The feature implementations and the behavior of possibly unknown or only partially known implementations of external features are represented by separate automata with feature guards for the action-labeled transitions and special switch transitions for the dynamic activation or deactivation of own features. With the MDP-semantics of a dynamic SPLs, many feature-oriented problems are reducible to well-known algorithmic problems for MDPs and solvable with standard techniques. We illustrated this by means of an energy-aware network protocol. In this case study, we used probabilistic model checking for establishing several quantitative properties and addressed the strategy synthesis problem to generate an energy-efficient strategy for triggering feature combination changes.

There are many other interesting variants of the task to synthesize optimal strategies that are also solvable by known algorithms. One might distinguish between switch events that are indeed controllable and those that cannot be enforced or prevented, but are triggered by the environment. In this case, the MDP \mathcal{M} can be seen as stochastic game-structure, where the controller and the environment are opponents and the task to generate an optimal strategy for the controller reduces to well-known game-based problems [8, 13, 17, 19]. Similarly, one might take into account that also the feature modules can behave nondeterministically. Depending on the meaning of the nondeterminism in the feature modules (e.g., implementation freedom or interactions with the environment), the nondeterministic choices in the feature modules can be classified into controllable and uncontrollable ones. Assuming that the controller and all feature modules build one coalition that aims to achieve some optimal value for a quantitative objective, no matter how the environment behaves, then again well-known algorithms for stochastic two-player games are applicable. This, and investigations on the scalability of our approach towards real-case dynamic SPLs with more features are left for further work.

Acknowledgements. We thank Marcus Daum and Steffen Märcker for their support concerning the case study.

References

- S. Apel and D. Hutchins. A calculus for uniform feature composition. ACM Transactions on Programming Languages and Systems, 32(5), 2010.
- [2] S. Apel, F. Janda, S. Trujillo, and C. Kästner. Model superimposition in software product lines. In *ICMT'09*, volume 5563 of *LNCS*, pages 4–19, 2009.
- [3] S. Apel, F. Janda, S. Trujillo, and C. Kästner. Model superimposition in software product lines. In *ICMT'09*, pages 4–19, Berlin, Heidelberg, 2009. Springer-Verlag.
- [4] C. Baier and J.-P. Katoen. *Principles of model checking*. The MIT Press, 2008.
- [5] C. Baier and M. Kwiatkoswka. Model checking for a probabilistic branching time logic with fairness. *Distributed Computing*, 11(3):125–155, 1998.
- [6] D. Benavides, S. Segura, and A. Ruiz-Cortés. Automated analysis of feature models 20 years later: A literature review. *Information Systems*, 35(6):615 – 636, 2010.
- [7] A. Bianco and L. de Alfaro. Model checking of probabilistic and nondeterministic systems. In *FSTTCS'95*, volume 1026 of *LNCS*, pages 499–513, 1995.
- [8] K. Chatterjee, M. Jurdzinski, and T. Henzinger. Quantitative simple stochastic parity games. In SODA'04, pages 121–130. SIAM, 2004.
- [9] E. M. Clarke, E. A. Emerson, and A. P. Sistla. Automatic verification of finite-state concurrent systems using temporal logic specifications. *ACM Trans. Program. Lang. Syst.*, 8:244–263, 1986.
- [10] A. Classen, P. Heymans, P.-Y. Schobbens, and A. Legay. Symbolic model checking of software product lines. In *ICSE'2011*, pages 321– 330. ACM, 2011.
- [11] A. Classen, P. Heymans, P.-Y. Schobbens, A. Legay, and J.-F. Raskin. Model checking lots of systems: Efficient verification of temporal properties in software product lines. In *ICSE*'2010, pages 335–344. ACM, 2010.
- [12] P. Clements and L. Northrop. Software Product Lines : Practices and Patterns. Addison-Wesley Professional, 2001.
- [13] A. Condon. The complexity of stochastic games. Information and Computation, 96(2):203–224, 1992.
- [14] M. Cordy, A. Classen, P. Heymans, A. Legay, and P.-Y. Schobbens. Model Checking Adaptive Software with Featured Transition Systems, volume 7740, pages 1–29. Springer Berlin Heidelberg, 2013.
- [15] K. Czarnecki, S. She, and A. Wasowski. Sample spaces and feature models: There and back again. In SPLC'08, pages 22–31, 2008.
- [16] F. Damiani and I. Schaefer. Dynamic delta-oriented programming. In Proceedings of the 15th International Software Product Line Conference, Volume 2, SPLC '11, pages 34:1–34:8, New York, NY, USA, 2011. ACM.
- [17] L. de Alfaro and R. Majumdar. Quantitative solution of omega-regular games. In STOC'01, pages 675–683. ACM, 2001.
- [18] T. Dinkelaker, R. Mitschke, K. Fetzer, and M. Mezini. A dynamic software product line approach using aspect models at runtime. In *Proceedings of the 1st Workshop on Composition and Variability*, März 2010.
- [19] J. Filar and K. Vrieze. Competitive Markov Decision Processes. Springer, 1997.
- [20] D. Gelernter and N. Carriero. Coordination languages and their significance. *Communications of the ACM*, 35(2):96–107, 1992.
- [21] C. Ghezzi and A. M. Sharifloo. Model-based verification of quantitative non-functional properties for software product lines. *Information & Software Technology*, 55(3):508–524, 2013.
- [22] H. Gomaa and M. Hussein. Dynamic software reconfiguration in software product families. In PFE, pages 435–444, 2003.

- [23] M. Hähnel, B. Döbel, M. Völp, and H. Härtig. ebond: Energy saving in heterogeneous r.a.i.n. In *Proceedings of the Fourth International Conference on Future Energy Systems*, e-Energy '13, pages 193–202, New York, NY, USA, 2013. ACM.
- [24] S. Hallsteinsen, M. Hinchey, S. Park, and K. Schmid. Dynamic software product lines. *Computer*, 41(4):93–95, Apr. 2008.
- [25] B. Haverkort. Performance of Computer Communication Systems: A Model-Based Approach. Wiley, 1998.
- [26] J. D. Hay and J. M. Atlee. Composing features and resolving interactions. In *SIGSOFT'00*, pages 110–119, New York, NY, USA, 2000. ACM.
- [27] A. Hinton, M. Kwiatkowska, G. Norman, and D. Parker. PRISM: A tool for automatic verification of probabilistic systems. In H. Hermanns and J. Palsberg, editors, *TACAS'06*, volume 3920 of *LNCS*, pages 441–444. Springer, 2006.
- [28] K. C. Kang, S. G. Cohen, J. A. Hess, W. E. Novak, and A. S. Peterson. Feature-oriented domain analysis (foda) feasibility study. Technical report, Carnegie-Mellon University Software Engineering Institute, November 1990.
- [29] S. Katz. A superimposition control construct for distributed systems. ACM Trans. Program. Lang. Syst., 15(2):337–356, Apr. 1993.
- [30] V. Kulkarni. Modeling and Analysis of Stochastic Systems. Chapman & Hall, 1995.
- [31] K. L. McMillan. Symbolic Model Checking. Kluwer Academic Publishers, 1993.
- [32] J.-V. Millo, S. Ramesh, S. N. Krishna, and G. K. Narwane. Compositional verification of software product lines. In *IFM'13*, volume 7940 of *LNCS*, pages 109–123. Springer, 2013.
- [33] M. Noorian, E. Bagheri, and W. Du. Non-functional properties in software product lines: A taxonomy for classification. In SEKE'12, pages 663–667. Knowledge Systems Institute Graduate School, 2012.
- [34] G. A. Papadopoulos and F. Arbab. Coordination models and languages. Advances in Computers, 46:329–400, 1998.
- [35] M. Plath and M. Ryan. Feature integration using a feature construct. Science of Computer Programming, 41(1):53 – 84, 2001.
- [36] M. Puterman. Markov Decision Processes: Discrete Stochastic Dynamic Programming. John Wiley & Sons, Inc., New York, NY, 1994.
- [37] M. Rosenmüller, N. Siegmund, S. Apel, and G. Saake. Flexible feature binding in software product lines. *Automated Software Engg.*, 18(2):163–197, June 2011.
- [38] J.-G. Schneider, M. Lumpe, and O. Nierstrasz. Agent coordination via scripting languages. In *Coordination of Internet Agents: Models, Technologies, and Applications*, pages 153–175, 2001.
- [39] R. Segala. Modeling and Verification of Randomized Distributed Real-Time Systems. PhD thesis, Massachusetts Institute of Technology, 1995.
- [40] R. Segala and N. A. Lynch. Probabilistic simulations for probabilistic processes. *Nordic Journal of Computing*, 2(2):250–273, 1995.
- [41] N. Siegmund, M. Rosenmüller, C. Kästner, P. G. Giarrusso, S. Apel, and S. S. Kolesnikov. Scalable prediction of non-functional properties in software product lines: Footprint and memory consumption. *Information & Software Technology*, 55(3):491–507, 2013.
- [42] N. Siegmund, M. Rosenmüller, M. Kuhlemann, C. Kästner, and G. Saake. Measuring non-functional properties in software product line for product derivation. In *APSEC'08*, pages 187–194. IEEE, 2008.
- [43] M. Varshosaz and R. Khosravi. Discrete time Markov chain families: modeling and verification of probabilistic software product lines. In *SPLC'13*, pages 34–41. ACM, 2013.
- [44] A. von Rhein, S. Apel, C. Kästner, T. Thüm, and I. Schaefer. The PLA model: On the combination of product-line analyses. In *Proceedings* of the Seventh International Workshop on Variability Modelling of Software-intensive Systems, VaMoS '13, pages 14:1–14:8, New York, NY, USA, 2013. ACM.
- [45] J. White, B. Dougherty, D. C. Schmidt, and D. Benavides. Automated reasoning for multi-step feature model configuration problems. In *SPLC'09*, pages 11–20, 2009.

6. Appendix

In Section 3, we presented our compositional framework towards feature modules and its MDP semantics under feature controllers in a lightweight fashion, detailing parallel operators which synchronize over common actions. Guarded-command languages as the input language of PRISM support further variables over which modules can communicate. It is well-known that variables do not add further expressivity to the model. However, to illustrate the connection to guarded-command languages, we discuss our framework refined supporting variables more in detail.

Variables and Valuations. Let use suppose that Var is a finite set of typed variables, where the types are assumed to be finite as well (e.g., Boolean variables or integers with some fixed number of digits). We denote furthermore by Val the set of valuation functions for the variables, i.e., type-consistent mappings that assign to each variable $x \in$ Var a value. In analogy to the symbolic representation sets by Boolean expressions, we can represent subsets of Val by Boolean expressions, where the atoms are assertions on the values of the variables. Let $\mathbb{B}(Var)$ denote the set of these Boolean expressions. For example, if x and y are variables with domain $\{0, 1, 2, 3\}$ and z a variable with domain $\{red, green, blue\}$, then the Boolean expression $\phi = (x < y) \land (y > 2) \land (z \neq green)$ represents all valuations $v \in Val$ with v(x) < v(y) = 3 and either $v(z) \in \{red, blue\}$.

Interface. The interface of a feature module Mod now consists of a feature interface $F = \langle OwnF, ExtF \rangle$ as in Def. 3.1 and a declaration which variables from Var are local and which one are external. The local variables can appear in guards and can be modified by Mod, while the external variables can only appear in guards, but cannot be written by Mod. Instead, the external variables of Mod are supposed to be local for some other module. We denote these sets by LocV and ExtV, write V for LocV \cup ExtV and extend the notion of composability of two feature modules by the (natural) requirement that there are no shared local variables.

Locations and Initial Condition. One can think of the variable valuations for the local variables to serve as locations in the module Mod. However, there is no need for an explicit reference to locations since all transitions will be described symbolically (see below). Instead of initial locations, we deal with an initial condition for the local variables.

Updates. Transitions in Mod might update the values of the local variables. The updates are given by sequences of assignments $x_1 := expr_1; \ldots; x_n := expr_n$, where x_1, \ldots, x_n are pairwise distinct variables in LocV and $expr_i$ are type-consistent expressions that might refer to all variables in $V = LocV \cup ExtV$. The precise syntax of expressions is irrelevant here. Instead, we formalize the effect of the updates that might appear in Mod by functions upd : Val \rightarrow Val with upd(v)(y) = v(y) for all non-local variables, i.e., all variables $y \in Var \setminus LocV$.

Symbolic Transitions. Instead of explicit references to the variable valuations in the transitions, we use a symbolic approach based on symbolic transitions. They represent sets of guarded transitions, possibly emanating from different locations, of the following form:

$$\theta = (guard, \phi, *, c, prob_upd),$$

where *guard* $\in \mathbb{B}(V)$ is variable guard imposing conditions on the local and external variables, and $\phi \in \mathbb{B}(F)$ is a feature guard as before. The third and fourth component * and c are as in the data-abstract setting. That is, * stands for an action label $\alpha \in Act$ or a Boolean expression $\rho \in \mathbb{B}(\mathsf{OwnF} \cup \mathsf{OwnF}')$ for the switch events, while $c \in \mathbb{N}$ stands for the cost caused by taking transition θ . The last component *prob_upd* is a *probabilistic update*, i.e., a distribution over updates for the variables in LocV with finite support. These are written in the form

$$p_1: \mathsf{upd}_1 + p_2: \mathsf{upd}_2 + \ldots + p_k: \mathsf{upd}_k$$

where p_i are positive real numbers with $p_1 + \ldots + p_k = 1$ and the upd_i's are updates for the local variables. That is, p_i is the probability for update upd_i.

MDP-semantics. In the data-abstract setting, a reasonable MDP-semantics of a feature module Mod under controller Con = $(\mathcal{V}, \mathcal{V}^{init}, SwRel)$ has been defined, no matter whether Mod is just a fragment of the SPL and interacts with other modules. An analogous definition for the data-aware setting can be provided either for modules without external variables or by modelling the changes of the values of the external variables by nondeterminism.

Let us here consider the first case where we are given the "final" module $Mod = Mod_1 || \dots || Mod_n$ that arises through the parallel composition of several modules such that all variables $x \in Var$ are local for some module Mod_i . Then, Mod has no external variables and Var = LocV = V. Furthermore, OwnF is the set of all features of the given SPL for which implementations are given, while ExtF stands for the set of features controlled by the environment. The MDP Mod \bowtie Con has the state space $S = Val \times V$. The initial states are the pairs $\langle v, C \rangle$ where v satisfies the initial variable condition of Mod and $C \in V^{init}$. The moves in Mod \bowtie Con arise through rules that are analogous to the rules shown in Figure 3. More precisely, Moves is the smallest set of moves that arise through the following three cases, where $s = \langle v, C \rangle$ is an arbitrary state in Mod \bowtie Con:

 An action-labeled transition (guard, φ, α, c, prob_upd) in Mod is enabled in state s if val_cond and guard are satisfied in s. This means C ⊨ φ and v ⊨ guard. Assuming upd_i(v) ≠ upd_i(v) for i ≠ j, we have:

$$(\langle \mathsf{v}, C \rangle, c, \lambda * Dirac[C]) \in \mathsf{Moves},$$

where $\lambda(\mathsf{upd}_i(\mathsf{v})) = p_i$ for $i = 1, \ldots, k$ and $\lambda(\mathsf{v}') = 0$ for all other valuation functions v' .

 If C → γ is a switch transition in Con that does affect at most the features of the environment, i.e., (C ⊖ C') ∩ OwnF = Ø for all C' ∈ supp(γ), then:

$$(\langle \mathsf{v}, C \rangle, d, Dirac[\ell] * \gamma) \in \mathsf{Moves}$$

Suppose now that (guard, φ, ρ, c, prob_upd) is a switch transition in Mod and guard holds in state s. Again, ρ ∈ B(OwnF ∪ OwnF') is viewed as a Boolean expression over F ∪ F' and specifies a binary relation R_ρ over 2^F × 2^F. If (C, C') ∈ R_ρ for all C' ∈ supp(γ) then:

$$(\langle \mathsf{v}, C \rangle, c+d, \lambda * \gamma) \in \mathsf{Moves},$$

where λ is defined as in the first (action-labeled) case.

Parallel Composition. The extension of the parallel operator || for composable feature modules with variables is rather tedious, but straightforward. As stated above, composability requires that there no common own features and no common local variables. The local variables of the composite module Mod₁||Mod₂ are the variables that are local for one module Mod_i. The feature interface of Mod₁||Mod₂ is defined as in the data-abstract setting. The initial variable condition of Mod₁||Mod₂ arises by the conjunction of

the initial conditions for Mod_1 and Mod_2 . Let us turn now to the transitions in $Mod_1 || Mod_2$.

- All action-labeled symbolic transitions in Mod₁ or Mod₂ with some non-shared action α ∈ Act₁ ⊖ Act₂ are also transitions in Mod₁||Mod₂.
- 2. Given action-labeled symbolic transitions in Mod₁ and Mod₂ with the same action $\alpha \in Act_1 \cap Act_2$

$$\begin{aligned} \theta_1 &= (guard_1, \phi_1, \alpha, c_1, prob_upd_1) \\ \theta_2 &= (guard_2, \phi_2, \alpha, c_2, prob_upd_2) \end{aligned}$$

are combined into a symbolic transition of $Mod_1 || Mod_2$:

$$\theta_1 \| \theta_2 = (guard, \phi, \alpha, c_1 + c_2, prob_upd),$$

where $guard = guard_1 \land guard_2$, $\phi = \phi_1 \land \phi_2$ and $prob_upd$ combines the probabilistic update functions $prob_upd_1$ and $prob_upd_2$. That is, if upd_i has probability p_i under distribution $prob_upd_i$ for i = 1, 2, then the combined update that performs the assignments in upd_1 and upd_2 simultaneously has probability $p_1 \cdot p_2$ under $prob_upd$.

4. The adaption of the rules for switch transitions in $Mod_1 || Mod_2$ is analogous and omitted here.