Rio: A System Solution for Sharing I/O between Mobile Systems

Technical Report 2013-12-17, Rice University

Ardalan Amiri Sani, Kevin Boos, Min Hong Yun, Lin Zhong

Rice University

Abstract

Mobile systems are equipped with a diverse collection of I/O devices, including cameras, microphones, sensors, and modems. There exist many novel use cases for allowing an application on one mobile system to utilize I/O devices from another. This paper presents Rio, an I/O sharing solution that supports unmodified applications and exposes all the functionality of an I/O device for sharing. Rio's design is common to many classes of I/O devices, thus significantly reducing the engineering effort to support new I/O devices. Our implementation of Rio on Android consists of 6700 total lines of code and supports four I/O classes with fewer than 450 class-specific lines of code. Rio also supports I/O sharing between mobile systems of different form factors, including smartphones and tablets. We show that Rio achieves performance close to that of local I/O for audio, sensors, and modems, but suffers noticeable performance degradation for camera due to network throughput limitations between the two systems, which is likely to be alleviated by emerging wireless standards.

1. INTRODUCTION

A user nowadays owns a variety of mobile systems, including smartphones, tablets, smart glasses, and smart watches, each equipped with a plethora of I/O devices, such as cameras, speakers, microphones, sensors, and cellular modems. There are many interesting use cases in which an application running on one mobile system accesses I/O on another system, for three fundamental reasons. (i) Mobile systems can be in different physical locations or orientations. For example, one can control a smartphone's high-resolution camera from a tablet camera application to more easily capture a self-portrait. (*ii*) Mobile systems can serve different users. For example, one can a play music for another user if one's smartphone can access the other device's speaker. (*iii*) Certain mobile systems have unique I/O devices due to their distinct form factor and targeted use cases. For example, a user can make a phone call from her tablet using the modem and SIM card in her smartphone.

Unsurprisingly, solutions exist for sharing various I/O devices, e.g., camera [1], speaker [2], modem (SMS) [3], and graphics [4]. However, these solutions have three

fundamental limitations. (i) They do not support unmodified applications. For example, IP Webcam [1] and MightyText [3] do not allow existing applications to use a camera or modem remotely; they only support their own custom applications. (ii) They do not expose all the functionality of an I/O device for sharing. For example, IP Webcam does not support remote configuration of various camera parameters, such as depth of focus, exposure, resolution, and white balance. MightyText supports SMS and MMS from another device, but not phone calls. Wi-Fi Speaker [2] does not support configuring equalizer effects on the speaker. (iii) They are I/Oclass-specific, requiring significant engineering effort to support new I/O devices. For example, IP Webcam [1] can share the camera, but not the modem or sensors.

In this paper, we introduce Rio (Remote I/O), an I/Osharing solution for mobile systems that overcomes all three aforementioned limitations. Rio adopts a splitstack I/O sharing model, in which the I/O stack, i.e., all software layers from the application to the I/O device, is split between the two mobile systems at a certain boundary. All communications that cross this boundary are intercepted on the mobile system hosting the application and forwarded to the mobile system with the I/O device, where they are served by the rest of the I/O stack. Rio uses *device files* as its boundary of choice. Device files are used in Unix-like OSes, such as Android and iOS, to abstract many classes of I/O devices, providing an I/O class-agnostic boundary. The device file boundary supports I/O sharing for unmodified applications, as it is transparent to the application laver. It also exposes the full functionality of each I/O device to other mobile systems by allowing processes in one system to directly communicate with the device drivers in another. Rio is not the first system to exploit the device file boundary; our previous work [5] uses device files as the boundary for I/O virtualization inside a single system. However, sharing I/O devices between two physically separate systems engenders a different set of challenges regarding how to properly exploit this boundary, as elaborated below.

The design and implementation of Rio must address the following fundamental challenges that stem from the I/O stack being split across two systems. (i) A process may issue operations on a device file that require the driver to operate on the process's memory. With I/O sharing, however, the process and the driver reside in two different mobile systems with separate physical memories. In Rio, we support cross-system memory mapping using a distributed shared memory (DSM) design that supports access to shared pages by the process, the driver, and the I/O device (through DMA). We also support cross-system memory copying with collaboration from both systems. (*ii*) Mobile systems typically communicate through a wireless connection that has a high round-trip latency compared to the latency between a process and driver within the same system. To address this challenge, we reduce the number of round trips between the systems due to file operations, memory operations, or DSM coherence messages. (*iii*) The connection between mobile systems can break at any time due to mobility or reliability issues. This can cause undesirable side-effects in the OSes of all involved systems. We address this problem by properly cleaning up the residuals of a remote I/O connection upon disconnection, switching to a local I/O device of the same class, if present, or if not, returning appropriate error messages to the applications.

We present a prototype implementation of Rio for Android systems. Our implementation supports four important I/O classes: camera, audio devices such as speaker and microphone, sensors such as accelerometer, and cellular modem (for phone calls and SMS). It consists of about 6700 Lines of Code (LoC), of which less than 450 are specific to I/O classes. It also supports I/O sharing between heterogeneous mobile systems, including tablets and smartphones. See [6] for a video demo of Rio.

We evaluate Rio on Galaxy nexus smartphones and show that it (i) supports existing applications, (ii) allows remote access to all I/O device functionality, (iii) requires low engineering effort to support different I/O devices, and (iv) achieves performance close to that of local I/O for audio devices, sensors, and modem, but suffers noticeable performance degradation for camera sharing due to Wi-Fi throughput limitation in our setup and test systems. With emerging wireless standards supporting much higher throughput, we posit that this degradation is likely to go away in the near future.

2. DESIGN

In this section, we describe the design of Rio, including its architecture and the guarantees it provides to mobile systems using it.

2.1 Split-Stack Architecture

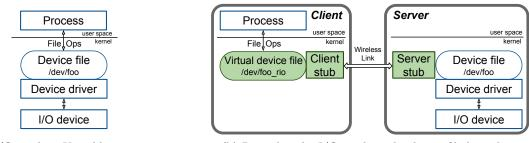
Rio adopts a split-stack model for I/O sharing between mobile systems. It intercepts communications at the device file boundary in the I/O stack on one mobile system and forwards them to the other system to be executed by the rest of the I/O stack.

Unix-like OSes, such as Android and iOS, use device files to abstract many classes of I/O devices. Figure 1(a) shows the typical I/O stack in Unix-like OSes. The device driver runs in the kernel, manages the device, and exports the I/O device functions to user space processes through device files. A process in user space then issues file operations on the device file in order to interact with the device driver. The main advantage of using device files as the I/O sharing boundary is that it is common to many classes of I/O devices, reducing the engineering effort required to support various I/O classes. Moreover, such a boundary is transparent to the application layer and immediately supports existing applications. It also allows processes to directly communicate with the driver, hence exposing all I/O device functionality to other mobile systems.

Figure 1(b) depicts how Rio splits the I/O stack. It shows two mobile systems: the *server* and the *client*. The server system has an I/O device that the client system wishes to use. Rio creates a virtual device file in the client that corresponds to the actual device file in the server. The virtual device file creates the illusion to the client's processes that the I/O device is present locally on the client. To use the remote I/O device, a process in the client executes file operations on the virtual device file. These file operations are intercepted by the *client stub* module, which packs the arguments of each file operation into a packet and forwards it to the server stub module. The server stub unpacks the arguments and executes the file operation on the actual device file. It then sends back the return values of the file operation to the client stub, which returns them to the process. Note that Figure 1(b) only shows one client using a single I/O device from a single server. The design of Rio, however, allows a client to use multiple I/O devices from multiple servers. It also allows multiple clients to use an I/O device from a server.

In Rio, the client process is always the initiator of communications with the server driver. This is because communications between the process and driver are always initiated by the process via a file operation. When an I/O device needs to notify a process of events, the notification is done using the poll file operation. To wait for an event, a process issues a blocking poll file operation that blocks in the kernel (and hence, in the server kernel in Rio) until the event occurs. Or, it periodically issues non-blocking polls to check for the occurrence of an event.

Some file operations, such as read, write, ioctl, and mmap require the driver to operate on the process memory. mmap requires the driver to map some memory pages into the process address space. For this, Rio uses a DSM design that supports access to shared pages by



(a) I/O stack in Unix-like systems

(b) Rio splits the I/O stack at the device file boundary

Figure 1: Rio splits the I/O stack at the device file boundary. The process that remotely uses the I/O device resides in the client system and interacts with a virtual device file. The actual device file, device driver, and I/O device all reside in the server system. Rio forwards file operations between the client and server. The wireless link can either be through an AP or a device-to-device connection.

the client process as well as the server driver and device (through DMA) (§3.1). The other three file operations ask the driver to copy data to or from the process memory. The server stub intercepts the driver's requests for these copies and services them with collaboration from the client stub (§3.2).

2.2 Guarantees

Using I/O remotely at the device file boundary impacts three expected behaviors of file operations: reliability of connection, latency, and trust model. That is, remote I/O introduces the possibility of disconnection between the process and the driver, adds significant latency to each file operation due to wireless round trips, and allows processes and drivers in different trust domains to communicate. Therefore, Rio provides the following guarantees for the client and server.

First, to avoid undesirable side-effects in the client and server resulting from an unexpected disconnection, Rio triggers a cleanup in both systems upon detecting a disconnection. Rio guarantees the server that a disconnection behaves similar to killing a local process that uses the I/O device. Rio also guarantees the client will transparently switch to a local I/O device of the same class, if possible; otherwise, Rio returns appropriate error messages to the application (§5).

Second, Rio reduces the number of round trips due to file or memory operations and DSM coherence messages (§4) in order to reduce latency and improve performance. Moreover, it guarantees that the additional latency of file operations only impacts the performance, *not the correctness*, of I/O devices. Rio can provide this guarantee because most file operation do not have a time-out threshold, but simply block until the device driver handles them. poll is the only file operations for which a time-out can be set by the process. In §6.3, we explain that poll operations used in Android for I/O devices we currently support do not use the poll timeout mechanism. We also explain how Rio can deal with the poll time-out, if used.

Finally, processes typically trust the device drivers with which they interact using the device file interface. To maintain that trust, we intend the current design of Rio for I/O sharing between trusted mobile systems only. In $\S10$, we discuss how the current design can be enhanced to maintain this guarantee while supporting I/O sharing between untrusted mobile systems.

3. CROSS-SYSTEM MEMORY SUPPORT

In order to handle file operations, the device driver often needs to operate on the process memory by executing *memory operations*. However, these operations pose a challenge for Rio because the process and the driver reside in different mobile systems with separate physical memories. In this section, we present our solutions.

There are three types of memory operations. The first one is map_page, which the driver uses to map system or device memory pages into the process address space. This memory operation is used for handling the mmap file operation and its supporting page_fault. Note that the kernel itself performs the corresponding unmap_page memory operation and not the driver. The other two types of memory operations are copy_to_ user and copy_from_user¹, which the driver uses to copy a buffer from the kernel to the process memory and vice-versa. These two memory operations are typically used for handling the read, write, and ioctl file operations.

3.1 Cross-System Memory Map

Cross-system memory map in Rio supports the map_ page memory operation across two mobile systems using Distributed Shared Memory (DSM) [7–12] between them. At the core of Rio's DSM is a simple write-

 $^{^1\}mathrm{We}$ refer to these operations using the names of existing Linux functions.

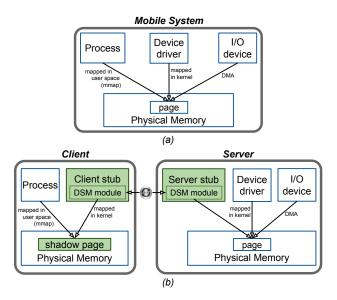


Figure 2: (a) Memory map for local I/O device. (b) Cross-system memory map in Rio.

invalidate protocol, similar to [11]. The novelty of the DSM in Rio is that it can support access to the distributed shared memory pages not only by a process, but also by kernel code, such as the driver, and also by the device (through DMA).

Figure 2 illustrates the cross-system memory mapping in Rio. When intercepting a map_page operation from the server driver, the server stub notifies the client stub, which then creates a shadow memory page in the client (corresponding to the actual memory page in the server) and maps that shadow page into the client process address space. The DSM modules in these two stubs guarantee that the process, the driver, and the device have consistent views of these pages. That is, updates to both the actual and shadow pages are consistently available to the other mobile system.

We choose a write-invalidate protocol in Rio's DSM for efficiency. Compared to update protocols that proactively propagate the updates to other systems [10], invalidate protocols do so only when the updated data is needed on the other system. This minimizes the amount of data transmitted between the client and server, and therefore minimizes the resource consumption, e.g., energy, in both systems. With the invalidate protocol, each memory page can be in one of three possible states: read-write, read-only, or invalid. Although the invalidate protocol is the default in Rio, we can also use an update protocol if it offers performance benefits; §6.2 explains one such scenario.

We use 4KB pages (small pages) as the coherence unit because it is the unit of the map_page memory operation, meaning the driver can map memory as small as a single small page into the process address space. When many pages are updated together, we batch them altogether to improve performance ($\S4.3$).

To manage a client process's access to the (shadow) page, we use the page table permission bits, similar to some existing DSM solutions [7]. When the shadow page is in the read-write state, the page table grants the process full access permissions to the page, and all of the process's read and write instructions execute natively with no extra overhead. In the read-only state, only write to these pages cause page faults, while both read and write cause page faults in the invalid state. Upon a page fault, the client stub triggers appropriate coherence messages. For a read fault, it fetches the page from the server and retries the process's operation. For a write fault, it first fetches the page if in invalid state, and then sends an invalidation message to the server.

To manage the server driver's access to the page, we use the page table permission bits for kernel memory since the driver operates in the kernel. However, unlike process memory that uses small 4KB pages, certain regions of kernel memory, e.g., the identity-mapped region in Linux, use larger pages, e.g., 1MB pages in ARM [13], for better TLB and memory efficiency. When the driver requests to map a portion of a large kernel page into the process address space, the server stub dynamically breaks the large kernel page into multiple small ones by destroying the old page table entries and creating new ones. With this technique, the server stub can enforce different protection modes against kernel access to each small page, rather than enforcing protection at the granularity of large pages. To minimize the side-effects of using small pages in the kernel, e.g., higher TLB contention, the server stub immediately stitches the small pages back into a single large page when the pages are unmapped by the process.

To manage the server I/O device's access to the page through DMA, the server stub maintains an explicit state variable for each page, intercepts the driver's DMA request to the device, updates the state variable accordingly, and triggers appropriate coherence messages. Note that it is not possible to use page table permission bits for a device's access to the page since devices' DMA operations bypass the page tables.

Rio supports sequential consistency for two reasons. First, the DSM module triggers coherence messages immediately upon page faults and DMA completion, and maintains the order of these messages in each system. Second, processes and drivers use file operations to coordinate their own access to mapped pages.

3.2 Cross-System Copy

Cross-system memory copy in Rio supports the copy_ from_user and copy_to_user memory operations between two mobile systems. We achieve this through collaboration between the server and client stubs. When

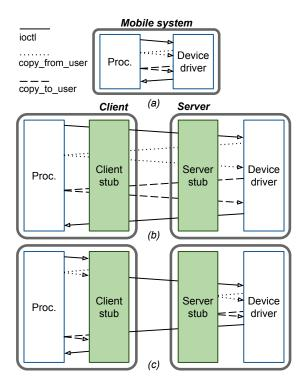


Figure 3: Typical execution of an ioctl file operation for (a) a local I/O device, (b) a remote I/O device with unoptimized Rio ($\S3.2$), and (c) a remote I/O device with optimized Rio ($\S4.1$). As the figure shows, the optimization has reduced the number of round trips from 3 to 1. The reduction can be more significant in case the file operation requires more memory operations.

intercepting a copy_from_user or copy_to_user operation from the driver, the server stub sends a request back to the client stub to perform the operation. In the case of copy_from_user, the client stub copies the data from the process memory and sends it back to the server stub, which copies it into the kernel buffer determined by the driver. In the case of copy_to_user, the server stub copies and sends the data from the kernel buffer to the client stub, which then copies it to the corresponding process memory buffer. Figure 3 (b) illustrates the cross-system copy for a typical ioctl file operation.

When handling a single file operation, the driver may execute several memory copy operations, thus causing as many round trips between the mobile systems because the server stub has to send a separate request per copy. Large number of round trips can degrade the I/O performance significantly. In §4.1, we explain how we reduce these round trips to only a single one per file operation by prefetching the copy data in the client stub for copy_from_user operations, as well as batching the data of copy_to_user operations in the server stub.

4. MITIGATING HIGH LATENCY

The connection between the client and the server typically has high latency. For example, Wi-Fi and Bluetooth have about 1-2 ms round-trip latency at best [14], which is significantly higher than the few nanoseconds of latency typical of native communications between a process and device driver (e.g., system calls). In this section, we discuss the challenges resulting from such high latency and present our solutions to reduce its effect on I/O performance by reducing the number of round trips due to copy memory operations, file operations, and DSM coherence messages.

4.1 Round trips due to copies

Round trips due to copy_from_user and copy_to_ user memory operations present a serious problem to Rio's performance since a single file operation may execute several copy memory operations in succession. For example, a single ioctl in Linux's PCM audio driver may execute four copy_from_user operations. To solve this problem, we use the following two techniques. (i)In the client stub, we determine and prefetch all the data needed by the server driver and transmit it together with the file operation. With this technique, all copy_from_user requests from the driver are serviced locally inside the server. (*ii*) In the server stub, we buffer all data that the driver intends to copy to the process memory and transmit it to the client along with the return values of the file operation. With this technique, all copy_to_user operations can be executed locally in the client. Figure 3 (c) illustrates these techniques.

Prefetching the data for driver copy_from_user requests requires the client stub module to determine in advance the addresses and sizes of the process memory data buffers needed by the driver. This is trivial for the read and write file operations, as this information is embedded in their input arguments. However, doing so for ioctl is non-trivial as the ioctl input arguments are not always descriptive enough. As mentioned in [5], many well-written drivers embed information about some simple driver memory operations in one of the ioctl input arguments, i.e., the ioctl command number. In such cases, we parse the command number in the client stub to infer the memory operations. There are cases, however, that the command number does not contain all necessary information. For these cases, we use a static analysis tool from our previous work that analyses the driver's source code to extract a small part of the driver code, which can then be executed either offline or at runtime in the client stub to infer the parameters of driver memory operations. [5] provides more details on our static analysis tool.

To maintain a consistent view of the process memory for the driver, it is important to update the prefetched data in the server stub upon buffering the copy_to_ user data if the memory locations overlap. The following code segment shows a relevant example from the Linux PCM audio driver. The driver first updates a data structure field in the process memory (using the put_user() function, essentially a copy_to_user memory operation) before copying the whole data structure from the process memory to the kernel). Updating the prefetched data when handling copy_to_user ensures that the copy_from_user data does not come form the stale prefetched data and hence guarantees consistency.

4.2 Round trips due to file operations

File operations are executed synchronously by each process thread, and therefore, each file operation needs one round trip. To optimize performance, the process should issue the minimum number of file operations possible. Changing the number of file operations is not always possible or may require substantial changes to the process source code, e.g., the I/O service code in Android, which is against Rio's goal of reducing engineering effort. However, minimal changes to the process code can occasionally result in noticeable reductions in file operation issuance, justifying the engineering effort. §6.3 explains one example for Android audio devices.

4.3 Round trips due to DSM coherence

As mentioned in §3.1, we use 4 KB small pages as the DSM coherence unit in Rio. However, when there are updates to several pages at once, such a relatively small coherence unit causes several round trips for all data to be fetched. In such cases, transmitting all updated pages together in a single round trip is much more efficient. §6.2 explains one example for Android camera.

4.4 Dealing with poll time-outs

poll is the only file operations for which the issuing process can set a time-out. Since Rio adds noticeable latency to each file operation, it can break the semantics of poll if a relatively small time-out threshold is used. So far in our Android implementation, all I/O classes we support do not use poll time-out (i.e., the process either blocks indefinitely until the event is ready or uses non-blocking polls). If poll is used with a time-out, the time-out value should to be adjusted for remote I/O devices. This can be done inside the handler for poll-related syscalls, such as select. Using the heartbeat round trip time (§5), the client stub can provide a best estimate of the additional latency that the syscall handler needs to add to the requested time-out value. Processes typically rely on the kernel to enforce the requested poll time-out; therefore, this approach guarantees that the process function will not break in the face of high latency. In rare cases that the process uses an external timer to validate its requested time-out, the process must be modified to accommodate additional latency for remote I/O devices.

5. HANDLING DISCONNECTIONS

The connection between the client and the server may be lost at any time due to mobility. If not handled properly, the disconnection can cause the following problems: render the driver unusable, block the client process indefinitely, or leak resources, e.g., memory, in the client and server OSes. When faced with a disconnection, the server and client stubs take appropriate actions, as described below.

We use a time-out mechanism to detect a disconnection. At regular intervals, the client stub transmits heartbeat messages to the server stub, which immediately transmits back an acknowledgement. If the client stub does not receive the acknowledgement before a certain threshold, or the server does not hear from the client, they both trigger a disconnection event. We do not use the in-flight file operations as a heartbeat because file operations can take unpredictable amounts of time to complete in the driver. Determining the best heartbeat interval and time-out thresholds to achieve an acceptable trade-off between overhead and detection accuracy is part of future work.

Handling a disconnection in the server: From the perspective of the server, network disconnection is equivalent to killing a local process that is communicating with the driver. Therefore, just as the OS cleans up the residuals of a killed process, the server stub cleans up the residuals of the client process after a disconnection. For each mmaped area and each open file descriptor, the server stub invokes the driver's close_map handler and release file operation handler respectively, in order for the driver to release the allocated resources. Finally, it closes the file descriptors and releases its own bookkeeping data structures as well.

Handling a disconnection in the client: We take two actions in the client upon disconnection. First, we clean up the residuals of the disconnected remote I/O in the client stub, similar to the cleanup process in the server. Next, we try to make the disconnection as transparent to the application as possible. If the client possesses a local I/O device of the same class, we transparently switch to that local I/O device after the disconnection. If no comparable I/O device is present, we re-

| Type | Total | Component | LoC |
|--------------------|----------------|------------------------------|------|
| | \mathbf{LoC} | | |
| Generic | 6291 | Server stub | 2801 |
| | | Client stub | 1651 |
| | | Shared between stubs | 647 |
| | | DSM | 1192 |
| | | Supporting Linux kernel code | 327 |
| Class- specific | 431 | Camera: | |
| | | - HAL | 36 |
| | | - DMA | 134 |
| | | Audio device | 64 |
| | | Sensor | 128 |
| | | Cellular modem | 69 |

Table 1: Rio code breakdown.

turn appropriate error messages supported by the API. These actions require class-specific developments, and §6.3 explains how we achieve this for sensors. Switching to local I/O is possible for three of the I/O classes we currently support, including camera, audio, and sensors such as accelerometer. For the modem, the disconnection means that a phone call will be dropped or not initiated, or that an SMS will not be sent; all are behaviors understandable by existing applications.

6. ANDROID IMPLEMENTATION

We have implemented Rio for Android OS and ARM architecture. The implementation currently supports four classes of I/O devices: sensors (including accelerometer), audio devices (including microphone and speaker), camera, and cellular modem (for phone calls and SMS). It consists of about 6700 LoC, fewer than 450 of which are I/O class-specific as shown in Table 1. We have tested the implementation on Galaxy Nexus Android smartphone running Android 4.2.2 with Linux kernel 3.0, and on Samsung Galaxy Tab 10.1 tablet running Android 4.2.2 with Linux kernel 3.1. The implementation can share I/O between systems of different form factors: we have demonstrated this for sharing sensors between a smartphone and a tablet.

Figure 4 shows the architecture of Rio inside an Android system. In Android, the application processes do not directly use the device files to interact with the driver. Instead, they communicate to a class-specific I/O service process through class-specific APIs. The I/O service process loads a Hardware Abstraction Layer (HAL) library in order to use the device file to interact with the device driver. Rio's device file boundary lies below the I/O service processes, forwarding its file operations to the server. As we will explain in the rest of this section, we need small modifications to the HAL or I/O service process, but no modifications is needed to the applications.

6.1 Client & Server Stubs

The client and server stubs are the two main components of Rio and constitute a large potion of Rio's implementation. Each stub has three modules. The first

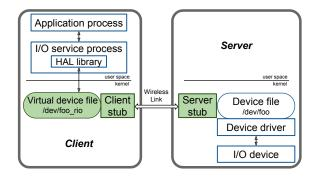


Figure 4: Rio's architecture inside an Android system. Rio forwards to the server the file operations issued by the I/O service process through HAL. Rio supports unmodified applications but requires small changes to the class-specific I/O service process and/or HAL.

module supports interactions with applications and device drivers. In the client stub, this module intercepts the file operations and packs their arguments into a data structure; in the server stub, it unpacks the arguments from the data structure and invokes the file operations of the device driver. The second module implements the communication with the other stub by serializing data structures into packets and transmitting them to the other end. Finally, the third module implements Rio's DSM, further explained in §6.2.

We use in-kernel TCP sockets for communication between the client and server stubs [15]. We use TCP to ensure that all the packets are successfully received, otherwise the device, driver, or the application might break.

To handle cross-system memory operations, the server stub intercepts the driver's kernel function calls for memory operations and forwards them to the client stub. This includes intercepting 7 kernel functions for copy_ to_user and copy_from_user and 3 kernel functions for map_page. Intercepting the kernel functions supports memory operations from *unmodified drivers*.

6.2 DSM Module

Rio's DSM module is shared between the client and the server. It implements the logic of the DSM protocol, e.g., triggering and handling coherence messages. The DSM module is invoked in two cases: page faults and DMA. We instrument the kernel fault handler to invoke the DSM module when there is a page fault. Additionally, the DSM module must handle device DMA to DSM-protected pages. We monitor the driver's DMA requests to the device and invoke the DSM module upon DMA completion.

To monitor the driver's DMA requests to devices, we instrument the corresponding kernel functions. These functions are typically I/O bus-specific, e.g., I²C, and

will apply to all I/O devices using that I/O bus. Specialized instrumentation is needed if the driver uses nonstandard interfaces. For example, the camera on the TI OMAP4 SoC inside Galaxy Nexus smartphones uses custom messages between the driver and the Imaging Subsystem (ISS) component, where the camera hardware resides [16]. We instrumented the driver responsible for communications with the ISS to monitor the DMA requests, only with 134 LoC.

When we receive a DMA completion notification for a memory buffer, we may use a DSM update protocol to immediately push the updated buffers to the client an optional optimization. Moreover, we update the whole buffer in one round trip. These optimizations can improve performance as they minimize the number of round trips between mobile systems (§4.3), and hence we used them for camera frames.

As described in $\S3.1$, certain regions of the kernel's address space, namely the identity-mapped region, use large 1MB pages known as *Sections* in the ARM architecture. To split these 1MB Sections into smaller 4KB pages for use with our DSM module, we first walk the existing page tables to obtain a reference to the Section's first-level descriptor (a PGD entry). We then allocate a single new page that holds 512 second-level page table entries (PTEs), one for each page; altogether, these 512 PTEs reference two 1MB Sections of virtual memory. We populate each second-level PTE with the correct page frame number and permission bits from the original Section. Finally, we change the first-level descriptor entry to point to our new table of secondlevel PTEs and flush the corresponding cache and TLB entries.

6.2.1 Support for Buffer Sharing using Android ION

Android uses the ION memory management framework to allocate and share memory buffers for multimedia applications, such as those using the GPU, camera, and audio [17]. The sharing of ION buffers creates unique challenges for Rio, as demonstrated in the following example.

The camera HAL allocates buffers using ION and passes the ION buffer handles to the kernel driver, which translates them to the physical addresses of these buffers and asks the camera to DMA new frames to them. Once the frames are written, the HAL is notified and forwards the ION buffer handle to the graphics framework for rendering. Now, imagine using a remote camera in Rio. The same ION buffer handles used by the camera HAL in the client need to be used by both the server kernel driver and the client graphics framework, since the camera frames from the server are rendered on the client display.

To solve this problem, we provide support for global ION buffers that can be used both inside the client and the server. We achieve this by allocating an ION buffer in the server with similar properties (e.g., size) to the one allocated in the client; we use the DSM module to keep the two buffers coherent.

6.3 Class-Specific Developments

Most of Rio's implementation is I/O class-agnostic; our current implementation only requires under 450 classspecific LoC.

Resolving naming conflicts: In case the client has an I/O device of the same class that uses device files with similar names as those used in the server, the virtual device file must assume a different name (e.g., /dev/foo_vs. /dev/foo_rio in Figure 1(b)). However, the device file names are typically hard-coded in the HAL, necessitating small modifications to use a renamed virtual device file for remote I/O.

Optimizing performance: As discussed in §4, sometimes small changes to the HAL can boost the remote I/O performance significantly by reducing the number of file operations. For example, the audio HAL exchanges buffered audio segments with the driver using ioctls. The HAL determines the size of the audio segment per ioctl. For local devices (with very low latency), these buffered segments contain about 3 ms of audio each, less that a round trip time in Rio. Therefore, we modify the HAL to use larger buffering segments for remote audio devices. Although this increases the audio latency, it improves the audio rate for remote devices. §8 provides measurements to quantify this trade-off. This modification only required about 30 LoC.

Support for hot-plugging and disconnection: Remote I/O devices can come and go at any time; in this sense, they behave similarly to hot-plugging/removal of local I/O devices. Small changes to the I/O service layer may be required to support hot-plugging and disconnection of remote I/O devices. For example, the Android sensor service layer opens the sensor device files (through the HAL library) in the phone initialization process and only uses these file descriptors to read the sensor values. To support hot-plugging a set of remote sensors, we modified the sensor service layer to open the virtual device files and use their file descriptors too when remote sensors are present. Upon disconnection, we switch back to using local sensors to provide an application-transparent mechanism.

Avoiding duplicate I/O initialization: Some HAL libraries, including sensor and cellular modem's, perform initialization of the I/O device upon system boot. However, since the I/O device is already initialized in the server, the client HAL should not attempt to initialize the I/O device. Not only this can break the I/O device, it can also break the HAL because the server device driver rejects initialization-based file operations.

Therefore, the HAL must be modified in order to avoid initializing a device twice. Achieving this was trivial for the sensor HAL: we only needed to comment out one LoC. However, since the modem's HAL is not opensource, we had to employ a workaround that uses a second SIM card in the client to initialize the its modem's HAL. We are developing a small extension to the modem kernel device driver (which is open-source) in order to fake the presence of the SIM card and allow the client HAL to initialize without a second SIM card.

6.4 Sharing between heterogeneous systems

Because the device file boundary is common for all Android systems, Rio's design readily supports sharing between heterogeneous systems, e.g., between a smartphone and a tablet. However, the implementation has to properly deal with the HAL library of a shared I/O because it may be specific to the I/O device or to the SoC used in the system. Our solution is to port the HAL library used in the server to the client. Such a port is easy for two reasons. First, Android's interface to the HAL for each I/O class is the same across Android systems of different form factors. Second, all Android systems use the Linux kernel and are mostly shipped with ARM processors. For example, we managed to port the Galaxy Nexus smartphone sensors HAL library to the Samsung Galaxy Tab 10.1 tablet by compiling the smartphone HAL inside the tablet source tree.

7. USE CASES

In this section, we present two sets of use cases of Rio: the first set leverages unmodified applications with a remote I/O device instead of a local one, and are immediately demonstrable with Rio (See [6] for a video demo); the second set requires new or modified applications and may need upgrades to the OS I/O stack components, e.g., the Android I/O service process (§6).

7.1 Use Cases Demonstrated with Rio

Multi-system photography: With Rio, one can use a camera application on one mobile system to take a photo through a camera on another system. This capability can be handy in many different scenarios, especially when taking self-portraits, as it decouples the camera hardware from the camera viewfinder, capture button, and settings. Several existing applications try to assist the user in taking self-portraits using voice recognition, audio guidance, or face detection [18]. However, Rio has the advantage in that the user can (i)see the camera viewfinder up close, (*ii*) comfortably configure the camera settings, and (iii) press the capture button whenever ready, even if the physical camera is dozens of feet away. Alternatively, one can use the front camera on smartphones and tablets to capture self-portraits, but front cameras capture photos at

noticeably lower resolutions compared with rear-facing cameras.

Multi-system gaming: Larger mobile systems, such as tablets, provide a superior screen for gaming, but are bulky compared to pocket-sized smartphones. In addition, games that use sensors as input, e.g., a racing game, require tilting the mobile system, making it harder to concentrate on the content of the display. However, with Rio, a second mobile system, e.g., the smartphone, can be used as a mobile game controller while the larger tablet screen remains stationary.

One SIM card, many systems: Despite many efforts [19], users are still tied to a single SIM card for making and receiving phone calls or SMS, mainly because the SIM card is associated with a unique number. With Rio's I/O sharing, the user can make and receive phone calls and SMS from any of her mobile systems using the modem and SIM card in her smartphone. For example, if a user forgets her smartphone at home, she can still receive phone calls on her tablet at work.

Music sharing: A user might want to allow a friend to listen to some music via a music subscription application on her smartphone. With Rio, the user can simply play the music on her friend's smartphone speaker with any existing music playing application.

Multi-system video conferencing: When a user is video conferencing on her tablet, she can use the speaker or microphone on her smartphone by moving them closer to her mouth for better audio quality in a noisy environment. In a related scenario, she can use the camera of the smart glasses as an external camera for the tablet to provide a different viewpoint.

7.2 Future Use Cases of Rio

With Rio, new applications can be developed to use the I/O devices available on another system.

Multi-user gaming: The multi-system gaming use case explained in the previous subsection combined with modifications to the application can enable novel forms of multi-user gaming across mobile systems. For example, two players can use their smartphones to wirelessly control a racing game on a single tablet in front of them. The smartphones' displays can even show in-game context menus or game controller keys, similar to those on game consoles, providing a familiar and traditional gaming experience for users.

Music sharing: If supported by the audio service process and HAL, a user can play the same music on her and her friend's smartphones simultaneously. With proper application support, the user can even play two different sound tracks on these two systems at the same time.

Multi-system video conferencing: A video conferencing application can be extended to show side-byside video streams from the smart glasses and the tablet



Figure 5: Evaluation setup.

simultaneously. In this fashion, the user can not only share a video stream of her face with her friend, but she can also share a stream of the scenes in front her at the same time.

Multi-camera photography: By using cameras available on multiple mobile systems, one can realize various computational photography techniques [20]. For example, a user can employ the cameras of her smartphone and smart glasses simultaneously to capture photos with different exposure times in order to remove motion blur [21], or to double the temporal/spatial resolution of video by interleaving/merging frames from both cameras [22,23]. One can even use the smartphone as an external flash for the smart glasses camera.

8. EVALUATION

We evaluate Rio and show that it (i) supports legacy applications, (ii) allows access to all I/O device functionality, (iii) requires low engineering effort to support different I/O devices, and (iv) achieves performance close to that of local I/O for audio devices, sensors, and modem, but exhibits performance drops for the camera due to throughput limitations. We further discuss that future wireless standards will eliminate this performance issue.

All experiments are performed on two Galaxy Nexus smartphones. We use two connections of differing latency between the phones for the experiments. The first connection (Figure 5(a)) is over wireless LAN between mobile systems that are close to each other, e.g., both carried by a user or in the same room. We connect both phones to the same Wi-Fi access point with a median and an average latency of 4.4 ms and 13.8 ms and 14.3 Mbps throughput. The second connection (Figure 5b) is between mobile systems at different geographical locations, one at home and one 20 miles away at work. We connect these two phones through the Internet using external IPs from commodity Internet Providers. This connection has a median and average latency of 55.2 ms and 56.9 ms and 1.2 Mbps throughput. All reported results use the first LAN connection, unless otherwise stated.

8.1 Non-performance Properties

First, Rio supports existing unmodified applications. We have tested Rio with various default and third-party applications using different classes of I/O devices.

Second, unlike existing solutions, Rio exposes all func-

tionality of remote I/O devices. For example, the client system can configure every camera parameter, including resolution, exposure, focus, and white balance. Similarly, an application can configure the speaker with different equalizer effects.

Supporting new I/O devices in Rio requires low engineering effort. As shown in Table 1, we only needed 128, 64, 170, and 69 LoC to support sensors, audio devices (both speaker and microphone), camera, and the modem (for phone calls and SMS), respectively.

8.2 Performance Benchmarks

In this subsection, we measure the performance of different I/O classes in Rio and compare them to local performance.

Audio devices: We evaluate the performance of the speaker and microphone by measuring the audio sample rate at different buffering sizes, and hence, different audio latency. Using larger buffering sizes reduces the interactions with the driver but increases the audio latency. Audio latency is the average time it takes a sample to reach the speaker from the process (and vice-versa for microphone), and is directly determined by the buffering size used in the HAL.

Figure 6 shows the achieved rate for different buffering sizes (and hence different latencies) for the speaker and microphone when accessed locally or remotely through Rio. We use a minimum of 3 ms for the buffering size as it is the smallest size used for local speakers in Android in low latency mode. The figure shows that such a small buffering size degrades the audio rate in Rio. This is mainly because the HAL issues one ioctl for each 3 ms audio segment, but the ioctl takes longer than 3 ms to finish in Rio due to the network's high roundtrip time. However, the figure shows that Rio is able to achieve the desired 48 kHz audio rate at a slightly larger buffering size of 6-7 ms. We believe that Rio achieves acceptably low audio latency because Android uses a buffering size of 308 ms for high latency audio mode for speaker, and uses 22 ms for microphone.

We also measure the performance of audio devices with Rio when mobile systems are connected via the aforementioned high latency connection, e.g., for making a phone call remotely at work using a smartphone at home. Our measurements show that Rio achieves the desired 48 kHz for the microphone using buffering sizes as small as 85 ms. However, for the speaker, Rio can only achieve a maximum sampling rate of 25 kHz using a 300 ms buffer (other buffer sizes performed poorly). While this is insufficient for stereo audio (which requires 48 kHz), it is adequate for mono audio.

Camera: We measure the performance of both a real-time, streaming camera preview and the capture of a photo. In the first case, we measure the frame rate (in frames per second) that the camera application can

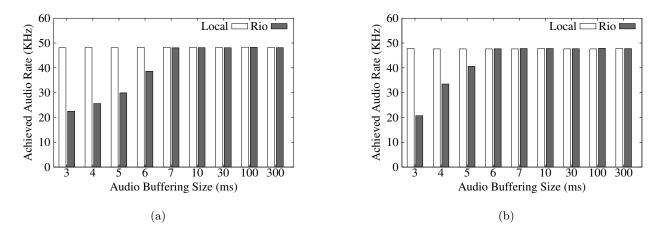


Figure 6: Performance of speaker (a) and microphone (b). In both figures, the X axis shows the buffering size in the HAL. The larger the buffer size, the smoother the playback, but the larger the audio latency. The Y axis shows the achieved audio rate.

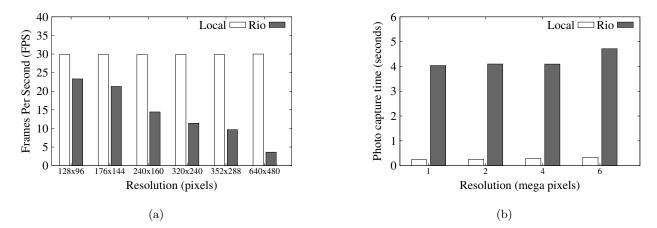


Figure 7: Performance of a real-time streaming camera preview (a) and photo capture (b) with a 14.3 Mbps wireless LAN connection between the client and server. Future wireless standards with higher throughput will improve performance without requiring changes to Rio.

achieve, averaged over 1000 frames. We ignore the first 50 frames to avoid the effects of camera initialization on performance.

Figure 7(a) shows that Rio can achieve acceptable performance (i.e., >15 FPS) at low resolutions. The performance at higher resolutions is bottlenecked by network throughput between the client and server. Rio's efficient design spends most of its time transmitting frames rather than file operations. However, streaming camera frames are uncompressed, requiring 612 KB of data *per frame* even for VGA (640×480) resolution, necessitating about 72 Mbps of throughput to maintain 15 FPS.

We believe that the lower resolution camera preview supported by Rio is acceptable given that Rio supports capturing photos at maximum resolutions. Rio will support higher real-time camera resolutions using future wireless standards; for example, 802.11n, 802.11ac, and a 802.11ad can achieve around 200 Mpbs, 600 Mbps, and 7 Gbps of throughput respectively [24, 25]. Such throughput capabilities can support real-time camera streaming in Rio at 15 FPS for resolutions of 1280×720 and 1920×1080 , which are the highest resolutions supported on Galaxy Nexus.

To evaluate photo capture, we measure the time from when the capture request is delivered to the camera HAL from the application until the HAL notifies the application that the photo is ready. We do not include the focus time since it is mainly dependent on the camera hardware and varies for different scenes. Figure 7(b) shows the capture time for local and remote cameras using Rio. The figure shows the average over 10 captured photos for each resolution. It shows that Rio adds noticeable latency to the capture time, mostly stemming from the time taken to transfer the raw images from the server to the client. However, the user only needs to point the camera at the targeted scene very briefly (similar to when using a local camera), as the image will be immediately captured in the server. It is important to note that the camera HAL in Galaxy Nexus uses the same buffer size regardless of resolution, hence the capture time is essentially resolution-independent. The buffer size is 8 MB, which takes about 4.5 seconds to transfer over our 14.3 Mbps connection. As with realtime camera streaming, future wireless standards will eliminate this overhead, providing latency on par with local camera capture.

Sensors: To evaluate remote sensor performance, we measure the average time it takes for the sensor HAL to obtain a new accelerometer reading. Our measurements over 10000 samples show that the sensor HAL obtains a new local reading in 65 ms on average and a new remote reading via Rio in 71 ms. The sensor HAL obtains a new reading by issuing a blocking poll operation that waits in the kernel until the data is ready, at which point the HAL issues a read file operation to read the new value. Rio causes overhead in this situation because one and a half round trips are required since the blocking poll returns until the read is completed. Fortunately, this overhead is negligible in practice and does not impact the user experience.

Modem: We measure the time it takes the dialer and messaging applications to start a phone call and to send an SMS, respectively. We measure the time from when the user presses the "dial" or "send SMS" button until the notification appears on the receiving phone. Our measurements show that local and remote modems achieve similar performance, as the majority of time is spent in carrier networks (from T-Mobile to AT&T). For local and remote modems, The phone call takes about 7.8 and 7.9 seconds while SMS takes about 6.2 and 5.9 seconds, respectively.

9. RELATED WORK

The value of I/O sharing has been recognized by others for both mobile and non-mobile systems. However, existing solutions have limitations: They do not support unmodified applications, do not expose all the I/O device functions to the client, or are I/O class-specific.

I/O sharing for mobile systems: Existing I/O sharing solutions for mobile systems all suffer from three fundamental limitations described above. For example, IP Webcam [1] turns the camera on an Android system into an IP camera, which can then be viewed from another mobile system through a custom viewer application. The client system cannot configure most camera parameters, if any; all configurations must be done manually on the server. The client cannot take photos either. Wi-Fi Speaker [2] allows one to play music on a smartphone from a PC. It does not allow the client to configure the speaker parameters, e.g., the equalizer

effects. MightyText [3] allows the user to send SMS and MMS messages from a PC or a mobile system using the SIM card and modem in another system. It does not support phone calls.

Screen sharing: Applications like Miracast [4] allow one system to send its screen for display on another. Thin client solutions also display content received from a server machine on a client. Examples are the X window system [26], THINC [27], Microsoft Remote Desktop [28], VNC [29], Citrix Metaframe [30], and Sun Ray [31]. None of these solutions uses the device file boundary and their choices of boundary are usually graphics-specific or even application-specific. For example, X sets the boundary between the application and X server. As a result, these solutions will not support other classes of I/O devices

Other I/O sharing solutions: Remote file systems [32–34], network USB devices [35–39], Wireless Displays [40], and IP cameras [41] support I/O sharing as well. These solutions are also specific to one I/O class, e.g., storage. Participatory sensing systems collect sensor data from registered mobile systems [42]. These systems use custom applications installed on mobile systems, and therefore, are more limited than Rio, which supports various I/O devices.

Computation offloading: There is a large body of literature regarding offloading computation from mobile systems [43], e.g., Cyberforaging [44], MAUI [45] and COMET [46]. I/O sharing as is concerned in this work invites a very different set of research challenges and a focus on system support rather than programming support. Nevertheless, both computation offloading and I/O sharing benefit from known techniques from distributed systems. For example, both COMET and Rio employ DSM albeit with very different designs.

10. CONCLUDING REMARKS

We presented Rio, an I/O sharing solution for mobile systems that adopts a split-stack model at the device file boundary. We demonstrated that Rio overcomes the limitations of existing solutions by supporting unmodified applications, exposing all I/O device functionality to clients, and reducing development effort. We presented an implementation of Rio for Android and showed that it achieves adequate performance for various sharing scenarios and that it supports heterogeneous mobile systems. We next offer some insights into the limitations of the current design and implementation of Rio and our plans to overcome some of them.

Supporting more classes of I/O devices: Our current implementation supports four classes of I/O devices. We plan to extend it to support graphics, touch-screen, GPS, and FM radio, since they also use the device file interface. There are, however, two classes of I/O that Rio's design cannot support: network and

block devices. This is because these I/O devices do not use the device file interface for communications between the process and the driver. Network devices use sockets along with the kernel networking stack and block devices use file systems.

Sharing I/O with untrusted systems: In this paper, we assumed that the systems sharing I/O through Rio trust each other not to be malicious ($\S2.2$). Supporting untrusted systems creates new challenges for Rio, which fall into two categories. (i) Protecting the server. As also discussed in [5], device drivers are buggy and malicious applications can abuse these bugs through the device file interface to compromise the driver protection domain [47, 48]. In Rio, this means that a malicious process in the client can compromise the server, e.g., through privilege escalation. In order to solve this problem, the device driver and the device need to be sandboxed in a protection domain in the server, using techniques similar to [5], Nooks [49], and VirtuOS [50]. (*ii*) Protecting the client. An untrusted server can issue spurious copy memory operations to the client in order to compromise the client. The client stub can simply protect against this threat by strictly checking the copy memory operations requested by the server, similar to [5]. Note that the server can also snoop the client's data that are shared with the I/O device, e.g., the audio buffers. Since the server is completely untrusted, we cannot provide any isolation for the client's data. This is indeed an inherent problem to any I/O sharing systems, and not specific to Rio.

Energy use by Rio: Using an I/O device remotely via wireless obviously incurs much more energy consumption than using a local one. The device file boundary used by Rio is reasonably abstract that most of the energy use by Rio comes from transporting the I/O data. Due to the space limitation, we are not able to elaborate the energy optimizations for Rio. Rather we note that most of the performance optimizations by Rio, e.g., those described in §4 lead to more efficient use of the wireless and therefore to reduced energy consumption. We also note that the paramount quest to reduce latency also rules out the use of standard 802.11 powersaving mode with I/O sharing. On the other hand, many known techniques that trade a little latency for much more efficient use of wireless can benefit Rio, e.g., data compression [51] and μPM [52].

Supporting iOS: iOS also uses device files and hence can be supported in Rio. Sharing I/O devices between iOS systems should require similar engineering effort reported in this paper for sharing I/O devices between Android systems. However, sharing I/O devices between iOS and Android systems require potentially non-trivial engineering effort, mainly because these two systems have different I/O stack components and hence different I/O device API.

11. REFERENCES

- [1] Android IP Webcam application. https://play.google.com/store/apps/ details?id=com.pas.webcam&hl=en.
- [2] Android Wi-Fi Speaker application. https://play.google.com/store/apps/ details?id=pixelface.android.audio&hl=en.
- [3] MightyText application. http://mightytext.net.
- [4] Miracast. https://www.wifi.org/sites/default/files/uploads/wp_ Miracast_Industry_20120919.pdf.
- [5] A. Amiri Sani, K. Boos, S. Qin, and L. Zhong. I/O Paravirtualization at the Device File Boundary. to Appear in Proc. ACM ASPLOS, 2014.
- [6] Rio Project Homepage (including a video demo). http://www.ruf.rice.edu/~mobile/rio.html.
- [7] Kai Li. Ivy: A shared virtual memory system for parallel computing. In Proc. 1988 Int. Conf. Parallel Processing, volume 2, pages 94–101, 1988.
- [8] Gary Scott Delp. The architecture and implementation of memnet: a high–speed shared-memory computer communication network. 1988.
- [9] Daniel Lenoski, James Laudon, Kourosh Gharachorloo, Anoop Gupta, and John Hennessy. The directory-based cache coherence protocol for the DASH multiprocessor, volume 18. ACM, 1990.
- [10] John B. Carter, John K. Bennett, and Willy Zwaenepoel. Implementation and Performance of Munin. In Proc. ACM SOSP.
- [11] Songnian Zhou, Michael Stumm, Kai Li, and David Wortman. Heterogeneous distributed shared memory. *Parallel and Distributed Systems*, *IEEE Transactions on*, 3(5):540–554, 1992.
- [12] Ioannis Schoinas, Babak Falsafi, Alvin R Lebeck, Steven K Reinhardt, James R Larus, and David A Wood. *Fine-grain access control for distributed shared memory*, volume 29. ACM, 1994.
- [13] ARM. Architecture Reference Manual, ARMv7-A and ARMv7-R edition. ARM DDI, 0406A, 2007.
- [14] Ryan Woodings and Manoj Pandey. WirelessUSB: a Low Power, Low Latency and Interference Immune Wireless Standard. In Proc. IEEE Wireless Communications and Networking Conference (WCNC), 2006.
- [15] Linux ksocket.
- http://ksocket.sourceforge.net/.
- [16] Texas Instruments. Architecture Reference Manual, OMAP4430 Multimedia Device Silicon Revision 2.x. SWPU231N, 2010.
- [17] Android ION Memory Allocator. http://lwn.net/Articles/480055/.
- [18] Applications for taking self photos.

http://giveawaytuesdays.wonderhowto.com/ inspiration/10-iphone-and-android-appsfor-taking-self-portraits-0129658/.

- [19] http://www.theverge.com/2011/06/09/ google-voice-skype-imessage-and-thedeath-of-the-phone-number/.
- [20] R. Raskar, J. Tumblin, A. Mohan, A. Agrawal, and Y. Li. Computational Photography. In *Proc. STAR Eurographics*, 2006.
- [21] Lu Yuan, Jian Sun, Long Quan, and Heung-Yeung Shum. Image Deblurring with Blurred/Noisy Image Pairs. ACM Transactions on Graphics (TOG), 26(3):1, 2007.
- [22] Bennett Wilburn, Neel Joshi, Vaibhav Vaish, Eino-Ville Talvala, Emilio Antunez, Adam Barth, Andrew Adams, Mark Horowitz, and Marc Levoy. High Performance Imaging Using Large Camera Arrays. ACM Transactions on Graphics (TOG), 24(3):765–776, 2005.
- [23] Sung Cheol Park, Min Kyu Park, and Moon Gi Kang. Super-Resolution Image Reconstruction: a Technical Overview. *IEEE Signal Processing Magazine*, 20(3):21–36, 2003.
- [24] 802.11ac: The Fifth Generation of Wi-Fi. In Cisco White Paper, 2012.
- [25] Wireless LAN at 60 GHz IEEE 802.11ad Explained. In *Agilent White Paper*.
- [26] R.W. Scheifler and J. Gettys. The X window system. ACM Transactions on Graphics, 5(2), 1986.
- [27] R.A. Baratto, L. Kim, and J. Nieh. Thinc: A remote display architecture for thin-client computing. In *Proc. ACM SOSP*, 2004.
- [28] B.C. Cumberland, G. Carius, and A. Muir. Microsoft Windows NT Server 4.0, Terminal Server Edition: Technical Reference. Microsoft Press, 1999.
- [29] T. Richardson, Q. Stafford-Fraser, K.R. Wood, and A. Hopper. Virtual network computing. *IEEE Internet Computing*, 1998.
- [30] Citrix Metaframe. http://www.citrix.com.
- [31] Brian K. Schmidt, Monica S. Lam, and J. Duane Northcutt. The interactive performance of slim: A stateless, thin-client architecture. In *Proc. ACM* SOSP, 1999.
- [32] Network File System. http: //etherpad.tools.ietf.org/html/rfc3530.
- [33] A.P. Rifkin, M.P. Forbes, R.L. Hamilton, M. Sabrio, S. Shah, and K. Yueh. Rfs architectural overview. In *Proc. USENIX Conference*, 1986.
- [34] P.J. Leach and D. Naik. A common internet file system (cifs/1.0) protocol. Draft, Network Working Group, IETF, 1997.
- [35] Web services on devices: Devices that are

controlled on the network. http://msdn.microsoft.com/en-us/library/ windows/desktop/aa826001(v=vs.85).aspx.

- [36] A. Hari, M. Jaitly, Y.J. Chang, and A. Francini. The switch army smartphone: Cloud-based delivery of USB services. In *Proc. ACM MobiHeld*, 2011.
- [37] Digi International: AnywhereUSB. http://www. digi.com/products/usb/anywhereusb.jsp.
- [38] USB Over IP. http://usbip.sourceforge.net/.[39] Wireless USB.
 - http://www.usb.org/wusb/home/.
- [40] Intel WiDi. http://www.intel.com/content/ www/us/en/architecture-andtechnology/intel-wireless-display.html.
- [41] Dropcam. https://www.dropcam.com/.
- [42] T. Das, P. Mohan, V. Padmanabhan, R. Ramjee, and A. Sharma. PRISM: Platform for remote sensing using smartphones. In *Proc. ACM MobiSys*, 2010.
- [43] Jason Flinn. Cyber foraging: Bridging mobile and cloud computing. Synthesis Lectures on Mobile and Pervasive Computing, 2012.
- [44] Rajesh Krishna Balan, Darren Gergle, Mahadev Satyanarayanan, and James Herbsleb. Simplifying cyber foraging for mobile devices. In *Proc. ACM MobiSys*, 2007.
- [45] Eduardo Cuervo, Aruna Balasubramanian, Dae-ki Cho, Alec Wolman, Stefan Saroiu, Ranveer Chandra, and Paramvir Bahl. Maui: making smartphones last longer with code offload. In *Proc. ACM MobiSys*, 2010.
- [46] Mark S Gordon, D Anoushe Jamshidi, Scott Mahlke, Z Morley Mao, and Xu Chen. Comet: code offload by migrating execution transparently. In *Proc. OSDI*, 2012.
- [47] Privilege escalation using NVIDIA GPU driver bug. http:

//www.securelist.com/en/advisories/50085.
[48] Privilege escalation using DRM/Radeon GPU

driver bug. https://lkml.org/lkml/2010/1/18/106.

- [49] Michael M Swift, Brian N Bershad, and Henry M Levy. Improving the reliability of commodity operating systems. In Proc. ACM SOSP, 2003.
- [50] Ruslan Nikolaev and Godmar Back. VirtuOS: An Operating System with Kernel Virtualization. In *Proc. ACM SOSP*, 2013.
- [51] Kenneth C Barr and Krste Asanović. Energy-aware lossless data compression. In Proc. ACM MobiSys, 2003.
- [52] Jiayang Liu and Lin Zhong. Micro power management of active 802.11 interfaces. In Proc. ACM MobiSys, 2008.