Xinyu Lei, Xiaofeng Liao Senior Member, IEEE, and Yonghong Xiong

Abstract—In this paper, we first provide a spanning tree (ST)-based centralized group key agreement protocol for unbalanced mobile Ad Hoc networks (MANETs). Based on the centralized solution, a local spanning tree (LST)-based distributed protocol for general MANETs is subsequently presented. Both protocols follow the basic features of the HSK scheme: 1) H means that a hybrid approach, which is the combination of key agreement and key distribution via symmetric encryption, is exploited; 2) S indicates that a ST or LSTs are adopted to form a connected network topology; and 3) K implies that the extended Kruskal algorithm is employed to handle dynamic events. It is shown that the HSK scheme is a uniform approach to handle the initial key establishment process as well as all kinds of dynamic events in group key agreement protocol for MANETs. Additionally, the extended Kruskal algorithm enables to realize the reusability of the precomputed secure links to reduce the overhead. Moreover, some other aspects, such as the network topology connectivity and security, are well analyzed.

Index Terms—hybrid, spanning tree, extended Kruskal algorithm, group key agreement, MANETs

1 INTRODUCTION

Mobile Ad Hoc networks (MANETs) are currently deployed in many areas ranging from military, emergency, rescue mission to other collaborative applications for commercial use. The rapidly growing application of MANETs heightens the security concerns of such networks. Designing secure and efficient group key agreement protocols for MANETs has attracted significant attention. A group key agreement protocol enables a group of participants to communicate over untrusted, open networks to come up with a common secret value called a *session key*. Theoretically, group key establishment is more efficient than pairwise key establishment as the communicating nodes do not waste resources every time they wish to communicate with another device.

Most group key agreement protocols are based on generalization of the two-party Diffie-Hellman (DH) [1] protocol. It is proposed by Imgemarsson et al. [2] the first group key agreement protocol. A more efficient BD protocol, which requires only two rounds by using a ring structure of participants, is introduced in [3]. Subsequently, Steiner et al. [4] provides a serial of GDH protocols which are called the natural extension of the original DH protocol. Hypercube protocol is introduced in [5] in which the participants are arranged in a logical hypercube. Beside the above *static protocols*, particular attention is paid to design *dynamic protocols* which are capable of handling the membership changes. As a typical example of dynamic protocols, TGDH [6] protocol employs tree structure, in which any node can compute the group key if it knows all the keys in its copath. Unfortunately, this requirement makes the protocol quite expensive in storage and computation. Barus et al. [7] presents BDS protocol which is also based on tree structure. It is the only one that makes use of the parings and ternary trees. There have been a tremendous amount of dynamic group key agreement protocols [8]–[17]. One may refer to [18] for a detailed survey.

Most of the above traditional dynamic protocols are efficient for wired networks but they cannot be directly applied to MANETs because of dynamic and multi-hop nature of mobile nodes. Indeed, most protocols for wired networks have assumed that the communication cost between any pair of group members is one unit, which is not practical in wireless multi-hop MANETs. In contrast, unlike wired networks, the nodes in a MANETs are energy constrained (often powered by batteries) with limited storage and the usage of wireless communication implies a limited bandwidth. As a result, the nodes in MANETs have limited communication, computation, and storage ability. In addition, the global broadcast in MANETs is probably infeasible in MANETs. The membership changes rapidly due to the high mobility of nodes. Moreover, the mobile nodes lack pre-shared knowledge, and the multi-hop wireless links are vulnerable. As a consequence, it remains challenging to design group key agreement protocol in MANETs.

1.1 Related Work

In recent few years, some group key agreement protocols using certain structures, e.g., tree or cluster, have shown their superiorities in designing group key agreement protocol in MANETs. They are referred to as *hierarchical protocols* in this paper.

Xinyu Lei, Xiaofeng Liao, and Yonghong Xiong are with the State Key Lab. of Power Transmission Equipment & System Security and New Technology, College of Computer Science, Chongqing University, Chongqing 400044, P. R. China. E-mail: xy-lei@qq.com, xfliao@cqu.edu.cn, xiongyonghong_cqu@163.com.

Regarding to the tree-based protocols, a ST network structure is employed in AT-GDH protocol [19], which realizes that all communications are based on one-hop transmission. But the protocol requires too much exponentiations to derive a common session key which is not computationally efficient in the mobile environment.

The seminal cluster-based group key agreement protocol is first proposed in [20], and then further developed in [21]-[25]. The concept of connected dominating set is introduced in [20] to handle key agreement protocol. However, the protocol is inefficient to handle dynamic events. There are a few proposals for key agreement protocols by means of using pairing [21], [23], [26]. The protocol in [26] exploit the concept of *virtual back*bone node with leaf nodes as participants. Unlike [26], the internal nodes in [21], [23] are also participants. The pairing-based protocols, however, are computationintensive which impedes their application in MANETs. Based on AT-GDH, it is presented in [22] a solution which employs BD protocol within each cluster and invokes AT-GDH protocol by employing a ST of sponsors. Unfortunately, this protocol is static and handling dynamic events are not easy for this scheme. Impressively, a hybrid HP-1 protocol is presented in [25]. After the cluster construction, the BD algorithm is invoked to generate the session key within the cluster, and then the root node generates a random session key and sends it to other nodes via the established secure links. It is shown that the HP-1 protocol is very efficient, since it makes use of a hierarchical structure to manage the dynamic events, and employs the symmetric encryption algorithm to distribute the session key from the root node to other nodes. Different with the previous work, the HP-1 protocol takes advantage of the symmetric encryption algorithm which is regarded to be more efficient than the asymmetric encryption algorithm. A detailed survey of the cluster-based algorithms can be found in [27].

After having an overview of these existing hierarchical protocols, especially the cluster-based protocols, main notable merits are identified as follows.

- A hierarchical structure is adopted to handle the dynamic events efficiently.
- A hybrid encryption is employed. This approach can reduce the computation overhead, and therefore, it is quite suitable for MANETs with resourceconstrained mobile nodes.

We also identifies some common drawbacks in these existing hierarchical protocols.

- Clustering method is not easy to handle certain member events, such as a cluster head node leaving from the network. More precisely, it is rather costly to use clustering method to deal with the situation that several cluster head nodes leaving from the network at the same time.
- Distinct complex algorithms should be carefully designed for handling different kinds of dynamic events. Intuitively, a better approach is to use one

uniform algorithm to deal with all these events.

In this paper, we aim to design a group key agreement scheme which inherits the above merits and overcomes the above drawbacks.

1.2 Contributions

We regard the main contributions of this paper as fivefold.

- 1) The weight function is introduced which jointly considers high communication efficiency and energy balance.
- 2) Hybrid encryption technique applies the symmetric encryption algorithm which is regarded to be more efficient than asymmetric encryption algorithm.
- 3) The extended Kruskal algorithm is very efficient to handle dynamic events. All kinds of dynamic events are well addressed by only one uniform algorithm, whereas other approaches always involve in designing several sophisticated algorithms to handle different kinds of dynamic events, e.g., [25].
- 4) The extended Kruskal algorithm enables to realize the reusability of the precomputed secure links, and thus reduces the overhead.
- 5) There is no global broadcast in the proposed protocols. That is to say, all transmissions are based on one-hop transmission.

1.3 Organization

The remainder of the paper proceeds as follows. Section 2 provides the centralized spanning tree (ST)-based protocol. The distributed local spanning tree (LST)-based protocol is described in Section 3. In Section 4, some properties of the network topology are theoretically studied. The protocol properties and security are analyzed in Section 5 and Section 6, followed by Section 7 which summarizes the paper.

2 THE CENTRALIZED ST-BASED PROTOCOL

In hierarchical group key agreement protocols, the management of the topology, tree or cluster, can be either centralized or distributed. In the first approach, a member of the group is responsible for the topology maintenance. While the second approach involves all group members in the topology maintenance. Remarkably, the words "centralized" and "distributed" are in terms of the topology maintenance process. In this section, a centralized solution for a special kind of MANETs is constructed. This solution paves a way for better understanding the distributed solution for general MANETs.

In some applications, MANETs can be regarded as unbalanced networks which consist of many resourceconstrained mobile nodes called *normal nodes* and a powerful node called *leader node* with less restriction. We refer to this kind of MANETs as *unbalanced* MANETs. Shown in Fig. 1 is an example of unbalanced MANETs, where a tank serves as a leader node and many soldiers

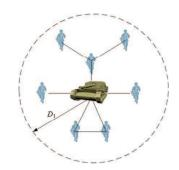


Fig. 1. An example of unbalanced MANETs.

work as normal nodes to collect useful battlefield information and transmit it to the tank. Another example is urban vehicular ad hoc networks. It can be regarded as unbalanced MANETs where city central base station works as a leader node and many vehicles act as normal nodes.

We formalize the assumptions of unbalanced MANETs as follows.

- A1) The leader node covers all normal nodes.
- A2) All normal nodes are homogeneous with an identical transmission range.

According to Assumption *A*1, the leader node can transmit message to all normal nodes directly, whereas that normal nodes transmit message to the leader node should rely on mediate nodes. Mathematically, the transmission range of nodes is defined as

$$D_i = \begin{cases} d_{\text{leader}} \ge \max\{d_{11}, \dots, d_{1n}\}, \text{ if } i = 1\\ d_{\text{normal}}, \text{ if } i = 2, \dots, n \end{cases}$$

where d_{ij} denotes the physical distance between node v_i and node v_j . V is the set of participant nodes in network, n = |V| is the number of nodes in V, and (v_i, v_j) is the edge that connects node v_i and node v_j . A unique ID is assigned to each node. For notational simplicity, $ID(v_i) = i$.

Definition 1. (Directly Connected Relationship): Node v_i has directly connected relationship with node v_j , if node v_i can directly transmit message to node v_j , i.e., $d_{ij} < D_i$, denoted as $v_i \rightarrow v_j$. It follows that $v_i \leftrightarrow v_j$, if and only if $v_i \rightarrow v_j$ and $v_i \leftarrow v_j$.

Definition 1 and Assumption A1 yield $v_1 \rightarrow v_i$, $\forall i \in \{2, ..., n\}$. And it follows that $v_i \rightarrow v_j$, where $i \neq j$ and i, j > 1, if and only if $v_i \leftarrow v_j$. That is to say, the connection between two normal nodes must be bidirectional.

2.1 Fundamental Procedures

2.1.1 Topology Construction

Normal nodes own the ability of *local broadcast*, i.e., a node can broadcast information to its one-hop away neighbor nodes.

Algorithm 1 Procedure T-C (Topology Construction)

- 1: Each node locally broadcasts a Hello Message, which contains its unique ID;
- Each node sends an ID Message which contains its ID and its neighbors' IDs to the leader node. In this way, the leader node constructs the network topology.

2.1.2 Design and Calculation of Weight Function

A weight function is introduced to jointly consider high communication efficiency and energy balance. For this purpose, normal node should send extra information (called a Weight Message), which contains the position and power available of the node, to the leader node. As an example, the weight function can be designed as

$$W_{ij} = f(d_{ij}, PA_i, PA_j) = \begin{cases} +\infty, \text{ if } d_{ij} > d_{\text{normal}}, \\ M + \alpha \cdot d_{ij} - \beta \cdot \min\{PA_i, PA_j\}, \text{ if } d_{ij} \le d_{\text{normal}}, \end{cases}$$

where W_{ij} represents the weight of edge (v_i, v_j) , and PA_i (PA_j) represents the power available of node v_i (v_j) . α and β are the ratio parameters. A large constant M is selected, such that $M + \alpha \cdot d_{ij} - \beta \cdot \min\{PA_i, PA_j\} > 0$.

Note that the smaller W_{ij} of an edge, the higher probability it will be selected in the ST (see the extended Kruskal algorithm for the detailed reason). If $d_{ij} > d_{\text{normal}}$, or equivalently, v_i and v_j are disconnected in network topology, set $W = +\infty$. If $d_{ij} < d_{\text{normal}}$, to construct a communication efficient ST, W_{ij} should be an increasing function of d_{ij} , as communication power consumption is, in general, of the form $c \cdot d^r$, r > 2, i.e., a strictly increasing function of the Euclidean distance. On the other hand, W_{ij} should be a decreasing function of $\min\{PA_i, PA_i\}$. As a result, an edge that connects two energy-rich nodes has higher probability to be selected in the ST. There are three points worth mentioning here. The first is the ratio parameters, i.e., α and β , should be carefully determined according to the requirements of practical applications. Second, we only do a qualitative analysis of how to design the weight function f by considering only two factors. It is notable that, if required, other factors can also be taken into consideration. The third one is that, if necessary, the weight function can be designed as any nonlinear function which follows our aforementioned qualitative analysis. The procedure to calculate weight for each edge is described below.

A	lgorithn	ι 2	Procec	lure	C-W	(<i>Calculate</i>	Weight)
---	----------	-----	--------	------	-----	--------------------	---------

- 1: Each normal node sends a Weight Message to the leader node;
- 2: The leader node calculates the weight for each edge according to a predefined weight function *f*.

2.1.3 ST Construction

After the execution of **Procedure T-C** and **Procedure C-***W*, the leader node can obtain the network topology and weight of each edge, on the basis of which the leader node can construct a ST by using Kruskal algorithm [28] or Prim algorithm [29]. However, the topology of the constructed ST is unknown to normal nodes in the network. Given this, the ST needs to be further constructed among these normal nodes in the network. We assume that the leader node has constructed a ST. Below is the procedure to construct the ST among the normal nodes.

Algorithm 3 Procedure S-C (ST Construction)

- 1: The leader node transmits neighbors' IDs (called a Notification Message) to each normal node in the constructed ST. In this way, each normal node is aware of which nodes are its neighbors in the constructed ST;
- 2: For each edge in the ST, two nodes perform a twoparty public key exchange algorithm, e.g., DH protocol [1], to generate a pair of key. Evidently, an edge in the ST implies a pairwise public key establishment process, and all of them are executed simultaneously.

The edges which have performed the public exchange algorithm are referred as *secure links*, and the generated key is referred as *secure link key*. When the pairwise public key establishment is finished, two adjacent nodes in the ST can communicate by using a symmetric encryption algorithm with the secure link key. If we treat the leader node as the root node, then the ST forms a hierarchical tree structure, in which the internal nodes have secure links with their father nodes and their children nodes, and the leaf nodes only have secure links with their father nodes.

2.1.4 Session Key Distribution

After the execution of **Procedure S-C**, a ST has been constructed among all normal nodes. Next, we describe **Procedure S-K-D**.

Algorithm 4 Procedure S-K-D (Session Key Distribution)

- 1: The leader node generates a random session key, drawn uniformly from the key space, and sends to its children in the ST encrypted by their secure link key using any symmetric algorithm, e.g., AES or DES (see [30]);
- 2: All of the one-hop children of the leader node in the first level of the ST decrypt the encrypted message and recover the session key;
- 3: Each child node reencrypts the recovered session key with the secure link key of its children, and then sends the encrypted message to its children;
- 4: Repeat Step 3 until all of the leaf nodes in the ST are reached.

2.1.5 Topology Maintenance

Definition 2. (Node Event, denoted as η):

- 1) A Node Adding Event occurs when a single or a group of nodes join the network topology;
- 2) A Node Deleting Event occurs when a single or a group of nodes leave the network topology or are forced to leave.

Different with some related literatures, we unify the definition of a single node adding (deleting) event and a group node adding (deleting) event. With this definition, a membership change can represented by a node event.

Definition 3. (*Edge Event, denoted as* ε):

- 1) An Edge Adding Event occurs when a single or a group of edges are added to the network topology;
- 2) An Edge Deleting Event occurs when a single or a group of edges are deleted from the network topology.

Frequently, an edge event arises from the high mobility of the nodes. The session key should be updated if any node event occurs. But it is not necessary to update the session key if only edge event occurs.

Definition 4. (Topology G_k): The topology, $G_k(k = 0, 1, ...)$, is an undirected graph $G_k = (V_k, G_k)$, where V_k is all the nodes in the network after the occurrence of kth node event, and $E_k = \{(v_i, v_j) : v_i \leftrightarrow v_j\}$. In particular, G_0 is the initial network topology with no node event occurs.

Our approach to maintain a connected ST is inspired by the basic idea of the original Kruskal algorithm. It is referred to as *extended Kruskal algorithm*. After the usage of extended Kruskal algorithm in topology G_k , a connected ST G_k^+ can be derived. Hence, we have the following definition.

Definition 5. (Topology G_k^+): The topology, $G_k^+(k = 0, 1, ...)$, is a connected ST $G_k^+ = (V_k^+, E_k^+)$, where $V_k^+ = V_k$, and E_k^+ denotes all the secure links which have been constructed after the extended Kruskal algorithm is applied.

Definition 6. (Topology G_k^-): The topology, $G_k^-(k = 0, 1, ...)$, is an undirected graph $G_k^- = (V_k^-, E_k^-)$, where $V_k^- = V_k$, and E_k^- denotes all the secure links which have been constructed in G_{k-1}^+ . In particular, G_0^- is a graph with isolated nodes.

With the above terminologies, the evolution of the network topology can be formally described as: after the occurrence of *k*th node event, the leader node reconstructs topology G_k and G_k^- . Generally, G_k^- is a separated graph. Then, the extended Kruskal algorithm is employed to construct a new connected ST G_k^+ based on G_k^- . The procedure to construct G_k^+ based on G_k^- is elaborated in **Procedure T-M**.

Remark 1. 1) The original Kruskal algorithm starts with *n* isolated nodes, each node is treated as a separated partial tree. The above algorithm is referred to as the extended Kruskal algorithm because it may start with a graph where several edges have been selected, and each connected component is treated as a partial tree. **Algorithm 5 Procedure T-M** (Topology Maintenance) (The Extended Kruskal Algorithm)

- 1: If G_k^- is disconnected, without loss of generality, we assume that G_k^- is separated into p partial trees. Based on p partial trees, in each step, select the minimum previously unselected edge to connect two separated partial trees, two partial trees merge into one.
- 2: Repeat the above step until there is only one partial tree. And finally, we get a new ST G_k^+ .
- The extended Kruskal algorithm unifies the processes of constructing the initial ST and maintaining a ST. In particular, k = 0 denotes the initial key establishment process. In the initial key establishment process, the leader node constructs G₀ and G₀⁻. G₀⁻ is treated as a graph with isolated nodes, in which case the extended Kruskal algorithm reduces to the original Kruskal algorithm, and G₀⁻ is exactly a minimum ST (MST) in G₀.
- The extended Kruskal algorithm preserves the recomputed secure links in G⁺_k, and thus reduces the computation and communication overhead to construct new secure links.

2.2 The Completed Centralized Protocol

The Centralized Protocol

- Step 1: After the occurrence of *k*th node event $\eta_k(k = 0, 1, ...)$, the leader node invokes **Procedure T-C** to construct the topology G_k and G_i^- ;
- Step 2: The leader node invokes **Procedure C-W** to update the weight for each edge in G_k^- ;
- Step 3: If G_k^- is connected, then set $G_k^+ = G_k^-$, go to Step 6;
- Step 4: If G_k^- is disconnected, the leader node invokes **Procedure T-M** to construct a new ST G_k^+ based on G_k^- in G_k ;
- Step 5: The leader node invokes **Procedure S-C** to construct the ST G_k^+ among all normal nodes;
- Step 6: Based on G_k^+ , the leader node invokes **Procedure S-K-D** to update a session key.
- **Remark 2.** 1) The weight is updated every time when a node event occurs, which implies that the weight is time-variant.
- 2) k = 0 denotes the initial key establishment process, in which the extended Kruskal algorithm reduces to the original Kruskal algorithm. In this case, the leader node may alternatively employ Prim algorithm to construct a MST. It is shown that the Kruskal algorithm is appropriate for a sparse graph, whereas it is better to use the Prim algorithm for a dense graph.
- 3) $G_k^+(k = 1, 2, ...)$ is not necessarily a MST in G_k .
- Between two node events, there may be several edge events which may also destroy the connectivity of G⁻_k.

Other existing hierarchical protocols are difficult to handle the occurrence of edge events. Fortunately, our algorithm is capable of addressing this situation efficiently. In **Procedure T-C**, the leader node considers both node events and edge events which may lead to the topology change, and then reconstructs G_k and G_k^- .

3 THE DISTRIBUTED LST-BASED PROTOCOL

The above centralized protocol is appropriate for unbalanced MANETs which owns many strict assumptions. In this section, we relax these strict assumptions and let all of the nodes in MANETs be homogeneous with limited abilities and resources. Our goal is to design a group key agreement protocol in a general MANETs environment without making additional assumptions on the availability of any supporting infrastructure. We assume that all nodes in MANETs are identical, the transmission range of all nodes is denoted as d_{max} .

Definition 7. (Topology \overline{G}_k): The topology, $\overline{G}_k(k = 0, 1, ...)$, is an undirected graph $\overline{G}_k = (\overline{V}_k, \overline{E}_k)$, where \overline{V}_k is all the nodes in the network after the occurrence of kth node event, and $\overline{E}_k = \{(v_i, v_j) : d_{ij} \leq d_{\max}, v_i, v_j \in \overline{V}_k\}$ is the edge set of \overline{G}_k . In particular, \overline{G}_0 is the initial network topology with no node event occurs.

Definition 8. (Neighborhood Subgraph): $N^i(\overline{G}_k)$ is the set of nodes that node v_i has directly connected relationship in \overline{G}_k , i.e., $N^i(\overline{G}_k) = \{v_j \in \overline{V}_k : d_{ij} \leq d_{\max}\}$. For an arbitrary node $v_i \in \overline{V}_k$, let $\overline{G}_k^i = (\overline{V}_k^i, \overline{E}_k^i)$ be the induced subgraph of \overline{G}_k such that $\overline{V}_k^i = N^i(\overline{G}_k)$. $\overline{G}_k^i = (\overline{V}_k^i, \overline{E}_k^i)$ is called the neighborhood subgraph of node v_i .

For a node v_i , in its neighborhood subgraph \overline{G}_k^i , it satisfies Assumption A1 that we formalized for the centralized protocol. Because of this, each node can be treated as a *local leader node* in its neighborhood subgraph. Our solution, inspired by [31], is that each node constructs and maintains its LST in its neighborhood subgraph. Let LST_k^i denote the constructed LST in \overline{G}_k^i . Then, the superposition of $LST_k^i(i = 1, ..., n)$ forms the topology \overline{G}_k^+ .

Definition 9. (Topology \overline{G}_k^+): The topology \overline{G}_k^+ (k = 0, 1, ...), is a subgraph of \overline{G}_k , $\overline{G}_k^+ = (\overline{V}_k^+, \overline{E}_k^+)$, where $\overline{V}_k^+ = \overline{V}_k$, and \overline{E}_k^+ denotes the superposition of edges in LST_k^i (i = 1, ..., n) for all nodes in \overline{G}_k . The word "superposition" means that an edge $e \in \overline{E}_k^+$, if and only if $e \in LST_{k'}^i$, $\exists i \in \{1, ..., n\}$.

The Distributed Protocol

Step 1: After the occurrence of *k*th node event $\eta_k(k = 0, 1, ...)$, each local leader node locally broadcasts a Hello Message. The Hello Message should contain its unique ID. In this way, the leader node constructs the topology of its neighborhood subgraph;

- Step 2: Each local leader node locally broadcasts a Weight Message, which is subsequently applied to calculate the weight of each edge in its neighborhood subgraph;
- Step 3: Each local leader node invokes **Procedure T-M** to maintain a LST, the LST in \overline{G}_k^i is denoted as LST_k^i . Then, the superposition of $LST_k^i(i = 1, ..., n)$ forms the topology \overline{G}_k^+ ;
- Step 4: Construct \overline{G}_k^+ in the network. The construction process is similar to **Procedure S-C**;
- Step 5: A randomly selected node generates a new session key and distributes it based on \overline{G}_k^+ . The distribution process is similar to **Procedure S-K-D**.

Remark 3. Compared with the centralized protocol, there are several subtle differences in the distributed one.

- In Step 3, the original one global leader node is replaced by several local leader nodes. The extended Kruskal algorithm is performed by several local leader nodes in a distributed way. Consequently, a node event may cause several local leader nodes to reconstruct their LSTs in the distributed protocol, whereas there is only one reconstruction of the ST in the centralized protocol.
- In Step 3, the topology \overline{G}_k^+ may not be a ST. In general, \overline{G}_k^+ is a connected graph with several redundant secure links. See Theorem 1 for the connectivity proof.
- In Step 5, it is clear that a connected graph G_k^+ can also ensure the distribution of session key. If a node receives several encrypted session key messages from different nodes, it only forwards the session key the first time it receives the message.

The verbal description of the above protocol is as follows. After the occurrence of a node event, each local leader node in the network reconstructs a LST in its neighborhood subgraph independently using the extended Kruskal algorithm which is similar to the centralized protocol. Once $LST_k^i (i = 1, 2, ...)$ are reconstructed, a new connected graph \overline{G}_k^+ is derived based on which a new session key is distributed via secure links.

4 PROPERTIES OF THE TOPOLOGY \overline{G}_k^+

In Remark 3, \overline{G}_k^i is claimed to be a connected graph. The proof is given below.

Definition 10. (Network Connectivity): For any two nodes $v_i, v_j \in V(G)$, node v_i is said to be connected to node v_j (denoted as $v_i \Leftrightarrow v_j$) if there exists a path $(v_i = w_0, \ldots, w_m = v_j)$ such that $w_j \leftrightarrow w_{j+1}$, $j = 0, \ldots, m-1$, where $w_k \in V(G)$, $k = 0, \ldots, m$. It follows that if $u \Leftrightarrow v$ and $u \Leftrightarrow w$, then $v \Leftrightarrow w$.

Lemma 1. For any two nodes $v_p, v_q \in \overline{V}_k$, if $v_p, v_q \in LST_k^i$, *i.e.*, v_p, v_q are on an identical ST, then $v_p \Leftrightarrow v_q$.

Lemma 2. For any two nodes $v_p, v_q \in \overline{V}_k$, if $d_{pq} < d_{\max}$, then $v_p \Leftrightarrow v_q$.

Proof: If $d_{pq} < d_{\max}$, it is obvious that $v_p \in N^q(\overline{G}_k)$, then $v_p, v_q \in LST_k^q$. It holds from Lemma 2 that $v_p \Leftrightarrow v_q$.

Theorem 1. \overline{G}_k^+ preserves the connectivity of \overline{G}_k , i.e., \overline{G}_k^+ is connected if \overline{G}_k is connected.

Proof: Suppose that $\overline{G}_k = (\overline{V}_k, \overline{E}_k)$ is connected. For any two nodes $v_p, v_q \in \overline{V}_k$, there exists at least one path $(v_p = w_0, \ldots, w_m = v_q)$ from v_p to v_q , where $(w_i, w_{i+1}) \in \overline{E}_k$, $i = 0, \ldots, m-1$ and $d(w_i, w_{i+1}) \leq d_{\max}$. Since $w_i \Leftrightarrow w_{i+1}$, by Lemma 2, we have $v_p \Leftrightarrow v_q$.

 w_{i+1} , by Lemma 2, we have $v_p \Leftrightarrow v_q$. Theorem 1 ensures that \overline{G}_k^+ is a connected graph. However, the topology \overline{G}_k^+ may not be a ST, there may be several redundant secure links in \overline{G}_k^+ .

The superposition of $LST_k^i(i = 1, ..., n)$ forms the topology \overline{G}_k^+ . If all of $LST_k^i(i = 1, ..., n)$ are LMSTs, we say that the topology \overline{G}_k^+ is *derived under LMST*.

Theorem 2. *i)* If network topology \overline{G}_k is a ST, the extended Kruskal algorithm is applied in a distributed way to derive \overline{G}_k^+ . Then \overline{G}_k^+ is exactly a MST in \overline{G}_k .

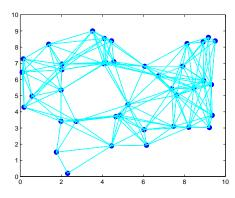
ii) If $d_{\max} \ge \max\{d_{ij}\}$, where i, j = 1, ..., n, or equivalently, the network topology \overline{G}_k is a complete graph, and the corresponding \overline{G}_k^+ is derived under LMST, then \overline{G}_k^+ is exactly a MST in \overline{G}_k .

Proof: For i), according to Theorem 1, \overline{G}_k^+ preserves the connectivity of \overline{G}_k . Since \overline{G}_k is a ST, which yields $\overline{G}_k^+ = \overline{G}_k$. It holds that \overline{G}_k^+ is exactly the MST in \overline{G}_k .

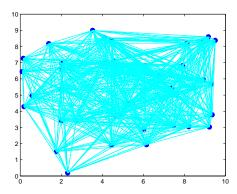
For ii), if the network topology is a complete graph, we have $\overline{G}_k^i = \overline{G}_k$, $\forall i \in \{1, 2, ...\}$. Since the corresponding \overline{G}_k^+ is derived under LMST, which yields LST_k^i is the MST in \overline{G}_k , $\forall i \in \{1, 2, ...\}$. Since \overline{G}_k^+ is the superposition of $LST_k^i(i = 1, ..., n)$, we have \overline{G}_k^+ is exactly a MST in \overline{G}_k .

The second part of Theorem 2 is confirmed by Fig. 2(f). Theorem 2 theoretically answers the question that under what conditions, a MST can be derived in the network topology. However, in general, the distributed protocol will derive a graph with several redundant edges. Let d_{low} be the minimum value of d_{max} , such that G_k is a connected graph. Let $d_{upper} = max\{d_{ij}\},\$ where i, j = 1, ..., n. It is shown from simulation that if \overline{G}_k^{+} is derived under LMST, with the increasing of the transmission range $d_{\max} \in [d_{\text{low}}, d_{\text{upper}}]$, the number of redundant edges in \overline{G}_k^+ is first increasing and then decreasing on average, as shown in Fig. 2. A large d_{max} generates a dense graph, whereas a small d_{max} generates a sparse graph. More specifically, if $d_{\text{max}} > d_{\text{upper}}$, then \overline{G}_k is a complete graph and the corresponding \overline{G}_k^+ is exactly a MST. That is to say, there are no redundant edge in \overline{G}_k^+ , as shown in Fig. 2(f).

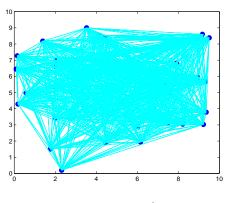
It is evident that the redundant secure links will accelerate the key distribution process, whereas it requires more communication and computation overhead to construct them. Generally, according to Theorem 2, LST_k^i (i = 1, ..., n), where k = 1, 2, ..., may not be a



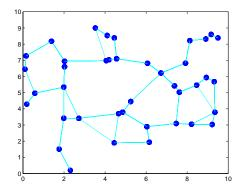
(a) The network topology G_k^+ , $d_{\max} = 4$



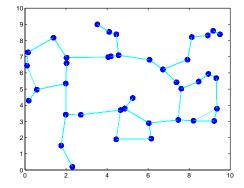
(c) The network topology G_k^+ , $d_{\max} = 7$



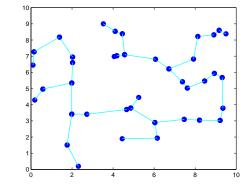
(e) The network topology G_k^+ , $d_{\max} = 10$



(b) The corresponding \overline{G}_k^+ derived under LMST, $d_{\max}=4$



(d) The corresponding \overline{G}_k^+ derived under LMST, $d_{\text{max}}=7$



(f) The corresponding \overline{G}_k^+ derived under LMST, d_{\max} =10

Fig. 2. There are 40 nodes which are generated randomly in a 10×10 square area.

LMST. We can expect that the extended Kruskal algorithm, which is a greedy algorithm, can construct *approximate LMST* (ALMST) in each neighborhood subgraph. Consequently, the number of redundant edges in \overline{G}_k^+ derived under ALMST is expected to be larger than that derived under LMST on average. It is demonstrated by simulation that if \overline{G}_k^+ is derived under LMST, the number of redundant edges in \overline{G}_k^+ is relatively small in comparison with the total number of edges in \overline{G}_k . For instance, the total number of edges of \overline{G}_k in Fig. 2(a) is 295, whereas there are only 8 redundant edges in the corresponding \overline{G}_k^+ , as shown in Fig. 2(b). This fact

ensures the high-efficiency of the proposed LST-based distributed protocol.

5 PROTOCOL PROPERTIES ANALYSIS

The proposed protocols feature the following basic properties.

- A hybrid approach, which is the combination of key agreement and key distribution via symmetric encryption, is exploited.
- A ST or LSTs are adopted to form a connected network topology.

• The extended Kruskal algorithm is employed to handle dynamic events.

The group key agreement protocols which own the above three basic properties belong to HSK (H means hybrid, S indicates ST-based, and K implies the usage of the extended Kruskal algorithm) group key agreement scheme. According to the above analysis, our proposed protocols are two typical cases under the HSK scheme.

6 INFORMAL SECURITY ANALYSIS

The mobile environment makes the MANETs susceptible to attacks ranging from passive attacks to active attacks. Passive attacks try to learn information just by listening to the communication of the participants. In active attacks, an attacker attempts to subvert the communication in any way possible: by injecting message, intercepting message, replaying message, altering message, etc..

Security against Passive Attacks 6.1

All of the information that is available by passive attackers includes the three cases below.

- *Case* 1: In **Procedure S-C**, it is needed to generate secure link key publicly. Thus, the security against passive attacks depends on the selected two-party public key exchange algorithm.
- Case 2: In Procedure S-K-D, the transmitted session key is encrypted by a certain symmetric encrypted algorithm using the secure link key. Therefore, the security depends on the selected symmetric algorithm.
- Case 3: Other information that transmitted between nodes is useless for passive attacks.

6.2 Security against Active Attacks

We have analyzed the security of the proposed protocols under the HSK scheme in an eavesdropper-only model. If the protocols under the HSK scheme are secure in the presence of only passive attackers. Then, we can transform our unauthenticated protocols to secure authenticated protocols by introducing Katz-Yung compiler [32], see also [16], [25] for further details. We will not elaborate it here.

7 CONCLUSIONS

A centralized protocol and a distributed protocol under the HSK scheme for group key agreement protocol of MANETs have been proposed and analyzed in detail. The extended Kruskal algorithm shows its superiority in achieving the reusability of the precomputed secure links. There are several components in the HSK scheme that should be carefully choose in practical applications, such as the two-party key exchange algorithm and the symmetric encryption algorithm. Remarkably, this paper is not full-fledged. We are going to seek for help to implement the proposed protocols in the real world applications to assess their practical efficiency.

REFERENCES

- [1] W. Diffie and M. Hellman, "New directions in cryptography," Information Theory, IEEE Transactions on, vol. 22, no. 6, pp. 644-654, 1976.
- I. Ingemarsson, D. Tang, and C. Wong, "A conference key distri-[2] bution system," Information Theory, IEEE Transactions on, vol. 28, no. 5, pp. 714–720, 1982.
- M. Burmester and Y. Desmedt, "A secure and efficient confer-[3] ence key distribution system," in Advances in Cryptology/EURO-CRYPT'94. Springer, 1995, pp. 275-286.
- M. Steiner, G. Tsudik, and M. Waidner, "Diffie-hellman key dis-[4] tribution extended to group communication," in Proceedings of the 3rd ACM conference on Computer and communications security. ACM, 1996, pp. 31-37.
- K. Becker and U. Wille, "Communication complexity of group key [5] distribution," in Proceedings of the 5th ACM conference on Computer and communications security. ACM, 1998, pp. 1-6. Y. Kim, A. Perrig, and G. Tsudik, "Tree-based group key agree-
- [6] ment," ACM Transactions on Information and System Security (TIS-SEC), vol. 7, no. 1, pp. 60-96, 2004.
- [7] R. Barua, R. Dutta, and P. Sarkar, "Extending jouxs protocol to multi party key agreement," in Progress in Cryptology-INDOCRYPT 2003. Springer, 2003, pp. 205–217.
- H.-J. Kim, S.-M. Lee, and D. H. Lee, "Constant-round authenti-cated group key exchange for dynamic groups," in *Advances in* [8] Cryptology-ASIACRYPT 2004. Springer, 2004, pp. 245-259.
- [9] E. Bresson, O. Chevassut, and D. Pointcheval, "Dynamic group diffie-hellman key exchange under standard assumptions," in Advances in CryptologylEUROCRYPT 2002. Springer, 2002, pp. 321-336.
- [10] E. Bresson, O. Chevassut, A. Essiari, and D. Pointcheval, "Mutual authentication and group key agreement for low-power mobile devices," Computer Communications, vol. 27, no. 17, pp. 1730-1737, 2004.
- [11] R. Dutta and R. Barua, "Constant round dynamic group key agreement," in *Information Security*. Springer, 2005, pp. 74–88. [12] Y. Kim, A. Perrig, and G. Tsudik, "Simple and fault-tolerant key
- agreement for dynamic collaborative groups," in Proceedings of the 7th ACM conference on Computer and communications security. ACM, 2000, pp. 235-244.
- [13] -, "Communication-efficient group key agreement." in Sec. Springer, 2001, pp. 229-244.
- [14] M. Steiner, G. Tsudik, and M. Waidner, "Cliques: A new approach to group key agreement," in Distributed Computing Systems, 1998. Proceedings. 18th International Conference on. IEEE, 1998, pp. 380-387.
- [15] A. T. Sherman and D. A. McGrew, "Key establishment in large dynamic groups using one-way function trees," Software Engineering, IEEE Transactions on, vol. 29, no. 5, pp. 444-458, 2003.
- [16] R. Dutta and R. Barua, "Provably secure constant round contributory group key agreement in dynamic setting," *Information Theory, IEEE Transactions on*, vol. 54, no. 5, pp. 2007–2025, 2008.
- [17] M. Steiner, G. Tsudik, and M. Waidner, "Key agreement in dynamic peer groups," Parallel and Distributed Systems, IEEE Transactions on, vol. 11, no. 8, pp. 769-780, 2000.
- [18] R. Dutta and R. Barua, "Overview of key agreement protocols," IACR Cryptology ePrint Archive, vol. 2005, p. 289, 2005. [19] M. Hietalahti, "Efficient key agreement for ad-hoc networks,"
- 2001.
- [20] X.-Y. Li, Y. Wang, and O. Frieder, "Efficient hybrid key agreement protocol for wireless ad hoc networks," in Computer Communications and Networks, 2002. Proceedings. Eleventh International Conference on. IEEE, 2002, pp. 404-409.
- [21] A. Abdel-Hafez, A. Miri, and L. Orozco-Barbosa, "Authenticated group key agreement protocols for ad hoc wireless networks." IJ Network Security, vol. 4, no. 1, pp. 90-98, 2007.
- [22] M. Hietalahti, "A clustering-based group key agreement protocol for ad-hoc networks," *Electronic Notes in Theoretical Computer* Science, vol. 192, no. 2, pp. 43-53, 2008.
- [23] E. Konstantinou, "Cluster-based group key agreement for wireless ad hoc networks," in Availability, Reliability and Security, 2008. ARES 08. Third International Conference on. IEEE, 2008, pp. 550-557.

- [24] G. Yao, K. Ren, F. Bao, R. H. Deng, and D. Feng, "Making the key agreement protocol in mobile ad hoc network more efficient," in Applied Cryptography and Network Security. Springer, 2003, pp. 343-356.
- [25] R. Dutta and T. Dowling, "Provably secure hybrid key agreement protocols in cluster-based wireless ad hoc networks," Ad Hoc Networks, vol. 9, no. 5, pp. 767–787, 2011. [26] H. Shi, M. He, and Z. Qin, "Authenticated and communication
- efficient group key agreement for clustered ad hoc networks," in
- [27] J. Y. Yu and P. H. J. Chong, "A survey of clustering schemes for mobile ad hoc networks," *IEEE Communications Surveys and Tutorials*, vol. 7, no. 1-4, pp. 32–48, 2005. [28] J. B. Kruskal, "On the shortest spanning subtree of a graph

and the traveling salesman problem," Proceedings of the American Mathematical society, vol. 7, no. 1, pp. 48-50, 1956.

- [29] R. C. Prim, "Shortest connection networks and some generalizations," Bell system technical journal, vol. 36, no. 6, pp. 1389-1401, 1957.
- [30] A. J. Menezes, P. C. Van Oorschot, and S. A. Vanstone, Handbook
- of applied cryptography. CRC press, 2010.
 [31] N. Li, J. C. Hou, and L. Sha, "Design and analysis of an mst-based topology control algorithm," in *INFOCOM 2003. Twenty-Second* Annual Joint Conference of the IEEE Computer and Communications. IEEE Societies, vol. 3. IEEE, 2003, pp. 1702–1712.
 [32] J. Katz and M. Yung, "Scalable protocols for authenticated group
- key exchange," in Advances in Cryptology-CRYPTO 2003. Springer, 2003, pp. 110-125.