A first-principles study of the electronic structure of Iron-Selenium; Implications for electron-phonon superconductivity

Alexander P. Koufos and Dimitrios A. Papaconstantopoulos School of Physics, Astronomy, and Computational Sciences, George Mason University, Fairfax, Virginia, 22030, USA

Michael J. Mehl

Center of Computational Material Sciences, Naval Research Laboratory, Washington, D.C., USA (Dated: January 10, 2014)

We have performed density functional theory (DFT) calculations using the linearized augmented plane wave method (LAPW) with the local density approximation (LDA) functional to study the electronic structure of the iron-based superconductor Iron-Selenium (FeSe). In our study, we have performed a comprehensive set of calculations involving structural, atomic, and spin configurations. All calculations were executed using the tetragonal lead-oxide or P4/nmm structure, with various volumes, c/a ratios and internal parameters. Furthermore, we investigated the spin polarization using the LDA functional to assess ferromagnetism in this material. The paramagnetic LDA calculations find the equilibrium configuration of FeSe in the P4/nmm structure to have a volume of 472.5au³ with a c/a ratio of 1.50 and internal parameter of 0.255, with the ferromagnetic having comparable results to the paramagnetic case. In addition, we calculated total energies for FeSe using a pseudopotential method, and found comparable results to the LAPW calculations. Superconductivity calculations were done using the Gaspari-Gyorffy and the McMillan formalism and found substantial electron-phonon coupling. Under pressure, our calculations show that the superconductivity critical temperature continues to rise, but underestimates the measured values.

PACS numbers: 71.15.Mb, 71.20.-b, 74., 74.20.Pq, 74.70.Xa

Keywords: Iron-Selenium; Electronic Structure; Superconductivity; Density functional Theory; Iron-based Superconductors

INTRODUCTION

Iron-based superconductors are the newest addition to high-temperature superconductivity. Current experimental findings have made many believe that the superconductivity may not be due to electron-phonon interaction^{1–3}. Spin-fluctuations and spin-density waves have been suggested as mechanisms for the hightemperature superconductivity, but without quantitative assessment. It is therefore important to fully study the electronic structure of these materials, and its implications on superconductivity.

Iron-selenium (FeSe) has the simplest structure of the current iron-based superconductors. As shown in Fig. 1, under ambient conditions¹⁻⁵ it forms in the tetragonal PbO structure, *Strukturbericht* B10,⁶, space group P4/nmm-D⁷_{4d} (#129). The Fe atoms are fixed at the (2a) Wyckoff position (000), while the Se atoms are at the (2c) Wyckoff position (01/2z).

There have been several studies of iron-selenium both computationally and experimentally^{1-5,7-12}. Most of the computational works use the experimental equilibrium results as input without optimization of all parameters through first-principles. In this work we have performed calculations using the experimental parameters as well as calculations based on first-principles energy minimization.

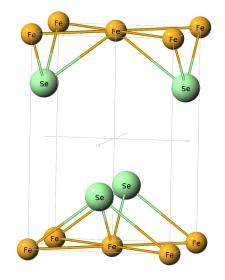


FIG. 1. (Color online) Ground state structure of FeSe, Struk-turbereicht designation B10. The space group is P4/nmm-D⁷_{4d} (#129). The iron atoms are on (2a) Wyckoff sites, while the selenium atoms are on (2c) sites.

I. COMPUTATIONAL DETAILS

Most calculations performed in this paper used the Linearized Augmented Plane Wave $(LAPW)^{13}$, implementation of Density Functional Theory $(DFT)^{14}$.

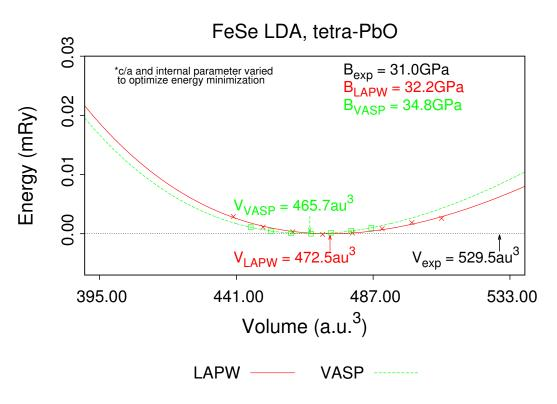


FIG. 2. (Color online) Total energy of FeSe using the LAPW with LDA functional and VASP code with LDA functional. Both methods performed energy minimization to obtain the optimal energy for each volume. Although the equilibrium volume is underestimated, the bulk modulus value is in very good agreement with experiment.

LAPW wave functions were used for the valence band, further augmented by local orbitals for the semi-core states, using a code developed by Krakauer, Wei, and Singh^{15,16}. Exchange and correlation effects were approximated by the Hedin-Lundqvist¹⁷ parametrization of the Local Density Approximation $(LDA)^{18}$. The rigid muffin-tin approximation (RMTA) code developed by Papaconstantopoulos and Klein¹⁹ was used to apply the Gaspari-Gyorffy theory²⁰. A Γ -centered k-point mesh of 75 points was used for total energy and density of states (DOS) calculations. A larger mesh of 904 k-points was used for the calculations of energy bands. All calculations used a basis set size of 6x6x6, 7 core states (equilibrium state of argon) for iron and 9 core states (argon + 3dstates) for selenium resulting in 28 total valence electrons. Local orbitals were also used with energies of 0.308Ry for 3s and 3p iron and -0.548Ry and 0.158Ry for 3s and 3p selenium, respectively. All calculations used fixed muffintin radii of 2.0bohr for Fe and Se atoms. Structural optimization was executed via energy minimization with respect to both the tetragonal lattice constants a and cand the internal Selenium parameter z. As a check on our LAPW results, we performed calculations on the B10 structure using the Vienna Ab initio Simulation Package $(VASP)^{21-23}$ using the VASP implementation²⁴ of the Projector Augmented-Wave (PAW) method²⁵. To ensure convergence we used a plane-wave cutoff of 500eV, and used the same k-point mesh as in the LAPW calcu-

lations.

II. TOTAL ENERGY OF IRON-SELENIUM

Fig. 2 shows the optimized (variation of volume, c/a and internal parameter z) total energy calculations performed with our LAPW code, as well as our optimized VASP calculations with the LDA functional. Both LAPW and VASP methods with LDA functional underestimate the measured lattice parameters by 4.5% and 2.2% for the *a* and *c* parameters, respectively. This was expected since the LDA functional usually underestimates the lattice parameters, although for simple materials the difference is usually smaller. Bulk modulus results were overestimated by 3.9% using the LAPW method. The calculated and experimental structural results and bulk moduli of FeSe are given in Table I. Structural results from another optimized study of FeSe using PAW and LDA functional completed by Winiarski, et. al.¹² agree with our calculations. They found lattice parameters of a = 6.7902, c = 10.177au and z = 0.257. Although it is not explicitly stated in their paper, these correspond to underestimations of experimental values of 4.7% and 2.5% for a and c parameters, respectively. Comparing our structural results under pressure with the Winiarski¹² paper, we find comparable results for all pressures.

All calculations presented in this paper are for paramagnetic FeSe. We also performed ferromagnetic calculations which yield nearly the same results for total energy to the paramagnetic calculations. Furthermore, the calculated equilibrium parameters are nearly equivalent to the paramagnetic case, and therefore show no significant difference between the two cases. Further calculations using the ferromagnetic, antiferromagnetic, and other magnetic orders should be considered for further study, but are beyond the scope of this paper.

TABLE I. Volume, c/a ratio, internal parameter (z) and bulk moduli for FeSe at ambient pressure. Calculated results are from optimized calculations of the corresponding method and LDA functional. Experimental results are taken from Kumar et. al.¹⁰ and Ksenofontov, et. at.¹¹.

| volume | a | c/a | z | Bulk Mod. | | | |
|--------------|--------------|--------------|--------------|--------------------|--|--|--|
| (au^3) | (au) | | (au) | (GPa) | | | |
| LAPW | | | | | | | |
| 472.5 | 6.804 | 1.50 | 0.255 | 32.2 | | | |
| VASP | | | | | | | |
| 465.7 | 6.771 | 1.50 | 0.256 | 34.8 | | | |
| Experiment | | | | | | | |
| 529.5^{10} | 7.121^{10} | 1.465^{10} | 0.269^{10} | 31.0 ¹¹ | | | |

III. ELECTRONIC STRUCTURE

Density of States (DOS) and energy band calculations were performed using the LAPW results from the optimized LDA total energy calculations. These calculations are performed down to 76% V_{exp} , where $V_{exp} = 529.5 \text{au}^3$ from Table I. This corresponds to pressures as high as 8GPa. The DOS results are then used to calculate superconductivity properties.

Fig. 3 shows the total, Se-p, and Fe-d decomposed DOS for FeSe at ambient pressure, i.e. V_{exp} . The d-component of the Fe DOS is the largest contributor to the total DOS near and at the Fermi level, E_F . Around E_F , these Fe-d states are localized and do not extend into the interstitial region, while the Se-p and the Fe-d tails have significant contribution in the interstitial space as shown in Fig. 3. The Se-s semi-core states, not shown in Fig. 3, are found approximately 1Ry below E_F . Fig. 4 displays the energy bands of FeSe at ambient pressure. These two figures are in agreement with calculations of the DOS and energy bands performed by other groups $^{7-9}$. Table II gives a comparison of the DOS between our results for the experimental lattice parameters with those from Subedi et. al.⁷, and Bazhirov and Cohen⁹. The specific lattice parameters used for the DOS calculations presented in Table II are a=7.114a.u., c=10.1154a.u. and z=0.2343for both Subedi et. al.⁷ and us. However, it is unclear what structural parameters were used in reference⁹. DOS

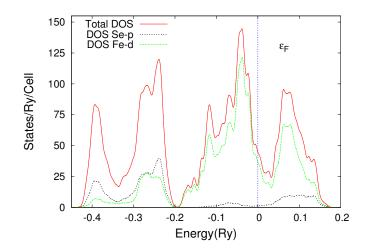


FIG. 3. (Color online) Total, Se-p, and Fe-d density of states of FeSe at ambient pressure. Notice that the Fe-d component is the largest contributor to the total DOS around the Fermi level. Dashed vertical (blue) line represents the Fermi level.

calculations for various a, c, and z leads to different values at the Fermi surface. These differences in structural parameters are influencing the calculation of superconducting properties and will be discussed in more detail in the following section. The differences in $N(E_F)$ shown in Table II are probably due to the details of the method used to calculate the DOS and possibly the number of k-points.

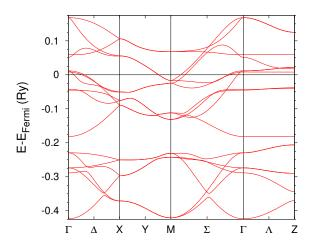


FIG. 4. (Color online) Energy bands of FeSe at ambient pressure. Solid horizontal (black) line represents the Fermi level.

IV. SUPERCONDUCTIVITY

As mentioned, the DOS calculations are used to calculate superconductivity parameters. For each atom type, we calculate the electron-ion matrix element known

TABLE II. Comparison of the total DOS at the ambient pressure. Our DOS calculations, as well as those of Subedi et. $al.^7$, are for the experimental structural parameters with the internal parameter z=0.2343. It is not entirely certain the structural parameters used to calculate the values given by Bazhirov and Cohen⁹.

| | $N(E_F)$ (states/Ry/cell) |
|-----------------------|---------------------------|
| This paper | 32.3 |
| $Subedi^7$ | 26.0 |
| Bazhirov ⁹ | 21.0 |

as the Hopfield parameter, η_i^{26} , using the following formula²⁰,

$$\eta_i = N(E_F) < I^2 >_i \tag{1}$$

where $N(E_F)$ is the total DOS per spin at E_F and $\langle I^2 \rangle_i$ is the electron-ion matrix element for each atom type, which is calculated by the Gaspari and Gyorffy theory (GG)²⁰. The electron-ion matrix element is given by the following equation,

$$< I^{2} >_{i} = \frac{E_{F}}{\pi^{2} N^{2}(E_{F})} \sum_{l=0}^{2} \frac{2(l+1)sin^{2}(\delta_{l+1}^{i} - \delta_{l}^{i})N_{l+1}^{i}N_{l}^{i}}{N_{l+1}^{(1),i}N_{l}^{(1),i}}$$
(2)

where N_l^i are the per spin angular momenta (l) components of the DOS at E_F for atom type i, $N_l^{(1),i}$ are the so-called free-scatterer DOS for atom type i, and δ_l^i are scattering phase shifts calculated at the muffin-tin radius and at E_F for atom type i. Free-scatterer DOS are calculated by

$$N_l^{(1)} = \frac{\sqrt{E_F}}{\pi} (2l+1) \int_0^{R_s} r^2 u_l^2(r, E_F) dr$$
(3)

and scattering phase shifts are calculated by

$$\tan \delta_l(R_S, E_F) = \frac{j_l'(kR_S) - j_l(kR_S)L_l(R_S, E_F)}{n_l'(kR_S) - n_l(kR_S)L_l(R_S, E_F)} \quad (4)$$

where R_S is the muffin-tin radius, j_l are spherical Bessel functions, n_l are spherical Newnaun functions, $L_l = u'_l/u_l$ is the logarithmic derivative of the radial wavefunction, u_l , evaluated at R_S for different energies, $k = \sqrt{E_F}$ and u_l is computed by solving the radial wave equation at each k point in the Brillouin zone. The Hopfield parameter is then used to calculate the electron-phonon coupling constant, which is obtained using the following equation from McMillan's strong-coupling theory²⁷

$$\lambda = \sum_{i=1}^{2} \frac{\eta_i}{M_i < \overline{\omega}^2 >} \tag{5}$$

where M_i is the atomic mass of atom type *i*, and $\langle \overline{\omega}^2 \rangle$ is the average of the squared phonon frequency taken from the experimentally calculated Debye temperature

of Ksenofontov, et. at.¹¹. The Debye temperature is related to the phonon frequency by

$$<\overline{\omega}^2>=rac{1}{2}\overline{\Theta}_D^2$$
 (6)

where $\overline{\Theta}_D$ is found to be 240K¹¹. The critical superconductivity temperature is given by the McMillan equation²⁷,

$$T_C = \frac{\Theta_D}{1.45} \exp\left[\frac{-1.04(1+\lambda)}{\lambda - \mu^*(1+0.62\lambda)}\right]$$
(7)

where μ^* is the Coulomb pseudopotential, given by the Bennemann-Garland equation 28

$$\mu^* = 0.13 \frac{N(E_F)}{1 + N(E_F)} \tag{8}$$

In equation 8, $N(E_F)$ is expressed in eV and given in a per cell basis. The prefactor 0.13 was chosen such that $\mu^* = 0.10$ at the experimental volume. Θ_D was calculated as a function of volume, V, by the following formula

$$\Theta_D = C(V - \overline{V}) + \overline{\Theta}_D \tag{9}$$

where C is given as the slope between experimental Debye temperature of Ksenofontov, et. at.¹¹ at ambient and 6.9GPa pressures at their corresponding volumes. We have C = -0.513, where $\overline{V} = 530.3 \text{au}^3$.

In Table III, we show the total DOS at the Fermi level, Hopfield parameters, electron-phonon coupling constants, μ^* and critical superconductivity temperature for FeSe at various volumes, using our LAPW results. We have included constant c/a and z calculations in Table III, where c/a is set at the experimental value.

TABLE III. Total DOS at E_F , $N(E_F)$, Hopfield parameters, η , electron-phonon coupling constants, λ , μ^* and critical superconductivity temperature, T_c fo FeSe at various volumes, corresponding to pressures as high a 8GPa. Experimental values are calculated using a fixed c/a and z taken from experimental parameters (c/a=1.4656 and z=0.260/z=0.2343)

| V | $N(E_F)$ | η_{Fe} | η_{Se} | λ_{Fe} | λ_{Se} | λ | μ^* | T_c |
|--|---------------------------------------|-------------|--------------------|----------------|----------------|-------|---------|-------|
| (au^3) | $\left(\frac{states}{Ry/cell}\right)$ | (eV/ | \mathring{A}^2) | | | | | (K) |
| Experimental c/a; optimized z (c/a=1.4656; z=0.2343) | | | | | | | 43) | |
| 530 | 32.28 | 1.47 | 0.46 | 0.500 | 0.114 | 0.614 | 0.10 | 4.9 |
| Experimental parameters (c/a=1.4656; z=0.260) | | | | | | | | |
| 530 | 44.82 | 1.50 | 0.36 | 0.513 | 0.090 | 0.603 | 0.10 | 4.6 |
| 460 | 37.05 | 2.15 | 0.47 | 0.558 | 0.088 | 0.646 | 0.095 | 6.8 |
| 430 | 34.23 | 2.58 | 0.53 | 0.600 | 0.089 | 0.689 | 0.093 | 8.5 |
| 420 | 33.44 | 2.75 | 0.55 | 0.618 | 0.088 | 0.707 | 0.0927 | 9.4 |

First we note that at the experimental volume we obtain $T_c \approx 5K$ reasonably close to the measured value of

8K. We also note that if the c/a ratio and z are held constant, specifically at the experimental values, throughout the DOS calculations for the given volumes, an increase in all T_c values are found for increased pressure (decreasing volume), as seen in Table III. Although, the total $N(E_F)$ is found to monotonically decrease during the increase in pressure, the parameter η undergoes a rapid increase. This decrease in total $N(E_F)$ also contributes to a subtle reduction in the μ^* at larger pressures. It is also of interest that the change of internal parameter does not seem to influence the overall superconductivity properties. We continue to see the increase of η due to the complexity of equation 2, that gives the electronion matrix elements, $\langle I^2 \rangle$. This shows that the total DOS at the Fermi level is not the only, nor the major, influence in calculating superconductivity properties. It is important to note from Table III that λ_{Fe} is approximately 6 to 7 times larger than λ_{Se} . This is not surprising since the Fe states dominate near Ef, but also justifies our use of the Debye temperature in estimating the average phonon frequency. Varying the c/a ratio for a given volume does, however, cause a significant change in the superconductivity properties. This makes the search of absolute optimized parameters quite hard and time consuming. We show the trend of increasing superconductivity critical temperature for increasing pressure using the experimental structural parameters, with a value of about 9K, which is too small to account for the measured value of 30K.

At ambient conditions, our electron-phonon coupling constant calculation, $\lambda = 0.603$, is consistent with the value calculated by Ksenofontov, et. at.¹¹, $\lambda = 0.65$, by inverting the McMillan equation using the measured θ_D .

Other computational papers^{7,9} find values of approximately λ =0.15 using linear response theory. It is not clear to us what is the source of discrepancy between our calculations based on the Gaspari-Gyorffy theory and the linear response theory-based calculations. It is possible that our use of the relationship between average phonon frequency and the Debye temperature is an oversimplification or on the other hand the Brillouin-zone samplings performed in the linear response codes are not sufficiently converged. It would be helpful for resolving this issue to have separate calculations of $\langle I^2 \rangle$ by the linear response method. In any case, our results presented in the following paragraphs regarding our agreement with the small $\lambda = 0.23$ we obtained for LaFeAsO needs to be understood.

In this other iron-based superconducting material, LaFeAsO, electron-phonon coupling constant of approximately 0.2^{29,30} have been reported. We have also performed superconductivity calculations of LaFeAsO using the experimental lattice constants³¹. Our calculations of the electron-phonon coupling constant for LaFeAsO is consistent with the results of these groups. LaFeAsO is known to be on the verge of magnetic instability^{29,30}. This suggests that spin-fluctuations are important in this material.

TABLE IV. Calculated DOS and superconductivity related results of LaFeAsO using LAPW with LDA functional. Experimental critical temperature result is taken from Takahashi et. al^{32}

| $N(E_F)$ (states/Ry/cell) | | | | | - | |
|---------------------------|-------------------|------------|------------|-------------|-------------------|-----------|
| | 53.964 | | - | | | |
| | $N_s(E_F)$ | $N_p(E_F)$ | $N_d(E_F)$ | $N_f(E_F)$ | $\eta~(eV/\AA^2)$ | λ |
| Fe | 0.029 | 0.562 | 44.052 | 0.014 | 0.967 | 0.19 |
| As | 0.006 | 0.826 | 0.439 | 0.119 | 0.186 | 0.03 |
| La | 0.006 | 0.126 | 0.330 | 0.278 | 0.034 | 0.003 |
| 0 | 0.009 | 0.264 | 0.042 | 0.005 | 0.008 | 0.006 |
| $\Theta_D(\mathbf{K})$ | λ_{Total} | $\mu *$ | T_c | T_c (exp) | | |
| 319 | 0.23 | 0.13 | 0.0 | 45.0 | - | |

Table IV shows our calculated LAPW DOS and superconductivity results using the LDA functional and experimental parameters for LaFeAsO. The Hopfield parameter of the Fe atom is seen to be quite low for the LaFeAsO material, in contrast to what we find in FeSe. Similarly, the electron-phonon coupling is much larger for FeSe.

V. CONCLUSIONS

In this paper we present calculations of the band structure of FeSe which are in good agreement with other works regarding mechanical and electronic properties of this material. We have also presented calculations of the parameters entering the McMillan equation for the superconducting critical temperature. Our view is that an electron-phonon mechanism can explain superconductivity in FeSe at zero pressure, but it does not give enough of an enhancement to the value of T_c under pressure. Comparing with the multicomponent compound LaFeAsO we see the following picture emerging: In LaFeAsO, a combination of the small value of the calculated parameter η and a large value of the measured θ_D invalidates the electron-phonon coupling. On the other hand, in the case of FeSe, the combination of large η and small θ_D supports electron-phonon coupling, at least at zero pressure.

ACKNOWLEDGMENTS

Research funded in part by DOE grant DE-FG02-07ER46425 and by ONR grant N00014-09-1-1025. We wish to thank Igor Mazin and Michelle Johannes for useful discussions.

- ¹ Y. Mizuguchi, F. Tomioka, S. Tsuda, T. Yamaguchi, and Y. Takano, Applied Physics Letters **93**, 8 (2008), URL http://arxiv.org/abs/0807.4315.
- ² S. Medvedev, T. M. McQueen, I. a. Troyan, T. Palasyuk, M. I. Eremets, R. J. Cava, S. Naghavi, F. Casper, V. Ksenofontov, G. Wortmann, et al., Nature materials 8, 630 (2009), ISSN 1476-1122, URL http://www.ncbi. nlm.nih.gov/pubmed/19525948.
- ³ D. Louca, K. Horigane, A. Llobet, R. Arita, S. Ji, N. Katayama, S. Konbu, K. Nakamura, T.-Y. Koo, P. Tong, et al., Physical Review B 81, 134524 (2010), ISSN 1098-0121, URL http://link.aps.org/doi/10. 1103/PhysRevB.81.134524.
- ⁴ T. M. McQueen, Q. Huang, V. Ksenofontov, C. Felser, Q. Xu, H. Zandbergen, Y. S. Hor, J. Allred, A. J. Williams, D. Qu, et al., Phys. Rev. B **79**, 014522 (2009), URL http: //link.aps.org/doi/10.1103/PhysRevB.79.014522.
- ⁵ P. Diko, V. Antal, V. Kavečansky, C. Yang, and I. Chen, Physica C: Superconductivity **476**, 29 (2012), ISSN 09214534, URL http://linkinghub.elsevier.com/ retrieve/pii/S0921453412000226.
- ⁶ P. P. Ewald and C. Hermann, *Strukturbericht 1913-1928* (Akademische Verlagsgesellschaft M.B.H., Leipzig, 1931).
- ⁷ A. Subedi, L. Zhang, D. Singh, and M. Du, Physical Review B **78**, 134514 (2008), ISSN 1098-0121, URL http: //link.aps.org/doi/10.1103/PhysRevB.78.134514.
- ⁸ P. P. Singh, Journal of physics. Condensed matter : an Institute of Physics journal **22**, 135501 (2010), ISSN 1361-648X, URL http://www.ncbi.nlm.nih.gov/pubmed/ 21389515.
- ⁹ T. Bazhirov and M. L. Cohen, Physical Review B 86, 1 (2012).
- ¹⁰ R. S. Kumar, Y. Zhang, S. Sinogeikin, Y. Xiao, S. Kumar, P. Chow, A. L. Cornelius, and C. Chen, The journal of physical chemistry. B **114**, 12597 (2010), ISSN 1520-5207, URL http://www.ncbi.nlm.nih.gov/pubmed/20839813.
- ¹¹ V. Ksenofontov, G. Wortmann, and A. Chumakov, Physical Review B **81**, 184510 (2010), URL http://prb.aps. org/abstract/PRB/v81/i18/e184510.
- ¹² M. J. Winiarski, M. Samsel-Czekaa, and A. Ciechan, EPL (Europhysics Letters) **100**, 47005 (2012), ISSN 0295-5075, URL http://stacks.iop. org/0295-5075/100/i=4/a=47005?key=crossref. 917296fc0ea5be968a352e6ee5b3e2ad.
- ¹³ D. Singh and L. Nordström, Planewaves, Pseudopotentials, and the LAPW Method (2nd ed.) (Springer, New York, NY

10013, USA, 2006).

- ¹⁴ P. Hohenberg and W. Kohn, Physical Review **136**, B864 (1964).
- ¹⁵ S. H. Wei and H. Krakauer, Physical Review Letters 55, 1200 (1985).
- ¹⁶ D. Singh, Physical Review B **43**, 6388 (1991).
- ¹⁷ L. Hedin and B. I. Lundqvist, Journal of Physics C: Solid State Physics 4, 2064 (1971).
- ¹⁸ W. Kohn and L. J. Sham, Physical Review **140**, A1133 (1965).
- ¹⁹ D. A. Papaconstantopoulos, L. L. Boyer, B. M. Klein, A. R. Williams, V. L. Morruzzi, and J. F. Janak, Physical Review B **15**, 4221 (1977).
- ²⁰ G. Gaspari and B. Gyorffy, Physical Review Letters 28, 801 (1972), ISSN 0031-9007, URL http: //prl.aps.org/abstract/PRL/v28/i13/p801_1http: //link.aps.org/doi/10.1103/PhysRevLett.28.801.
- ²¹ G. Kresse and J. Hafner, Physical Review B 48 (1993).
- ²² G. Kresse and J. Hafner, Physical Review B 49, 14251 (1994).
- ²³ G. Kresse, Ph.D. thesis, Universität Wien, Vienna (1993).
- ²⁴ G. Kresse and D. Joubert, Physical Review B **59**, 1758 (1999).
- ²⁵ P. E. Blöchl, Physical Review B **50**, 17953 (1994).
- ²⁶ J. Hopfield, Physical Review **186**, 443 (1969), ISSN 0031-899X, URL http://link.aps.org/doi/10.1103/ PhysRev.186.443.
- ²⁷ W. McMillan, Physical Review **167**, 331 (1968), ISSN 0031-899X, URL http://link.aps.org/doi/10. 1103/PhysRev.167.331.
- ²⁸ K. H. Bennemann, J. W. Garland, H. C. Wolfe, and D. H. Douglass (1972), vol. 103, pp. 103–137, URL http://link. aip.org/link/APCPCS/v4/i1/p103/s1&Agg=doi.
- ²⁹ L. Boeri, O. V. Dolgov, and a. a. Golubov, Physical Review Letters **101**, 026403 (2008), ISSN 0031-9007, URL http: //link.aps.org/doi/10.1103/PhysRevLett.101.026403.
- ³⁰ I. Mazin, D. Singh, M. Johannes, and M. Du, Physical Review Letters 101, 057003 (2008), URL http://link. aps.org/doi/10.1103/PhysRevLett.101.057003.
- ³¹ D. A. Papaconstantopoulos, M. J. Mehl, and M. D. Johannes, Physical Review B 82, 054503 (2010), ISSN 1098-0121, URL http://link.aps.org/doi/10. 1103/PhysRevB.82.054503.
- ³² H. Takahashi, K. Igawa, K. Arii, Y. Kamihara, M. Hirano, and H. Hosono, Nature 453, 376 (2008), ISSN 1476-4687, URL http://www.ncbi.nlm.nih.gov/pubmed/18432191.