Wind-Driven Evolution of White Dwarf Binaries to Type Ia Supernovae

Iminhaji Ablimit^{1,2}, Xiao-jie Xu^{1,2} and X.-D Li^{1,2}

ABSTRACT

In the single degenerate scenario for the progenitors of type Ia supernovae (SNe Ia), a white dwarf rapidly accretes hydrogen- or helium-rich material from its companion star, and appears as a supersoft X-ray source. This picture has been challenged by the properties of the supersoft X-ray sources with very low-mass companions and the observations of several nearby SNe Ia. It has been pointed out that, the X-ray radiation or the wind from the accreting white dwarf can excite wind or strip mass from the companion star, thus significantly influence the mass transfer processes. In this paper we perform detailed calculations of the wind-driven evolution of white dwarf binaries. We present the parameter space for the possible SN Ia progenitors, and for the surviving companions after the SNe. The results show that the ex-companion stars of SNe Ia have characteristics more compatible with the observations, compared to those in the traditional single degenerate scenario.

Subject headings: binaries: close – stars: evolution - supernovae: general – white dwarfs

1. Introduction

Type Ia supernovae (SNe Ia) are among the most luminous explosions in the observed Universe (Filippenko 1997). The cosmological precision distance measurements enabled by SNe Ia first revealed the accelerating expansion of the Universe (Riess et al. 1998; Perlmutter et al. 1999). General consensus holds that SNe Ia arise from the thermonuclear explosions of carbon-oxygen white dwarfs (CO WDs) in close binaries (Hoyle & Fowler 1960; Nomoto 1982; Iben & Tutukov 1984; Nomoto et al. 1997).

The mainstream progenitor models of SNe Ia can be categorized as the single-degenerate (SD) and the double-degenerate (DD) scenarios (For reviews, see Branch 1998; Podsiadlowski 2010; Wang & Han 2012). In the SD scenario, a CO WD accretes hydrogen/helium-rich material from its stellar companion until its mass approaches the Chandrasekhar mass $M_{\rm Ch} = 1.38 M_{\odot}$ (Welan & Iben 1973; Nomoto 1982; Munari & Renzini 1992; Hachisu et al. 1996; Li & van den Heuvel

¹Department of Astronomy, Nanjing University, Nanjing 210093, China

²Key Laboratory of Modern Astronomy and Astrophysics, Ministry of Education, Nanjing 210093, China

1997; Langer et al. 2000; Han & Podsiadlowski 2004; Ivanova & Taam 2004; Lü et al. 2009; Wang et al. 2010). The DD scenario involves two WDs in a close binary, and the merger of the two WDs, which have a combined mass larger than or equal to $M_{\rm Ch}$, may result in the explosion as a SN Ia (Tutukov & Yungelson 1981; Iben & Tutukov 1984; Webbink 1984; Yungelson et al. 1994). In addition, Kashi & Soker (2011) suggest that during the final stages of the common envelope (CE) evolution a merger of a WD with the core of the asymptotic giant branch (AGB) or the red giant branch (RGB) star may trigger a SN Ia, which is termed as the core-degenerate scenario. Observational and theoretical evidence exists both for and against each of the progenitor scenarios. At present it is unclear whether one of these possibilities is exclusively realized in Nature or whether all contribute to SNe Ia (e.g. Howell 2011).

In this work we focus on the SD scenario, which is observationally manifested by the supersoft X-ray sources (SSSs). In these sources a WD is thought to be accreting rapidly from its binary companion (Kahabka & van den Heuvel 1997). van den Heuvel et al. (1992) explained the observed characteristics of SSSs with steady nuclear burning of hydrogen on the WDs. In this model, mass is transferred from a main-sequence (MS) or (sub)giant donor star on a thermal or nuclear timescale by Roche lobe overflow (RLOF). For steady hydrogen burning the accretion rate should be $\geq 1.0 \times 10^{-7} M_{\odot} \text{yr}^{-1}$ for a $1M_{\odot}$ WD. Binary evolutionary calculations show that the donor star is either a MS star more massive than the WD (with mass $\sim 2 - 3.5 M_{\odot}$), or a low-mass ($\sim 1 M_{\odot}$) (sub)giant star (e.g. Rappaport et al. 1994; Hachisu et al. 1996; Li & van den Heuvel 1997; Yungelson et al. 1996; Langer et al. 2000; Wang et al. 2010), to ensure that the mass transfer rate is high enough for steady burning.

A number of observational results have been used to constrain the SN Ia progenitor models, including the surviving companion stars of SNe Ia, the signatures of gas outflows from the SNe Ia progenitor systems, the early multi-wavelength emission of SNe Ia, the stripped mass of the companions due to SN explosions, etc (see Wang & Han 2012, and references therein). In particular the delay time distribution (DTD) of SNe Ia presents a useful tool to probe the progenitor scenarios. From studies using various SN samples, environments, and redshift ranges, a best fit power-law form t^{-1} has been derived, in which a similar DTD with prompt (a few 10⁸ yr), delayed, and intermediate (a few Gyr) components was recovered (see Maoz & Mannucci 2012, for a review). This requires that in the SD scenario the donor mass should be in the range of $\lesssim 1 M_{\odot}$ to $\sim 7 M_{\odot}$, considerably wider than predicted by the aforementioned investigations. However, it is well known that when the donor mass is more massive than $\sim (3-4) M_{\odot}$ the mass transfer is dynamically unstable and a CE stage must follow. Moreover, the observational properties of some SSSs (e.g., RX J0439.8-6809, 1E0035.4-7230, RX J0537.7-7034 and CAL 87) do not fit in the classical picture of SSSs as being driven by thermal timescale mass transfer. For example, the high luminosity $(\sim 10^{37} \text{ ergs}^{-1})$ and low temperature $(\sim 5 \times 10^5 \text{ K})$ measured in 1E0035.4–7230 establish that it is a supersoft binary which has a WD with stable nuclear burning. However, the orbital period of 4.126 hr (Schmidtke et al. 1996) is significantly shorter than that required for a binary with thermal-timescale mass transfer, and implies a mass ratio $M_2/M_1 \lesssim 0.7$ (where M_1 and M_2 are the masses of the WD and the donor respectively) (van Teeseling & King 1998). It is also interesting to note that the prototype SSS CAL 87 has a WD of mass $1.35 M_{\odot}$ (Starrfield et al. 2004) in a 10.6 hr orbit (Naylor et al. 1989; Callanan et al. 1989). The donor masses and orbital periods in these systems are in contradiction with the standard picture of SSSs.

To resolve the above inconsistencies, a wind-driven evolution of SSSs was proposed in the literature. There are two kinds of such models in which the "wind" has different meaning and operates in different ways. In relatively low-mass systems, van Teeseling & King (1998) and King & van Teeseling (1998) suggest that the companion star can be irradiated by the soft X-rays from the SSS, exciting strong winds, which drive RLOF at a high rate and sustain steady hydrogen burning on the accreting WD. For relatively massive systems, Hachisu et al. (2008a) propose that the optically thick winds from the accreting WD can collide with the companion and strip off its surface layer. This mass-stripping attenuates the mass transfer rate, thus preventing the formation of a CE. Hachisu et al. (2008b) showed that the predicted DTD from $t \sim 0.1 - 10$ Gyr is in agreement with the recent measurements.

It is noted that in their studies, van Teeseling & King (1998), King & van Teeseling (1998), and Hachisu et al. (2008a) used a semi-analytical method or semi-empirical input to investigate the evolution of the WD binaries. In this paper we present detailed numerical calculations of the mass transfer processes in the WD binaries including the wind effect. In section 2 we introduce the two kinds of wind-driven models. The calculated results are presented in section 3 and compared with observations in section 4. Discussion and conclusions are in section 5.

2. The Wind-driven models

We calculate the evolution of a binary consisting of a WD and a MS companion star with an updated version of Eggleton's stellar evolution code (Eggleton 1971, 1973). We take into account the self-excited winds from the donor due to the irradiation from the WD (King & van Teeseling 1998) (termed as case 1), the mass-stripping from the donor due to the WD's wind (Hachisu et al. 2008a) (termed as case 2), and the response of the donor due to the related mass loss processes. Beside angular momentum losses due to the winds or the stripped material, angular momentum loss caused by gravitational wave radiation (Landau & Lifshitz 1975) and magnetic braking (Verbunt & Zwaan 1981; Rappaport etal. 1983) is also considered. Below we introduce the self-excited wind model and the mass-stripping model.

2.1. The self-excited wind model

van Teeseling & King (1998) argue that irradiation in perhaps all SSSs may lead to a strong stellar wind from the heated side of the donor star. If escaping the binary with the specific angular momentum of the donor, the wind will drive mass transfer with a rate which is of the same order as the wind loss rate. The relation between the mass transfer rate $\dot{M}_{\rm tr}$ and the wind loss rate $\dot{M}_{\rm w}$ obeys

$$\dot{M}_{\rm w} \simeq 3.5 \times 10^{-7} \, M_{\odot} \, {\rm yr}^{-1} (\frac{M_2}{M_{\odot}})^{5/6} (\frac{M}{M_{\odot}})^{-1/3} (\eta_{\rm s} \eta_{\rm a})^{1/2} \phi (\frac{M_{\rm tr}}{10^{-7} \, M_{\odot} \, {\rm yr}^{-1}})^{1/2}, \tag{1}$$

for $M_2 \leq M_1$; and

$$\dot{M}_{\rm w} \simeq 3.5 \times 10^{-7} \, M_{\odot} \, {\rm yr}^{-1} (\frac{M_2}{M_{\odot}})^{0.95} (\frac{M}{M_{\odot}})^{-1/3} (\frac{M_1}{M_{\odot}})^{-0.12} (\eta_{\rm s} \eta_{\rm a})^{1/2} \phi (\frac{M_{\rm tr}}{10^{-7} \, M_{\odot} \, {\rm yr}^{-1}})^{1/2}, \qquad (2)$$

for $M_2 \gtrsim M_1$. Here $M = M_1 + M_2$, η_s measures the efficiency of the WD's spectrum in producing ionizing photons normalized to the case of supersoft X-ray temperatures of a few times 10^5 K, η_a measures the luminosity per gram of matter accreted relative to the value for hydrogen shell burning, and ϕ is an efficiency factor parameterizing the fraction of the companion's irradiated face, and the fraction of the wind mass escaping the system (for the details, see King & van Teeseling 1998). Stability analysis shows that, for SSSs with a low mass ratio (≤ 1), the resulting mass transfer is stable and with a rate sufficient to keep the binary in the stable (steady or recurrent) hydrogen burning regime; for WD binaries with large mass ratios (≥ 1), the self-excited winds can stabilize mass transfer at a threshold value ($\sim 10^{-8} M_{\odot} \text{yr}^{-1}$) for nonexplosive nuclear burning of the accreted matter (King & van Teeseling 1998).

2.2. The mass-stripping model

Hachisu et al. (2008a) introduce the mass-stripping effect on a MS or slightly evolved companion star by the winds from an accreting WD. Since the companion star is initially more massive than the WD, mass transfer proceeds on a thermal timescale. If the mass transfer rate exceeds the critical rate (e.g., Nomoto 1982),

$$\dot{M}_{\rm cr} = 7.2 \times 10^{-6} (M_{\rm WD}/M_{\odot} - 0.6) M_{\odot} {\rm yr}^{-1},$$
(3)

there is optically thick wind to blow from the WD (Hachisu et al. 1996). The fast-moving wind collides with the companion star and strips off its surface layer by the shock dissipated into it (Hachisu & Kato 2003). The stripping rate is estimated to be

$$\dot{M}_{\text{strip}} = C_1 \dot{M}_{\text{wind}},$$
(4)

where C_1 is a numerical factor determined by the binary separation and the masses of both components with its value ranging ~ 1 - 10, and $\dot{M}_{\rm wind}$ is the wind loss rate from the WD. The stripped mass is assumed to leave the binary from the L_3 point, carrying away the corresponding specific angular momentum. Since this mass-stripping quickly decreases the mass of the donor star, it can attenuate the mass transfer rate, thus preventing the formation of a CE. In this way, young and massive companion stars can drive the WDs to the SN Ia explosions.

2.3. Growth of of the WD mass

The growth rate of the WD in mass as a result of the accretion is determined by the accumulation efficiencies of hydrogen and helium burning,

$$\dot{M}_{\rm WD} = \eta_{\rm H} \eta_{\rm He} \dot{M}_{\rm tr},\tag{5}$$

where $\eta_{\rm H}$ and $\eta_{\rm He}$ represent the fraction of transferred hydrogen and helium-rich matter from the companion that eventually burns into helium and carbon-rich matter and stays on the WD, respectively. Here we fit the numerical results of Prialnik & Kovetz (1995) and Yaron et al. (2005) for the hydrogen mass accumulation efficiency $\eta_{\rm H}$, and adopt the prescriptions in Kato & Hachisu (2004) for the helium mass accumulation efficiency $\eta_{\rm He}$.

3. Results

We have calculated the evolutions of a grid of binaries with WDs of initial mass $M_{\rm WD,i} = 1.0 M_{\odot} - 1.2 M_{\odot}$ and MS companion stars of initial mass $M_{2,i} = 0.6 M_{\odot} - 7 M_{\odot}$ with Solar abundance in cases 1 and 2, respectively.

Figure 1 shows the distribution of the initial companion's mass $M_{2,i}$ versus the initial orbital period $P_{\text{orb},i}$ in which the binaries can evolve to SNe Ia in case 1. The black, red, and blue solid lines correspond to the initial WD mass of $1 M_{\odot}$, $1.1 M_{\odot}$, and $1.2 M_{\odot}$, respectively. The dashed lines show the results with the same WD mass but without self-excited winds considered, as calculated by Li & van den Heuvel (1997). In the latter case the mass transfer is driven only by the nuclear evolution of the companion star. To acquire a sufficiently high mass transfer rate the companion star should be more massive than $\sim 2 M_{\odot}$. When the self-excited wind from the companion star is included, the companion star's mass can extend down to $\leq 1 M_{\odot}$. Since the wind can cause the orbit to shrink and accelerate the mass transfer, the mass transfer can maintain a rate high enough for stable burning, even if M_2 is not larger than M_1 . However, this effect also lowers the upper limit of the companion's mass and narrows the initial orbital period to some extent, because the mass transfer becomes dynamically unstable if $M_{2,i}$ or $P_{\text{orb},i}$ is larger.

The initial $M_{2,i}$ vs. $P_{\text{orb},i}$ distributions in case 2 (with $C_1 = 3$) are shown in Figure 2a. Figure 2b shows the same distribution but with fixed $M_{\text{WD},i} = 1.2 M_{\odot}$ and different values of C_1 (the "no-wind" result is also presented). Compared with Hachisu et al. (2008a), there are similar features such as, the allowed range of the companion star's mass is larger for bigger C_1 . However, the parameter spaces in Figure 2 is somewhat smaller than in Hachisu et al. (2008a), because in Hachisu et al. (2008a) the boundaries of the SN Ia region in the $M_{2,i} - P_{\text{orb},i}$ plane are set by the following simplified conditions: (1) The left boundary is given by the mass-radius relation for the zero-age MS stars; (2) the lower boundary is set by the occurrence of strong nova explosions, when $\dot{M}_{\text{tr}} \leq 10^{-7} M_{\odot} \text{ yr}^{-1}$; (3) the upper boundary is set by the formation of a CE with the assumption of $\dot{M}_{\text{tr}} \gtrsim 10^{-4} M_{\odot} \text{ yr}^{-1}$; and (4) the right boundary corresponds to the end of central hydrogen burning of the MS companion. Additionally, Hachisu et al. (2008a) use a semi-analytical approximation to estimate the thermal-timescale mass transfer rate. In our calculations, although the mass-stripping can result in a lower mass transfer rate (compared with the no-stripping case), the system still has a too high mass transfer rate and evolves into the CE phase if the companion star's mass $M_{2,i} \gtrsim 4 - 6 M_{\odot}$. For lower-mass companion stars ($M_{2,i} \lesssim 2 - 3 M_{\odot}$) the mass transfer is not fast enough to drive the WD to the Chandrasekhar mass.

Comparison of Figures 1 and 2 shows that the SN Ia regions in case 2 are larger than in case 1, but the lower limits of $M_{2,i}$ are not as low as in case 1. Although both the irradiation and the wind from the WD can trigger mass loss from the companion star, their influence on the orbital evolution and hence the mass transfer is different. We find that angular momentum loss and mass loss dominate the evolution in cases 1 and 2 respectively, so that the mass transfer rates for low/high-mass companion stars are higher/lower in case 1 than in case 2. Therefore, in general, the mass-stripping effect favors more massive companion stars to drive the WDs to SN Ia explosions, while the self-excited wind is preferred for lower-mass companion stars.

Figure 3 compares the distributions of the companion mass $M_{2,f}$ and the orbital period $P_{\text{orb},f}$ when the WD reaches $1.38 M_{\odot}$ in cases 1 (left) and 2 (right). While the orbital periods are distributed similarly, e.g., between ~ 1 day and ~ 12 - 14 days for $M_{\text{WD},i} = 1.2M_{\odot}$, the masses of the companion stars in case 1 range from ~ $0.3M_{\odot}$ to ~ $1.8M_{\odot}$, significantly smaller than in case 2 ($0.3M_{\odot} \leq M_{\text{WD},f} \leq 4.5M_{\odot}$). In both cases lower-mass companion stars are more likely to be in wider orbits because of longer mass transfer time.

In Figures 4-6 we show the distributions of the companion's rotating velocity vs. the stellar radius, the surface gravity vs. the orbital velocity, and the effective temperature vs. the absolute magnitude when the WD mass reaches $1.38M_{\odot}$ in cases 1 (left) and 2 (right), respectively. Together with Figure 3, they present useful probes to test the proposed SD scenarios by comparison with observational constraints (cf. Han 2008)¹.

4. Comparison with observations

4.1. The surviving companions after the SNe Ia

The Tycho's supernova (SN 1572) is close enough to search for the widowed companion to the exploded WD, should it exist. Ruiz-Lapuente et al. (2004) surveyed the central region of SN 1572's remnant, and proposed that the star G appears to be the surviving companion of the SN. This star is similar to our Sun in surface temperature (5750 \pm 250 K) but with higher space velocity

¹Note that Figures 3-6 are for the moment of the SN explosion; the realistic distributions could be changed due to the explosion. Furthermore, the donor star might evolve after the mass transfer but before the SN explosion, possibly due to the spin-down of the WD to reach the critical density in its core (Justham 2011; Di Stefano et al. 2011).

of ~ 136 km s⁻¹ and lower surface gravity (~ $0.1 - 1.0 \text{ km s}^{-2}$). These values are within the allowed regions presented in Figures 5 and 6. However, more recent observations indicate that this identification remains controversial (Fuhrmann 2005; Ihara et al. 2007; González-Hernández et al. 2009; Kerzendorf et al. 2013b).

Li et al. (2011) used the extensive historical imaging obtained at the location of SN 2011fe/PTF11kly, the closest SN Ia discovered in the digital imaging era, to constrain the visible-light luminosity of the progenitor to be 10-100 times fainter than previous limits on other SNe Ia progenitors. They proposed that the exploding WD accreted matter either from another WD, or by RLOF from a subgiant or MS companion star. Edwards et al. (2012) searched for the ex-companion star in SNR 0519–69.0, located in the Large Magellanic Cloud, based on the Hubble Space Telescope (HST) images with a limiting magnitude of V = 26.05. They found that one of the 27 MS stars brighter than V = 22.7 (corresponds to $M_V = 4.2$) within 4".7 of the position could be the ex-companion star left over from a SSS progenitor, ruling out SD models with post-MS stars. Kerzendorf et al. (2013a) spectroscopically scrutinized 24 of the brightest stars residing in the central $38'' \times 38''$ of the SN 1604 (Kepler) SN remnant to search for a possible surviving companion star, and ruled out donor star down to $10L_{\odot}$. González-Hernández et al. (2012) searched for the surviving companions of the progenitor of SN1006, and found that none of the stars within 4' of the apparent site of the explosion is associated with the SN remnant down to the limit $M_V \simeq 4.9$, thus exclude all giant and subgiant companions to the progenitor. So SN 1006 should have been produced either by mass accretion from an unevolved star, similar to, or less massive than the Sun, or by merging with another WD. Kerzendorf et al. (2012) also scrutinized the central stars (79 in total) of the SN 1006 remnant to search for the surviving donor star. The rotational velocities of these stars are estimated to be around 10 kms^{-1} . The aforementioned observational constraints on the possible surviving companions deviate significantly from expected in the traditional SD models, but are (in some cases barely) consistent with the results in the self-excited wind model (case 1) shown in Figures 4-6.

From the HST deep images of SNR 0509-67.5 in the Large Magellanic Cloud, Schaefer & Pagnotta (2012) reported that the maximal central error circle is empty of point sources to the limit of V = 26.9, which corresponds to $M_V = 8.4$. This is outside our predicted region even in the most optimistic situation. However, as discussed below, lower-mass companion stars are expected, if other effects such as the WD's magnetic field are taken into account.

4.2. The delay time distribution

Another useful feature of the SN Ia progenitors is the DTD. The DTD is the hypothetical SN rate versus time that would follow a brief burst of star formation, and the delay times are defined as the time interval between the star formation and the SN explosion. The SN Ia DTDs are directly linked to the lifetimes of the WD's progenitor and the companion star, and the binary separation. Various kinds of the progenitor models of SNe Ia can be examined by comparing their DTDs with

observations. Similar as in Hachisu et al. (2008b), the DTD of SNe Ia from the wind-driven systems is estimated by integrating the initial sets of (M_1, q, a) (where a is the binary separation) having the delay time between $t - \Delta t$ and $t + \Delta t$,

$$DTD(t) \propto \frac{1}{2\Delta t} \int \int \int_{t-\Delta t}^{t+\Delta t} \frac{dM_{1,i}}{M_{1,i}^{2.5}} f(q) dq d\log a.$$
(6)

Assuming f(q) = 1 we show the calculated DTDs of the two wind-driven models in Figure 7 (the SN rate has been normalized to be 10^{-3} yr⁻¹). Also plotted in the solid line is the fitted form for the DTDs from current observations (Maoz & Mannucci 2012),

$$\Phi(t) = 4 \times 10^{-13} \text{SN yr}^{-1} M_{\odot}^{-1} (\frac{t}{1 \,\text{Gyr}})^{-1}, \tag{7}$$

where t is the delay time. Figure 7 shows that the calculated results in both cases are in agreement of Eq. (7), and those in case 1 are generally longer than case 2, because of the lower donor mass. If both models work, the DTDs can extend from a few 10^8 yr to > 12 Gyr.

5. Discussion and conclusions

In the standard picture of the SD scenario for SNe Ia, a WD accretes at a rate $\gtrsim 10^{-7} M_{\odot} \text{yr}^{-1}$ from its companion star which is required to power steady hydrogen burning. The fast accretion onto the WD is driven by the Roche lobe shrinking (or increase) faster (or more slowly) than the companion star, and requires a mass ratio of > 5/6, that is, the companion stars to $1.38M_{\odot}$ WDs must be either MS stars or (sub)giants with mass $> 1.16M_{\odot}$ (Schaefer & Pagnotta 2012). On the hand, the companion's mass must be $\leq 3 - 4M_{\odot}$ to guarantee that the mass transfer is dynamically stable (Li & van den Heuvel 1997). This value is obtained under the assumption that there are strong winds from the WD if the accretion rate is higher than the upper limit of the accretion rate for stable hydrogen burning (Hachisu et al. 1996). The properties of the surviving stars after the SN Ia explosions can thus been investigated (e.g. Han 2008).

However, observations of SNe Ia and SSSs, especially the derived DTDs of SNe Ia, the existence of 1E 0035.4–7230-like sources, and the constraints on the surviving companion stars for several nearby SNe Ia, strongly suggest that the initial masses of the companion stars should occupy a wider range than thought before. Further revisions on the SD scenarios consider the effects of irradiation the soft X-rays from the WD on the companion star (van Teeseling & King 1998; King & van Teeseling 1998), a possible circumbinary disk around the WD binary (Chen & Li 2007), the mass-stripping of the companion star by the WD's wind (Hachisu et al. 2008a), and the thermal instability in the accretion disk (Xu & Li 2009; Wang et al. 2010).

In this paper, we calculate the evolution of WD/MS star binaries based on the self-excited wind model (van Teeseling & King 1998; King & van Teeseling 1998) and the mass-stripping model (Hachisu et al. 2008a) to produce SNe Ia. In these models, X-ray radiation or the wind from the

accreting WD strongly affects the structure of the companion's envelope, causing winds or mass loss from the donor star. This wind-driven evolution can stabilize the mass transfer when the companion is considerably more massive than the WD, thus avoiding the CE evolution, or enhance the mass transfer rate when the companion is less massive than the WD. It is shown that the predicted properties of the companion stars are more compatible with recent observational constraints for several SNe Ia which have been investigated in detail than in the traditional SD scenario.

We caution that several issues in the wind-driven evolution models need to be addressed. It is unclear whether the self-excited wind and the mass-stripping work jointly or independently. The stability and efficiency of the mass transfer under these circumstances depend on the parameters η , ϕ and C_1 , which are related to the efficiency of X-ray irradiation, the WD's wind velocity, and the structure of the companion star, all poorly known. Furthermore, the conditions for the wind-driven evolution are not well understood, although they are theoretically permitted. For example, most of the known WD binaries with low-mass companions are ordinary cataclysmic variables (CVs) rather SSSs, suggesting that the wind-driven case may not be popular and some kind of accident is required to trigger the high luminosities². However, there are observational hints that rapid mass transfer might have occurred in CVs. For example, Zorotovic et al. (2011) show that the mean WD mass among CVs ($M_{WD} = 0.83 \pm 0.23M_{\odot}$) is significantly larger than that found for pre-CVs ($M_{WD} = 0.67 \pm 0.21M_{\odot}$) and single WDs (see also Warner 1973; Ritter 1985; Knigge 2006; Yuasa et al. 2010; Savoury et al. 2011). One plausible explanation is that the WD mass has grown in CVs through accretion during episodes of stable hydrogen and helium burning.

A potentially important factor we have neglected is the magnetic field of the WDs. It is well known that a considerable fraction (~ 25%) of CVs possess magnetic WDs named as polars and intermediate polars. Recent observations show that WDs with magnetic fields $B \leq 3$ MG have mean mass $M_{\rm WD} = 0.68 \pm 0.04 M_{\odot}$; for WDs with B > 3 MG, $M_{\rm WD} = 0.83 \pm 0.04 M_{\odot}$ (Kepler et al. 2013), suggesting that mass growth may be related to the magnetic field strength.

Hydrogen burning on magnetic and non-magnetic WDs could be in different ways, even at the same accretion rate. For accretion onto the entire surface of a WD, the accretion rate required to sustain stable hydrogen burning is ~ $10^{-7} M_{\odot} \text{yr}^{-1}$. No CVs can reach such high rates driven by angular momentum loss due to magnetic braking and gravitational radiation. However, if the accreting material is funneled onto a small portion of the WD surface by the magnetic lines, then the local accretion rate will be large enough to sustain local stable hydrogen burning (Schaefer & Collazzi 2010). This enhances the effective rate of accretion compared to spherical accretion. The fraction of the WD surface covered by the accretion spot measured in magnetic CV systems is typically ~ $10^{-3} - 10^{-2}$ (Schaefer & Collazzi 2010, and references therein), thus steady hydrogen burning requires that the accretion rate be $\gtrsim 10^{-10} - 10^{-9} M_{\odot} \text{yr}^{-1}$. This means that magnetic WDs may achieve a long-lasting SSS phase with a greatly lower accretion rate than non-magnetic WDs. X-ray

²One possible way is a long phase of residual hydrogen burning after a mild shell flash, or a late helium shell flash of the cooling WD, after the system has already come into contact as a CV (King & van Teeseling 1998).

irradiation from the SSS will be able to heat the surface of the companion star, excite winds and sustain a relatively high accretion rate for a long time. This configuration was recently discussed by Wheeler (2012) in the context of WD/M dwarf binaries. The author argues that even modest magnetic fields on the WD and M dwarf will be able to lock the two stars together, resulting in a slowly rotating WD. The mass loss will be channeled by a magnetic bottle connecting the two stars, landing on a concentrated polar area on the WD. Luminosity from accretion and hydrogen burning on the surface of the WD may induce self-excited mass transfer. Obviously the wind-driven evolution for magnetic WDs will be of great interest as a possible pathway to SNe Ia and be investigated in the future work.

This work was supported by the Natural Science Foundation of China under grant number 11133001 and 11333004, the National Basic Research Program of China (973 Program 2009CB824800), and the Qinglan project of Jiangsu Province.

REFERENCES

- Branch, D. 1998, ARA&A, 36, 17
- Callanan, P. J., Naylor, T., Machin, G., Charles, P. A. 1989, MNRAS, 241, 37
- Chen, W.-C. & Li, X.-D. 2007, ApJ, 658, L51
- Di Stefano, R., Voss, R., & Claeys, J. S. W. 2011, ApJ, 738, L1
- Edwards, Z. I., Pagnotta, A., Schaefer, B.E. 2012, ApJ, 747, L19
- Eggleton, P. P. 1971, MNRAS, 151, 351
- Eggleton, P. P. 1973, MNRAS, 163, 279
- Filippenko, A. V. 1997, ARA&A, 35, 309
- Fuhrmann, K. 2005, MNRAS, 359, L35
- González-Hernández, J. I. G., Ruiz-lapuente, P., Filippenko, A., et al. 2009, ApJ, 691, 1
- González-Hernández, J. I., Ruiz-Lapuente, P., Tabenero, H. M., Montes, D. et al. 2012, Nature, 489, 533
- Hachisu, I., Kato, M., & Nomoto, K. 1996, ApJ, 470, L97
- Hachisu, I. & Kato, M. 2003, ApJ, 588, 1003
- Hachisu, I., Kato, M., & Nomoto, K. 2008a, ApJ, 679, 1390

- Hachisu, I., Kato, M., & Nomoto, K. 2008b, ApJ, 683, L127
- Han, Z. 2008, ApJ, 677, L109
- Han, Z. & Podsiadlowski, Ph. 2004, MNRAS, 350, 1301
- Howell, D. A. 2011, Nature Communications, 2, 350
- Hoyle, F. & Fowler, W. A. 1960, ApJ, 132, 565
- Iben, I. & Tutukov, A. V. 1984, ApJ, 54, 335
- Ihara, Y., Ozaki, J., Doi, M., et al. 2007, PASJ, 59, 811
- Ivanova, N. & Taam, R. 2004, ApJ, 601, 1058
- Justham, S. 2011, ApJ, 730, L34
- Kahabka, P. 1996, A&A, 306, 795
- Kahabka, P. & van den Heuvel. E. P. J. 1997, ARA&A, 35, 69
- Kashi, A. & Soker, N. 2011, MNRAS, 417, 1466
- Kato, M. & Hachisu, I. 2004, ApJ, 613, L129
- Kepler, S. O., Pelisoli, I., Jordan, S., Kleinman, S. J., & Koester, D. et al. 2013, MNRAS, 429, 2934
- Kerzendorf, W. E., Childress, M., Scharwächter, J., Do, T, & Schmidt, B. P. 2013, arXiv:1309.5964
- Kerzendorf, W. E., Schmidt, B. P., Laird, J. B., Podsiadlowski, P., Bessell, M. S. 2012, ApJ, 759, 7
- Kerzendorf, W. E., Schmidt, B. P., Laird, J. B., Podsiadlowski, P., Bessell, M. S. 2013, ApJ, 774, 99
- King, A. R. & van Teeseling, A. 1998, A&A, 338, 965
- Knigge, C. 2006, MNRAS, 373, 484
- Landau, L. D. & Lifshitz, E. M. 1975, in Course of Theoretical Physics, Pergamon International Library of Science, Technology, Engineering and Social Studies (4th rev. Engl. ed.; Oxford: Pergamon)
- Langer, N., Deutschmann, A., Wellstein, S., & Höflich, P., 2000, A&A, 362, 1046
- Li, X.-D. & van den Heuvel, E. P. J. 1997, A&A, 322, L9
- Li, W., Bloom, J. S., Podsiadlowski, Ph. et al. 2011, Nature, 480, 348

- Lü, G., Zhu, C., Wang Z., & Wang, N. 2009, MNRAS, 396, 1086
- Maoz, D. & Mannucci, F. 2012, PASA, 29, 447
- Marietta, E., Burrows, A., & Fryxell, B. 2000, ApJS, 128, 615
- Munari, U. & Renzini, A. 1992, ApJ, 397, L87
- Naylor, T., Callanan, P. J., Machin, G., & Charles, P. A. 1989, IAU Circ., No.4747
- Nielsen, M. T. B., Voss, R., & Nelemans, G. 2012, MNRAS, 426, 2668
- Nomoto, K. 1982, ApJ, 253, 798
- Nomoto, K., Iwamoto, K., & Kishimoto, N. 1997, Science, 276, 1378
- Perlmutter, S., Aldering, G., Goldhaber, G. et al. 1999, ApJ, 517, 565
- Podsiadlowski, Ph. 2010, Astron. Nachr., 331, 218
- Prialnik, D. & Kovetz, A. 1995, ApJ, 445, 789
- Rappaport, S., Di Stefano, F., & Smith, J. D. 1994, ApJ, 426, 492
- Rappaport, S., Verbunt, F., & Joss, P. C. 1983, ApJ, 275, 713
- Riess, A., Filippenko, A. V., Challis, P. et al. 1998, ApJ, 116, 1009
- Ritter, H. 1985, A&A, 148, 207
- Ruiz-Lapuente, P. et al. 2004, Nature, 431, 1069
- Savoury, C. D. J., Littlefair, S. P., Dhillon, V. S. et al. 2011, MNRAS, 415, 2025
- Schmidtke, P. C., Cowley, A. P., McGrath, T. K., Hutchings, J. B., Crampton, D. 1996, AJ, 111, 788
- Schaefer, B. E. & Collazzi, A. C. 2010, AJ, 139, 1831
- Schaefer, B. E. & Pagnotta, A. 2012, Nature, 431, 164
- Starrfield, S., Timmes, F.X., Hix, W.R., et al. 2004, ApJ, 612, L53
- Tutukov, A. V. & Yungelson, L. R. 1981, Nauchnye Informatsii., 49, 3
- van den Heuvel, E. P. J. et al. 1992, A&A, 262, 97
- van Teeseling, A. & King, A. R. 1998, A&A, 338, 957
- Verbunt, F. & Zwaan, C. 1981, A&A, 100, L7

- Wang, B. & Han, Z. 2012, New A Rev., 56, 122
- Wang, B., Li, X.-D., & Han, Z., 2010, MNRAS, 401, 2729
- Warner, B. 1973, MNRAS, 162, 189
- Webbink, R. F. 1984, ApJ, 277, 355
- Welan, I. & Iben, I. 1973, ApJ, 277, 355
- Wheeler, J. C. 2012, ApJ, 758, 123
- Xu, X.-J. & Li, X.-D. 2009, A&A, 495, 243
- Yaron, O., Prialnik, D., Shara, M. M., & Kovetz, A. 2005, ApJ, 623, 398
- Yuasa, T., Nakazawa, K., Makishima, K., et al. 2010, A&A, 520, A25
- Yungelson, L. R., Livio, M., Tutukov, A. V., & Saffer, R. A., 1994, ApJ, 420, 336
- Yungelson, L. R., Livio, M., Truran, J. W., Tutukov, A., & Fedorov, A. 1996, ApJ, 446, 890
- Zorotovic, M., Schreiber, M., & Gäsicke, B. 2011, A&A, 536, A42

This preprint was prepared with the AAS ${\rm IAT}_{\rm E}{\rm X}$ macros v5.2.

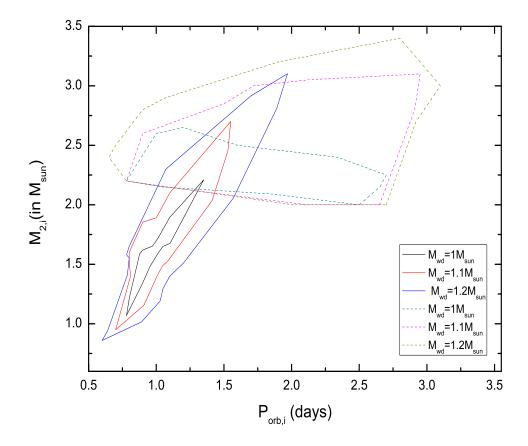


Fig. 1.— The solid lines outline the distributions of the initial orbital periods and companion masses of the progenitors of SNe Ia in Case 1. The dashed lines are for no-wind evolution.

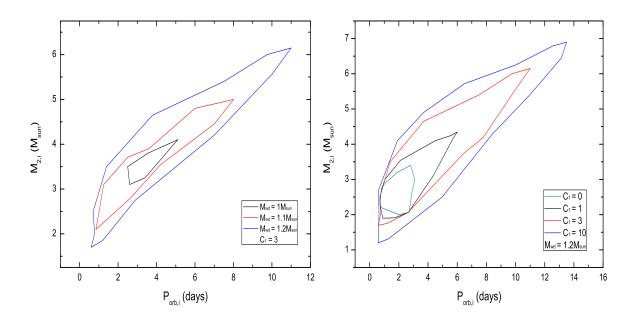


Fig. 2.— Distributions of the initial orbital periods and companion masses of the progenitors of SNe Ia in Case 2.

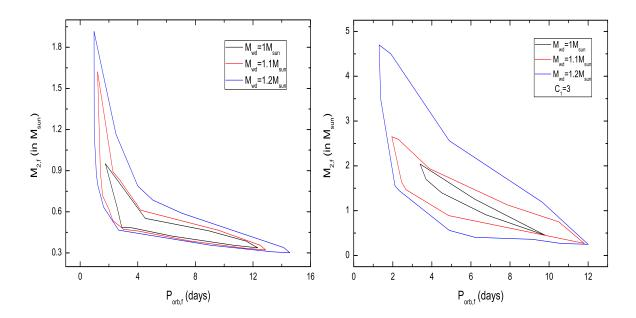


Fig. 3.— Distributions of the companion masses and orbital periods when the WD grows to $1.38 M_{\odot}$ in Cases 1 (left) and 2 (right)

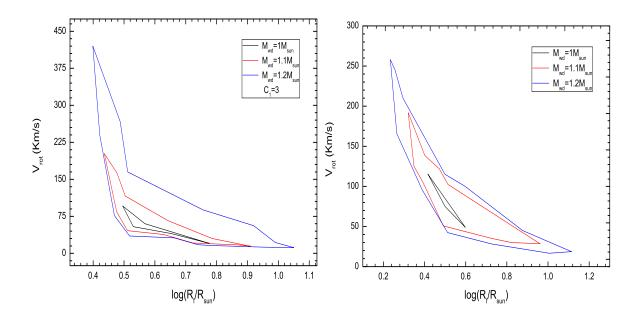


Fig. 4.— Distributions of the rotating velocities and radii of the companion when the WD grows to $1.38 M_{\odot}$ in Cases 1 (left) and 2 (right).

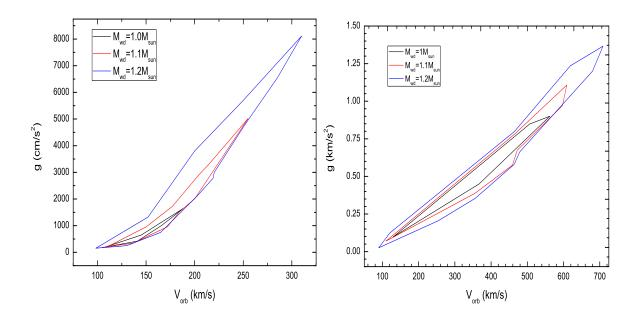


Fig. 5.— Distributions of the surface gravities and orbital velocities of the companion when the WD grows to $1.38M_{\odot}$ in Cases 1 (left) and 2 (right).

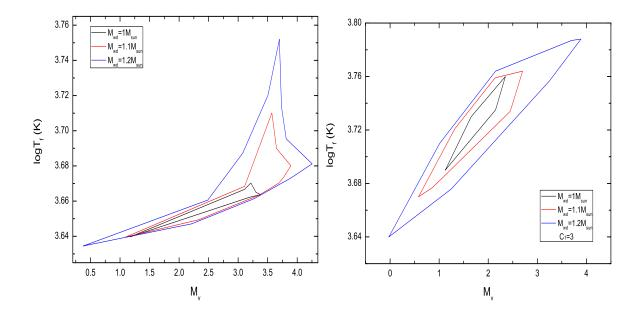


Fig. 6.— Distributions of the surface effective temperatures and absolute magnitudes of the companion when the WD grows to $1.38M_{\odot}$ in Cases 1 (left) and 2 (right).

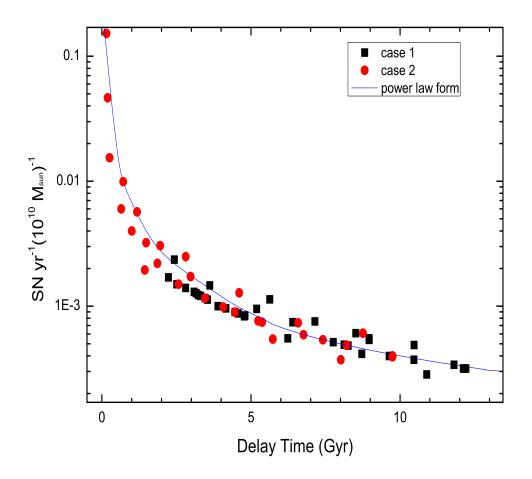


Fig. 7.— Distributions of the delay time of SNe Ia. The blue line represents the empirical power-law form Eq. (7) for our Galaxy.