

# Multiple re-encounter approach to radical pair reactions and the role of nonlinear master equations

Jens Clausen,<sup>1,2</sup> Gian Giacomo Guerreschi,<sup>2,3</sup> Markus Tiersch,<sup>1,2</sup> and Hans J. Briegel<sup>1,2</sup>

<sup>1</sup>*Institute for Theoretical Physics, University of Innsbruck, Technikerstr. 25, A-6020 Innsbruck, Austria*

<sup>2</sup>*Institute for Quantum Optics and Quantum Information,  
Austrian Academy of Sciences, Technikerstr. 21a, A-6020 Innsbruck*

<sup>3</sup>*Department of Chemistry and Chemical Biology, Harvard University, Cambridge MA 02138 USA*

(Dated: July 4, 2021)

We formulate a multiple-encounter model of the radical pair mechanism that is based on a random coupling of the radical pair to a minimal model environment. These occasional pulse-like couplings correspond to the radical encounters and give rise to both dephasing and recombination. While this is in agreement with the original model of Haberkorn and its extensions that assume additional dephasing, we show how a nonlinear master equation may be constructed to describe the conditional evolution of the radical pairs prior to the detection of their recombination. We propose a nonlinear master equation for the evolution of an ensemble of independently evolving radical pairs whose nonlinearity depends on the record of the fluorescence signal. We also reformulate Haberkorn's original argument on the physicality of reaction operators using the terminology of quantum optics/open quantum systems. Our model allows one to describe multiple encounters within the exponential model and connects this with the master equation approach. We include hitherto neglected effects of the encounters, such as a separate dephasing in the triplet subspace, and predict potential new effects, such as Grover reflections of radical spins, that may be observed if the strength and time of the encounters can be experimentally controlled.

## I. INTRODUCTION

It has been shown that certain birds such as the European Robin use the geomagnetic field for orientation [1]. The presently leading hypothesis for this magnetic sense is the radical pair mechanism (RPM) [2, 3], which is a model of a light-induced chemical reaction whose products depend on an external magnetic field. Two paired electrons undergo photo-induced separation and evolve due to their coupling with surrounding nuclear spins until they recombine, giving rise to a biological signal which depends on their spin state and hence on the geomagnetic field. The field sensitivity is thus based on unpaired electron spins that constitute the radical pair (RP). Such reactions have been studied extensively in the context of spin chemistry [3], and avian magnetoreception [4].

This work is in part motivated by the recent controversy on the proper reaction operators [5–10]. Our goal is to encompass and enlarge the variety of possible descriptions but, at the same time, to clearly distinguish between parameters which depend on the specific setup and that ultimately must be measured, and the requirements of a formal description with a consistent interpretation. Despite its potential role in bird navigation, we here restrict ourselves to the RPM itself, leaving open its role in quantum biology. The reason is that it is often easier to design experiments in order to test a given theory in vitro than in vivo. An example where the influence of the strength of an external magnetic field on the recombination fluorescence has been investigated experimentally in solution is Pyrene-Dimethylaniline (Py-DMA) as acceptor-donor pair [3, 11]. In contrast, the *directional* sensitivity of the chemical compass requires some anisotropy of either the initial state, or the molecule or its

surroundings, which must be aligned in the bird [2, 3, 12]. Which molecules are involved remains unknown to date, although the photopigment cryptochrome has been found in the retina of the bird's eye. It is obvious that the details of these reactions depend on the respective setup, such as the molecules involved, the way the radicals are formed, their environment, and the whereabouts of the reaction products, which suggests a large variety of possible scenarios. It is therefore reasonable to consider a simplified model that captures their commonalities and allows one to explain the relevant experiments. In particular, we skip intermediate reaction steps associated with short-lived transient states.

We assume that the RPM takes place in a chemical system which has a stable ground state with two paired electrons. This system can consist of a donor-acceptor-pair of two separate molecules or a single molecule that can undergo a photo-induced dissociation or conformational change. We distinguish between the external kinetics of the chemical system which is assumed to be describable as a diffusion and its internal dynamics. While the internal dynamics involves quantum processes which depend on the external kinetics, the diffusion itself is here regarded as a classical process that is independent on what is going on internally in the chemical system. Our model assumes that the system's diffusion, during which the internal state evolves unitarily, is occasionally interrupted by encounters (collisions) of the radicals, which have on the internal state the effect of a generalized measurement. Such measurements may be completely unread, or they may be more or less perfectly read out, typically, by means of a fluorescence detector.

In this work, we derive a general reaction operator describing the recombination of the RP by an interaction of

the chemical system with a model environment. This allows for varying degrees of relaxation and dephasing and contains the models of Haberkorn [13] as well as Jones and Hore [5] as special cases corresponding to either pure or balanced relaxation and dephasing, respectively. We also compare this with a different approach put forward by Kominis [14, 15] who suggests the use of a nonlinear master equation. We can rule out the latter approach based on general considerations; at the same time, we explain how a (different) nonlinear equation can be applied to describe a RP-evolution conditioned on a record of measurements. Note that there exist alternative models based on an electric dipole field caused by accumulation of molecules in a long-lived triplet signaling state [16] or models based on quantum criticality [17]. In our approach, we do not distinguish between different chemical reaction products, i.e., we assume one single ground state. This distinction is made in the different orthogonal final states of our model environment.

We further develop a Markovian diffusion model for the mechanical motion of the RP, presupposing encounters of the radicals as a necessary condition for their recombination. The encounters are described as a transient interaction with the model environment and form part of a quantum measurement process. We consider a read-out of these measurements with given efficiency, thus allowing for conditional evolution and feedback. The master equation approach to the reaction operator can be obtained from this encounter model as a limiting case. In this way, we show how different re-encounter models [18–20] affect the master equation. This is relevant, since a large variety of scenarios is conceivable for the molecular motion, such as a one- two-, or three-dimensional free diffusion, caged diffusion, where the radicals are confined within a micelle or connected by a flexible chain. Alternatively, they could be located on different parts of a stiff molecule which might be excited by vibrational degrees of freedom and in addition undergo conformational changes.

An analysis of the RPM will provide a better understanding of the processes involved in magnetoreception [21–23], which in turn may help to develop future applications inspired by natural processes. For example, it has been demonstrated experimentally that a RP-reaction can be used to map nanomagnetic fields [24]. An artificial chemical compass may potentially allow for a nanoscale mapping of the direction of the magnetic fields, solely by distributing suitable chemicals onto or into a substrate or organism, followed by an optical excitation and analysis of these chemicals. There would hence be no need to scan the field directly by an external magnetic sensor.

This work is organized as follows. After this introduction, the use of nonlinear master equations is motivated in Sec. II in a general context. Sec. III outlines the RPM focusing on the evolution of separated RPs and their creation and recombination. Sec. IV introduces the model environment and applies it to derive a general description of reactions caused by the RP-encounters. Ex-

ponential and master-equation models are described as limiting cases. The remainder of the paper limits to a simplified case that ignores dephasing in the triplet subspace. Sec. V reconsiders the master equations in order to put them in relation to existing literature, and Sec. VI discusses the statistics and effect of multiple encounters. After that, Sec. VII investigates the RP-evolution prior to fluorescence detection described by a nonlinear master equation. Sec. VIII generalizes to the scenario of a RP-ensemble rather than a single chemical system and derives a nonlinear master equation for the evolution of an ensemble member given a fluorescence record. Sec. IX discusses types of encounters allowed by our model and derives the singlet yield of the exponential model. Finally, a summary and outlook on future work is provided in Sec. X. Auxiliary information on master equations, jump operators, and non-Hermitian coherent evolution is given in an appendix.

## II. NONLINEAR MASTER EQUATIONS

Recently, nonlinear evolution equations have been suggested for the description of the RPM [14, 15], which initiated a controversy on the correct reaction operator. Nonlinear master equations have in fact been discussed for a long time to allow for the description of conditional state evolutions. In what follows, we provide an introduction into their emergence and meaning, which is not restricted to the context of the RPM.

### A. Equivalence of trace-reducing and nonlinear master equations

We consider a linear non-trace (but positivity) preserving evolution

$$\frac{\partial}{\partial t} \hat{\rho}_N = \mathcal{L}(t) \hat{\rho}_N, \quad (1)$$

$$\hat{\rho}_N(t) = \mathcal{T}_+ e^{\int_0^t d\tau \mathcal{L}(\tau)} \hat{\rho}(0), \quad (2)$$

where the index N denotes an improper density matrix, that must be normalized according to

$$\hat{\rho} = \frac{\hat{\rho}_N}{\text{Tr} \hat{\rho}_N}. \quad (3)$$

The formal solution of (1) has been expressed in (2) using positive time ordering  $\mathcal{T}_+$ . Here we assume that  $\text{Tr}[\hat{\rho}_N(0)] = 1$ , so that we can write  $\hat{\rho}(0)$  for short. Inserting (1) into the time derivative of (3) gives

$$\frac{\partial}{\partial t} \hat{\rho} = (\mathcal{L} - \langle \mathcal{L} \rangle) \hat{\rho}, \quad \langle \mathcal{L} \rangle = \text{Tr}(\mathcal{L} \hat{\rho}), \quad (4)$$

whose solution is given by (3) together with (2). In contrast to (1), (4) contains a nonlinearity caused by the term  $\langle \mathcal{L} \rangle$ . Note that this notation is consistent with the

fact that a state for which the time derivative in (4) vanishes constitutes an eigenstate of  $\mathcal{L}$ ,  $\mathcal{L}\hat{\rho} = \langle \mathcal{L} \rangle \hat{\rho}$ . We may also write

$$p(t) = \text{Tr}[\hat{\rho}_N(t)], \quad \dot{p} = \text{Tr}(\mathcal{L}\hat{\rho}_N), \quad (5)$$

$$\langle \mathcal{L} \rangle = \frac{\dot{p}}{p} = \frac{d}{dt} \ln p(t). \quad (6)$$

In summary, (1) and (4) can be transformed into each other by the normalization (3). A nonlinear trace-preserving master equation (4) allows one to describe the state evolution conditioned on a given history. The nonlinearity results from describing a continuous transformation associated with a non-unit probability as a trace-preserving evolution. In this case,  $p(t)$  in (5) is the probability in the state transformation (3), and  $\langle \mathcal{L} \rangle$  represents a normalized probability rate. Independent of this, a linear non-trace preserving master equation (1) is obtained if  $\hat{\rho}_N$  is a projection of the normalized system state  $\hat{\rho}$  onto a given subspace of interest, and  $p(t)$  is then the probability to find the state in this subspace. Such a case occurs in the description of leakage phenomena [25].

Eq. (4) may also contain an incomplete trace-preservation, e.g., the term  $\langle \mathcal{L} \rangle$  may be replaced with  $\langle \mathcal{L}_P \rangle$ , where  $\mathcal{L} = \mathcal{L}_P + \mathcal{L}_Q$  is some decomposition. The resulting equation is then neither linear nor trace preserving. In Sec. VII, we will in the context of the RPM derive an evolution equation for the state of a chemical system which refers to a given outcome of a continuous measurement (absence of a recombination fluorescence signal). In a first step, this equation is then made trace-preserving as done in (4), which introduces a nonlinearity. In a second step, the equation is projected onto a subspace of interest (the RP-subspace of the chemical system, which we call R-subspace for short), after which it no longer preserves the trace. Since a leakage out of the subspace of interest may not contradict the outcome of the continuous measurement (a recombination of the RP may occur undetected), the second step does *not* recover linearity and the equation thus obtained is indeed neither linear nor trace preserving.

### B. Jumpless continuous observation

To give an example of a nonlinear trace preserving evolution, we first consider a discrete input-output relation as generated by an “instrument” [a quantum information (QI) term for an input-output device that performs a measurement]. We may start from a decomposition  $\mathcal{A}_{\text{CPT}} = \sum_i \mathcal{A}_i$  of a completely positive trace preserving (CPT) map  $\mathcal{A}_{\text{CPT}}$  into completely positive but trace reducing maps  $\mathcal{A}_i$ . A state transformation can then be written as

$$\mathcal{A}_{\text{CPT}}\hat{\rho} = \sum_i \hat{\rho}_{N,i}, \quad \hat{\rho}_{N,i} = \mathcal{A}_i\hat{\rho}, \quad (7)$$

$$= \sum_i p_i \hat{\rho}_i, \quad \hat{\rho}_i = \frac{1}{p_i} \mathcal{A}_i\hat{\rho}, \quad p_i = \langle \mathcal{A}_i \rangle. \quad (8)$$

Eq. (8) describes the action of an instrument, which operates on an input state  $\hat{\rho}$  and displays with probability  $p_i$  a classical output  $i$  and as quantum output a transformed input state  $\hat{\rho}_i$ . The averaged output  $\mathcal{A}_{\text{CPT}}\hat{\rho}$  is then obtained by ignoring the classical output. Alternatively, (8) can be written in short form (7). Physically, an instrument may be realized by performing a coupling  $\hat{U}$  of the system with an auxiliary system A (which in QI-jargon is usually referred to as “ancilla”) in a known state  $\hat{\rho}_A$  after which the ancilla is measured. Ascribing measurement outcome  $i$  to an element  $\hat{\Pi}_i$  of a positive operator-valued measure (POVM, i.e.,  $\hat{\Pi}_i \geq 0$ ,  $\sum_i \hat{\Pi}_i = 1$ ) acting on the ancilla, the transformation of the input state associated with the classical outcome  $i$  is

$$\mathcal{A}_i\hat{\rho} = \text{Tr}_A(\hat{U}\hat{\rho} \otimes \hat{\rho}_A \hat{U}^\dagger \hat{\Pi}_i). \quad (9)$$

A detection event associated with  $\hat{\Pi}_i$  thus induces a transformation  $\mathcal{A}_i$ . The  $\hat{\Pi}_i$  (and  $\hat{\rho}_A$ ) could be replaced with projectors by replacing  $\hat{U}$  with an enlarged operator, the use of a POVM is however more convenient, since it is (as  $\hat{U}$ ) associated with the operation of a given physical device.

In order to make the transition to a continuous evolution equation, we assume that between time  $t$  and  $t + dt$ , a transformation  $\mathcal{A}_0$  is carried out with probability  $p = r dt$ , where  $r$  is some given probability density, e.g., due to an instrument which is activated at random times with a rate  $r$ . Ignoring the normalization of the state and probability of success, the change of state is

$$\hat{\rho}_N(t + dt) = \hat{\rho}_N(t) + r dt \Delta \hat{\rho}_N, \quad (10)$$

$$\Delta \hat{\rho}_N = \mathcal{A}_0 \hat{\rho}_N - \hat{\rho}_N, \quad (11)$$

which gives (1) with

$$\mathcal{L} = r(\mathcal{A}_0 - 1). \quad (12)$$

If normalization is taken into account, the change of state now becomes

$$\hat{\rho}(t + dt) = \hat{\rho}(t) + r dt p_0 \Delta \hat{\rho}, \quad (13)$$

$$\Delta \hat{\rho} = p_0^{-1} \mathcal{A}_0 \hat{\rho} - \hat{\rho}, \quad (14)$$

where  $p_0 = \langle \mathcal{A}_0 \rangle$  is the probability that the particular  $\mathcal{A}_0$  is realized under the condition that the instrument (8) is activated. This can also be written as (4) with (12). Note that (12) vanishes for the identity transformation,  $\mathcal{A}_0 = 1$ , as it should be. In case that  $\mathcal{A}_0 = \mathcal{A}_{\text{CPT}}$  preserves the trace, the nonlinearity disappears in (4),  $\langle \mathcal{L} \rangle = 0$ . Other terms  $\tilde{\mathcal{L}}$  may be added to (12), to account for additional (trace preserving) effects.

Eq. (12) implies that  $\mathcal{A}_0$  describes the absence of any jump-like events such as detector clicks observed at discrete instances of time. This conditional dark evolution is a special case of a continuous measurement of variables with a continuous spectrum  $\mathbf{x} \in \mathbb{R}^n$ , for which  $\mathcal{A}_0$  is replaced with  $\mathcal{A}_{\mathbf{x}}$ , where  $\mathbf{x}(t)$  describes a specific measurement record (history). We conclude with two examples of jumpless conditional evolutions.

### 1. Example of occasional projections

Let us assume that

$$\mathcal{A}_0 = \mathcal{P}, \quad (15)$$

where  $\mathcal{P} = \mathcal{P}^2$  is a projection, repeated at random times with rate  $r$ . By spectral decomposition,  $\alpha^{\mathcal{P}} = 1 + (\alpha - 1)\mathcal{P}$ , so that  $\mathcal{L} = r(\mathcal{P} - 1)$  and  $e^{\mathcal{L}t} = e^{-rt}(e^{rt})^{\mathcal{P}} = e^{-rt}(1 - \mathcal{P}) + \mathcal{P}$ , and the state evolution (3) becomes

$$\hat{\rho}(t) = p^{-1}\mathcal{G}(t, 0)\hat{\rho}(0), \quad (16)$$

$$p(t) = \text{Tr}[\mathcal{G}(t, 0)\hat{\rho}(0)], \quad (17)$$

$$\mathcal{G}(t, 0) = e^{-rt}(1 - \mathcal{P}) + \mathcal{P}. \quad (18)$$

An initial state  $\hat{\rho}(0)$  is thus asymptotically projected onto  $\hat{\rho}(\infty) = p^{-1}\mathcal{P}\hat{\rho}(0)$ , and  $p = \text{Tr}[\mathcal{P}\hat{\rho}(0)]$  is the corresponding probability.

Care must be taken to ensure that  $\mathcal{A}_0$  is physical in the sense that it describes the outcome of a measurement according to (7) – (9). If instead of (15) we used the complementary projection  $\mathcal{A}_0 = 1 - \mathcal{P}$ , and inserted  $\mathcal{P}(\cdot) = \hat{P} \cdot \hat{P}$  with some projector  $\hat{P}$ , then (1) and (12) would suggest  $\frac{\partial}{\partial t}\hat{\rho}_N = -r\hat{P}\hat{\rho}_N\hat{P}$ , which is just the equation shown in [13] to be unphysical. The correct form should read  $\mathcal{A}_0 = \mathcal{A}_{\text{CPT}} - \mathcal{P}$ , where  $\mathcal{A}_{\text{CPT}} = \mathcal{P} + \mathcal{Q}$  with  $\mathcal{Q}(\cdot) = \hat{Q} \cdot \hat{Q}$ , and  $\hat{Q} = 1 - \hat{P}$  is the orthogonal complement. That is, the projectors add to the identity, whereas the corresponding projective maps add to the trace-preserving map (here again a projective map), but not the identity. With this we get  $\frac{\partial}{\partial t}\hat{\rho}_N = r(\hat{P}\hat{\rho}_N\hat{P} - \{\hat{P}, \hat{\rho}_N\})$ , which is just the type of equation considered in [5].

### 2. Example of one-atom maser

Another example is given in [26], where at random times but with a given rate  $r$ , diagnosis atoms enter a cavity (i.e.,  $p = rdt$  is the probability that an atom enters between  $t$  and  $t + dt$ ). The atoms traverse the cavity field, after which they pass a detector as depicted in Fig. 1. The atoms are regarded as two-level systems and

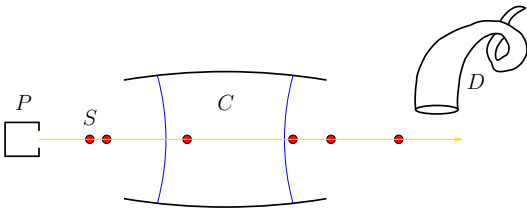


FIG. 1. (color online). Scheme of a one-atom (or micro-) maser. A preparation device P prepares atoms S, which are regarded as two-level systems, in a given initial state. The atoms traverse a resonator at random time instances, where they interact with a cavity field C for a fixed time period. Afterwards they pass a detector D which either detects them in one out of two fixed basis states or fails to detect them.

the possible detection events are

$$\hat{\Pi}_A = p_A|A\rangle\langle A|, \quad (19)$$

$$\hat{\Pi}_B = p_B|B\rangle\langle B|, \quad (20)$$

$$\hat{\Pi}_0 = (1 - p_A)|A\rangle\langle A| + (1 - p_B)|B\rangle\langle B|, \quad (21)$$

corresponding to the detection of state A (B) with classical detection efficiencies  $p_A$  ( $p_B$ ), or a failed detection. The induced transformations of the cavity field are

$$\mathcal{A}_A = p_A\mathcal{A}, \quad (22)$$

$$\mathcal{A}_B = p_B\mathcal{B}, \quad (23)$$

$$\mathcal{A}_0 = (1 - p_A)\mathcal{A} + (1 - p_B)\mathcal{B}, \quad (24)$$

whereas  $\mathcal{A}_{\text{CPT}} = \mathcal{A} + \mathcal{B}$  describes the transformation of the cavity field if the detector is ignored. The evolution of the cavity field between detector clicks is then described by (4) together with (12), where (24) is used for  $\mathcal{A}_0$ . While a broken detector,  $p_A = p_B = 0$ , reduces dark to unconditional evolution,  $\mathcal{A}_0 = \mathcal{A}_{\text{CPT}}$ , a perfect detector,  $p_A = p_B = 1$ , renders failed counts impossible,  $\mathcal{A}_0 = 0$ . An additional  $\hat{\mathcal{L}}$  with  $\langle \hat{\mathcal{L}} \rangle = 0$  may be added to  $\mathcal{L}$  to take into account additional effects such as a unitary evolution of the cavity field during the passage of the atoms. Here,  $\langle \mathcal{L} \rangle \equiv \langle r(\mathcal{A}_0 - 1) \rangle = -rp_{\text{click}}(t)$ , where  $p_{\text{click}}(t) = \langle 1 - \mathcal{A}_0 \rangle = p_A\text{Tr}(\mathcal{A}\hat{\rho}) + p_B\text{Tr}(\mathcal{B}\hat{\rho})$  is the probability that an atom that entered the cavity at time  $t$  is detected (in state A or B). Defining  $k = rp_{\text{click}}$  and comparing with (5) and (6) gives as normalization factor the probability  $p(t) = \text{Tr}[\hat{\rho}_N(t)] = e^{-\int_0^t d\tau k(\tau)} = e^{-kt}$  of the state transformation, i.e, the probability that no click occurs during the time interval  $(0, t]$ . In the last identity we have assumed that  $k$  remains constant. Hence  $\frac{d}{dt}[1 - p(t)] = ke^{-kt}$  is the waiting time distribution until the first click is observed.

## III. SPIN CONVERSION WITHIN THE EXPONENTIAL MODEL

After having motivated the use of non-trace preserving and nonlinear master equations in the previous section, we will now discuss an application of (1) in the context of the RPM. We consider a chemical system consisting of two electron spins which, upon their spatial separation, evolve under the influence of a local nuclear spin environment and possible external magnetic fields, while performing some mechanical motion. This individual evolution is therefore occasionally interrupted by transient short-time re-encounters of the electrons, where random direct electron interactions affect the two-electron spin state. On the other hand, such encounters are a necessary pre-condition for a possible recombination of the RP. Our model describes these effects as a generalized measurement by means of an interaction with a minimal model environment, that is switched on during the time of encounters. We thus decompose the generator of the



evolution (1) according to

$$\mathcal{L} = \mathcal{L}_{\text{betw}} + \mathcal{L}_{\text{enc}}, \quad (25)$$

$$\mathcal{L}_{\text{betw}} = -i[\hat{H}, \cdot] + \mathcal{L}_{\text{diss}}. \quad (26)$$

The term  $\mathcal{L}_{\text{enc}}$  describes the effect of the encounters, such as possible dephasing and recombination, and thus gives rise to the various reaction operators suggested for the RPM. It is one of the main subjects of this work, and in the next section we will derive expressions for it. The other term  $\mathcal{L}_{\text{betw}}$  takes into account all effects which cannot be attributed to the encounters, in particular interactions with local nuclear spins and external magnetic fields, which can be described by means of a Hamiltonian  $\hat{H}$ , and potential additional dissipative effects  $\mathcal{L}_{\text{diss}}$  affecting the two separated electron spins. Although in practice such additional decoherence due to interactions with the environment of the radicals (spin relaxation) is likely, it may be indistinguishable from similar effects originating from the encounters and happens on longer timescales. In this work, we will hence ignore the latter term, i.e., we set  $\mathcal{L}_{\text{diss}} = 0$ . In this section we will however briefly outline the origin of  $\hat{H}$  that gives rise to a unitary spin evolution. Within an (idealized) exponential model, one single encounter is sufficient to terminate the unitary spin evolution as it induces a chemical transition to reaction products. This allows one to divide the total RPM-reaction cycle into three steps and place it within a simple state preparation-evolution-measurement scheme, which we outline in this section.

### A. RP-creation and initial state

Upon absorption of a photon by the chemical system, one of two paired electrons in a singlet state is excited from the highest occupied to the lowest unoccupied molecular orbital (HOMO-LUMO transition) and subsequently transferred to a separate location, leaving behind the other electron. Each of the two locations now possesses an unpaired electron and thus together they form a RP. If we assume that this formation process itself occurs fast on the time scale of the subsequent unitary evolution, that the two electrons originate from a single pair of covalently bound electrons in a singlet state, and that other effects such as spin-orbit coupling can be neglected, the electron spin state of a newly formed RP can be assumed to be the singlet state  $|S\rangle = (|\uparrow\downarrow\rangle - |\downarrow\uparrow\rangle)/\sqrt{2}$ . Since the nuclear spin states are not affected by this formation process, the initial state of the chemical system can be assumed to be  $\hat{\rho}(0) = |S\rangle\langle S| \otimes \frac{\hat{\mathbb{I}}_{\text{nuc}}}{\text{Tr}(\hat{\mathbb{I}}_{\text{nuc}})}$ .

For a magnetic field strength of  $B = 1\text{T}$  as used in ESR spectroscopy, the free electron resonance  $\nu_{\text{res}}/B = \mu_B g/h = 28.02\text{ GHz/T}$  lies in the microwave range ( $\lambda = c/\nu \approx 1\text{cm}$ ), and for the geomagnetic field  $B = 47\mu\text{T}$  in the medium-wave radio-frequency region ( $\nu_{\text{res}} = 1.316\text{ MHz}$ ,  $\lambda \approx 200\text{m}$ ). For comparison, at room temperature  $T = 298\text{K}$ , thermal radiation  $\nu_{\text{th}} = k_B T/h = 6.211 \cdot 10^{12}\text{Hz}$

$= 2.22 \cdot 10^2 \nu_{\text{res}}(1\text{T}) = 4.72 \cdot 10^6 \nu_{\text{res}}(47\mu\text{T})$  is orders of magnitude higher in energy and falls in the mid-infrared,  $\lambda_{\text{th}} \approx 50\mu\text{m}$ . We can therefore conclude, that each of the nuclear spins by themselves are in the maximally mixed state  $\frac{1}{2}\hat{\mathbb{I}}_2$ . The same holds for the RP-electrons due to their initial state (see below), and remains so at later times, since the electron state in thermal equilibrium is consistent with it.

### B. Unitary evolution

In the subsequent evolution step, the chemical system remains in its new conformation or in the form of two radicals diffusing in solution. The hyperfine coupling of each of the electron spins to the nearby nuclear spins under the influence of an external such as the geomagnetic field drives a spin interconversion (intersystem crossing) of the two-electron spin state, that is, the initial singlet state gradually acquires overlap with the triplet state manifold during the time of separation. Typical nuclides, which reside on the chemical system itself, are  $^1\text{H}$  of spin  $1/2$  and  $^{14}\text{N}$  of spin  $1$ , whereas  $^{12}\text{C}$  and  $^{16}\text{O}$  are of spin  $0$ . This evolution would occasionally be interrupted (in the multiple-encounter model discussed below) or terminated (in the exponential model) by encounters of the radicals, during which direct interactions between the electrons such as short-range dipolar and exchange interactions dominate over the hyperfine couplings.

We thus assume that the state of the chemical system evolves unitarily during such time intervals, with a Hamiltonian given by the Zeeman and hyperfine interactions according to [27],

$$\hat{H} = \sum_{m=1}^2 \hat{H}_m, \quad \hat{H}_m = \hat{S}_m \cdot (\mathbf{B} + \hat{\mathbf{I}}_m). \quad (27)$$

$\hat{S}_m = \mu_B \frac{g_m}{2} \hat{\sigma}_m$  is the operator of the electron spin at radical  $m$ , where  $\hat{\sigma}_m$  is the respective vector of Pauli matrices,  $\mu_B = \frac{e\hbar}{2m_e}$  is the Bohr magneton, and  $g_m \approx g_e \approx 2$  is the respective effective  $g$ -factor, which may vary slightly from the value  $g_e$  of a free electron due to the molecular environment. The  $\hat{\mathbf{I}}_m = \sum_{k=1}^{N_m} \gamma_{mk} \cdot \hat{\mathbf{I}}_{mk}$  are given by the operators  $\hat{\mathbf{I}}_{mk}$  of nuclear spin  $k$  located at radical  $m$  and the respective hyperfine coupling tensors  $\gamma_{mk}$  with respect to electron spin  $\hat{S}_m$ .  $\mathbf{B}$  is the classical external magnetic field whose value can be regarded to be the same for both electron spins. Eq. (27) disregards the dipolar [ $\mathcal{O}(R^{-3})$ ] and exchange interaction [ $\mathcal{O}(e^{-R})$ ] between spins belonging to different radicals, assuming that radicals diffusing in solution are separated by a sufficiently large distance  $R$ . If the radicals are located on the same molecule, the two interactions may cancel each other [28]. Eq. (27) also neglects any interactions of the nuclear spins with the external magnetic field and among themselves due to the mass difference between electrons and nuclei,  $m_e = \mathcal{O}(10^{-3}m_{\text{nuc}})$ . This model is illustrated in Fig. 2.

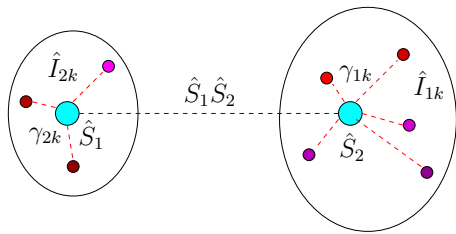


FIG. 2. (color online). Simple model of a RP consisting of two electron spins  $\hat{S}_m$  interacting with surrounding nuclear spins  $\hat{I}_{mk}$  via hyperfine couplings  $\gamma_{mk}$ . For sufficiently separated spins, cross-couplings such as  $\hat{S}_1 \hat{S}_2$  can be neglected. The radicals together with their local spin environments then form two separate subsystems.

For isotropic hyperfine couplings, the  $\gamma_{mk} = \gamma_{mk} \mathbb{I}_3$  become for each  $m$  and  $k$  proportional to the  $3 \times 3$  identity matrix  $\mathbb{I}_3$ . For a chemical compass, anisotropic couplings are required to obtain a dependence of the spin dynamics on the direction of the external magnetic field  $\mathbf{B}$ . An alternative is to model the nuclear spins by means of a classical inhomogeneous magnetic field, i.e. a modified effective  $g$  tensor.

Because of (27), the unitary evolution of the chemical system factorizes into two terms, each acting only on one of the radicals. One may identify the electron spins as the system of interest with free Hamiltonian  $\hat{S}_m \cdot \mathbf{B}$  coupled by the interaction Hamiltonian  $\hat{S}_m \cdot \hat{I}_m$  to the nuclear spins forming local spin environments. In contrast to the assumption of a large bath being weakly coupled to the system, the number of relevant nuclear spins may be small and their hyperfine couplings too large to justify a master equation approach, however.

As illustrated in [27], quantities defined on the electron spins such as state purity or fidelity with the initial state exhibit recurrences in the simplest case of a single nuclear spin coupled isotropically to one of the electrons. If more nuclear spins are added, recurrence times grow and for about 5 neighboring nuclear spins, a number comparable to those in relevant bio-molecules, recurrence times become long compared to the time scales of the chemical reactions.

### C. Re-encounter and RP-recombination

The third step is initiated by the molecule returning to its original conformation or a sufficiently close encounter of the diffusing radicals, followed either by a direct relaxation to the original singlet ground state, which is often accompanied by fluorescence, or via a different state such as a metastable triplet state. The probability of these different reaction channels is determined by the overlap of the electron spin state with the singlet or triplet states, since direct relaxation conserves the spin state. This last detection step can hence be understood as an imperfect measurement of the spin character of the electrons at a

generally random time that corresponds to an encounter of the radicals.

Let us now look at the state space of the two RP electron spins. For a sufficiently high external magnetic field, the three triplet ( $T_0$ ,  $T_{\pm}$ ) levels are energetically well separated. The structure of the spin system can then be simplified by limiting to the subspace consisting of the S,  $T(=T_0)$ , and reaction product (P) state, making up effectively a V-type three level system [29] as shown in Fig. 3.

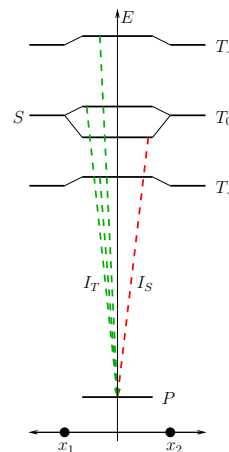


FIG. 3. (color online). V-type three-manifold model of the chemical system sketching the levels of energy  $E$  as a function of the locations  $x_1$  and  $x_2$  of the radicals. Transitions can occur between the stable ground state (P-subspace) and the excited RP space (R-subspace), spanned by singlet (S) and triplet ( $T_j$ ) states. Transitions from the singlet ( $I_S$ ) can be distinguished from transitions from the triplet manifold ( $I_T$ ) by their fluorescence. For high magnetic fields, the  $T_{\pm}$ -states are separated from the  $T_0$ -state. In practice, the transitions may take place via transient intermediate steps, which are not shown here for simplicity.

The simplest way to include the spin environment into the model is to assume just one single nuclear spin which is coupled to one of the RP spins, and which is treated classically [23]. The S and T states are then no longer eigenstates of the total Hamiltonian, which causes coherent S-T oscillations. In general, the effect of the environment can be visualized in Fig. 3 as a broadening of the levels to energy bands.

With the distance-dependent exchange interaction, levels shift as shown in Fig. 3. For example, if the two RP electron spins are equal (e.g., for a homogeneous magnetic field in  $z$ -direction), and an (isotropic  $x, y, z$  or symmetric  $x, y$ ) exchange interaction with positive coupling constant is added, the eigenstates of the RP spins remain eigenstates of the total Hamiltonian, but the energy of the singlet state is lowered, whereas the energy of the triplet states is raised. In a classical model, one may interpret this as a repulsive force felt by radicals approaching in the triplet states so that they are less likely to get close enough to recombine. In a singlet state, they

experience an attractive force so that the chance of recombination is increased. The RP recombination itself is a chemical reaction involving energies in the optical range and is therefore treated as an interaction with a separate environment, typically a zero temperature bosonic bath [30].

In our model, we distinguish between time intervals of unitary evolution and encounter events, which are assumed to be necessary for a recombination. By coupling the chemical system to a minimal model environment, each encounter is modeled as a general measurement process defined by phenomenological parameters such as relaxation, dephasing, and detection constants. We assume that these constants could in principle be determined from a microscopic model which takes into account details such as the exchange interaction during an encounter, state densities of the radiation field at optical frequencies, or excitations of vibronic molecular levels. Measurement outcomes are distinct singlet or triplet fluorescence signals, accompanied by a population of separate states of the model environment. This allows us to reduce to one single ground state P of the chemical system as shown in Fig. 3. Since for low external magnetic fields, one cannot rely on an energetic separation of the triplet levels, our analysis involves all three triplets and not just the  $T_0$ -state.

#### D. Readout

We conclude with resuming the approach used recently in [21] that generalizes the evaluation of the singlet yield well established in the literature (see, e.g. [3] for a review). There, a yield

$$\Phi = \int_0^\infty dt p(t) f(t) \quad (28)$$

is computed by averaging a given function  $f(t) = f[\hat{\rho}_S(t)]$  of the RP state  $\hat{\rho}_S(t)$  at time  $t$  over the probability distribution  $p(t)$  of the time of RP recombination, which is assumed to happen at the first encounter. The latter is exponentially distributed,

$$p(t) = r e^{-rt}, \quad (29)$$

where  $r$  is the encounter rate. Quantities considered are the singlet state fidelity

$$f(t) = \langle S | \hat{\rho}_S(t) | S \rangle, \quad (30)$$

for which (28) is called singlet yield  $\Phi_S$ , or some appropriate measure  $f(t) = E(t)$  of entanglement such as the concurrence, for which (28) gives the entanglement yield  $\Phi_E$ , along with the lifetime of entanglement, defined as  $T_E = \max\{t | E(t) > 0\}$ . The respective magnetic field sensitivity of the yields is obtained by replacing  $f$  in (28) with

$$\Lambda = \partial f / \partial B, \quad (31)$$

since  $p(t)$  does not depend on  $B$ .

## IV. REACTION OPERATORS

After having explained the magnetic spin interactions included in  $\mathcal{L}_{\text{betw}}$  in (25), we will now focus on the RP-reactions corresponding to the second term  $\mathcal{L}_{\text{enc}}$ . Since chemical reactions are preceded by encounters, we describe them as random interactions with a simple environment that is required, for consistency, in a quantum mechanical description. Physically speaking, it provides the energy necessary for the creation of a RP and absorbs the energy released in the recombination thereof. We assume that the encounters have no effect on the state of the nuclear spins. In this section, we present a general detailed derivation of the reaction operators, distinguishing between the singlet and all three triplet states  $j = \{S, T_0, T_+, T_-\}$ . This allows us to incorporate decoherence effects in the triplet subspace in case coherences in the latter are either present in the initial state or are dynamically generated by external RF magnetic fields. In the two sections following thereafter, we will limit attention to simplified expressions, only distinguishing between quantities of singlet and triplet character,  $j = \{S, T\}$ . A reader merely interested in a comparison with the related literature may skip the present section completely.

#### A. Initial state

Physically, RP and reaction product constitute macroscopically distinguishable classical states of the chemical system, and a coherent superposition of them would in practice be converted by decoherence processes to a corresponding mixture on an unresolvable short time scale, analogous to the fate of “Schrödinger’s cat”. About the initial state  $\hat{\rho}(0) = \hat{\rho}_0$  we thus assume that

$$\hat{Q}_j \hat{\rho} \hat{Q}_P = \hat{Q}_P \hat{\rho} \hat{Q}_j = 0 \quad \Leftrightarrow \quad \hat{\rho} = \hat{\rho}_R + \hat{\rho}_P \quad (32)$$

for  $j = S, T_i$ , where  $\hat{\rho}_R = \mathcal{Q}_R \hat{\rho} \equiv \hat{Q}_R \hat{\rho} \hat{Q}_R$  and  $\hat{\rho}_P = \mathcal{Q}_P \hat{\rho} \equiv \hat{Q}_P \hat{\rho} \hat{Q}_P$ , with  $\hat{Q}_R$  and  $\hat{Q}_P$  being the projectors onto the R- and P-subspaces, cf. (B1) and (B3). Eq. (32) means that the state is a mixture of its RP and product state components, i.e., there is no coherence between them. This is a basic assumption in spin chemistry, and our evolution equations are consistent with it in the sense that no such coherence is generated over time. [Because of assuming (32), the above-mentioned additional decoherence processes are not required in our model. Consequently, if the model is extended to allow for a continuous excitation of new RPs, it must be ensured that the excitation process is consistent with (32), cf. the comments in Sec. X B.]

#### B. Model environment

We adopt a phenomenological approach assuming an interaction with a “minimum” environment by an effec-

tive model Hamiltonian

$$\hat{H}_I = \sum_{j=S,T_i} (\pi_j \hat{L}_j \otimes |\pi_j\rangle\langle 0| + \delta_j \hat{Q}_j \otimes |\delta_j\rangle\langle 0| + h.c.), \quad (33)$$

where the sum runs over all four two-electron spin states,  $j = \{S, T_0, T_+, T_-\}$ , and  $|0\rangle$ ,  $|\pi_j\rangle$ ,  $|\delta_j\rangle$  are orthonormal environment states. The  $\hat{L}_j$  are defined in (B2), and the  $\hat{Q}_j = \hat{L}_j^\dagger \hat{L}_j$  are the aforementioned projectors onto the two-electron spin states  $j$ . The coefficients  $\pi_j$  and  $\delta_j$  describe decay and dephasing from the respective states  $j$ . Below we distinguish between a master equation model, where  $\hat{H}_I$  acts constantly over time, and an encounter model, where  $\hat{H}_I$  acts only over short periods of time that correspond to encounters of the radicals. Of particular interest in both models are the following special cases:

*Triplet symmetry:* In this case, we assume identical absolute values of the decay and dephasing coefficients for all triplet states,

$$|\pi_{T_i}| = |\pi_T|, \quad |\delta_{T_i}| = |\delta_T|. \quad (34)$$

*Triplet symmetry without triplet dephasing:* In this case, we assume in addition to (34), that there is no dephasing within the triplet subspace,

$$|\delta_T| = 0, \quad (35)$$

i.e., that the triplet subspace is “dephasing-free”.

### C. Master equation model

#### 1. Equation and its solution in full space

Extending the approach followed in [29], we apply the situation described in App. A 2 to (33). In (A13), therefore  $\hat{c}_0 = 0$  and by writing the coupling strengths separately,

$$r_j = 2t|\pi_j|^2, \quad d_j = 2t|\delta_j|^2, \quad (j = S, T_i), \quad (36)$$

Eq. (A16) can be written as

$$\frac{\partial}{\partial t} \hat{\rho} = \sum_{j=S,T_i} [r_j \mathcal{L}(\hat{L}_j) + d_j \mathcal{L}(\hat{Q}_j)] \hat{\rho}. \quad (37)$$

The solution of (37) is given by

$$\begin{aligned} \hat{\rho}(t) &= \hat{\rho}_{0P} + \sum_{j,k=S,T_i} e^{-\eta_{jk}t} \mathcal{Q}_{jk} \hat{\rho}_0 \\ &+ \sum_{j=S,T_i} \left[ (e^{-r_j t} - e^{-\eta_{jj}t}) \mathcal{Q}_j \hat{\rho}_0 + (1 - e^{-r_j t}) \hat{L}_j \hat{\rho}_0 \hat{L}_j^\dagger \right] \\ &= \hat{\rho}_{0P} + \sum_{j,k=S,T_i}^{(j \neq k)} e^{-\eta_{jk}t} \mathcal{Q}_{jk} \hat{\rho}_0 \\ &+ \sum_{j=S,T_i} \left[ e^{-r_j t} \mathcal{Q}_j \hat{\rho}_0 + (1 - e^{-r_j t}) \hat{L}_j \hat{\rho}_0 \hat{L}_j^\dagger \right], \quad (38) \end{aligned}$$

where

$$\eta_{jk} = \frac{r_j + r_k + d_j + d_k}{2}. \quad (39)$$

Obviously,  $\hat{\rho}(0) = \hat{\rho}_{0P} + \hat{\rho}_{0R}$  and (if all  $r_j > 0$ ) the asymptotic state is  $\hat{\rho}(\infty) = \hat{Q}_P$ . Furthermore, (38) obeys (32) at any time.

*Triplet symmetry:* If the decay and dephasing rates are the same for all triplet states, i.e., (34) holds, so that

$$r_{T_i} = r_T, \quad d_{T_i} = d_T, \quad (40)$$

the coefficients (39) reduce to  $\eta_{jj} = r_j + d_j$  with  $j = S, T$  and  $\eta_{ST} = \eta_{TS} = \eta$  defined below in (98). In this case, (37) can be simplified to

$$\begin{aligned} \frac{\partial}{\partial t} \hat{\rho} &= \sum_{j=S,T} \left[ r_j (\langle \hat{Q}_j \rangle \hat{Q}_P - \frac{1}{2} \{ \hat{Q}_j, \hat{\rho} \}) + d_j \mathcal{L}(\hat{Q}_j) \hat{\rho} \right] \\ &+ d_T \mathcal{Q}_{\text{coh}} \hat{\rho}, \quad (41) \end{aligned}$$

where

$$\begin{aligned} \langle \hat{Q}_j \rangle &= \text{Tr}(\hat{\rho} \hat{Q}_j) = \langle \mathcal{Q}_j \rangle = \text{Tr}(\mathcal{Q}_j \hat{\rho}) \\ &= \text{Tr}(\mathcal{Q}_j \hat{\rho}_R) = \text{Tr}(\hat{Q}_j \hat{\rho}_R), \quad (42) \end{aligned}$$

and

$$\mathcal{Q}_{\text{coh}} = \sum_{j=T_i} \mathcal{L}(\hat{Q}_j) - \mathcal{L}(\hat{Q}_T) = \sum_{j=T_i} \mathcal{Q}_j - \mathcal{Q}_T = - \sum_{j,k=T_i}^{(j \neq k)} \mathcal{Q}_{jk} \quad (43)$$

removes the triplet coherences. (The first two sums here run over all three triplet states  $T_0, T_+, T_-$ , and the double sum on the right excludes the terms for which the triplet states  $T_j$  and  $T_k$  are the same.) Its solution follows from (38),

$$\begin{aligned} \hat{\rho}(t) &= \hat{\rho}_{0P} + e^{-\eta t} \hat{\rho}_{0R} \\ &+ \sum_{j=S,T} \left[ (e^{-r_j t} - e^{-\eta t}) \mathcal{Q}_j \hat{\rho}_0 + (1 - e^{-r_j t}) \hat{Q}_P \text{Tr}(\hat{\rho}_0 \hat{Q}_j) \right] \\ &+ \left[ e^{-r_T t} - e^{-(r_T + d_T)t} \right] \mathcal{Q}_{\text{coh}} \hat{\rho}_0. \quad (44) \end{aligned}$$

*Triplet symmetry without triplet dephasing:* If both (34) and (35) hold, so that in addition to (40), there is no triplet dephasing,

$$d_T = 0, \quad (45)$$

(41) finally reduces to (96) below, and (44) reduces to (97). We will discuss these simplified equations in the next section. Here we just note that since (97) obeys (32) at any time, we can apply the first identity in (B6) to interchange the dephasing terms in (96), i.e., we can replace  $\sum_{j=S,T} d_j \mathcal{L}(\hat{Q}_j) = d \sum_{j=S,T} \mathcal{L}(\hat{Q}_j)$ , and (97) depends only on the sum of the  $d_j$  via  $\eta$ , cf. (98).



## 2. Reduced equation and its solution in the R-subspace

Limiting to the R-subspace, (A21) gives

$$\frac{\partial}{\partial t} \hat{\rho}_R = \sum_{j=S, T_i} \left[ -\frac{r_j}{2} \{ \hat{Q}_j, \hat{\rho}_R \} + d_j \mathcal{L}(\hat{Q}_j) \hat{\rho}_R \right]. \quad (46)$$

Its solution is obtained directly as subspace projection of (38).

*Triplet symmetry:* Assuming again that (34) and with it (40) hold, (46) becomes

$$\frac{\partial}{\partial t} \hat{\rho}_R = \sum_{j=S, T} \left[ -\frac{r_j}{2} \{ \hat{Q}_j, \hat{\rho}_R \} + d_j \mathcal{L}(\hat{Q}_j) \hat{\rho}_R \right] + d_T \mathcal{Q}_{\text{coh}} \hat{\rho}_R, \quad (47)$$

with its solution following as subspace projection of (44).

*Triplet symmetry without triplet dephasing:* If both (34) and (35) hold, so that in addition to (40), we have (45), the last term in (47) vanishes, which thus reduces to (101) discussed below. The corresponding solution reduces to (105).

## D. Encounter model

Instead of applying a time-independent interaction with the effective 9-level model environment according to (33), on which the derivation of the master equation (37) [and hence the simplified version (96) below] is based, we now add a stochastic time-dependence by multiplying (33) with a time-dependent function  $f(\tau)$  that reflects the diffusion process. For simplicity, we set it to a positive constant  $\kappa/dt$  during those intervals  $dt$  within  $(0, t]$  during which an encounter occurs and  $f(\tau)$  is set to zero for other times.

### 1. Encounter maps for perfect detection efficiency

The detector, with which the measurements on the model environment are performed, is described by a POVM consisting of the projectors

$$\hat{\Pi}_j = |\pi_j\rangle\langle\pi_j|, \quad (j = S, T_i), \quad (48)$$

$$\hat{\Pi}_0 = |0\rangle\langle 0| + \sum_{j=S, T_i} |\delta_j\rangle\langle\delta_j|, \quad (49)$$

which induce corresponding transformations (9) of the chemical system according to

$$\mathcal{A}_j \hat{\rho} = \langle \pi_j | \hat{U} | 0 \rangle \hat{\rho} \langle 0 | \hat{U}^\dagger | \pi_j \rangle, \quad (50)$$

$$\mathcal{A}_0 \hat{\rho} = \langle 0 | \hat{U} | 0 \rangle \hat{\rho} \langle 0 | \hat{U}^\dagger | 0 \rangle + \sum_{j=S, T_i} \langle \delta_j | \hat{U} | 0 \rangle \hat{\rho} \langle 0 | \hat{U}^\dagger | \delta_j \rangle. \quad (51)$$

Here,  $|0\rangle$  is our assumed initial environment state and  $\hat{U} = e^{-i\kappa \hat{H}_I}$  is given by (33), where in what follows, we omit the index I for simplicity. The sum

$$1 = \hat{\Pi}_0 + \sum_{j=S, T_i} \hat{\Pi}_j \quad (52)$$

then corresponds to the CPT-map

$$\mathcal{A}_{\text{CPT}} \hat{\rho} = \mathcal{A}_0 \hat{\rho} + \sum_{j=S, T_i} \mathcal{A}_j \hat{\rho} = \text{Tr}_E(\hat{U} | 0 \rangle \hat{\rho} \langle 0 | \hat{U}^\dagger), \quad (53)$$

that describes the effect of an unmeasured encounter. In order to give explicit expressions for the  $\mathcal{A}_j$  and  $\mathcal{A}_0$ , we make use of (33) and write

$$\hat{H}^{2n} | 0 \rangle = \delta_{n0} \hat{Q}_P | 0 \rangle + \sum_{j=S, T_i} c_j^n \hat{Q}_j | 0 \rangle, \quad (54)$$

$$\hat{H}^{2n+1} | 0 \rangle = \sum_{j=S, T_i} c_j^n (\pi_j \hat{L}_j | \pi_j \rangle + \delta_j \hat{Q}_j | \delta_j \rangle), \quad (55)$$

where  $n = 0, 1, 2, \dots$  and

$$c_j = |\pi_j|^2 + |\delta_j|^2, \quad (56)$$

$$\varphi_j = \kappa \sqrt{c_j}. \quad (57)$$

With this we obtain

$$\begin{aligned} \hat{U} | 0 \rangle &= \hat{Q}_P | 0 \rangle + \sum_{j=S, T_i} [\cos(\varphi_j) \hat{Q}_j | 0 \rangle \\ &\quad - i\kappa \text{sinc}(\varphi_j) (\pi_j \hat{L}_j | \pi_j \rangle + \delta_j \hat{Q}_j | \delta_j \rangle)], \end{aligned} \quad (58)$$

where  $\text{sinc}(x) = \sin(x)/x$ . This gives

$$\langle 0 | \hat{U} | 0 \rangle = \hat{Q}_P + \sum_{j=S, T_i} \cos(\varphi_j) \hat{Q}_j, \quad (59)$$

$$\langle \delta_j | \hat{U} | 0 \rangle = -i\kappa \delta_j \text{sinc}(\varphi_j) \hat{Q}_j, \quad (60)$$

$$\langle \pi_j | \hat{U} | 0 \rangle = -i\kappa \pi_j \text{sinc}(\varphi_j) \hat{L}_j, \quad (61)$$

and we get

$$\mathcal{A}_j = \tilde{r}_j \hat{L}_j \cdot \hat{L}_j^\dagger, \quad (j = S, T_i), \quad (62)$$

$$\begin{aligned} \mathcal{A}_0 &= \mathcal{Q}_P + \sum_{j,k=S, T_i} c_{jk} \mathcal{Q}_{jk} + \sum_{j=S, T_i} \tilde{d}_j \mathcal{Q}_j \\ &= \mathcal{Q}_P + \sum_{j=S, T_i} (1 - \tilde{r}_j) \mathcal{Q}_j + \sum_{j,k=S, T_i}^{(j \neq k)} c_{jk} \mathcal{Q}_{jk} \\ &= 1 - \sum_{j=S, T_i} \tilde{r}_j \mathcal{Q}_j - \sum_{j,k=S, T_i}^{(j \neq k)} (1 - c_{jk}) \mathcal{Q}_{jk}, \end{aligned} \quad (63)$$

where

$$\tilde{r}_j = \kappa^2 |\pi_j|^2 \text{sinc}^2(\varphi_j) = \frac{|\pi_j|^2}{|\pi_j|^2 + |\delta_j|^2} \sin^2(\varphi_j), \quad (64)$$

$$\tilde{d}_j = \frac{|\delta_j|^2 \sin^2(\varphi_j)}{|\pi_j|^2 + |\delta_j|^2} = \sin^2 \varphi_j - \tilde{r}_j, \quad (65)$$

$$c_{jk} = \cos \varphi_j \cos \varphi_k, \quad (66)$$

In (63) we have used that (32) and hence (B4) holds for all times.

*Triplet symmetry:* If (34) holds, one obtains in analogy to (40)

$$\tilde{r}_{T_i} = \tilde{r}_T, \quad \tilde{d}_{T_i} = \tilde{d}_T, \quad \varphi_{T_i} = \varphi_T, \quad (67)$$

and if we cannot distinguish from which particular triplet state a triplet fluorescence came, so that

$$\hat{\Pi}_T = \sum_{j=T_i} \hat{\Pi}_j \Rightarrow \mathcal{A}_T = \sum_{j=T_i} \mathcal{A}_j, \quad (68)$$

we can use (B5) to simplify (62) and (63) to

$$\mathcal{A}_j = \tilde{r}_j \langle \mathcal{Q}_j \rangle \hat{Q}_P, \quad (j = S, T), \quad (69)$$

$$\mathcal{A}_0 = (1 - \tilde{\eta}) + \tilde{\eta} \left[ \mathcal{Q}_P + \sum_{j=S, T} (1 - \tilde{\eta}_j) \mathcal{Q}_j \right] + \tilde{d}_T \mathcal{Q}_{\text{coh}}, \quad (70)$$

where  $\mathcal{Q}_{\text{coh}}$  is defined in (43) and

$$\tilde{\eta}_j = \frac{\tilde{r}_j}{\tilde{\eta}}, \quad \tilde{\eta} = 1 - \cos(\varphi_S) \cos(\varphi_T). \quad (71)$$

*Triplet symmetry without triplet dephasing:* If both (34) and (35) hold, so that in addition to (67), we also assume in analogy to (45) that

$$\tilde{d}_T = 0, \quad (72)$$

then (69) and (70) reduce to (150) and (151) below, respectively.

## 2. Encounter maps for imperfect detection efficiency

In this work, we model finite detection efficiencies according to

$$\hat{\Pi}_j^{(D)} = \eta_j^{(D)} \hat{\Pi}_j, \quad (j = S, T_i), \quad (73)$$

$$\hat{\Pi}_0^{(D)} = \sum_{j=S, T_i} (1 - \eta_j^{(D)}) \hat{\Pi}_j + \hat{\Pi}_0, \quad (74)$$

and analogous for  $\mathcal{A}_j^{(D)}$  and  $\mathcal{A}_0^{(D)}$ , cf. (9). This allows for missed  $j$ -clicks but disregards the possibility of dark counts.  $\eta_j^{(D)} \in [0, 1]$  are the  $j = S, T_i$  detection efficiencies. Alternatively, we may only refer to singlet and triplet detection without resolving the triplet states. To do so, we set in analogy to (68)

$$\hat{\Pi}_T^{(D)} = \sum_{j=T_i} \hat{\Pi}_j^{(D)}, \quad \eta_{T_i}^{(D)} = \eta_T^{(D)}, \quad (75)$$

and in (73) and (74) we replace  $T_i$  with  $T$ , so that the resulting expressions also refer to  $j = S, T$  singlet and triplet detection efficiencies.

## E. Master equation model as a limiting case of the encounter model

Identifying  $2t = \kappa^2 r$  in the limit  $\kappa \ll 1$  reduces (64) and (66) to (36) and (39), respectively, i.e.,  $r\tilde{r}_j \rightarrow r_j$  and  $r(1$

$- c_{jk}) \rightarrow \eta_{jk}$ . In this case, (62) and (63) yield the weak encounter limits of the maps as

$$r\mathcal{A}_j \rightarrow r_j \hat{L}_j \cdot \hat{L}_j^\dagger, \quad (j = S, T_i), \quad (76)$$

$$r\mathcal{A}_0 \rightarrow r + \sum_{j=S, T_i} d_j \mathcal{Q}_j - \sum_{j,k=S, T_i} \eta_{jk} \mathcal{Q}_{jk}. \quad (77)$$

Applying further  $\{\hat{Q}_j, \cdot\} = \sum_{k=S, T_i} (\mathcal{Q}_{jk} + \mathcal{Q}_{kj})$ , where  $j = S, T_i$ , we reproduce (37) in the sense of

$$r(\mathcal{A}_{\text{CPT}} - 1) = r \left( \sum_{j=S, T_i} \mathcal{A}_j + \mathcal{A}_0 - 1 \right) \quad (78)$$

$$\rightarrow \sum_{j=S, T_i} [r_j \mathcal{L}(\hat{L}_j) + d_j \mathcal{L}(\hat{Q}_j)]. \quad (79)$$

The more general case of an imperfect detection is described by  $\mathcal{A}_j^{(D)} = \eta_j^{(D)} \mathcal{A}_j$ , where  $j = S, T_i$ , and  $\mathcal{A}_0^{(D)} = \mathcal{A}_0 + \sum_{j=S, T_i} (1 - \eta_j^{(D)}) \mathcal{A}_j = \mathcal{A}_{\text{CPT}} - \sum_{j=S, T_i} \eta_j^{(D)} \mathcal{A}_j$ , cf. (73), (74), which gives as generator of an imperfect dark evolution

$$\mathcal{L}_{\text{enc}} = r(\mathcal{A}_0^{(D)} - 1) \quad (80)$$

$$= r(\mathcal{A}_{\text{CPT}} - 1) - \sum_{j=S, T_i} \eta_j^{(D)} r\mathcal{A}_j \quad (81)$$

$$\rightarrow \sum_{j=S, T_i} \left\{ r_j [\mathcal{L}(\hat{L}_j) - \eta_j^{(D)} \hat{L}_j \cdot \hat{L}_j^\dagger] + d_j \mathcal{L}(\hat{Q}_j) \right\} \quad (82)$$

$$= \sum_{j=S, T_i} r_j \left[ (1 - \eta_j^{(D)}) \hat{L}_j \cdot \hat{L}_j^\dagger - \frac{1}{2} \{\hat{Q}_j, \cdot\} \right] + \sum_{j=S, T_i} d_j \mathcal{L}(\hat{Q}_j). \quad (83)$$

With this, the non-trace preserving but linear equation for the imperfect dark evolution reads  $\frac{\partial}{\partial t} \hat{\rho}_N = (\mathcal{L}_{\text{betw}} + \mathcal{L}_{\text{enc}}) \hat{\rho}_N$ . For  $\eta_j^{(D)} = 0$  it reduces to the linear and trace-preserving master equation. The projection of this equation to the R-subspace,  $\frac{\partial}{\partial t} \hat{\rho}_{N,R} = (\mathcal{L}_{\text{betw},R} + \mathcal{L}_{\text{enc},R}) \hat{\rho}_{N,R}$  does not depend on  $\eta_j^{(D)}$ .

*Triplet symmetry:* If (34) holds, we again introduce (68), which simplifies (76) and (77) to

$$r\mathcal{A}_j \rightarrow r_j \langle \mathcal{Q}_j \rangle \hat{Q}_P, \quad (j = S, T), \quad (84)$$

$$r\mathcal{A}_0 \rightarrow r + \sum_{j=S, T} \left[ d_j \mathcal{L}(\hat{Q}_j) - \frac{r_j}{2} \{\hat{Q}_j, \cdot\} \right] + d_T \mathcal{Q}_{\text{coh}}. \quad (85)$$

*Triplet symmetry without triplet dephasing:* If both (34) and (35) hold, the last term in (85) vanishes, and

we obtain

$$\mathcal{L}_{\text{enc}} = r(\mathcal{A}_0^{(\text{D})} - 1) \quad (86)$$

$$= r(\mathcal{A}_{\text{CPT}} - 1) - \sum_{j=\text{S},\text{T}} \eta_j^{(\text{D})} r \mathcal{A}_j \quad (87)$$

$$= r \left[ \sum_{j=\text{S},\text{T}} (1 - \eta_j^{(\text{D})}) \mathcal{A}_j + \mathcal{A}_0 - 1 \right] \quad (88)$$

$$\rightarrow \sum_{j=\text{S},\text{T}} \left\{ r_j \left[ (1 - \eta_j^{(\text{D})}) \langle \hat{Q}_j \rangle \hat{Q}_{\text{P}} - \frac{1}{2} \{ \hat{Q}_j, \cdot \} \right] + d_j \mathcal{L}(\hat{Q}_j) \right\} \quad (89)$$

[keeping in mind that  $d_{\text{T}} = 0$  and  $\mathcal{L}(\hat{Q}_{\text{S}}) = \mathcal{L}(\hat{Q}_{\text{T}})$ , cf. (B6)]. While for  $\eta_j^{(\text{D})} = 0$  this reduces to (96) below, the projection of (89) to the R-subspace and restriction to  $d_j = 0$  gives the Haberkorn equation, independent of  $\eta_j^{(\text{D})}$ .

### F. Exponential model as a limiting case of the encounter model

We define the exponential model by restricting to perfect encounters defined by  $\delta_j = 0$  and  $\varphi_j = (k_j + \frac{1}{2})\pi$  with  $j = \text{S}, \text{T}_i$ , for which  $\tilde{r}_j = 1$  and  $\tilde{d}_j = c_{jk} = 0$ , so that  $\mathcal{A}_j = \hat{L}_j \cdot \hat{L}_j^\dagger$  and  $\mathcal{A}_0 = \mathcal{Q}_{\text{P}}$  (cf. Sec. IX A below for a discussion within the simplified case). Since such an encounter leads with certainty to a RP-recombination, there are no multiple encounters and consequently no encounter-induced dephasing of the RPs. An imperfect dark evolution is determined by  $\mathcal{A}_0^{(\text{D})} = \mathcal{Q}_{\text{P}} + \sum_{j=\text{S},\text{T}_i} (1 - \eta_j^{(\text{D})}) \hat{L}_j \cdot \hat{L}_j^\dagger$ , which gives

$$\mathcal{L}_{\text{enc}} = r(\mathcal{A}_0^{(\text{D})} - 1) \quad (90)$$

$$= r \sum_{j=\text{S},\text{T}_i} \left[ (1 - \eta_j^{(\text{D})}) \hat{L}_j \cdot \hat{L}_j^\dagger - \frac{1}{2} \{ \hat{Q}_j, \cdot \} \right]. \quad (91)$$

This is a special case of the master equation limit (83) with  $d_j = 0$  and for which  $r_j = r$  equals the encounter rate. If we project (83) onto the R-space we obtain (for  $\mathcal{L}_{\text{diss}} = 0$  and  $d_j = 0$ ) an equation of the Haberkorn type,

$$\frac{\partial}{\partial t} \hat{\rho}_{\text{R}} = -i[\hat{H}, \hat{\rho}_{\text{R}}] - \frac{1}{2} \sum_{j=\text{S},\text{T}_i} r_j \{ \hat{Q}_j, \hat{\rho}_{\text{R}} \}. \quad (92)$$

If the R-component of the state is pure, then this purity is preserved by the equation,  $\hat{\rho}_{\text{R}} = |\Psi\rangle_{\text{R}}\langle\Psi|$ , with  $|\Psi(t)\rangle_{\text{R}} = \hat{U}_{\text{eff}}(t)|\Psi_0\rangle_{\text{R}}$ , where  $\hat{U}_{\text{eff}} = \mathcal{T}_+ e^{-i \int_0^t d\tau \hat{H}_{\text{eff}}(\tau)}$  is non-unitary and constructed with  $\hat{H}_{\text{eff}} = \hat{H} - \frac{i}{2} \sum_{j=\text{S},\text{T}_i} r_j \hat{Q}_j$ . For a pure initial state  $\hat{\rho}(0) = |\Psi_0\rangle_{\text{R}}\langle\Psi_0|$  and a perfect dark evolution (for which  $\eta_j^{(\text{D})} = 1$ ), the normalized physical state  $|\Psi(t)\rangle$  in fact coincides with the stochastic wave function [31], which is in the general case only a mathematical construction. Perfect observation is required to determine the moment of the R $\rightarrow$ P transition (jump). Moreover, since in the exponential model limit  $r_j = r$  holds,

the normalized state evolves here solely due to  $\hat{H}$ , until a fluorescence click eventually detects the jump (assuming that  $r > 0$ ). The waiting time distribution of the jump is obtained from the state norm just as with the stochastic wave function method.

### G. Number of independent parameters

The model interaction (33) to our 9-level environment is determined by the complex coefficients  $\pi_j$  and  $\delta_j$ , as well as the interaction time  $t$  in case of the master equation model, or the coefficient  $\kappa$  in case of the encounter model. There are however only 8 real free parameters entering as  $2t|\pi_j|^2$  and  $2t|\delta_j|^2$  the master equation model in (36), or entering as  $\kappa^2|\pi_j|^2$  and  $\kappa^2|\delta_j|^2$  the encounter model in (64) – (66), where in both cases  $j = \text{S}, \text{T}_0\text{T}_+, \text{T}_-$ .

*Triplet symmetry without triplet dephasing:* If (34) and (35) hold, both models depend on the three real parameters  $|\pi_{\text{S}}|^2$ ,  $|\pi_{\text{T}}|^2$ , and  $|\delta_{\text{S}}|^2$  (scaled with  $2t$  or  $\kappa^2$ , respectively). The model environment is in this case reduced to the  $9 - 3 = 6$  states  $\{|0\rangle, |\pi_j\rangle, |\delta_{\text{S}}\rangle\}$ , where  $j = \text{S}, \text{T}_i$ .

In the master equation model, the free parameters determine in turn  $r_{\text{S}}$ ,  $r_{\text{T}}$ , and  $d_{\text{S}}$  given by

$$r_j = 2t|\pi_j|^2, \quad d_j = 2t|\delta_j|^2, \quad (j = \text{S}, \text{T}). \quad (93)$$

In the encounter model, they determine  $\tilde{r}_{\text{S}}$ ,  $\tilde{r}_{\text{T}}$ , and  $\tilde{\eta}$  given by (64) and (71), i.e.,

$$\tilde{r}_j = \kappa^2 |\pi_j|^2 \text{sinc}^2(\varphi_j), \quad (j = \text{S}, \text{T}), \quad (94)$$

$$\tilde{\eta} = 1 - \cos(\varphi_{\text{S}}) \cos(\varphi_{\text{T}}), \quad (95)$$

where  $\varphi_j = \kappa \sqrt{|\pi_j|^2 + |\delta_j|^2}$ . Remember that  $\delta_{\text{T}} = 0$  in both models. (Note that setting  $\delta_{\text{T}} \neq 0$  in (93) – (95) is legitimate in the description of an effective S –  $\text{T}_0$  – qubit, which corresponds to the case of a sufficiently high external magnetic field such that the  $\text{T}_{\pm}$  states remain unpopulated. If we want to restrict to this case right from the start, we can limit to a model environment consisting of the 5 states  $\{|0\rangle, |\pi_j\rangle, |\delta_j\rangle\}$ , where  $j = \text{S}, \text{T}_0$ .)

### V. MASTER EQUATION MODEL RECONSIDERED

We now focus on the reaction operators as obtained with the master equation model in the simplified case of triplet symmetry without triplet dephasing. They generate transitions from the RP to the reaction product subspace of the chemical system. We express the equations both with and without including the reaction product to facilitate comparison with the literature. A solution of the equations is straightforward if any unitary evolution (due to, e.g., coupling with local spin baths) is ignored.

## A. Decay and dephasing combined

### 1. Equation and its solution in full space

Our starting point is a Lindblad-type equation

$$\frac{\partial}{\partial t}\hat{\rho} = \sum_{j=S,T} \left[ r_j (\langle \hat{Q}_j \rangle \hat{Q}_P - \frac{1}{2} \{ \hat{Q}_j, \hat{\rho} \}) + d_j \mathcal{L}(\hat{Q}_j) \hat{\rho} \right], \quad (96)$$

which is obtained from (37) under the additional assumptions (40) and (45) as described in the previous section. The  $r_j$  and  $d_j$  are arbitrary positive constants, that describe decay and dephasing, respectively, and are related to the coupling coefficients with our model environment via (93).  $\langle \hat{Q}_j \rangle$  is defined in (42). The  $\hat{Q}_P$  and  $\hat{Q}_j$  are projectors onto the reaction product and singlet/triplet ( $j = S, T$ ) RP spaces, and the Lindblad operator  $\mathcal{L}(\hat{c})$  is defined in (A14). Remember the interchangeability of the dephasing terms as mentioned in the comments following (45).

The terms  $\langle \hat{Q}_j \rangle \hat{Q}_P$  describe transitions (“jumps”) to the reaction product (P) space. While singlet transitions  $\langle \hat{Q}_S \rangle \hat{Q}_P = \hat{L}_S \hat{\rho} \hat{L}_S^\dagger$  can be described in terms of a corresponding jump operator  $\hat{L}_S$ , cf. (B2), an analogous substitution for  $j = T$  requires limitation to a given triplet state, e.g.  $|\mathbf{T}_0\rangle$ . (Note that a symmetrized construction  $\hat{L}_T = \sum_{j=T_i} \hat{L}_j$  would only describe transitions from a single given state  $|\mathbf{T}\rangle = \frac{1}{\sqrt{3}} \sum_{j=T_i} |\mathbf{T}_j\rangle$ .)

Keeping in mind (32), the solution of (96) can be written as

$$\begin{aligned} \hat{\rho}(t) &= \hat{\rho}_{0P} + e^{-\eta t} \hat{\rho}_{0R} \\ &+ \sum_{j=S,T} \left[ (e^{-r_j t} - e^{-\eta t}) \hat{Q}_j \hat{\rho}_0 \hat{Q}_j + (1 - e^{-r_j t}) \text{Tr}(\hat{\rho}_0 \hat{Q}_j) \hat{Q}_P \right], \end{aligned} \quad (97)$$

where

$$\eta = r + d, \quad r = (r_S + r_T)/2, \quad d = (d_S + d_T)/2. \quad (98)$$

Since (96) is a simplified version of (37) [and (41)], Eq. (97) is a simplified version of (38) [and (44)]. In particular, for a singlet or triplet initial state,  $\hat{\rho}_0 = \hat{Q}_j$ , (97) becomes independent of the dephasing terms,

$$\hat{\rho}(t) = e^{-r_j t} \hat{Q}_j + (1 - e^{-r_j t}) \hat{Q}_P. \quad (99)$$

For  $r_j \neq 0$ , (97) evolves into the steady state  $\hat{\rho}(\infty) = \hat{Q}_P$ . In particular, for equal reaction rates,  $r_j = r$ , (97) becomes

$$\begin{aligned} \hat{\rho}(t) &= e^{-rt} [\hat{\rho}_{0P} + e^{-dt} \hat{\rho}_{0R} \\ &+ (1 - e^{-dt}) \sum_{j=S,T} \hat{Q}_j \hat{\rho}_0 \hat{Q}_j] + (1 - e^{-rt}) \hat{Q}_P. \end{aligned} \quad (100)$$

### 2. Reduced equation and its solution in the R-subspace

Before we consider special cases of (96), we mention that we may project (96) onto the R-subspace, which

gives an equation for the RP component  $\hat{\rho}_R$  of the state  $\hat{\rho}$  of the chemical system,

$$\frac{\partial}{\partial t} \hat{\rho}_R = \sum_{j=S,T} \left[ -\frac{r_j}{2} \{ \hat{Q}_j, \hat{\rho}_R \} + d_j \mathcal{L}(\hat{Q}_j) \hat{\rho}_R \right] \quad (101)$$

$$= \sum_{j=S,T} \gamma_j (p_j \hat{Q}_j \hat{\rho}_R \hat{Q}_j - \frac{1}{2} \{ \hat{Q}_j, \hat{\rho}_R \}) \quad (102)$$

$$= \eta [(1 - \eta_S) \hat{Q}_S \hat{\rho}_R \hat{Q}_S + (1 - \eta_T) \hat{Q}_T \hat{\rho}_R \hat{Q}_T - \hat{\rho}_R], \quad (103)$$

where

$$\gamma_j = r_j + d_j, \quad p_j = d_j / \gamma_j, \quad \eta_j = r_j / \eta, \quad (104)$$

so that  $0 \leq p_j \leq 1$  in agreement with [13]. Its solution follows immediately from (97),

$$\hat{\rho}_R(t) = e^{-\eta t} \hat{\rho}_{0R} + \sum_{j=S,T} [e^{-(1-p_j)\gamma_j t} - e^{-\eta t}] \hat{Q}_j \hat{\rho}_{0R} \hat{Q}_j. \quad (105)$$

## B. Special cases of interest

In the general case, an encounter causes a reaction, which can in turn result in dephasing and/or recombination (“decay” and “relaxation” are used as synonyms for the latter). Our assumption of a simultaneous action of relaxation and dephasing terms [29, 32] is in agreement with the special cases of pure decay (Haberkorn model [13]), pure dephasing (which coincides with the non-reaction term considered by Kominis [14, 15]), and balanced decay and dephasing (Jones-Hore model [5, 6]). In our notation, these cases can be recovered as follows:

### 1. Pure decay

The first and second term on the right hand side of (96) describe decay and dephasing, respectively. Their ratio determines the coefficients  $p_j$  in (102) in the R-subspace. The limiting case of pure decay, i.e., absence of dephasing,  $d_j = 0$ , leads to  $p_j = 0$ , so that (102) reduces to

$$\frac{\partial}{\partial t} \hat{\rho}_R = -\frac{1}{2} \sum_{j=S,T} r_j \{ \hat{Q}_j, \hat{\rho}_R \}, \quad (106)$$

and (105) can be written as

$$\hat{\rho}_R(t) = \hat{U}_{\text{eff}}(t) \hat{\rho}_{0R} \hat{U}_{\text{eff}}^\dagger(t), \quad (107)$$

$$\hat{U}_{\text{eff}}(t) = e^{-\frac{r_S}{2} t} \hat{Q}_S + e^{-\frac{r_T}{2} t} \hat{Q}_T. \quad (108)$$

An initial state whose projection onto the R-subspace leads to a pure non-normalized state  $|\Psi_0\rangle_R$  will hence keep its purity during evolution. We can then alternatively write  $\frac{\partial}{\partial t} |\Psi\rangle_R = -i \hat{H}_{\text{eff}} |\Psi\rangle_R$ , with  $\hat{H}_{\text{eff}} = -\frac{i}{2} \sum_{j=S,T} r_j \hat{Q}_j$  and  $|\Psi(t)\rangle_R = \hat{U}_{\text{eff}}(t) |\Psi_0\rangle_R$ . Note that since  $\hat{H}_{\text{eff}}$  is non-Hermitian,  $\hat{U}_{\text{eff}} = e^{-i \hat{H}_{\text{eff}} t}$  is non-unitary, cf. App. C.



As in (100), we can consider the symmetric case  $r_j = r$ , for which (96) and (100) reduce to

$$\frac{\partial}{\partial t} \hat{\rho} = -r(\hat{\rho} - \hat{Q}_P), \quad (109)$$

$$\hat{\rho}(t) = e^{-rt} \hat{\rho}_0 + (1 - e^{-rt}) \hat{Q}_P, \quad (110)$$

and hence

$$\frac{\partial}{\partial t} \hat{\rho}_R = -r \hat{\rho}_R, \quad (111)$$

$$\hat{\rho}_R(t) = e^{-rt} \hat{\rho}_{0R}, \quad (112)$$

or  $|\Psi(t)\rangle_R = e^{-\frac{r}{2}t} |\Psi_0\rangle_R$  for a pure state. Obviously, this evolution commutes with any additional unitary evolution in the R-subspace.

### 2. Pure dephasing

In the absence of recombination,  $r_j = 0$ , there is only a dephasing caused by the encounters of the RPs. The trace of  $\hat{\rho}_R$  thus remains preserved, while the state evolves into a mixture of singlet and triplet states. Therefore

$$\frac{\partial}{\partial t} \hat{\rho} = 2d(\hat{Q}_j \hat{\rho} \hat{Q}_j - \frac{1}{2} \{\hat{Q}_j, \hat{\rho}\}), \quad (113)$$

$$\hat{\rho}(t) = \hat{\rho}_{0P} + e^{-dt} \hat{\rho}_{0R} + (1 - e^{-dt}) \sum_{j=S,T} \hat{Q}_j \hat{\rho}_0 \hat{Q}_j, \quad (114)$$

where  $\hat{Q}_j$  in (113) can either stand for  $\hat{Q}_S$  or  $\hat{Q}_T$ , cf. (B6), and  $d$  is given in (98). The preservation of trace of  $\hat{\rho}_R$  can also be seen from (102) by considering the limiting case  $p_j = 1$ .

### 3. Balanced decay and dephasing

A third special case of interest refers to identical rates of dephasing and decay (or reaction and recombination, respectively),  $d_j = r_j$ . Therefore, (96) can equivalently be written as [using (32)]

$$\begin{aligned} \frac{\partial}{\partial t} \hat{\rho} = & -r_S(\hat{\rho} - \hat{Q}_T \hat{\rho} \hat{Q}_T - \hat{Q}_P \hat{\rho} \hat{Q}_P - \langle \hat{Q}_S \rangle \hat{Q}_P) \\ & -r_T(\hat{\rho} - \hat{Q}_S \hat{\rho} \hat{Q}_S - \hat{Q}_P \hat{\rho} \hat{Q}_P - \langle \hat{Q}_T \rangle \hat{Q}_P), \end{aligned} \quad (115)$$

so that

$$\frac{\partial}{\partial t} \hat{\rho}_R = -r_S(\hat{\rho}_R - \hat{Q}_T \hat{\rho}_R \hat{Q}_T) - r_T(\hat{\rho}_R - \hat{Q}_S \hat{\rho}_R \hat{Q}_S) \quad (116)$$

$$= - \sum_{j=S,T} r_j (\{\hat{Q}_j, \hat{\rho}_R\} - \hat{Q}_j \hat{\rho}_R \hat{Q}_j). \quad (117)$$

The right hand side is hence the sum of the respective terms describing pure dephasing and pure decay.

## C. Comparison with the model of Kominis

In what follows, we compare our approach including the models of Haberkorn, Jones, and Hore, with that of Kominis. We will thereby reaffirm that the latter approach differs from the others (which are essentially extensions of the original model of Haberkorn that include additional decoherence), and explain why we cannot support the latter.

We first summarize our results. All theories are of the form

$$\frac{\partial}{\partial t} \hat{\rho}_R = -i[\hat{H}, \hat{\rho}_R] + \mathcal{L} \hat{\rho}_R, \quad (118)$$

where  $\hat{\rho}_R$  is the state of the RPs and nuclear spins ( $\text{Tr} \hat{\rho}_R \leq 1$ ) and  $\hat{H}$  includes the coupling between the former and the latter. Our model is described by (101), which suggests that the reaction operator  $\mathcal{L}$  is the sum of a relaxation term  $\mathcal{L}_{\text{rel}}$  that describes recombination of the RPs, and a dephasing term  $\mathcal{L}_{\text{dep}}$  that generates a transition of the RP state from a coherent superposition to an incoherent mixture of singlet and triplet components,

$$\mathcal{L} = \mathcal{L}_{\text{rel}}(r_j) + \mathcal{L}_{\text{dep}}(d_j), \quad (119)$$

$$\mathcal{L}_{\text{rel}}(r_j) \hat{\rho}_R = -\frac{1}{2} \sum_{j=S,T} r_j \{\hat{Q}_j, \hat{\rho}_R\}, \quad (120)$$

$$\mathcal{L}_{\text{dep}}(d_j) \hat{\rho}_R = \sum_{j=S,T} d_j (\hat{Q}_j \hat{\rho}_R \hat{Q}_j - \frac{1}{2} \{\hat{Q}_j, \hat{\rho}_R\}). \quad (121)$$

Here,  $r_S$ ,  $r_T$  and  $d_S$ ,  $d_T$  are the corresponding singlet and triplet relaxation and dephasing rates. For  $d_j = 0$  we obtain pure relaxation (Haberkorn model),  $r_j = d_j$  gives balanced relaxation and dephasing (Jones-Hore model), while for  $r_j = 0$  we obtain pure dephasing. The mentioned models are therefore consistent with each other. If we assume that the exact values of the rates depend on the experimental details, in general no precise realization of any of these specific cases can be expected. Note that (121) is a Lindblad operator and (120) is a remnant of a Lindblad operator left by leaving out the reaction products, cf. (96).

An alternative model has been put forward by Kominis in [14, 15]. There, instead of (119), the following expressions have been proposed,

$$\mathcal{L}_{\text{Kom}} = \mathcal{L}_{\text{nr}}(k_j) + \mathcal{L}_{\text{r}}(k_j), \quad (122)$$

$$\mathcal{L}_{\text{nr}} = \mathcal{L}_{\text{dep}}(k_j), \quad (123)$$

$$\mathcal{L}_{\text{r}} = (1 - p_{\text{coh}}) \mathcal{L}_{\text{inc}} + p_{\text{coh}} \mathcal{L}_{\text{coh}}, \quad (124)$$

with *ad hoc* terms

$$\begin{aligned}\mathcal{L}_{\text{inc}}(k_j)\hat{\rho}_{\text{R}} &= - \sum_{j=\text{S,T}} k_j \hat{Q}_j \hat{\rho}_{\text{R}} \hat{Q}_j \\ &\equiv - \sum_{j=\text{S,T}} k_j \mathcal{Q}_j \hat{\rho}_{\text{R}},\end{aligned}\quad (125)$$

$$\begin{aligned}\mathcal{L}_{\text{coh}}(k_j)\hat{\rho}_{\text{R}} &= - \sum_{j=\text{S,T}} k_j \text{Tr}\left[\hat{Q}_j \frac{\hat{\rho}_{\text{R}}}{\text{Tr}(\hat{\rho}_{\text{R}})}\right] \hat{\rho}_{\text{R}} \\ &\equiv - \sum_{j=\text{S,T}} k_j \langle \mathcal{Q}_j \rangle_{\hat{\rho}} \hat{\rho}_{\text{R}},\end{aligned}\quad (126)$$

$$p_{\text{coh}} = \frac{\text{Tr}[(\hat{Q}_{\text{S}}\hat{\rho}_{\text{R}})(\hat{Q}_{\text{T}}\hat{\rho}_{\text{R}})]}{\text{Tr}(\hat{Q}_{\text{S}}\hat{\rho}_{\text{R}})\text{Tr}(\hat{Q}_{\text{T}}\hat{\rho}_{\text{R}})},\quad (127)$$

where in (125) and (126) we have simplified the notation, defining  $\langle \mathcal{Q}_j \rangle_{\hat{\rho}} \equiv \text{Tr}(\hat{Q}_j \hat{\rho})$  with  $\hat{\rho} = \frac{\hat{\rho}_{\text{R}}}{\text{Tr}(\hat{\rho}_{\text{R}})}$  for convenience.

The controversy on the proper reaction operators can be summarized as follows. In [7] it was claimed that the Jones-Hore theory [5] (and with it (119)) rests on assumptions built into the theory “by hand” and leads to “ambiguous conclusions” for the state of the unrecombined RPs (e.g. Eqs. (2) and (3) in [7]). Subsequently, it had been shown in [8] that this asserted ambiguity is due to a wrong interpretation of the improper RP-density matrix in [7] which omits the possibility that the RP is converted to a reaction product, and that Eq. (2) but not Eq. (3) in [7] is correct. In a later response [9], it was claimed that the master equation for the state of unrecombined RPs (Eq. (2) in [7]) cannot be applied to a single RP and that it is “problematic” because it is nonlinear.

In light of this discussion, one may apply the above claims also to (122): it rests on the factor (127) built into the theory by hand without a derivation, and this leads to ambiguous results, because one could equally well use, e.g.,  $p_{\text{coh}}^2$  with analogous properties (see appendix of [15]) instead of  $p_{\text{coh}}$ . We thus suggest to omit  $p_{\text{coh}}$  completely and replace (124) with

$$\mathcal{L}_{\text{r}} = \mathcal{L}_{\text{inc}} + \mathcal{L}_{\text{coh}},\quad (128)$$

$$\mathcal{L}_{\text{inc}}(k_j)\hat{\rho}_{\text{R}} = - \sum_{j=\text{S,T}} k_j \hat{Q}_j \hat{\rho}_{\text{R}} \hat{Q}_j,\quad (129)$$

$$\mathcal{L}_{\text{coh}}(k_j)\hat{\rho}_{\text{R}} = - \frac{k_{\text{S}} + k_{\text{T}}}{2} (\hat{Q}_{\text{S}}\hat{\rho}_{\text{R}}\hat{Q}_{\text{T}} + \hat{Q}_{\text{T}}\hat{\rho}_{\text{R}}\hat{Q}_{\text{S}}),\quad (130)$$

which still carries the spirit of (124), but is linear and coincides with  $\mathcal{L}_{\text{rel}}(k_j)$  defined in (120). Why is linearity important? Linearity is a requirement of a master equation which does not refer to any condition (such as absence of recombination). The theories of Haberkorn and Jones-Hore, and consequently (119) are linear, and since (122) is meant to describe the same physical problem, it should be linear too.

There is an alternative way of comparing (119) with (122). To begin with, there are many different ways to decompose a given  $\mathcal{L}$ . Let us rewrite (122) in order to separate the term with  $p_{\text{coh}}$  and compare it with  $\mathcal{L}_{\text{dep}}$  in

(119). We thus write

$$\mathcal{L} = \mathcal{L}_{\text{rel}}(r_j) + \sum_{j=\text{S,T}} d_j (\mathcal{Q}_j - \frac{1}{2}\{\hat{Q}_j, \cdot\}),\quad (131)$$

$$\mathcal{L}_{\text{Kom}} = \mathcal{L}_{\text{rel}}(k_j) + p_{\text{coh}} \left[ \sum_{j=\text{S,T}} k_j (\mathcal{Q}_j - \langle \mathcal{Q}_j \rangle_{\hat{\rho}}) \right],\quad (132)$$

where the dot ( $\cdot$ ) in (131) marks the location where  $\hat{\rho}_{\text{R}}$  must be inserted. We can observe the following facts:  $\mathcal{L}_{\text{nr}}(k_j)$  by itself in (122) corresponds to  $\mathcal{L}_{\text{dep}}(d_j)$  in (119) if we identify  $d_j = k_j$ . On the other hand, if we compare (131) with (132), i.e., with Kominis’ reaction and non-reaction terms combined, we see that it is now the relaxation terms which coincide if we identify  $r_j = k_j$ .

The remaining terms in (131) and (132) are both of the form  $a(\mathcal{Q}_j + b)$ , but they do not coincide, even if we set  $d_j = k_j$  (which would correspond to the Jones-Hore case). The term in (131) is the Lindbladian  $\mathcal{L}_{\text{dep}}(d_j)$  representing the dephasing component in (119). It is *linear, trace-free, and vanishes if applied to an incoherent mixture* of singlet and triplet components (i.e., to the already dephased steady state  $\hat{\rho}_{\text{R}}$  of pure dephasing,  $\mathcal{L}_{\text{dep}}\hat{\rho}_{\text{R}} = 0$ ). If recombination is accounted for by the first term  $\mathcal{L}_{\text{rel}}$  in (132), then the second term in (132) must emulate the above properties. It indeed subtracts  $\langle \mathcal{Q}_j \rangle_{\hat{\rho}}$  to make it trace-free [this fixes  $b$  in  $a(\mathcal{Q}_j + b)$ ], and multiplies it with a coherence factor  $p_{\text{coh}}$  to make it disappear if applied to an incoherent mixture (for which  $p_{\text{coh}} = 0$ ) [this fixes  $a$  in  $a(\mathcal{Q}_j + b)$ ]. However, this comes at the price of introducing two nonlinear terms, namely the visibility factor  $p_{\text{coh}}$  that has been suggested heuristically, invoking a comparison to the double slit interference, and the term  $\langle \mathcal{Q}_j \rangle_{\hat{\rho}}$ .

Here, we repeat, based on general considerations as described in Sec. II, that, unless an equation refers to a specific record of measurement results, the master equation should be linear. This condition is met by the Lindblad term in (131), which also complies with the most general form of a generator of a linear, trace and positivity preserving state evolution. It is not met by (132). On these grounds, we can again rule out the second term in (132) in agreement with [8]. In the next section we demonstrate the correctness of  $\mathcal{L}$  given in (119) from a completely different consideration.

Let us now return to the description of the evolution of an *unrecombined* RP, which is conditional and consequently described by an equation obtained by formulating (118) in a trace-preserving non-linear form,

$$\frac{\partial}{\partial t} \hat{\rho} = -i[\hat{H}, \hat{\rho}] + (\mathcal{L} - \langle \mathcal{L} \rangle) \hat{\rho},\quad (133)$$

$$\langle \mathcal{L} \rangle = \text{Tr}(\mathcal{L} \hat{\rho}) = - \sum_{j=\text{S,T}} r_j \langle \mathcal{Q}_j \rangle_{\hat{\rho}},\quad (134)$$

where  $\hat{\rho} = \frac{\hat{\rho}_{\text{R}}}{\text{Tr}(\hat{\rho}_{\text{R}})}$  is normalized but acts on the R-subspace and describes the state of a RP before it has recombined. It is here the condition ‘before’ (and the accompanied forced state normalization) that results in the nonlinearity introduced via  $\langle \mathcal{L} \rangle$ . The evolution without any

conditions should be linear, however, as is (118), which also preserves the trace if the reaction products are included. In our more general picture (cf. Figs. 5 and 6), Eq. (133) can be recovered as the R-subspace projection of the evolution of the chemical system for a perfect dark evolution in the master equation limit and the case of triplet symmetry without triplet dephasing. Conversely, Eq. (133) generalizes Eq. (2) in [7] and [8]. Note that (133) refers to a *single* RP. In the more general case of a fluorescing ensemble of independent identical RPs, the dark evolution equation (133) must be replaced with a more general stochastic master equation (195).

## VI. ENCOUNTER MODEL RECONSIDERED

### A. External evolution of the chemical system: statistics of the encounters

Consider a chemical system in the form of a RP diffusing in a solvent. We assume that the radicals evolve unitarily unless they meet, which results in some non-unitary effect. Regarding each individual encounter event as instantaneous on the timescale of the unitary evolution between the encounters, an encounter is described by some map  $\mathcal{A}$ , whereas the unitary evolution between consecutive encounters at times  $t_j$  and  $t_k \geq t_j$  is described by a map  $\mathcal{U}(t_k, t_j)$ . The quantity sought is the state  $\hat{\varrho}(t)$  of the chemical system that has evolved from a given initial state  $\hat{\varrho}(0)$ . We regard the diffusion process itself as classical and independent of the state  $\hat{\varrho}$ , and average over the (unknown) number of encounters  $k$  that occur within the interval  $(0, t]$ ,

$$\hat{\varrho}(t) = \sum_{k=0}^{\infty} \hat{\varrho}|_k(t) p_k. \quad (135)$$

Here,  $\hat{\varrho}|_k(t)$  is the state under the condition that  $k$  encounters have occurred (at unknown times, so it is averaged over the possible motions leading to  $k$  encounters before time  $t$ ) and  $p_k$  is the probability of having  $k$  encounters. We now divide the interval  $(0, t]$  into  $n$  equal intervals  $dt = t/n$  and assume that at most one encounter occurs within a given  $dt$ , which happens with probability  $p = rdt$ . This gives a binomial distribution

$$p_k = b_{kn}(p) \equiv \binom{n}{k} p^k (1-p)^{n-k} \quad (136)$$

for the total number of encounters within  $(0, t]$ , that can for  $n \rightarrow \infty$  be approximated by a Poisson distribution  $p_k = \frac{(rt)^k}{k!} e^{-rt}$ . In particular, the probability that no encounter occurs during  $(0, t]$  can also be obtained directly as the limit  $(1 - \frac{rt}{n})^n \rightarrow e^{-rt}$  for  $n \rightarrow \infty$ . Thus  $1 - e^{-rt}$  is the probability that the first encounter occurs before time  $t$ , i.e., the cumulative distribution function, from which we obtain the probability density of the time of the first encounter  $re^{-rt}$  as time derivative, cf. the analogous argumentation following (24). This exponential

distribution hence describes the waiting time distribution between encounters that occur at rate  $r$  and has e.g. been used in [21] to compute average values of state dependent quantities of interest.

If these  $k$  encounters occur at times  $t_k, \dots, t_1$ , the state reads

$$\hat{\varrho}|_{t_k, \dots, t_1}(t) = \mathcal{U}(t, t_k) \cdots \mathcal{A} \mathcal{U}(t_2, t_1) \mathcal{A} \mathcal{U}(t_1, 0) \hat{\varrho}(0). \quad (137)$$

Here we have assumed  $\mathcal{A}$  to be completely positive trace-preserving, i.e., no measurements are read out during  $(0, t]$ , cf. (53). In the Heisenberg picture with respect to the unitary evolution between the encounters we can rewrite (137) as

$$\hat{\varrho}_H|_{t_k, \dots, t_1}(t) = \mathcal{A}_H(t_k) \cdots \mathcal{A}_H(t_2) \mathcal{A}_H(t_1) \hat{\varrho}(0), \quad (138)$$

with  $\hat{\varrho}_H(t) = \mathcal{U}^\dagger(t, 0) \hat{\varrho}(t)$  and  $\mathcal{A}_H(t) = \mathcal{U}^\dagger(t, 0) \mathcal{A}(t) \mathcal{U}(t, 0)$ . While the time argument in  $\mathcal{A}(t)$  indicates that  $\mathcal{A}$  could in principle carry an explicit time dependence, here we assume that  $\mathcal{A}(t) = \mathcal{A}$  is constant. The time of each encounter occurring within  $(0, t]$  is uniformly distributed over this interval (in the above discrete model,  $p$  does not depend on the location of the interval  $dt$  within  $(0, t]$ ). When averaging over the times of the encounters we must however take into account that (138) implies  $t \geq t_k \geq \dots \geq t_2 \geq t_1 \geq 0$ . We do so by a formal time ordering operator  $\mathcal{T}_+$  in the time averaging, that is, replacing  $\frac{1}{t^k} \int_0^t dt_k \cdots \int_0^t dt_2 \int_0^t dt_1$  with

$$\mathcal{T}_+ \frac{1}{t^k} \int_0^t dt_k \cdots \int_0^t dt_2 \int_0^t dt_1 \equiv \frac{k!}{t^k} \int_0^t dt_k \cdots \int_0^{t_3} dt_2 \int_0^{t_2} dt_1, \quad (139)$$

and the averaging over the times of the  $k$  encounters is carried out as

$$\hat{\varrho}_H|_k(t) = \mathcal{T}_+ \frac{1}{t^k} \int_0^t dt_k \cdots \int_0^t dt_2 \int_0^t dt_1 \hat{\varrho}_H|_{t_k, \dots, t_1}(t). \quad (140)$$

Note that this assumes that there is only one type of encounter  $\mathcal{A}$ . If there were  $k$  different encounters  $\mathcal{A}^{[1]}, \dots, \mathcal{A}^{[k]}$  instead, then the  $k$ -encounter average would be

$$\begin{aligned} \hat{\varrho}_H|_k(t) &= \frac{1}{t^k} \int_0^t dt_k \cdots \int_0^{t_3} dt_2 \int_0^{t_2} dt_1 \sum_{j=1}^{k!} \\ &\quad \times \mathcal{A}_H^{[\pi_j(k)]}(t_k) \cdots \mathcal{A}_H^{[\pi_j(2)]}(t_2) \mathcal{A}_H^{[\pi_j(1)]}(t_1) \hat{\varrho}(0), \end{aligned} \quad (141)$$

where  $\pi_1, \dots, \pi_{k!}$  are the permutations of the labels  $1, \dots, k$  of the encounters. For (135) we thus obtain

$$\begin{aligned} \hat{\varrho}_H(t) &= \mathcal{T}_+ \sum_{k=0}^{\infty} \frac{r^k}{k!} e^{-rt} \int_0^t dt_k \cdots \int_0^t dt_2 \int_0^t dt_1 \\ &\quad \times \mathcal{A}_H(t_k) \cdots \mathcal{A}_H(t_2) \mathcal{A}_H(t_1) \hat{\varrho}(0). \end{aligned} \quad (142)$$

We can hence write

$$\hat{\varrho}_H(t) = \mathcal{T}_+ e^{\int_0^t d\tau \mathcal{L}_H(\tau)} \hat{\varrho}(0), \quad \frac{\partial}{\partial t} \hat{\varrho}_H(t) = \mathcal{L}_H(t) \hat{\varrho}_H(t), \quad (143)$$

with

$$\mathcal{L}_H(t) = r[\mathcal{A}_H(t) - 1]. \quad (144)$$

Returning to the Schrödinger picture  $\hat{\rho}(t) = \mathcal{U}(t, 0)\hat{\rho}_H(t)$  and  $\mathcal{A}(t) = \mathcal{U}(t, 0)\mathcal{A}_H(t)\mathcal{U}^\dagger(t, 0)$ , we obtain

$$\frac{\partial}{\partial t}\hat{\rho}(t) = [\mathcal{L}_{\text{betw}}(t) + \mathcal{L}_{\text{enc}}(t)]\hat{\rho}(t), \quad (145)$$

$$\mathcal{L}_{\text{betw}}(t)\hat{\rho}(t) = -i[\hat{H}(t), \hat{\rho}(t)] + \mathcal{L}_{\text{diss}}(t)\hat{\rho}(t), \quad (146)$$

$$\mathcal{L}_{\text{enc}}(t) = r(t)[\mathcal{A}(t) - 1], \quad (147)$$

where we have used that  $\mathcal{U}(t, 0)\hat{\rho}_H(t) = \hat{U}(t)\hat{\rho}_H(t)\hat{U}^\dagger(t)$ ,  $\frac{\partial}{\partial t}\hat{U}(t) = -i\hat{H}(t)\hat{U}(t)$ . The two terms  $\mathcal{L}_{\text{betw}}$  and  $\mathcal{L}_{\text{enc}}$  describe the change of state between and due to the encounters, respectively, cf. (25) and (26). In (147) we allowed for a time-dependent encounter rate  $r(t)$ . To justify this, we now briefly consider some possibilities of such time-dependence. In particular, we outline two situations which suggest a rate declining with time. These situations serve as complementary examples of an immobile and a mobile RP.

In the first scenario, the RP is bounded within some molecular structure and its creation (e.g., accompanied by a conformational change of this structure) releases some energy which is deposited in vibrational degrees of freedom. An encounter thus requires overcoming an energetic barrier (such as returning to the old conformation acting as an activation energy of the back-reaction), the amount of which is of the order of the vibrational energy released. The assumption that the initial molecular vibrations are damped exponentially by dissipative processes with the environment would suggest an exponentially declining encounter rate,

$$r(t) = re^{-at}, \quad (148)$$

where  $r = r(0)$ , and  $a$  is a constant that has been included for dimensional reasons, being roughly the inverse of the lifetime of the vibrational states.

In the second scenario, one radical's diffusion follows a three-dimensional Brownian motion (e.g., an electron released at  $t = 0$ ), whereas its radical partner (the remainder of the donor molecule) stays at rest. The probability density  $\phi$  of the location  $\mathbf{r}$  of the mobile radical is then a Gaussian  $\phi(\mathbf{r}, t) = (2\pi\sigma^2)^{-\frac{3}{2}}e^{-\frac{\mathbf{r}^2}{2\sigma^2}}$ , whose variance  $\sigma^2 = 2Dt$  depends via the diffusion constant  $D = k_B T / (6\pi\eta R)$  on the radical's radius  $R$ , viscosity  $\eta$ , and temperature  $T$ . Since we neither know nor want to depend on such details, we assume that initially, the RP is confined in an appropriately sized cage. At  $t = 0$ , when the encounter rate has assumed a constant equilibrium value  $r$ , the walls of the cage are removed, which would suggest an encounter rate declining as

$$r(t) = \left(r^{-\frac{1}{\mu}} + at\right)^{-\mu}, \quad (149)$$

where  $a$  is again a constant and  $\mu = \frac{3}{2}$ .

It is clear that these two schemes cannot capture the diversity of possible realistic scenarios and here only serve as illustrations of an exponential and an algebraic decline. Moreover, it may be possible to modify the encounter statistics, e.g., by optically switching between different molecule conformations [33]. In (147), we therefore leave  $r(t)$  unspecified, assuming that it could attain an arbitrary time dependence in principle.

Here, we focus on the simplest case of a constant rate  $r$ . A physical justification of this is that the state change due to the encounters  $\mathcal{L}_{\text{enc}}$  is competing with processes occurring between the encounters  $\mathcal{L}_{\text{betw}}$ . The dissipative component  $\mathcal{L}_{\text{diss}}$  of these processes sets a time frame over which the interesting dynamics takes place. In the above examples (148) and (149), the long time tails for which  $r(t)/r(0) \ll 1$  correspond to an equilibrated system, for which the dynamics of interest (and the validity range of the model assumptions) have long disappeared. We therefore replace the formal limit  $t \rightarrow \infty$  with some appropriate cutoff time  $t = t_\infty$  which reflects the time scale over which the chemical reaction takes place and assume a constant rate  $r = r(0)$  up to  $t$ . The number of encounters occurring up to  $t$  then follows the mentioned Poisson distribution  $p_k = \frac{(rt)^k}{k!}e^{-rt}$ , hence  $p_{k+1} = \frac{rt}{k+1}p_k$ . For example, if  $rt = 10^{-1}$ , then up to  $t_\infty$ , 90% of the RPs have no encounter, 9% have a single encounter, 0.5% have two encounters and only 0.02% have more than two encounters. In this case, it would then be justified to restrict analysis to a single encounter and compare the results with corrections due to a low number of additional encounters.

If  $\mathcal{A}$  does not preserve the trace because it is associated with a probability, we must normalize the state which leads to the nonlinear master equation. In this way, one can in the multiple encounter case also re-derive the solution of the nonlinear master equation. Since the master equation describes encounters occurring with a rate, its integration naturally yields multiple encounters.

## B. Internal evolution of the chemical system: effect of the encounters

So far we have not specified  $\mathcal{A}$ . To facilitate comparison with the previous section, here and in the remaining sections we limit our encounter model developed in Sec. IV to the simplified case of triplet symmetry without triplet dephasing. In particular, this means that the encounters have the same effect on all triplet states, i.e., they do not “resolve” them, and it is sufficient to use the triplet projector  $\hat{Q}_T$ . Analogous to (53), we decompose  $\mathcal{A} = \mathcal{A}_{\text{CPT}} = \mathcal{A}_0 + \sum_{j=\text{S},\text{T}} \mathcal{A}_j$ , where  $\mathcal{A}_\text{S}$  ( $\mathcal{A}_\text{T}$ ), and  $\mathcal{A}_0$  describe the detection of a singlet (triplet) or no fluorescence signal, respectively [cf. (68)]. The corresponding



transformations of the two-electron spin state are

$$\mathcal{A}_j = \tilde{r}_j \langle \mathcal{Q}_j \rangle \hat{Q}_P, \quad (j = S, T), \quad (150)$$

$$\mathcal{A}_0 = (1 - \tilde{\eta}) + \tilde{\eta} \left[ \mathcal{Q}_P + \sum_{j=S,T} (1 - \tilde{\eta}_j) \mathcal{Q}_j \right], \quad (151)$$

which are obtained from (62) and (63) under the additional assumptions (67), (68), and (72) as described in Sec. IV. Here,  $\hat{Q}_P$  is the projector onto the product subspace, cf. (B1), the different  $\mathcal{Q}$  are projective maps, cf. (B3), and for  $\langle \mathcal{Q}_j \rangle$ , cf. (42). The free parameters  $\tilde{r}_j$  and  $\tilde{\eta}$  are related to the coupling coefficients with our model environment via (94) and (95), respectively, and  $\tilde{\eta}_j$  is defined as in (71). From their definition it follows directly that  $\tilde{r}_j \in [0, 1]$ ,  $\sum_{j=S,T} \tilde{r}_j \in [0, 2]$ , and  $\tilde{\eta} \in [0, 2]$ , and a numerical analysis reveals that  $\tilde{\eta}_j \in [0, 2]$  and  $\sum_{j=S,T} \tilde{\eta}_j \in [0, 2]$ . This suggests that in practice, encounters of different strength may occur, rather than one single well-defined type of encounter. In fact it is not guaranteed that during every encounter the radicals reach the same proximity with the same orientation or that they stay in contact for a fixed duration, and this would lead to an explicit random time dependence of  $\mathcal{A}$  in (138), which we disregard as mentioned in the comments following (138). A consideration of specific types of encounters corresponding to special values of the parameters is carried out in Sec. IX A.

## VII. DARK EVOLUTION

Let us consider the evolution of the chemical system due to the encounters. Since the master equation approach follows from the encounter model as a limiting case, we refer to the latter. Furthermore, since for a single RP, a fluorescence signal marks the moment of detection of its recombination, we are interested in the state evolution *before* a fluorescence click, i.e., the dark evolution of the RP. A *perfect* dark evolution is characterized by perfect detectors,  $\eta_j^{(D)} = 1$ , that do not click, and an initial absence of a reaction product,  $\hat{\rho}_P(0) = 0$ . An interesting behaviour is shown by a *near perfect* dark evolution, which only approximates a perfect dark evolution due to small imperfections in the RP-preparation and/or fluorescence detection,  $\langle \mathcal{Q}_R \rangle_0 = 1 - \varepsilon_R$  and  $\eta_j^{(D)} = 1 - \varepsilon_{jD}$ , where  $\varepsilon_R, \varepsilon_{jD} \ll 1$ . For simplicity we assume that only one type of encounter with given parameters  $\tilde{\eta}$  and  $\tilde{r}_j$  occurs. This is justified because we may always restrict to an average encounter discussed in Sec. IX A below. In analogy to Sec. V A we consider the master equations with and without inclusion of the reaction products. In order to allow combined treatment of unconditional and conditional evolution, we introduce singlet and triplet detection efficiencies  $\eta_j^{(D)} \in [0, 1]$  with  $j = S, T$ , with which an encounter accompanied with singlet, triplet, or no fluorescence detection is generalized from (150) and (151)

to

$$\mathcal{A}_j^{(D)} = \eta_j^{(D)} \tilde{r}_j \langle \mathcal{Q}_j \rangle \hat{Q}_P, \quad (j = S, T), \quad (152)$$

$$\begin{aligned} \mathcal{A}_0^{(D)} &= (1 - \tilde{\eta}) + \tilde{\eta} \left[ \mathcal{Q}_P + \sum_{j=S,T} (1 - \tilde{\eta}_j) \mathcal{Q}_j \right] \\ &\quad + \sum_{j=S,T} (1 - \eta_j^{(D)}) \tilde{r}_j \langle \mathcal{Q}_j \rangle \hat{Q}_P \\ &= (1 - \tilde{\eta}) + \tilde{\eta} \mathcal{Q} + \sum_{j=S,T} \tilde{r}_j [(1 - \eta_j^{(D)}) \langle \mathcal{Q}_j \rangle \hat{Q}_P - \mathcal{Q}_j], \end{aligned} \quad (153)$$

cf. Sec. IV D 2. Here we have defined a S-T-P dephasing operator

$$\mathcal{Q} = \mathcal{Q}_P + \sum_{j=S,T} \mathcal{Q}_j, \quad (154)$$

and (150) and (151) are recovered for  $\eta_j^{(D)} = 1$ . As before, the CPT-map  $\mathcal{A}_{\text{CPT}} = \mathcal{A}_0^{(D)} + \sum_{j=S,T} \mathcal{A}_j^{(D)}$  of an unmeasured encounter is

$$\mathcal{A}_{\text{CPT}} = (1 - \tilde{\eta}) + \tilde{\eta} \mathcal{Q} + \sum_{j=S,T} \tilde{r}_j (\langle \mathcal{Q}_j \rangle \hat{Q}_P - \mathcal{Q}_j). \quad (155)$$

Non-unit  $\eta_j^{(D)}$  may result from inefficiencies in the detection itself or due to characteristics of the recombination process. For example, if fluorescence is only observed in case of a singlet recombination, whereas a triplet recombination occurs radiationless, we may set  $\eta_S^{(D)} = 1$  but  $\eta_T^{(D)} = 0$ . In what follows, we consider the state evolution of a single chemical system *before* the occurrence of a fluorescence signal which marks *the detection of* its recombination, i.e., the detection of the transition to the reaction product space. This conditional evolution is given by (4) together with (12), where for  $\mathcal{A}_0$  we use (153). The special case  $\eta_j^{(D)} = 0$  corresponds to ignoring any fluorescence signal and the master equation recovers the unconditional, hence linear and trace-preserving evolution,  $\mathcal{A}_0^{(D)}(\eta_j^{(D)} = 0) = \mathcal{A}_{\text{CPT}}$ .

### A. Evolution in full space

We write (4) together with (12) as

$$\frac{\partial}{\partial t} \hat{\rho} = (\mathcal{L} - \langle \mathcal{L} \rangle) \hat{\rho}, \quad (156)$$

$$\mathcal{L} = \mathcal{L}_{\text{betw}} + \mathcal{L}_{\text{enc}}. \quad (157)$$

$\mathcal{L}_{\text{betw}}$  takes into account other effects between the encounters, cf. (145) and (146). The effect of the encounters themselves is described by

$$\mathcal{L}_{\text{enc}} = r(\mathcal{A}_0^{(D)} - 1) = \tilde{r}(\tilde{\mathcal{A}}_0^{(D)} - 1), \quad (158)$$

$$\tilde{r} = \tilde{\eta} r, \quad (159)$$

$$\tilde{\mathcal{A}}_0^{(D)} = \mathcal{Q} + \sum_{j=S,T} \tilde{\eta}_j [(1 - \eta_j^{(D)}) \langle \mathcal{Q}_j \rangle \hat{Q}_P - \mathcal{Q}_j], \quad (160)$$

where we have applied (153). Since  $\langle \mathcal{L}_{\text{betw}} \rangle = 0$ , we obtain

$$\langle \mathcal{L} \rangle = -r \sum_{j=S,T} \langle \mathcal{A}_j^{(D)} \rangle = -r \sum_{j=S,T} \tilde{r}_j \eta_j^{(D)} \langle \mathcal{Q}_j \rangle. \quad (161)$$

As mentioned above, (156) becomes linear for  $\eta_j^{(D)} = 0$ , which reduces it to (145).

When no evolution takes place between the encounters as described by imposing  $\mathcal{L}_{\text{betw}} = 0$ , the solution of (156) is straightforward. We first solve the linear part  $\frac{\partial}{\partial t} \hat{\rho}_N = \mathcal{L}_{\text{enc}} \hat{\rho}_N$  without the normalization  $\langle \mathcal{L} \rangle$ , which gives  $\hat{\rho}_N$ , and then normalize it according to (3). The solution of (156) thus becomes

$$\hat{\rho}_N(t) = \hat{\rho}_{0P} + e^{-\tilde{r}t} \hat{\rho}_{0R} + \sum_{j=S,T} \left[ e^{-\tilde{r}t} (e^{\tilde{r}(1-\tilde{\eta}_j)t} - 1) \mathcal{Q}_j \hat{\rho}_0 - (1 - \eta_j^{(D)}) (e^{-\tilde{r}_j r t} - 1) \langle \mathcal{Q}_j \rangle_0 \hat{\rho}_P \right], \quad (162)$$

$$\text{Tr} \hat{\rho}_N(t) = 1 - \sum_{j=S,T} \eta_j^{(D)} (1 - e^{-\tilde{r}_j r t}) \langle \mathcal{Q}_j \rangle_0. \quad (163)$$

Eq. (163) is the probability that no fluorescence click is obtained up to time  $t$ . Assuming  $\tilde{r}_j \neq 0$ , it reaches the asymptotic value

$$\text{Tr} \hat{\rho}_N(\infty) = 1 - \sum_{j=S,T} \eta_j^{(D)} \langle \mathcal{Q}_j \rangle_0. \quad (164)$$

The special case  $\text{Tr} \hat{\rho}_N(\infty) = 0$  is observed only if  $\eta_j^{(D)} = 1$  and  $\hat{\rho}_{0P} = 0$ . This corresponds to a perfect dark evolution. Eq. (163) then simplifies to  $\text{Tr} \hat{\rho}_N(t) = \sum_{j=S,T} e^{-\tilde{r}_j r t} \langle \mathcal{Q}_j \rangle_0$ , i.e., an exponential decline. This reflects the fact that a preparation of longlived RPs by means of continuous measurement and postselection is inefficient in the number of trials.

## B. Evolution in the R-subspace

The reaction product has been included in (156) to ensure that the state of the chemical system has unit-trace. We may limit to the R-subspace spanned by  $\hat{Q}_R$ , i.e., derive from (156) an equation for the projection  $\hat{\rho}_R = \mathcal{Q}_R \hat{\rho} = \hat{Q}_R \hat{\rho} \hat{Q}_R$ , cf. (B1) and (B3), which is given by the projection of  $\mathcal{A}_{\text{CPT}}$  (or  $\mathcal{A}_0^{(D)}$ ) on the R-subspace,

$$\begin{aligned} \mathcal{A}_R &= \mathcal{Q}_R \mathcal{A}_{\text{CPT}} \mathcal{Q}_R = \mathcal{A}_{0R} \\ &= (1 - \tilde{\eta}) \mathcal{Q}_R + \tilde{\eta} \sum_{j=S,T} (1 - \tilde{\eta}_j) \mathcal{Q}_j. \end{aligned} \quad (165)$$

This can be seen by applying  $(\mathcal{Q}_R + \mathcal{Q}_P)$  to (156) and using (32), which gives  $\frac{\partial}{\partial t} (\mathcal{Q}_R + \mathcal{Q}_P) \hat{\rho} = [(\mathcal{Q}_R + \mathcal{Q}_P) \mathcal{L} (\mathcal{Q}_R + \mathcal{Q}_P) - \langle \mathcal{L} \rangle] (\mathcal{Q}_R + \mathcal{Q}_P) \hat{\rho}$ . Inserting (153) yields for the

RP component

$$\frac{\partial}{\partial t} \hat{\rho}_R = (\mathcal{L}_R - \langle \mathcal{L} \rangle) \hat{\rho}_R, \quad (166)$$

$$\mathcal{L}_R = \mathcal{L}_{\text{betw},R} + \mathcal{L}_{\text{enc},R}, \quad (167)$$

$$\mathcal{L}_{\text{enc},R} = r(\mathcal{A}_{0R} - \mathcal{Q}_R) = \tilde{r}(\tilde{\mathcal{A}}_{0R} - \mathcal{Q}_R), \quad (168)$$

$$\tilde{\mathcal{A}}_{0R} = \sum_{j=S,T} (1 - \tilde{\eta}_j) \mathcal{Q}_j, \quad (169)$$

where we have assumed that  $\mathcal{L}_{\text{betw}} \mathcal{Q}_P = 0$ . Equivalently, this can be written as

$$\frac{\partial}{\partial t} \hat{\rho}_R = \mathcal{L}_{\text{betw},R} \hat{\rho}_R + \tilde{r}[\mathcal{B}(\hat{\rho}_R) - 1] \hat{\rho}_R, \quad (170)$$

$$\mathcal{B} = \sum_{j=S,T} \left[ (1 - \tilde{\eta}_j) \mathcal{Q}_j + \tilde{\eta}_j \eta_j^{(D)} \langle \mathcal{Q}_j \rangle \right], \quad (171)$$

cf. (42).

Limiting again to  $\mathcal{L}_{\text{betw}} = 0$ , the solution of (166) is obtained from (162) and (163) as the part of the conditional state  $\hat{\rho} = \hat{\rho}_N / \text{Tr} \hat{\rho}_N$  lying in the R-subspace. This gives

$$\hat{\rho}_R(t) = \frac{e^{-\tilde{r}t}}{\text{Tr} \hat{\rho}_N} \left[ 1 + \sum_{j=S,T} (e^{\tilde{r}(1-\tilde{\eta}_j)t} - 1) \mathcal{Q}_j \right] \hat{\rho}_{0R}, \quad (172)$$

$$\text{Tr} \hat{\rho}_R(t) = \frac{\sum_{j=S,T} e^{-\tilde{r}_j r t} \langle \mathcal{Q}_j \rangle_0}{1 - \sum_{j=S,T} \eta_j^{(D)} (1 - e^{-\tilde{r}_j r t}) \langle \mathcal{Q}_j \rangle_0}. \quad (173)$$

Eq. (173) is the probability that the RP has not recombined up to time  $t$  under the condition that no fluorescence has been detected up to this time. Assuming  $\tilde{r}_j \neq 0$ , it reaches the asymptotic value  $\text{Tr} \hat{\rho}_R(\infty) = 0$  for  $\text{Tr} \hat{\rho}_N(\infty) > 0$ .

While in the special case of a perfect dark evolution,  $\text{Tr} \hat{\rho}_N(\infty) = 0$ , the survival of the RP follows from the absence of fluorescence,  $\text{Tr} \hat{\rho}_R(t) \equiv 1$ , this does not hold in the general case due to the possibility of missing the fluorescence photon or the possibility that the RP had never been created to begin with. This general behavior is shown in Fig. 4 for  $\tilde{r}_j = 1$ , i.e., the case of von Neumann encounters discussed below in (197). Since  $r$  is the encounter rate,  $rt$  is the time in units of the average waiting time between encounters, i.e., the average number of encounters. The solid blue curve shows the conditional (dark) survival probability of the RP given by (173) as a function of the number of encounters. As demonstrated in Fig. 4(a), for significant inefficiencies in the preparation of the RP (such that  $\sum_{j=S,T} \langle \mathcal{Q}_j \rangle_0 = \langle \mathcal{Q}_R \rangle_0 < 1$ ) or fluorescence detection ( $\eta_S^{(D)} \eta_T^{(D)} < 1$ ), the conditional survival probability is not qualitatively different from the unconditional one describing unobserved decay, shown as dotted green line. For a near perfect dark evolution as shown in Fig. 4(b), the conditional survival probability of the RP undergoes an abrupt collapse. This is in agreement with the intuitive reasoning of an observer waiting for a fluorescence without avail. Initially, one would simply assume that the RP has not yet recombined, but

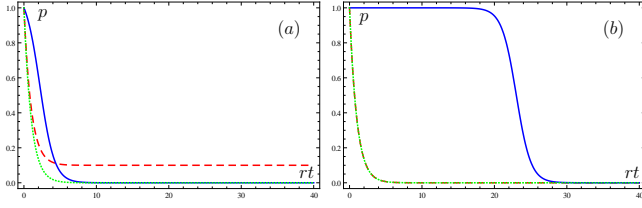


FIG. 4. (color online). Temporal evolution of probabilities  $p(rt)$  obtained with (163) and (173). Dashed red: probability  $p(D) := \text{Tr} \hat{\rho}_N$  of detecting no fluorescence up to time  $t$ ; dotted green: probability  $p(R) = p(R, D) := \text{Tr} \hat{\rho}_R \text{Tr} \hat{\rho}_N$  of having no recombination (and detecting no fluorescence) up to  $t$ ; solid blue: probability  $p(R|D) := \text{Tr} \hat{\rho}_R$  of having no recombination up to  $t$  under the condition that no fluorescence has been detected up to this time;  $\tilde{r}_j = 1$ ,  $\langle Q_S \rangle_0 = 1 - 10^{-10}$ ,  $\langle Q_T \rangle_0 = 1 - \langle Q_S \rangle_0$ ,  $\eta_T^{(D)} = 0$ ; (a)  $\eta_S^{(D)} = 0.9$ , (b)  $\eta_S^{(D)} = 1$ .

eventually conclude that the preservation of the RP has failed, namely that either a fluorescence has been missed or the RP-creation itself has failed. [Note that in (162), the initial state is a mixture of its RP and reaction product component,  $\hat{\rho}_N(0) = \hat{\rho}_{0P} + \hat{\rho}_{0R}$ .] As Fig. 4(b) illustrates, this change of reasoning happens at some critical transition time, which we may call the dark survival time  $t_{\max}$  of the RP, and which is determined by the detection efficiency.

To give a simple estimate, we define  $t_{\max}$  by the condition  $\text{Tr} \hat{\rho}_R(t_{\max}) = \frac{1}{2}$  and assume equal relaxation rates,  $\tilde{r}_j = R$ , and detection efficiencies,  $\eta_j^{(D)} =: \eta^{(D)}$ , which gives

$$rt_{\max} = \frac{1}{R} \ln \frac{(2 - \eta^{(D)}) \langle Q_R \rangle_0}{1 - \eta^{(D)} \langle Q_R \rangle_0} \quad (174)$$

$$\approx \frac{1}{R} \ln \frac{1}{\varepsilon_R + \varepsilon_D}. \quad (175)$$

In (175) we have assumed small errors (inefficiencies) of preparation,  $\langle Q_R \rangle_0 = 1 - \varepsilon_R$ ,  $\varepsilon_R \ll 1$ , and detection,  $\eta^{(D)} = 1 - \varepsilon_D$ ,  $\varepsilon_D \ll 1$ . Eq. (175) shows that the survival time scales logarithmically with the errors, i.e., preparation of longlived RPs by continuous measurement and postselection is not robust with respect to experimental errors. A summary of the different types of states discussed is given in Fig. 5.

## VIII. ENSEMBLE FLUORESCENCE

The model so far assumes a single chemical system, and the master equation describes the statistics obtained by repeating the experiment in independent trials with this single system. In reality, if RPs are excited by a light pulse, a number of them will be created at once. Similarly, a photodetector may not be able to resolve from which location a given fluorescence signal came from. Consider therefore a homogeneous ensemble (a “cloud”) of  $n$  (sufficiently separated to neglect non-geminate encounters) chemical systems diffusing in a solvent.

### A. Single effect $\mathcal{A}$ has occurred somewhere in the cloud

As a first step, we consider the transformation of an individual system state if we know that some transformation  $\mathcal{A}$  has occurred within the cloud, but we don’t know where. We may think of  $\mathcal{A}$  as describing an encounter leading to a given (out of a set of possible) state transformations, hence we do not demand  $\mathcal{A}$  to be trace-preserving. For the transformation of the total state, let us therefore assume a symmetrized map

$$\mathcal{A}_{\text{tot}} = \frac{1}{n} \sum_{j=1}^n \mathcal{A}^{(j)}, \quad (176)$$

that acts on the total state  $\hat{\rho}_{\text{tot}} = \hat{\rho}^{\otimes n}$  of the cloud, i.e., the  $n$  systems are initially prepared in the same state  $\hat{\rho}$ . We consider the resulting transformation of the state of a single system  $s$  from  $\hat{\rho} = \hat{\rho}^{(s)} = \text{Tr}_{\neq s}(\hat{\rho}_{\text{tot}})$  to  $\hat{\rho}|_{\mathcal{A}} = \text{Tr}_{\neq s}(\hat{\rho}_{\text{tot}}|_{\mathcal{A}})$ , i.e., we disregard any correlations between the systems created by (176).  $\text{Tr}_{\neq s} = \text{Tr}_{1, \dots, n \neq s}$  denotes the trace over all except system  $s$ . Omitting the system label  $s$ , this gives for the transformed state

$$\hat{\rho}_{\text{tot}}|_{\mathcal{A}} = \frac{1}{p_{\text{tot}}} \mathcal{A}_{\text{tot}} \hat{\rho}_{\text{tot}}, \quad (177)$$

$$\hat{\rho}|_{\mathcal{A}} = \left( \frac{n-1}{n} + \frac{1}{n} \frac{\mathcal{A}}{\langle \mathcal{A} \rangle} \right) \hat{\rho}, \quad (178)$$

where the probability of the total transformation (176) is  $p_{\text{tot}} = \text{Tr}(\mathcal{A}_{\text{tot}} \hat{\rho}_{\text{tot}}) = \langle \mathcal{A} \rangle \equiv \text{Tr}(\mathcal{A} \hat{\rho})$ . We see that despite  $\mathcal{A}$  having a finite effect on  $\hat{\rho}$ , the change of state

$$\hat{\rho}|_{\mathcal{A}} - \hat{\rho} = \frac{1}{n} \left( \frac{\mathcal{A}}{\langle \mathcal{A} \rangle} - 1 \right) \hat{\rho} \quad (179)$$

becomes infinitesimal with increasing  $n$ , because the action of  $\mathcal{A}$  is uniformly distributed over the whole cloud. [Note that this conclusion holds for a given event  $\mathcal{A}$ . If all possible events are considered, then (179) can still become arbitrarily large for given  $n$  if a highly unlikely event occurs.]

### B. Random occurrence of effect $\mathcal{A}$ in cloud

As a second step, we consider the case that the event  $\mathcal{A}$  occurs at any location at random with a rate  $r$ . The analysis can be carried out in close analogy to the case of multiple encounters. We consider a small time interval  $dt$ , such that the probability that a given system experiences an encounter during  $dt$  is  $p = rdt$ , and we neglect the possibility of having more than one encounter during  $dt$ . The probability of having  $k$  encounters during  $dt$  within the whole cloud is then again given by a binomial distribution (136). If we neither know how many nor where encounters have occurred, the overall transformation is a

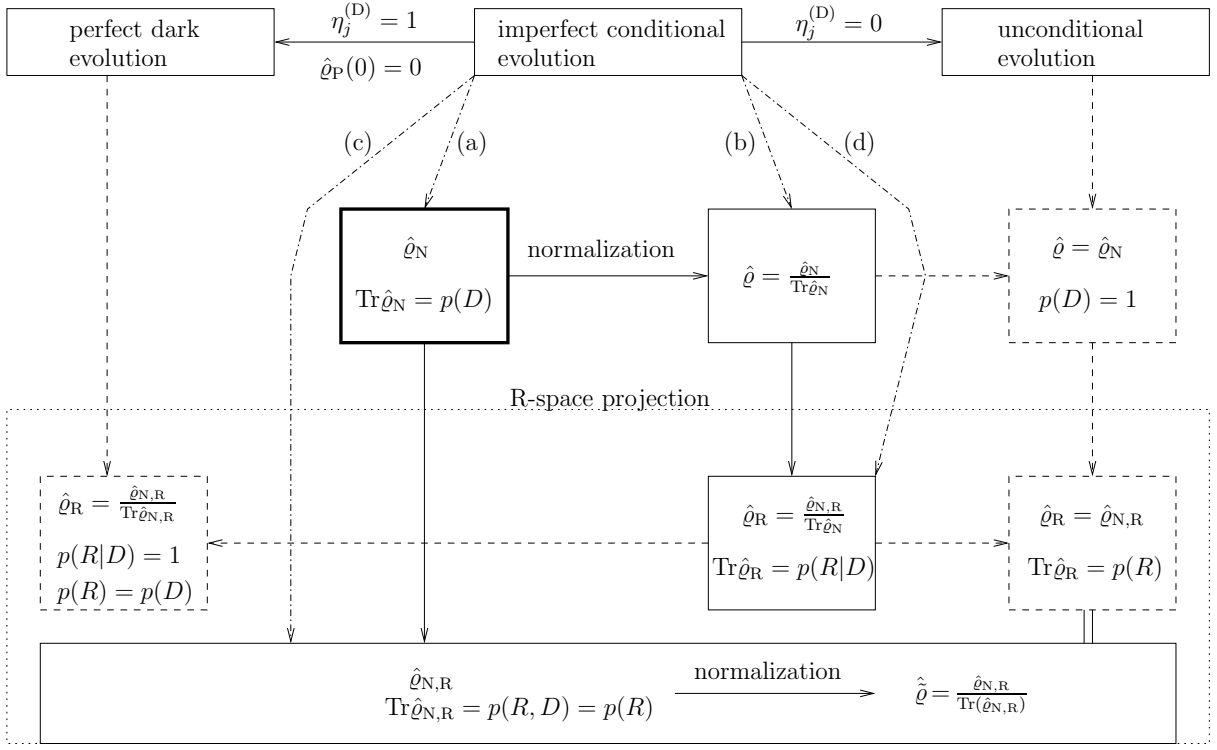


FIG. 5. Summary of the different states distinguished in the text.  $\hat{\rho}_N$  is the non-normalized state of the chemical system, including the reaction products corresponding to an imperfect dark evolution. It is the solution of the master equation (a),  $\frac{\partial}{\partial t} \hat{\rho}_N = \mathcal{L} \hat{\rho}_N$ , where the different possibilities for  $\mathcal{L}$  are summarized in Fig. 6 below. Its normalized version  $\hat{\rho}$  is the solution of the nonlinear master equation (b),  $\frac{\partial}{\partial t} \hat{\rho} = (\mathcal{L} - \langle \mathcal{L} \rangle) \hat{\rho}$ . Both states can be projected onto the radical pair (R)-subspace by omitting the reaction product part. The projection  $\hat{\rho}_{N,R}$  of  $\hat{\rho}_N$  solves the projected equation (c),  $\frac{\partial}{\partial t} \hat{\rho}_{N,R} = \mathcal{L}_R \hat{\rho}_{N,R}$ . The projection  $\hat{\rho}_R$  of  $\hat{\rho}$  solves the projected nonlinear master equation (d),  $\frac{\partial}{\partial t} \hat{\rho}_R = (\mathcal{L}_R - \langle \mathcal{L} \rangle) \hat{\rho}_R$ . The respective traces are the probabilities of absence of fluorescence  $p(D)$ , absence of recombination  $p(R)$  (i.e., the expectation value of the projector onto the R-space), absence of both fluorescence and recombination  $p(R, D)$  and absence of recombination conditioned on the absence of fluorescence  $p(R|D)$ , all up to time  $t$ , respectively. Perfect detectors and an initial absence of a reaction product,  $\hat{\rho}_P(0) = 0$ , describe a perfect dark evolution, whereas the absence of any measurement describes an unconditional evolution. Both normalization and R-projection of the conditional states remove information contained in their traces. In particular, the projected equation (c) is independent of the detection efficiencies  $\eta_j^{(D)}$ , so that  $\hat{\rho}_{N,R}$  is unique including the limiting cases of perfect dark and unconditional evolution. Since for an unconditional evolution  $\hat{\rho}_{N,R} = \hat{\rho}_R$  holds, we omit the index N in these cases.

mixture of symmetrized maps,

$$\mathcal{A}_{\text{tot}} = \sum_{k=0}^n p_k \mathcal{A}_{\text{sym}}^{\otimes k}, \quad (180)$$

$$\mathcal{A}_{\text{sym}}^{\otimes k} = \binom{n}{k}^{-1} \sum'_{i_1, \dots, i_k=1}^n \mathcal{A}^{(i_k)} \otimes \dots \otimes \mathcal{A}^{(i_1)}, \quad (181)$$

where  $\sum'$  runs over all  $\binom{n}{k}$  possible selections of  $k$  out of  $n$  systems experiencing an encounter and the factor  $\binom{n}{k}^{-1}$  takes into account that  $p_k$  already contains the sum over all selections. Assume that each of the  $n$  individual systems is prepared in a state  $\hat{\rho}$ . The total map (180) hence acts on the total state  $\hat{\rho}_{\text{tot}} = \hat{\rho}^{\otimes n}$ . The state of the total system evolved by  $dt$  thus reads

$$\hat{\rho}_{\text{tot}}|_{\mathcal{A}} = \frac{1}{p_{\text{tot}}} \mathcal{A}_{\text{tot}} \hat{\rho}_{\text{tot}}, \quad (182)$$

$$p_{\text{tot}} = \text{Tr}(\mathcal{A}_{\text{tot}} \hat{\rho}_{\text{tot}}) = [1 + p(\langle \mathcal{A} \rangle - 1)]^n. \quad (183)$$

Performing again the trace  $\hat{\rho}^{(s)}|_{\mathcal{A}} = \text{Tr}_{\neq s}(\hat{\rho}_{\text{tot}}|_{\mathcal{A}})$  and taking into account that the outcome does not depend on the location  $s$  of the individual system, we can omit the system index  $s$  and write

$$\hat{\rho}|_{\mathcal{A}} = \frac{1 + p(\mathcal{A} - 1)}{1 + p(\langle \mathcal{A} \rangle - 1)} \hat{\rho}. \quad (184)$$

While (184) does not require  $p$  to be small, the derivation of a master equation requires an infinitesimal change of state from  $\hat{\rho}(t) = \hat{\rho}$  to  $\hat{\rho}(t + dt) = \hat{\rho}|_{\mathcal{A}}$ . We perform in (184) a Taylor expansion to first order in  $p$ , which gives

$$\hat{\rho}(t + dt) \approx [1 + p(\mathcal{A} - \langle \mathcal{A} \rangle)] \hat{\rho}(t), \quad (185)$$

leading to the nonlinear master equation (4) together with (12), which we have derived in the beginning,

$$\frac{\partial}{\partial t} \hat{\rho} = r(\mathcal{A} - \langle \mathcal{A} \rangle) \hat{\rho}. \quad (186)$$



If  $\mathcal{A}$  preserves the trace, i.e., it is a CPT-map,  $\langle \mathcal{A} \rangle = 1$ , the nonlinearity disappears. This is just the case if  $\mathcal{A}$  describes an unmeasured encounter.

The result (186) is not surprising since we have expanded the system into an ensemble and then again traced out the expansion made. It is clear that during each time step, the total map (180) builds up correlations between the systems. Although they may be of interest for the description of the total state of the RP ensemble, here, we are not interested in them, since we limit to the state of one single RP picked out at random from the ensemble. Therefore we additionally perform a projection onto the factorized state,

$$\mathcal{P}\hat{\rho}_{\text{tot}} = \text{Tr}_{\neq 1}(\hat{\rho}_{\text{tot}}) \otimes \text{Tr}_{\neq 2}(\hat{\rho}_{\text{tot}}) \otimes \cdots \otimes \text{Tr}_{\neq n}(\hat{\rho}_{\text{tot}}), \quad (187)$$

similar to the projection onto the relevant part in the derivation of the time-convolutionless and Nakajima-Zwanzig master equations in App. A 2. Note that a (partial) trace describes ignorance of information rather than a physical process.

### C. Given number $l$ of fluorescence signals from cloud

We now consider the case that a photodetector has detected  $l$  fluorescence signals from a cloud of  $n$  chemical systems. For simplicity of notation, we denote by  $\mathcal{B} = \sum_{j=S,T} \mathcal{A}_j$  the transformation associated with a fluorescence click and by  $\mathcal{A} = \mathcal{A}_{\text{CPT}} - \mathcal{B}$  the complementary transformation associated with no fluorescence click. Note that the special case  $\eta_S^{(D)} = 1$  and  $\eta_T^{(D)} = 0$  describes perfect singlet fluorescence detection.  $\mathcal{A}_{\text{CPT}}$  describes an encounter as such without performing any measurements, hence  $\langle \mathcal{A} \rangle + \langle \mathcal{B} \rangle = 1$ . We proceed as above but replace (181) with

$$\begin{aligned} \mathcal{A}_{\text{sym}}^{\otimes k, l} &= \binom{n}{k}^{-1} \sum'_{i_1, \dots, i_k=1}^n \sum'_{j_1, \dots, j_l=1}^k \\ &\times \prod_{s=1}^k [\delta_{\{j_l\}, s} \mathcal{B}^{(i_s)} + (1 - \delta_{\{j_l\}, s}) \mathcal{A}^{(i_s)}], \quad (188) \end{aligned}$$

where  $\sum'_{j_1, \dots, j_l=1}^k$  runs over all  $\binom{k}{l}$  possible selections of  $l$  out of the  $k$  sites  $i_1, \dots, i_k$ , and  $\delta_{\{j_l\}, s} \equiv \sum_{r=1}^l \delta_{j_r, s}$  ensures that  $\mathcal{B}^{(i_s)}$  acts if  $i_s$  belongs to these sites selected, but  $\mathcal{A}^{(i_s)}$  acts if  $i_s$  does not belong to these sites selected. In other words, in each term in (181), i.e., among the  $k$  sites which may have experienced an encounter, we sum up the distributions of the  $l$  sites which may have been the origin of the  $l$  clicks detected.

Instead of (181), we now use (188) in (180), which

replaces (182) with

$$\hat{\rho}_{\text{tot}}|_l = \frac{1}{p(l)} \mathcal{A}_{\text{tot}}|_l \hat{\rho}_{\text{tot}}, \quad (189)$$

$$\mathcal{A}_{\text{tot}}|_l = \sum_{k=l}^n p_k \mathcal{A}_{\text{sym}}^{\otimes k, l}, \quad p(l) = \text{Tr}(\mathcal{A}_{\text{tot}}|_l \hat{\rho}_{\text{tot}}). \quad (190)$$

After some elementary algebra, we obtain analogous to (184) the transformation of the individual system state  $\hat{\rho}|_l = \text{Tr}_{\neq s}(\hat{\rho}_{\text{tot}}|_l) = \frac{1}{p(l)} \text{Tr}_{\neq s}(\mathcal{A}_{\text{tot}}|_l \hat{\rho}_{\text{tot}})$  with  $\text{Tr}_{\neq s}(\mathcal{A}_{\text{tot}}|_l \hat{\rho}_{\text{tot}}) =: p(l) \mathcal{M}_l \hat{\rho}$ , so that  $p(l)$  cancels out and

$$\hat{\rho}|_l = \mathcal{M}_l \hat{\rho}, \quad (191)$$

$$\mathcal{M}_l = (1-x) \frac{(1-p) + p\mathcal{A}}{1-p\langle \mathcal{B} \rangle} + x \frac{p\mathcal{B}}{p\langle \mathcal{B} \rangle}, \quad (192)$$

where  $x = \frac{l}{n} \in [0, 1]$  is the ratio of clicks with respect to the number of chemical systems, i.e., the instantaneous fluorescence yield. The probability of obtaining  $l$  clicks is given by the binomial distribution (136),

$$p(l) = \text{b}_{ln}(p\langle \mathcal{B} \rangle). \quad (193)$$

$\mathcal{M}_l$  is by definition trace-preserving but nonlinear. Only if  $l$  happens to coincide with the expectation value of (193),  $x = p\langle \mathcal{B} \rangle$ , the nonlinearity disappears and (192) reduces to

$$\mathcal{M}_{np\langle \mathcal{B} \rangle} = (1-p) + p\mathcal{A}_{\text{CPT}} = \sum_l p(l) \mathcal{M}_l, \quad (194)$$

which corresponds to (186) with  $\mathcal{A}_{\text{CPT}}$  plugged in. In particular,  $\mathcal{M}_0$  reproduces (184) with  $\mathcal{A}$  describing an encounter without a fluorescence. The corresponding probability is in agreement with (183). The other extreme case is that all systems in the cloud contribute a fluorescence click,  $\mathcal{M}_n = (p\langle \mathcal{B} \rangle)^{-1} p\mathcal{B}$ , which occurs with probability  $p(n) = (p\langle \mathcal{B} \rangle)^n$ . If the cloud consists just of a single system,  $n = 1$ , then  $\mathcal{M}_0$  and  $\mathcal{M}_n$  are the only events possible.

The variance of (193) is given by  $np\langle \mathcal{B} \rangle(1-p\langle \mathcal{B} \rangle)$ . To derive the evolution equation corresponding to (192), we define  $z = (x - p\langle \mathcal{B} \rangle) / [p\langle \mathcal{B} \rangle(1-p\langle \mathcal{B} \rangle)]$ , use it to substitute  $x$ , and further substitute  $\mathcal{A} = \mathcal{A}_{\text{CPT}} - \mathcal{B}$ . Analogous to (184), performing in (192) a Taylor expansion to first order in  $p$  and considering  $(\hat{\rho}|_l - \hat{\rho})/dt$  gives the master equation

$$\frac{\partial}{\partial t} \hat{\rho} = r[(\mathcal{A}_{\text{CPT}} - 1) + z(\mathcal{B} - \langle \mathcal{B} \rangle)] \hat{\rho}, \quad (195)$$

$$z = \frac{\dot{x} - r\langle \mathcal{B} \rangle}{r\langle \mathcal{B} \rangle}. \quad (196)$$

Here,  $\dot{x}$  is the number  $l$  of fluorescence clicks obtained between  $t$  and  $t + dt$ , divided by  $n$ , hence  $z(t)$  describes the fluctuations of the fluorescence signal around its mean value and so does the nonlinearity of (195), which increases with  $|z|$ . Typically, these fluctuations are small and the same holds for the nonlinearity. In the limit of large  $n$ , (193) can be approximated by a Poisson or, in the

continuous limit, by a Gaussian distribution. Eq. (195) remains valid in the latter case, with  $z(t)$  representing a Wiener process (with a variance not normalized to one since we have chosen the denominator in (196) such that (195) attains a simple form). Eq. (195) opens the possibility to describe future experiments, where the additional information gained from variation of the fluorescence signal of the ensemble can be used to refine the model and with it the predictions of the RP-state evolution as opposed to an approach based on the singlet yield alone. This may also allow to compare different theories [10].

#### D. Outlook on quantum control

A possibility to modify the evolution of the RP state is to implement a quantum control scheme, which in a general sense means that we introduce a time dependence on demand into the evolution operator. One particular kind of control suggested by (195) is a feedback loop, in which case this time dependence is determined by the measurement record (196). It must be stressed that in contrast to a single RP which can generate at most one single fluorescence click within its lifetime, (195) refers to a RP-ensemble, and hence a continuous stream of clicks whose statistics can *change* over time and be modified. This feedback of  $z$  (or  $\dot{x}$ ) could act on an external magnetic field which would modify the free Hamiltonian,  $\hat{H} = \hat{H}[z(t)]$  (“magnetic control”), or it could act on auxiliary laser fields modifying the encounter rate  $r = r[z(t)]$ , applying the optical “switch” investigated in [33] (“mechanical control”). Alternatively, one could extend the model to allow for a continuous (e.g. optical) creation of new RPs, and control their creation rate depending on  $z(t)$  (“optical control”).

### IX. SPECIAL CASES OF THE SIMPLIFIED ENCOUNTER MODEL AND THEIR RELATIONSHIP TO EXISTING WORK

#### A. Types of encounters

##### 1. Bright encounters

Bright encounters are characterized by the maximum weight of recombination,  $\tilde{r}_j = 1$ , which is obtained if in the case of pure relaxation,  $\delta_j = 0$ , we set  $\varphi_j = (k_j + \frac{1}{2})\pi$ ,  $k_j \in \mathbb{Z}$ . As a consequence,  $\tilde{\eta} = 1$  and

$$\mathcal{A}_j = \langle \mathcal{Q}_j \rangle \hat{Q}_P, \quad \mathcal{A}_0 = \mathcal{Q}_P. \quad (197)$$

In this special case, which we will call a “von Neumann encounter”, a projective von Neumann measurement onto the S, T, P subspaces is performed, followed by a transition to P. Just as an idealized photodetector performs a photon number measurement by

absorbing the radiation, this type of encounter performs an S-T-measurement by recombining the RP. Eq. (58) leads in this case to a maximum correlation between chemical system and environment,  $\hat{U}|0\rangle = \hat{Q}_P|0\rangle - i \sum_{j=S,T} \frac{\pi_j}{|\pi_j|} (-1)^{k_j} \hat{L}_j |\pi_j\rangle$ . If all encounters were of this type, the initial state remained unchanged before the first fluorescence signal,  $\mathcal{A}_{0R} = 0$ ,  $\tilde{\eta}_j = 1$ . Setting  $\delta_j = 0$  alone is not sufficient, since (151) then still contains pure dephasing terms in general.

#### 2. Dark encounters

Dark encounters are characterized by  $\tilde{r}_j = 0$ , and hence the probability of recombination becomes zero,  $\mathcal{A}_j = 0$ . This is the case either for (a) pure dephasing  $\pi_j = 0$ , in which case (153) reduces to  $\mathcal{A}_0 = (1 - \tilde{\eta}) + \tilde{\eta}\mathcal{Q}$  with  $\tilde{\eta} \in [0, 2]$  and  $\mathcal{Q}$  defined in (154). In particular,  $\tilde{\eta} = 1$  can be described as perfect dephasing,  $\mathcal{A}_0 = \mathcal{A} = \mathcal{Q}$ . In case (b),  $\varphi_j = k_j\pi$ ,  $k_j \in \mathbb{Z}$ , for which

$$\tilde{\eta} = 0 : \quad \mathcal{A}_0 = 1 \quad (k_S + k_T \text{ even}), \quad (198)$$

$$\tilde{\eta} = 2 : \quad \mathcal{A}_0 = 2\mathcal{Q} - 1 \quad (k_S + k_T \text{ odd}). \quad (199)$$

$\mathcal{A}_0$  here describes a unitary transformation, which is in (198) the identity, and in (199) a reflection (i.e., Grover diffusion map [34] or Householder transformation). This is not in contradiction to the open system dynamics, since (58) shows that the environment ends in its initial state  $|0\rangle$ ,  $\hat{U}|0\rangle = [\hat{Q}_P + \sum_{j=S,T} (-1)^{k_j} \hat{Q}_j]|0\rangle$ . Eq. (198) includes the trivial encounter  $\varphi_j = 0$  as a special case.

#### 3. Average encounters

The free parameters allow for a continuous manifold of possible encounters. If the encounters can be controlled, e.g., by means of the mechanical motion of the radicals, their parameters can be chosen as desired. In practice, the motion of the radicals will be uncontrolled, however, and the parameters of the encounters are unknown. The unitary transformation  $\mathcal{U} = \hat{U} \cdot \hat{U}^\dagger$  in (9), and consequently in (50) and (51) must then be replaced with an average according to

$$\mathcal{U} \rightarrow \sum_{\lambda} p_{\lambda} \mathcal{U}^{(\lambda)} = \sum_{\lambda} p_{\lambda} \hat{U}^{(\lambda)} \cdot \hat{U}^{(\lambda)\dagger}, \quad (200)$$

and hence  $\mathcal{A}_j \rightarrow \sum_{\lambda} p_{\lambda} \mathcal{A}_j^{(\lambda)}$  and  $\mathcal{A}_0 \rightarrow \sum_{\lambda} p_{\lambda} \mathcal{A}_0^{(\lambda)}$ , where the  $p_{\lambda}$  form some (discrete or continuous) probability distribution. In general, the  $p_{\lambda}$  depend on the experimental details such as the statistics of the motion of the radicals. In the special case of triplet symmetry without triplet dephasing, for which we assume that both (34) and (35) hold in all  $\hat{U}^{(\lambda)}$ , we replace (150) and (151) with

$$\mathcal{A}_j = \bar{r}_j \langle \mathcal{Q}_j \rangle \hat{Q}_P, \quad (j = S, T), \quad (201)$$

$$\mathcal{A}_0 = (1 - \bar{\eta}) + \bar{\eta} \left[ \mathcal{Q}_P + \sum_{j=S,T} (1 - \frac{\bar{r}_j}{\bar{\eta}}) \mathcal{Q}_j \right]. \quad (202)$$

The form of the encounter maps thus remains the same, but their coefficients are replaced with the averages

$$\bar{r}_j = \sum_{\lambda} p_{\lambda} \tilde{r}_j^{(\lambda)}, \quad \bar{\eta} = \sum_{\lambda} p_{\lambda} \tilde{\eta}^{(\lambda)}, \quad (203)$$

where the  $\tilde{r}_j^{(\lambda)}$  and  $\tilde{\eta}^{(\lambda)}$  correspond to the maps constructed with  $\hat{U}^{(\lambda)}$ . The maximum uncertainty case then corresponds to a uniform distribution of all possible  $\hat{U}^{(\lambda)}$ , for which (200) describes the (unbiased) twirling operation. Here, we just mention that since  $\tilde{\eta}^{(\lambda)} \in [0, 2]$ , there exist distributions that yield  $\bar{\eta} = 1$  for which (202) simplifies to  $\mathcal{A}_0 = \mathcal{Q}_P + \sum_{j=S,T} (1 - \bar{r}_j) \mathcal{Q}_j$ . In any case, averaging allows us to reduce a whole manifold of possible encounters to a single “effective” type of encounter.

#### 4. Limit of weak encounters

Recovering the master equation approach from the encounter model in the limit of weak encounters has already been discussed in Sec. IV E in the general case involving triplet dephasing. We therefore here restrict to summarizing the results for the simplified case considered in this section. In the limit  $\kappa \ll 1$ , the approximations

$$\tilde{\eta} \approx \frac{\kappa^2}{2} \sum_{j=S,T} (|\pi_j|^2 + |\delta_j|^2) \ll 1, \quad (204)$$

$$\tilde{\eta}_j \approx 2 \frac{|\pi_j|^2}{\sum_{j=S,T} (|\pi_j|^2 + |\delta_j|^2)} \in [0, 2], \quad (205)$$

$$\tilde{r}_j \approx \kappa^2 |\pi_j|^2 \ll 1, \quad (206)$$

hold. If we set in (166)  $\kappa^2 r = 2t$ , cf. the comments following (33), then  $r\tilde{\eta} \rightarrow \eta$ ,  $\tilde{\eta}_j \rightarrow \eta_j$ ,  $r\tilde{r}_j \rightarrow r_j$ , and (166) reproduces (103) which has been derived for a time-independent interaction between the chemical system and its environment. Note that we can in this limit also simplify the expressions for the maps,  $r\mathcal{A}_j \rightarrow r_j \langle \mathcal{Q}_j \rangle \hat{\mathcal{Q}}_P$ , ( $j = S, T$ ), and  $r(\mathcal{A}_0 - 1) \rightarrow \sum_{j=S,T} \left[ d_j \mathcal{L}(\hat{\mathcal{Q}}_j) - \frac{r_j}{2} \{ \hat{\mathcal{Q}}_j, \cdot \} \right]$ , cf. (84) and (85).

### B. Singlet yield

In most RPM-based models for the chemical compass in birds, it is assumed that the biological signal is determined by the singlet yield [2, 3]. In our model, this quantity can be directly derived from the normalization of the solution (2) of the linear non-trace preserving master equation, i.e., the probability  $p(t) = \text{Tr} [\hat{\rho}_N(t)]$  in (3). The generator of the evolution is given by (12),  $\mathcal{L} = r(\mathcal{A} - 1)$ . Consider a single chemical system experiencing occasional encounters. An encounter is described by a CPT-map  $\mathcal{A}_{\text{CPT}} = \mathcal{A}_S + \mathcal{A}_T + \mathcal{A}_0$ . If we substitute for  $\mathcal{A}$  in (12) the “no singlet click” event  $\mathcal{A} = \mathcal{A}_{\text{CPT}} - \mathcal{A}_S = \mathcal{A}_0 + \mathcal{A}_T$ , then  $p(t)$  is the probability that no singlet click has

been obtained within  $(0, t]$ . Consequently,  $p_S(t) = 1 - p(t)$  is the probability that a singlet click has been obtained up to time  $t$ . Consider now  $n$  such chemical systems in a cloud which are assumed to be independent. The singlet yield  $\Phi_S$  of the cloud is given by the expectation value of a binomial distribution  $b_{ln}(p_S)$  as defined in (136),

$$\Phi_S = np_S(\infty), \quad (207)$$

$$p_S(t) = 1 - \text{Tr} [\hat{\rho}_N(t)], \quad (208)$$

$$\hat{\rho}_N(t) = \mathcal{T}_+ e^{r \int_0^t d\tau (\mathcal{A}_{\text{CPT}} - \mathcal{A}_S - 1)(\tau)} \hat{\rho}(0), \quad (209)$$

where  $\mathcal{A}_j$  and  $\mathcal{A}_0$  are given by (150) and (151). It is hence sufficient to consider the single system yield  $p_S$ . In what follows, we calculate this quantity in the special case of the von Neumann encounter defined in (197).

Since the trace in (208) is picture invariant, we first calculate (209) for the case (197) in the Heisenberg picture, analogous to (142) (omitting the picture index  $H$  for the maps),

$$\begin{aligned} \hat{\rho}_{N,H}(t) &= \mathcal{T}_+ e^{r \int_0^t d\tau (\mathcal{A}_T + \mathcal{Q}_P - 1)(\tau)} \hat{\rho}(0) \\ &= e^{-rt} \sum_{k=0}^{\infty} \frac{r^k}{k!} \mathcal{T}_+ \int_0^t dt_k \cdots \int_0^t dt_2 \int_0^t dt_1 \\ &\quad \times (\mathcal{A}_T + \mathcal{Q}_P)(t_k) \cdots (\mathcal{A}_T + \mathcal{Q}_P)(t_1) \hat{\rho}(0). \end{aligned} \quad (210)$$

Using that  $\mathcal{A}_T(t') \mathcal{A}_T(t) = \mathcal{A}_T(t') \mathcal{Q}_P(t) = 0$  together with  $\mathcal{Q}_P(t') \mathcal{A}_T(t) = \mathcal{A}_T(t)$  and  $\mathcal{Q}_P(t) = \mathcal{Q}_P$ , we obtain

$$\begin{aligned} \hat{\rho}_{N,H}(t) &= e^{-rt} \left[ \sum_{k=0}^{\infty} \frac{r^k}{k!} \mathcal{T}_+ \int_0^t dt_k \cdots \int_0^t dt_1 \mathcal{Q}_P^k \right. \\ &\quad \left. + \sum_{k=1}^{\infty} \frac{r^k}{k!} \mathcal{T}_+ \int_0^t dt_k \cdots \int_0^t dt_1 \mathcal{A}_T(t_1) \right] \hat{\rho}(0). \end{aligned} \quad (211)$$

Using further

$$\mathcal{T}_+ \int_0^t dt_k \cdots \int_0^t dt_1 f(t_1) = \int_0^t dt_1 k(t - t_1)^{k-1} f(t_1), \quad (212)$$

we obtain

$$\hat{\rho}_{N,H}(t) = \left[ e^{r(\mathcal{Q}_P - 1)t} + \int_0^t dt_1 r e^{-rt_1} \mathcal{A}_T(t_1) \right] \hat{\rho}(0). \quad (213)$$

Performing the trace and replacing  $\langle \mathcal{A}_T(t_1) \rangle = 1 - \langle \mathcal{A}_S(t_1) \rangle - \langle \mathcal{Q}_P(0) \rangle$ , we obtain for (208)

$$p_S(t) = \int_0^t dt_1 r e^{-rt_1} \langle \hat{\mathcal{Q}}_S(t_1) \rangle \quad (214)$$

in agreement with the exponential model. A summary of the different limits of the encounter model is given in Fig. 6.

## X. SUMMARY

### A. Results

We have formulated a conceptually simple encounter model describing the recombination of RPs as an interaction with a minimal phenomenological environment, cf.

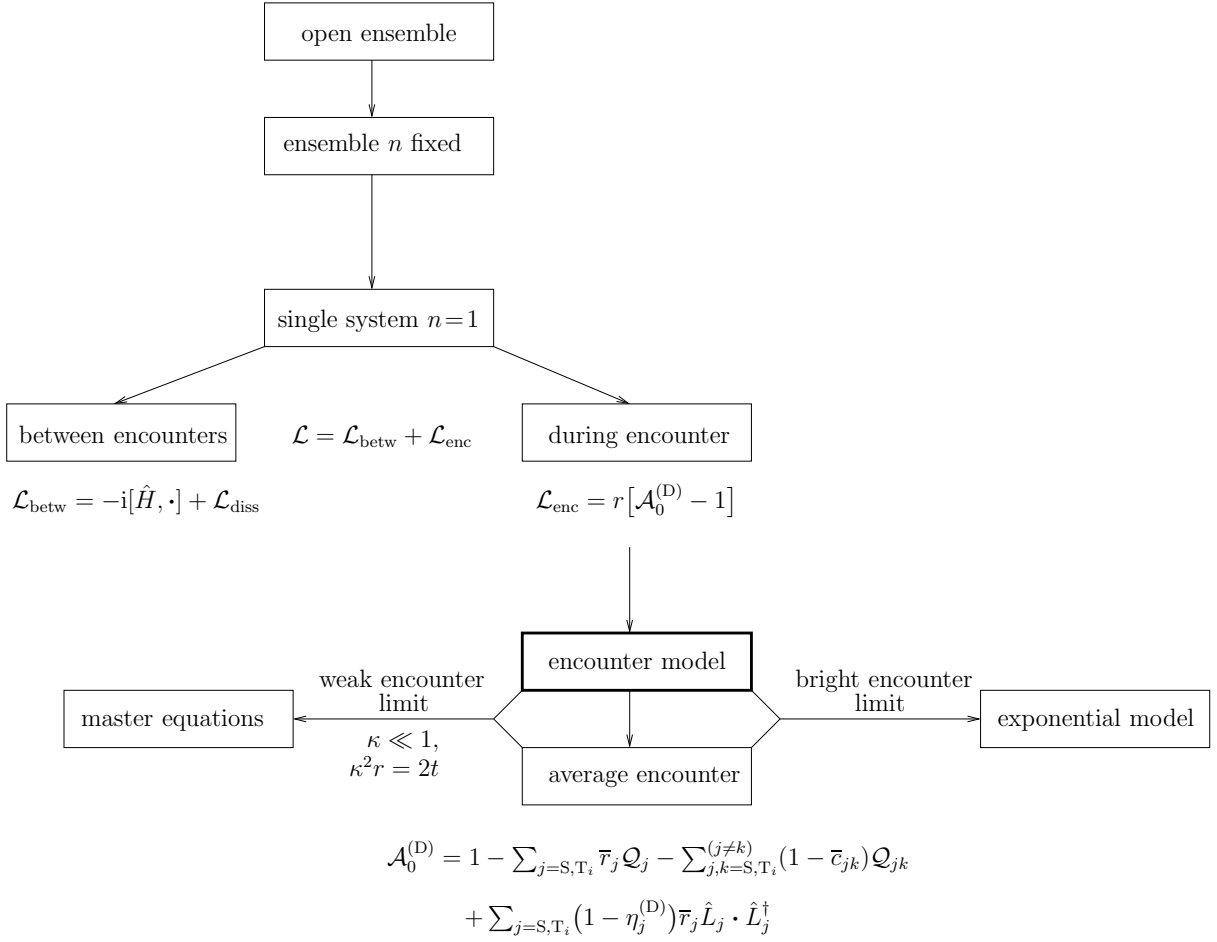


FIG. 6. Summary of the different generators  $\mathcal{L}$  of state evolution of the chemical system (i.e., geminate radical pairs including recombination products and nuclear spins) as discussed in the text. Between encounters, the system state evolves due to internal (hyperfine) and external (Zeeman) interactions, captured in  $\hat{H}$ , as well as potential other decoherence effects  $\mathcal{L}_{\text{diss}}$  (not discussed). Encounters occurring at a rate  $r$  are accompanied by strong transient direct (dipolar and exchange) interactions between the electrons, whose details are unknown, giving rise to electron spin dephasing. An encounter may be followed by a recombination, i.e., transitions  $\hat{L}_j$  to the reaction product state, which can be detected with efficiencies  $\eta_j^{(D)}$ . All these effects are included in the description of an encounter as a generalized measurement  $\{\mathcal{A}_j^{(D)}, \mathcal{A}_0^{(D)}\}$ , whose outcomes are either  $j = S, T_i$  recombination fluorescence signals or absence of fluorescence ( $\mathcal{A}_0^{(D)}$ ). The latter gives a contribution  $\mathcal{L}_{\text{enc}}$  to the dark state evolution of a single chemical system that holds until a fluorescence confirms its recombination. For an ensemble of  $n$  independent chemical systems, the dark evolution can be generalized to an evolution conditioned on a given record of fluorescence signals. The more general case of an open ensemble of chemical systems subject to continuous excitation and recombination is beyond the scope of this work. The description of the encounters depends on free parameters. Averaging over the latter leads to the notion of an average encounter. While the limit of frequent weak encounters recovers the master equation approach, the opposite limit of strong encounters leads to what we call exponential model [cf. Eq. (214)], where a radical pair evolves entirely due to  $\mathcal{L}_{\text{betw}}$  unless a single re-encounter leads to its recombination. Each  $\mathcal{L}$  obtained with the possible  $\mathcal{A}_0^{(D)}$  and its limits can in turn be used to construct the various master equations as presented in Fig. 5.

(33). By speaking of a “chemical system”, we want to stress (apart from including the nuclear spins) that we treat the RP-recombination as transition to a reaction product (P) subspace that is orthogonal to the (R) subspace corresponding to separated radicals.

The strength of our model interaction increases with the proximity of the radicals and thus undergoes random fluctuations in general. Encounters of a moving RP can then be described in an idealized way by switching on the

interaction for short random periods of time, whereas it is switched off when the radicals are sufficiently separated. While the temporal statistics of the encounters is assumed to be given classically and independent of the internal quantum state of the chemical system, the effect of an encounter on its state is described as a measurement, which is a natural consequence of tracing out the model environment.

With this approach we achieve three main goals:



(1) *Statistics of encounters*: We connect two complementary types of approaches to the RP-evolution as limiting cases of our model. Encounter-based approaches assume that the two electron spins (and their local nuclear spins) evolve freely until a RP-encounter terminates this evolution and can here be recovered by assuming a sudden strong model interaction, which inevitably leads to a RP-recombination. In contrast, master equation-based approaches describe a continuous conversion to recombination products by means of reaction operators and are here recovered as the limit of a constant weak model interaction. Both approaches are equivalent if applied to a large ensemble of independent RPs.

(2) *Effect of encounters*: In our model, encounters can happen by chance at any time. By choosing the parameters of this interaction, we can alter the effect that an encounter has on the internal spin state of the RP, allowing for a large variety of differently strong encounters. In encounter-based approaches this variety allows for multiple encounters, since an encounter does not necessarily lead to a RP recombination. In master equation-based approaches, this variety provides a natural incorporation of a varying degree of dephasing of the RP-spins that may occur in addition to a mere recombination. We demonstrate that particular encounters may even deterministically flip the RP spins without any dephasing or recombination [Grover reflections, cf. (199)]. Moreover we predict that the RP state will also undergo a separate dephasing in the triplet subspace in general, cf. (37) and analogous (62), (63). The standard approach of Haberkorn and its measurement-based extensions can be recovered by setting the individual triplet dephasing coefficients to zero, which is done in the main part of this work, to facilitate comparison of the results with existing work. A classical averaging over all possible types of encounters with a suitable probability distribution introduces the notion of an average encounter that determines the state evolution as seen by an experimenter lacking knowledge of the details of the actual encounters as they happen.

(3) *Conditional evolution and reaction operator controversy*: Our model demonstrates, in agreement with previous treatments, that the RP spin state can undergo dephasing prior to its recombination, at a rate that depends on the experimental details. Independent of that, recently a nonlinear master equation has been proposed for the evolution of the RP [14, 15]. We explain why we regard this equation as untenable. If it refers to an unconditional state evolution, it should be linear and when considered as a conditional evolution, it is of wrong form. Nevertheless, nonlinear master equations (of a different type) are legitimate in the description of state evolutions *conditioned* on additional assumptions such as a given measurement record or subspace projection. We draw an analogy to the micromaser and explain how nonlinear master equations can serve to describe such conditional state evolutions. As a byproduct, this allows us to reconsider Haberkorn’s discussion of the physicality of reaction

operators from the viewpoint of quantum measurements, cf. the paragraph following (15). In the context of the RPM, we show how nonlinear master equations must be properly applied to describe the evolution of the chemical system prior to the detection of its recombination. This analysis of the “dark evolution” shows that for imperfect detection of recombination, e.g. due to lossy fluorescence detectors or radiationless transitions, the conditional dark RP-state must be distinguished from the non-normalized RP-component of the state of the chemical system, cf. Sec. VII.

(4) *Ensemble fluorescence*: We generalize our results to the evolution of the RP state conditioned on the fluorescence emerging from a fixed number of initially prepared and independently evolving RPs. A large number of recombining RPs emit a continuous fluorescence signal in contrast to a single detector click obtainable from an individual RP. The nonlinearity of the resulting master equation (195) is then given by the deviation of the fluorescence signal from its mean value.

Our analysis is phenomenological in the sense that we do not aim to derive it from a realistic microscopic model, which would tie it to a particular setting and introduce uncertainties into estimated parameters due to a lack of knowledge of the microscopic details. Instead we choose a rigorous and general formulation from an open quantum systems point of view and leave the free parameters open to be fit with experiments.

## B. Outlook

(1) *Continuous generation of RPs*: We consider the evolution of RPs as an initial value problem, i.e., they are created only initially. A continuous generation of new RPs can be accounted for by a Lindblad term  $\mathcal{L}(\hat{L}_j^\dagger)$  describing incoherent transitions from the P- to the R-subspace. Note that a coherent excitation of RPs by an auxiliary classical field with complex amplitude  $\alpha$  can be described by adding a driving term  $\alpha\hat{L}_j^\dagger + \alpha^*\hat{L}_j$  to the Hamiltonian of the chemical system. This would however generate coherences between the R and P spaces and be inconsistent with our model, which (phenomenologically) assumes that the state of the chemical system is always in a mixture of its separated and recombined forms. Although there is no fundamental law that forbids superpositions between these forms, we assume that because of the energy required to excite a RP, such superpositions constitute highly nonclassical states, which are converted to a classical mixture on a very short time scale.

(2) *Feedback and control schemes*: Our extension to ensemble fluorescence provides the basis for novel feedback and control setups. We provide a simple formal framework for experimental applications that may suggest gateways towards learning algorithms for RP state reconstruction or the design of autonomous devices. In particular, controlling the time and strength of the en-

counters would allow one to verify and possibly apply the predicted effects such as the mentioned separate dephasing in the triplet subspace and the Grover reflections.

## ACKNOWLEDGMENTS

The research was funded by the Austrian Science Fund (FWF) through the SFB FoQuS: F4012.

- 
- [1] W. Wiltschko and R. Wiltschko, *Science* **176**, 62 (1972); *J. Exp. Biol.* **199**, 29 (1996); H. Mouritsen, *J. Im. Vis. Comp.* **19**, 713 (2001); S. Johnsen and K. J. Lohmann, *Physics Today* **61**, 29 (2008).
  - [2] K. Schulten, C. E. Swenberg, and A. Weller, *Z. Phys. Chem.* **NF111**, 1 (1978); K. Schulten, in *Festkörperprobleme*, Vol. 22, edited by J. Treusch (Vieweg, Braunschweig, 1982) pp. 61–83.
  - [3] T. Ritz, S. Ademand, and K. Schulten, *Biophys. J.* **78**, 707 (2000); C. T. Rodgers and P. J. Hore, *Proc. Nat. Acad. Sci.* **106**, 353 (2009); U. E. Steiner and T. Ulrich, *Chem. Rev.* **89**, 51 (1989); K. M. Salikhov, Y. N. Molin, R. Z. Sagdeev, and A. L. Buchachenko, *Spin polarization and magnetic effects in radical reactions* (Elsevier, Amsterdam, 1984); S. Nagakura, H. Hayashi, and T. Azumi, eds., *Dynamic Spin Chemistry. Magnetic Controls and Spin Dynamics of Chemical Reactions* (Kodansha and Wiley, Tokyo and New York, 1998).
  - [4] W. Wiltschko, J. Traudt, O. Gntrkin, H. Prior, and R. Wiltschko, *Nature* **419**, 467 (2002); T. Ritz, P. Thalau, J. Phillips, R. Wiltschko, and W. Wiltschko, **429**, 177 (2004); H. Mouritsen, U. Janssen-Bienhold, M. Liedvogel, G. Feenders, J. Stalleicken, P. Dirks, and R. Weiler, *Proc. Nat. Acad. Sci.* **101**, 14294 (2004); K. Maeda, K. B. Henbest, F. Cintolesi, I. Kuprov, C. T. Rodgers, P. A. Liddell, D. Gust, C. R. Timmel, and P. J. Hore, *Nature* **453**, 387 (2008); K. B. Henbest, K. Maeda, P. J. Hore, M. Joshi, A. Bacher, R. Bittl, S. Weber, C. R. Timmel, and E. Schleicher, *Proc. Nat. Acad. Sci.* **105**, 14395 (2008); T. Ritz, R. Wiltschko, P. J. Hore, C. T. Rodgers, K. Stapput, P. Thalau, C. R. Timmel, and W. Wiltschko, *Biophys. J.* **96**, 3451 (2009); I. A. Solov'yov, H. Mouritsen, and K. Schulten, **99**, 40 (2010); C. M. Hein, S. Engels, D. Kishkinev, and H. Mouritsen, *Nature* **471**, E11 (2011).
  - [5] J. A. Jones and P. J. Hore, *Chem. Phys. Lett.* **488**, 90 (2010).
  - [6] J. A. Jones, K. Maeda, and P. J. Hore, *Chem. Phys. Lett.* **507**, 269 (2011).
  - [7] I. K. Kominis, *Chem. Phys. Lett.* **508**, 182 (2011).
  - [8] J. A. Jones, K. Maeda, U. E. Steiner, and P. J. Hore, *Chem. Phys. Lett.* **508**, 184 (2011).
  - [9] I. K. Kominis, "Second comment on "spin-selective reactions of radical pairs act as quantum measurements" (chemical physics letters 488 (2010) 90-93)," (2011), <http://arxiv.org/abs/1105.2146>.
  - [10] A. T. Dellis and I. K. Kominis, *Chem. Phys. Lett.* **543**, 170 (2012).
  - [11] C. T. Rodgers, S. A. Norman, K. B. Henbest, C. R. Timmel, and P. J. Hore, *J. Am. Chem. Soc.* **129**, 6746 (2007).
  - [12] H. J. Hogben, T. Biskup, and P. J. Hore, *Phys. Rev. Lett.* **109**, 220501 (2012).
  - [13] R. Haberkorn, *Mol. Phys.* **32**, 1491 (1976).
  - [14] I. K. Kominis, *Phys. Rev. E* **80**, 056115 (2009).
  - [15] I. K. Kominis, *Phys. Rev. E* **83**, 056118 (2011).
  - [16] A. M. Stoneham, E. M. Gauger, K. Porfyraakis, S. C. Benjamin, and B. W. Lovett, *Biophys. J.* **102**, 961 (2012).
  - [17] C. Y. Cai, Q. Ai, H. T. Quan, and C. P. Sun, *Phys. Rev. A* **85**, 022315 (2012).
  - [18] J. B. Pedersen, *J. Chem. Phys.* **67**, 4097 (1977).
  - [19] A. I. Burshtein, in *Advances in Chemical Physics*, Vol. 129, edited by S. A. Rice (John Wiley & Sons, Hoboken, 2004) Chap. 3, pp. 105–418.
  - [20] E. V. Gorelik, N. N. Lukzen, A. B. Doktorov, K. L. Ivanov, V. A. Morozov, R. Z. Sagdeev, and U. E. Steiner, *RIKEN Review*, 105 (2002).
  - [21] J. Cai, G. G. Guerreschi, and H. J. Briegel, *Phys. Rev. Lett.* **104**, 220502 (2010).
  - [22] J. Cai, *Phys. Rev. Lett.* **106**, 100501 (2011).
  - [23] J. Cai, F. Caruso, and M. B. Plenio, *Phys. Rev. A* **85**, 040304(R) (2012).
  - [24] H. Lee, N. Yang, and A. E. Cohen, *Nano Lett.* **11**, 5367 (2011).
  - [25] L.-A. Wu, G. Kurizki, and P. Brumer, *Phys. Rev. Lett.* **102**, 080405 (2009).
  - [26] H.-J. Briegel, B.-G. Englert, N. Sterpi, and H. Walther, *Phys. Rev. A* **49**, 2962 (1994).
  - [27] M. Tiersch and H. J. Briegel, *Phil. Trans. R. Soc. A* **370**, 4517 (2012), <http://arxiv.org/abs/1204.4179>.
  - [28] O. Efimova and P. J. Hore, *Biophys. J.* **94**, 1565 (2008).
  - [29] M. Tiersch, U. E. Steiner, S. Popescu, and H. J. Briegel, *J. Phys. Chem. A* **116**, 4020 (2012).
  - [30] K. L. Ivanov, M. V. Petrova, N. N. Lukzen, and K. Maeda, *J. Phys. Chem. A* **114**, 9447 (2010).
  - [31] M. B. Plenio and P. L. Knight, *Rev. Mod. Phys.* **70**, 101 (1998); T. A. Brun, *Phys. Rev. A* **61**, 042107 (2000); H.-P. Breuer and F. Petruccione, *The Theory of Open Quantum Systems* (Oxford University Press, Oxford, 2002).
  - [32] A. I. Shushin, *J. Chem. Phys.* **133**, 044505 (2010).
  - [33] G. G. Guerreschi, M. Tiersch, U. E. Steiner, and H. J. Briegel, *Chem. Phys. Lett.* **572**, 106 (2013).
  - [34] L. K. Grover, in *28th Annual ACM Symposium on the Theory of Computing* (1996) p. 212.

## Appendix A: Master equation

### 1. Time-convolutionless equation

We first resume the derivation of the time-convolutionless equation as done in [31]. The total evolution is described by

$$\frac{\partial}{\partial t}\hat{\rho} = \mathcal{L}(t)\hat{\rho}, \quad (\text{A1})$$

where  $\mathcal{L}(t)\hat{\rho} = -i[\hat{H}_I(t), \hat{\rho}]$  may refer to the interaction Hamiltonian in the interaction picture,  $\hat{H} = \hat{H}_0 + \hat{H}_I$ ,  $\hat{H}_I(t) = e^{it\hat{H}_0}\hat{H}_I e^{-it\hat{H}_0}$  (setting  $\hbar = 1$ ). Defining two orthogonal time-independent (super)projectors  $\mathcal{P}$  and  $\mathcal{Q}$  which resolve the identity,  $\mathcal{P} + \mathcal{Q} = 1$ , allows for the decomposition of (A1) into a relevant and an irrelevant part,

$$\frac{\partial}{\partial t}\mathcal{P}\hat{\rho} = (\mathcal{P}\mathcal{L}\mathcal{P} + \mathcal{P}\mathcal{L}\mathcal{Q})\hat{\rho}, \quad (\text{A2})$$

$$\frac{\partial}{\partial t}\mathcal{Q}\hat{\rho} = (\mathcal{Q}\mathcal{L}\mathcal{P} + \mathcal{Q}\mathcal{L}\mathcal{Q})\hat{\rho}. \quad (\text{A3})$$

The irrelevant part (A3) can be formally solved,

$$\mathcal{Q}\hat{\rho} = \mathcal{G}(t, 0)\mathcal{Q}\hat{\rho}_0 + \Sigma(t, 0)(\mathcal{P} + \mathcal{Q})\hat{\rho}, \quad (\text{A4})$$

with

$$\Sigma(t, 0) = \int_0^t ds \mathcal{G}(t, s)\mathcal{Q}\mathcal{L}(s)\mathcal{P}\mathcal{U}^{-1}(t, s), \quad (\text{A5})$$

$$\mathcal{G}(t, s) = \mathcal{T}_+ e^{\int_s^t d\tau \mathcal{Q}\mathcal{L}(\tau)}, \quad (\text{A6})$$

$$\mathcal{U}^{-1}(t, s) = \mathcal{T}_- e^{-\int_s^t d\tau \mathcal{L}(\tau)}, \quad (\text{A7})$$

where the backward propagator  $\mathcal{U}^{-1}$  describes the inverse of the unitary evolution of the total system (A1) using negative time ordering  $\mathcal{T}_-$ . (If an inverse does not exist, because the evolution of the total system is not unitary, then we may aim at the Nakajima-Zwanzig-equation instead.) For sufficiently small  $\mathcal{L}$  the inverse  $(1 - \Sigma)^{-1}$  exists and (A4) can be rewritten as

$$\mathcal{Q}\hat{\rho} = (1 - \Sigma)^{-1}\Sigma\mathcal{P}\hat{\rho} + (1 - \Sigma)^{-1}\mathcal{G}(t, 0)\mathcal{Q}\hat{\rho}_0, \quad (\text{A8})$$

which shows that the irrelevant part is given by the relevant part and the initial condition for the irrelevant part. Inserting (A8) into (A2) gives the equation for the relevant part

$$\frac{\partial}{\partial t}\mathcal{P}\hat{\rho} = \mathcal{K}\mathcal{P}\hat{\rho} + \mathcal{I}\mathcal{Q}\hat{\rho}_0, \quad (\text{A9})$$

where

$$\mathcal{K} = \mathcal{P}\mathcal{L}(1 - \Sigma)^{-1}\mathcal{P}, \quad (\text{A10})$$

$$\mathcal{I} = \mathcal{P}\mathcal{L}(1 - \Sigma)^{-1}\mathcal{G}(t, 0)\mathcal{Q}. \quad (\text{A11})$$

Expanding  $(1 - \Sigma)^{-1} = \sum_{n=0}^{\infty} \Sigma^n$  and  $\mathcal{G}$ ,  $\mathcal{U}^{-1}$ , and  $\Sigma$  in powers of  $\mathcal{L}$  gives an expansion

$$\mathcal{K} = \mathcal{P}\mathcal{L}(t)\mathcal{P} + \int_0^t ds [\mathcal{P}\mathcal{L}(t)\mathcal{L}(s)\mathcal{P} - \mathcal{P}\mathcal{L}(t)\mathcal{P}\mathcal{L}(s)\mathcal{P}] + \dots \quad (\text{A12})$$

and a similar one can be given for  $\mathcal{I}$ . The latter is not needed if  $\mathcal{Q}\hat{\rho}_0 = 0$ . In that case, it is also possible to use (A7) for the formal solution  $\hat{\rho} = \mathcal{U}\hat{\rho}_0$  of (A1) and project  $\mathcal{P}\hat{\rho} = \mathcal{P}\mathcal{U}\mathcal{P}\hat{\rho}_0$  for which  $\frac{\partial}{\partial t}\mathcal{P}\hat{\rho} = (\mathcal{P}\mathcal{U}\mathcal{P})(\mathcal{P}\mathcal{U}\mathcal{P})^{-1}\mathcal{P}\hat{\rho}$ . Further simplifications are possible if  $\mathcal{P}\mathcal{L}(t_{2n+1}) \cdots \mathcal{L}(t_1)\mathcal{P} = 0$  or if  $\frac{\partial}{\partial t}\mathcal{L} = 0$ .

### 2. Pure environment state

The considerations so far are independent of a concrete definition of  $\mathcal{P}$ . A projection onto a factorized state  $\mathcal{P}\hat{\rho} = \text{Tr}_E(\hat{\rho}) \otimes \hat{\rho}_E$  with a time-independent reference state  $\hat{\rho}_E$  leads to a trace preserving master equation. As an example, we consider (A9) with the two terms given in (A12) for the case of a projection with a pure environment state  $\hat{\rho}_E = |0\rangle\langle 0|$ ,  $\mathcal{Q}\hat{\rho}_0 = 0$ , and a time-independent  $\hat{H}_I$ . (Note that such time-independence in the interaction picture can be achieved by the rotating wave approximation, i.e., neglecting oscillating terms.) Defining

$$\hat{c}_k = \langle k | \hat{H}_I | 0 \rangle, \quad (\text{A13})$$

$$\mathcal{L}(\hat{c})\hat{\rho} = \hat{c}\hat{\rho}\hat{c}^\dagger - \frac{1}{2}\{\hat{c}^\dagger\hat{c}, \hat{\rho}\}, \quad (\text{A14})$$

with orthonormal environment states  $|k\rangle$  and  $\{, \}$  denoting the anti-commutator, (A9) gives for the system state  $\hat{\rho} = \text{Tr}_E\hat{\rho}$  a Lindblad equation

$$\frac{\partial}{\partial t}\hat{\rho} = -i[\hat{c}_0, \hat{\rho}] + 2t \sum_{k \neq 0} \mathcal{L}(\hat{c}_k)\hat{\rho}. \quad (\text{A15})$$

In the limit  $t \rightarrow 0$ , (A15) gives the unitary dynamics  $\dot{\hat{\rho}} = -i[\hat{c}_0, \hat{\rho}]$  determined by the Hermitian  $\hat{c}_0$ . In the special case  $\hat{c}_0 = 0$ , we obtain

$$\frac{\partial}{\partial t}\hat{\rho} = 2t \sum_k \mathcal{L}(\hat{c}_k)\hat{\rho}. \quad (\text{A16})$$

Directly expanding the unitary state evolution of the total system

$$\begin{aligned} \hat{\rho} &= e^{-it\hat{H}_I} \hat{\rho}_0 e^{it\hat{H}_I} \\ &= \hat{\rho}_0 - it[\hat{H}_I, \hat{\rho}_0] + t^2\mathcal{L}(\hat{H}_I)\hat{\rho}_0 + \mathcal{O}(t^3), \end{aligned} \quad (\text{A17})$$

assuming a pure initial environment state  $|0\rangle$ , so that  $\hat{\rho}_0 = \hat{\rho}_0 \otimes |0\rangle\langle 0|$ , truncating  $\mathcal{O}(t^3)$ , and performing the trace over the environment approximates the system state as

$$\hat{\rho} = \hat{\rho}_0 - it[\hat{c}_0, \hat{\rho}_0] + t^2 \sum_k \mathcal{L}(\hat{c}_k)\hat{\rho}_0, \quad (\text{A18})$$

$$\frac{\partial}{\partial t}\hat{\rho} = -i[\hat{c}_0, \hat{\rho}_0] + 2t \sum_k \mathcal{L}(\hat{c}_k)\hat{\rho}_0, \quad (\text{A19})$$

where, in contrast to (A15), the sums here include  $k=0$ . Assuming that after sufficiently short time intervals, the environment state is “reset” to the initial  $|0\rangle$ , we may replace in (A19)  $\hat{\rho}_0$  with  $\hat{\rho}$ . This gives the same limit  $-i[\hat{c}_0, \hat{\rho}]$  as (A15), and it reduces to (A16) for  $\hat{c}_0 = 0$ , but

in general, the additional  $k=0$  second order terms may pretend an incoherent evolution due to the truncation error. This can be seen by choosing  $\hat{H}_I = \hat{H}_S \otimes |0\rangle\langle 0|$  with some system Hamiltonian  $\hat{H}_S$  and comparing (A19) with (A15).

### 3. Trace-reducing equation

An additional projection  $\mathcal{R}$  onto a system subspace denoted by  $(\cdot)_R = \mathcal{R}(\cdot) = \hat{R}(\cdot)\hat{R}$  with  $\hat{R} = \hat{R}^2 = \hat{R}^\dagger$ , hence  $\mathcal{P}\hat{\rho} = \hat{R}[\text{Tr}_E(\hat{\rho}) \otimes \hat{\rho}_E]\hat{R} = \hat{\rho}_R \otimes \hat{\rho}_E$ , gives a master equation for which (A12) is linear but does not preserve the trace [25]. For the case considered in App. A 2, this yields

$$\begin{aligned} \frac{\partial}{\partial t} \hat{\rho}_R &= -i[\hat{c}_{0R}, \hat{\rho}_R] \\ &+ 2t \sum_k (\hat{c}_{kR} \hat{\rho}_R \hat{c}_{kR}^\dagger - \frac{1}{2} \{(\hat{c}_k^\dagger \hat{c}_k)_R, \hat{\rho}_R\}) \\ &- 2t (\hat{c}_{0R} \hat{\rho}_R \hat{c}_{0R}^\dagger - \frac{1}{2} \{(\hat{c}_{0R}^\dagger \hat{c}_{0R}), \hat{\rho}_R\}). \end{aligned} \quad (\text{A20})$$

The first, second and third line in (A20) correspond to the first, second and third term in (A12). For  $\hat{R} = 1$ , (A20) reduces to (A15). In the special case  $\hat{c}_0 = 0$ , we now obtain instead of (A16)

$$\frac{\partial}{\partial t} \hat{\rho}_R = 2t \sum_k (\hat{c}_{kR} \hat{\rho}_R \hat{c}_{kR}^\dagger - \frac{1}{2} \{(\hat{c}_k^\dagger \hat{c}_k)_R, \hat{\rho}_R\}). \quad (\text{A21})$$

If we express (A16) in the form of  $\frac{\partial}{\partial t} \hat{\rho} = \mathcal{L}\hat{\rho}$ , then (A21) can be written as  $\frac{\partial}{\partial t} \hat{\rho}_R = \mathcal{L}_R \hat{\rho}_R$ , where  $\mathcal{L}_R = \mathcal{R}\mathcal{L}\mathcal{R}$ .

### Appendix B: Jump operators

We here briefly resume the notation used within this work. Let  $\hat{Q}_j = |j\rangle\langle j|$  and  $\hat{Q}_P = |P\rangle\langle P|$  be the projectors onto the RP states  $j = \{S, T_0, T_+, T_-\}$ , and the orthogonal reaction product state P of the chemical system,

$$\hat{Q}_R + \hat{Q}_P = 1, \quad \hat{Q}_R = \hat{Q}_S + \hat{Q}_T, \quad \hat{Q}_T = \sum_{j=T_i} \hat{Q}_j, \quad (\text{B1})$$

where the S and T subspaces have been combined to the RP subspace R.

The jump operators

$$\hat{L}_j = |P\rangle\langle j| \quad (\text{B2})$$

describe transitions from the  $j = \{S, T_0, T_+, T_-\}$  states to the product state P. We thus have  $\hat{L}_j \hat{L}_{j'}^\dagger = \hat{L}_j^\dagger \hat{L}_{j'} = 0$ ,  $\hat{L}_j^\dagger \hat{L}_j = \hat{Q}_j$ ,  $\hat{L}_j \hat{L}_{j'}^\dagger = \delta_{jj'} \hat{Q}_P$ , from which we can deduce the relations  $\hat{Q}_j \hat{Q}_{j'} = \delta_{jj'} \hat{Q}_j$ ,  $\hat{L}_j \hat{Q}_{j'} = \delta_{jj'} \hat{L}_j$ ,  $\hat{Q}_{j'} \hat{L}_j = \hat{L}_j \hat{Q}_P = 0$ , and  $\hat{Q}_P \hat{L}_j = \hat{L}_j$ . If we use the shorthand notation

$$\mathcal{Q}\hat{\rho} \equiv \hat{Q}\hat{\rho}\hat{Q}, \quad \mathcal{Q}_{jk}\hat{\rho} \equiv \hat{Q}_j \hat{\rho} \hat{Q}_k, \quad (\text{B3})$$

where the  $\hat{Q}$  and  $\hat{Q}_j$  can be any projectors, then for a state  $\hat{\rho}$  that obeys (32), i.e., if  $\mathcal{Q}_R \hat{\rho} = 0$ , we obtain

$$\sum_{j,k=S,T_i}^{(j \neq k)} \mathcal{Q}_{jk} = 1 - \mathcal{Q}_P - \sum_{j=S,T_i} \mathcal{Q}_j, \quad (\text{B4})$$

$$\mathcal{Q}_{ST} + \mathcal{Q}_{TS} = 1 - \mathcal{Q}_P - \sum_{j=S,T} \mathcal{Q}_j, \quad (\text{B5})$$

$$\mathcal{L}(\hat{Q}_S) = \mathcal{L}(\hat{Q}_T) = -\frac{1}{2}(\mathcal{Q}_{ST} + \mathcal{Q}_{TS}), \quad (\text{B6})$$

$$\mathcal{Q}_R + \mathcal{Q}_P = 1. \quad (\text{B7})$$

### Appendix C: Non-Hermitian coherent evolution

An evolution which keeps a pure state pure, i.e., the purity of the normalized state  $\text{Tr}(\hat{\rho}^2) = \text{Tr}(\hat{\rho}_R^2)/(\text{Tr} \hat{\rho}_R)^2$  [13] remains unity, can be written as  $\frac{\partial}{\partial t} |\Psi\rangle_R = \hat{A} |\Psi\rangle_R$ , which for  $\hat{\rho}_R = |\Psi\rangle_R \langle \Psi|$  reads  $\frac{\partial}{\partial t} \hat{\rho}_R = \hat{A} \hat{\rho}_R + \hat{\rho}_R \hat{A}^\dagger = \{\hat{A}_+, \hat{\rho}_R\} + [\hat{A}_-, \hat{\rho}_R] = 2(\hat{A} \hat{\rho}_R)_+$ , where  $\hat{A}_\pm = (\hat{A} \pm \hat{A}^\dagger)/2$ , and which has the solution  $|\Psi(t)\rangle_R = \mathcal{T}_+ e^{\int_0^t d\tau \hat{A}(\tau)} |\Psi(0)\rangle_R$ . Equivalently, we may write in a more convenient form  $\hat{H}_{\text{eff}} \equiv i\hat{A} = \hat{H} + i\hat{Q}$ , where  $\hat{H} = (\hat{H}_{\text{eff}})_+$  and  $\hat{Q} = -i(\hat{H}_{\text{eff}})_-$  are Hermitian. This gives

$$\frac{\partial}{\partial t} |\Psi\rangle_R = -i\hat{H}_{\text{eff}} |\Psi\rangle_R, \quad (\text{C1})$$

$$\frac{\partial}{\partial t} \hat{\rho}_R = -i[\hat{H}, \hat{\rho}_R] + \{\hat{Q}, \hat{\rho}_R\}. \quad (\text{C2})$$

An example in our context is the Haberkorn equation [13], which follows from identifying  $\hat{H}$  with the spin Hamiltonian of the electrons constituting the RP and setting  $\hat{Q} = -\frac{1}{2} \sum_{j=S,T} r_j \hat{Q}_j$ , cf. (107).

### Appendix D: Comparison with one-atom-maser

The encounter model bears close analogy to the micromaser considered in [26] as described in Sec. II B 2. The cavity field of the micromaser corresponds to the chemical system, that can have transitions from the R- to the P-subspace, whereas the 2-level diagnosis atoms of the micromaser correspond to the 9-level model environment that interacts with the chemical system via the interaction (33). A diagnosis atom passing the micromaser cavity corresponds to an encounter in our model, whereas each detector passage of a diagnosis atom corresponds to a measurement of our model environment by means of a detector. Finally, the A-B-0 outcomes of the measurement of the diagnosis atoms in the micromaser correspond to the S-T-0 outcomes of a singlet or triplet fluorescence measurement on our model environment. In the remainder of this section we discuss the peculiarities that arise, however, if we entirely restrict to the R-subspace, that is, if we try to associate the RP (instead of the chemical system including the reaction products) with the cavity field of the micromaser.



The maps  $\mathcal{A}_j^{(D)}$  and  $\mathcal{A}_0^{(D)}$  in (152) and (153) act on the total state of the chemical system, which includes the reaction products. We now ask whether it is possible to define effective transformations  $\mathcal{A}_j^{\text{eff}}$  and  $\mathcal{A}_0^{\text{eff}}$  that again correspond to a  $j = S, T$  or no fluorescence signal, but solely act on the R-subspace. We start with identifying  $\mathcal{A}_0^{\text{eff}} \equiv \tilde{\mathcal{A}}_{0R} = \sum_{j=S,T} (1 - \tilde{\eta}_j) \mathcal{Q}_j$ , since this map determines the linear (non-trace preserving) part of the evolution (166) – (169) in the R-subspace (where  $\mathcal{Q}_R$  acts like the identity), i.e.,  $\frac{\partial}{\partial t} \hat{\rho}_{N,R} = (\mathcal{L}_{\text{betw},R} + \mathcal{L}_{\text{enc},R}) \hat{\rho}_{N,R}$ , with  $\mathcal{L}_{\text{enc},R} = \tilde{r}(\tilde{\mathcal{A}}_{0R} - 1)$ , and  $\tilde{r}$  is defined in (159).

We now demand that  $\mathcal{A}_0^{\text{eff}} + \sum_{j=S,T} \mathcal{A}_j^{\text{eff}} = \mathcal{A}_{\text{CPT}}^{\text{eff}} = \sum_{j=S,T} \mathcal{Q}_j$  and try to find the  $\mathcal{A}_j^{\text{eff}}$ , for which we have

$$\mathcal{A}_S^{\text{eff}} + \mathcal{A}_T^{\text{eff}} = \tilde{\eta}_S \mathcal{Q}_S + \tilde{\eta}_T \mathcal{Q}_T. \quad (\text{D1})$$

The similarity of (166) with the corresponding equation for the micromaser suggests to identify  $\mathcal{A}_j^{\text{eff}} = \tilde{\eta}_j \mathcal{Q}_j$  as transformations of the RP state which correspond to an imperfect singlet or triplet projection, just as the respective transformations  $p_A \mathcal{A}_A$  and  $p_B \mathcal{A}_B$  of the radiation field in the micromaser associated with an A or B click, produced by a detector with efficiencies  $p_A$  and  $p_B$ . That is, we identify A and B with S and T,  $\mathcal{A}$  with  $\mathcal{Q}_S \hat{\rho}_R$  and  $\mathcal{B}$  with  $\mathcal{Q}_T \hat{\rho}_R$ , respectively, so that  $\mathcal{A}_{\text{CPT}} = \mathcal{Q}_S + \mathcal{Q}_T$  describes the transformation of the RP if the fluorescence is ignored.  $r$  in the micromaser is identified with  $\tilde{\eta}_r$ , whereas  $p_A$  and  $p_B$  are identified with  $\tilde{\eta}_S$  and  $\tilde{\eta}_T$ . An interpretation of the  $\tilde{\eta}_j$  as detection efficiencies is however not possible if  $\tilde{\eta}_j > 1$ , cf. the comments at the end of Sec. VIB.

Similarly, the effective transformations are not the projected full space transformations, e.g.,  $\mathcal{A}_0^{\text{eff}} \neq \mathcal{A}_{0R}$ , since in (168) we have factored out  $\tilde{\eta}$ , which led to the introduction of the  $\tilde{\eta}_j$ . The map  $\mathcal{A}_0$  in (151) and its projection  $\mathcal{A}_R = (1 - \tilde{\eta}) \mathcal{Q}_R + \tilde{\eta} \mathcal{A}_0^{\text{eff}}$  can hence be interpreted as an “ensemble partition” into an unaffected part with weight  $(1 - \tilde{\eta})$  and an “observed but not detected” (or encountered but not recombined) part with weight  $\tilde{\eta}$  only if  $\tilde{\eta} < 1$ . In the latter case,  $\tilde{\eta}$  can be interpreted as an efficiency allowing in turn to interpret (159) as an effective encounter rate  $\tilde{\eta}r$  in (168).

At this point it should be said that the evolution (166) just contains the sum (D1), and a decomposition of this sum defining individual  $\mathcal{A}_j^{\text{eff}}$  is arbitrary. A different possible decomposition of the sum (D1) that avoids this misinterpretation for  $\tilde{\eta}_j > 1$ , but reduces to the  $\mathcal{A}_j^{\text{eff}}$  sug-

gested above if  $\tilde{\eta}_j \leq 1$  is

$$\tilde{\eta}_j = \nu_j + \mu_j, \quad (\text{D2})$$

$$\nu_j = \min(\tilde{\eta}_j, 1), \quad \mu_j = \max(\tilde{\eta}_j, 1) - 1, \quad (\text{D3})$$

so that  $\nu_j, \mu_j \in [0, 1]$  may now be interpreted as efficiencies, and identify

$$\mathcal{A}_S^{\text{eff}} = \nu_S \mathcal{Q}_S + \mu_T \mathcal{Q}_T, \quad (\text{D4})$$

$$\mathcal{A}_T^{\text{eff}} = \nu_T \mathcal{Q}_T + \mu_S \mathcal{Q}_S. \quad (\text{D5})$$

This shows that a perfect fluorescence detection ( $\hat{\Pi}_S = |\pi_S\rangle\langle\pi_S|$ ,  $\hat{\Pi}_T = \sum_{j=T_i} |\pi_j\rangle\langle\pi_j|$ ,  $\hat{\Pi}_0 = 1 - \sum_{j=S,T} \hat{\Pi}_j$ ) appears on the R-subspace indeed as an imperfect detection, but in general as an “unbalanced dephasing” rather than a projection multiplied with an efficiency. This effective detection corresponds to a POVM

$$\hat{\Pi}_S^{\text{eff}} = \nu_S \hat{Q}_S + \mu_T \hat{Q}_T, \quad (\text{D6})$$

$$\hat{\Pi}_T^{\text{eff}} = \nu_T \hat{Q}_T + \mu_S \hat{Q}_S, \quad (\text{D7})$$

$$\hat{\Pi}_0^{\text{eff}} = \sum_{j=S,T} (1 - \tilde{\eta}_j) \hat{Q}_j. \quad (\text{D8})$$

(Note: The effective POVM and the corresponding effective transformations disregard the recombination similar to the description of photodetection in terms of photon number state projectors, where the detection leads to a photon absorption by the detector rather than preparing the radiation field in a photon number state.)

The analysis also holds for (103), which is based on the master equation approach and corresponds to the weak encounter limit of the encounter model. There, the  $\eta_j$  define the ratio of the decay rates  $r_j$  with respect to the sum of the *average* decay and dephasing rates  $r$  and  $d$ . Since  $\sum \eta_j \leq 2$ , we have  $0 \leq \eta_j \leq 2$  in general. In particular, if  $r_j = r$ , then  $\eta_j = r/(r + d) \leq 1$ . Similarly, if  $r_j \leq d_j$ , then  $\eta_j \leq r_j / \sum r_j \leq 1$ . Such cases with  $\eta_j \leq 1$  suggest to interpret the  $\eta_j$  as efficiencies of a singlet or triplet state detection. In particular, if  $r_j \leq d_j$ , we may think of a recombination as a two-step process where the recombination itself must be preceded by a reaction, that is, a dephasing (caused e.g., by an encounter of the RP diffusing in a solvent). This includes pure dephasing as limiting case for which  $\eta_j = 0$  and the Jones-Hore case, where  $\eta_j = r_j / \sum r_j$ , but not the Haberkorn situation, for which  $\sum \eta_j = 2$ . Only if additionally  $r_j = r$ , the Haberkorn case describes perfect detection  $\eta_j = 1$ . In cases, which allow  $\eta_j > 1$ , such interpretation of  $\eta_j$  as detection efficiencies is not possible.