QUASI-PERIODIC OSCILLATIONS FROM ROSSBY WAVE INSTABILITY

F. H. Vincent¹, P. Varniere², H. Méheut³, T. Paumard⁴, G. Török⁵ and M. Wildner⁵

Abstract. We study the Rossby wave instability model of high-frequency quasi-periodic oscillations (QPO) of microquasars. We show ray-traced light curves of QPO within this model and discuss perspectives of distinguishing alternative QPO models with the future Large Observatory For X-ray Timing (LOFT) observations.

Keywords: Accretion, accretion disks Hydrodynamics Instabilities Radiative transfer Methods: numerical

1 Introduction

High-frequency quasi-periodic oscillations (QPOs) of microquasars have attracted a lot of attention in the recent years (for a review see Remillard & McClintock 2006). Up to now, no consensus has emerged regarding the nature of these events. Many different models have been proposed, that are still today candidates to account for QPOs. Stella & Vietri (1999) and Stella et al. (1999) suggest that QPOs could arise from the modulation of the X-ray flux by the periastron precession and the Keplerian frequency of blobs of matter orbiting in an accretion disk around the central compact object. Also QPOs could be due to modulation of the X-ray flux by oscillations of a thin accretion disk surrounding the central compact object (see Wagoner 1999; Kato 2001). Fragile et al. (2001) propose that QPOs are due to the modulation of the X-ray flux caused by a warped accretion disk surrounding the central compact object. Pointing out the 3:2 ratio of some QPOs in different sources, Abramowicz & Kluźniak (2001) have proposed a resonance model in which these pairs of QPOs are due to the beat between the Keplerian and epicyclic frequencies of a particle orbiting around the central compact object. Schnittman & Bertschinger (2004) investigated in great detail predictions of a model of hot spot radiating isotropically on nearly circular equatorial orbits. In their study, the hypothetic resonance between the Keplerian and radial epicyclic frequencies gives rise to peaks in the modeled power spectrum.

Tagger & Varnière (2006) advocate the fact that QPOs in microquasars could be triggered by a Rossby wave instability (RWI) in the accretion disk surrounding the central compact object. Ray-traced light curves have been recently developed for this model by Vincent et al. (2013). This article aims at exploring the case for the RWI model of QPOs, as well as discussing perspectives of distinguishing alternative models with future observations.

2 Scenario of a quasi-periodic oscillation within the Rossby model

The Rossby wave instability (Lovelace et al. 1999) will be triggered in an accretion disk provided the following quantity

$$\mathcal{L} = \frac{\Sigma\Omega}{2\kappa^2} \frac{p}{\Sigma^{\gamma}},\tag{2.1}$$

¹ N. Copernicus Astronomical Centre, ul. Bartycka 18, 00-716, Warszawa, Poland

² AstroParticule et Cosmologie (APC), Université Paris Diderot, 10 rue A. Domon et L. Duquet, 75205 Paris Cedex 13, France

 $^{^3}$ CEA, Irfu, SAp, Centre de Saclay, F-91191 Gif-sur-Yvette, France

⁴ LESIA, Observatoire de Paris, CNRS, Université Pierre et Marie Curie, Université Paris Diderot, 5 place Jules Janssen, 92190 Meudon, France

⁵ Institute of Physics, Faculty of Philosophy and Science, Silesian University in Opava, Bezrucovo nm. 13, CZ-74601 Opava, Czech Republic

SF2A 2013

where Σ is the surface density, Ω the rotation velocity, κ the radial epicyclic frequency, p the pressure and γ the adiabatic index, reaches an extremum. For an accretion disk surrounding a Schwarzschild black hole, this quantity will naturally reach an extremum as the epicyclic frequency reaches a maximum close to the innermost stable circular orbit (ISCO) as illustrated in Fig. 1, in the upper left panel.

Once the instability is triggered, it will develop spiral density waves that will spread on both sides of the extremum (or corotation) radius (see Fig. 1, upper right and lower panel). Rossby vortices develop at the corotation radius and aggregate most of the density. The mode number of the instability, or number of spiral arms (m = 4 for instance in the lower panel of Fig. 1) is evolving with time, always from higher values of m to smaller values of m. When the instability is fully developed, modes m = 1 or 2 or 3 can dominate, or a combination thereof. At a given time, different modes can coexist. This is clearly visible in Fig. 2 showing the ray-traced light curve of an accretion disk surrounding a Schwarzschild black hole subject to the RWI: the red curve clearly shows the evolution, and superimposition, of different modes.

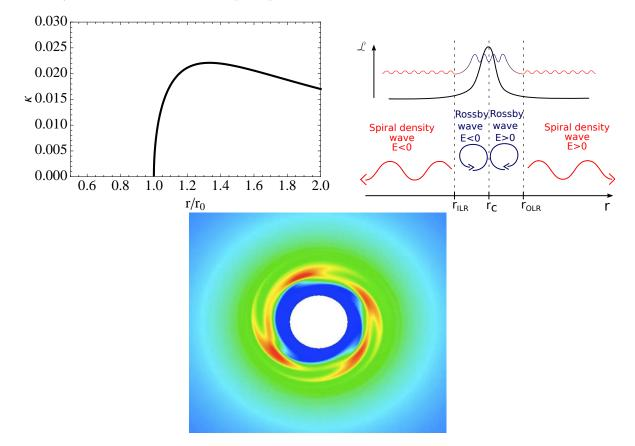


Fig. 1. Upper left: radial epicyclic frequency distribution κ as a function of r in an accretion disk surrounding a Schwarzschild black hole. An extremum occurs at a radius somewhat bigger than the ISCO radius r_0 . Upper right: development of the Rossby wave instability. Density waves propagate on both sides of the extremum (or corotation) radius r_c , and Rossby vortices appear at the corotation (figure from Meheut et al. 2013). However, in our case where the instability is triggered near ISCO by the extremum of epicyclic frequency, hardly any waves are emitted at radii smaller than the corotation radius. Lower: density map of the disk when the Rossby instability is fully developed. Four spiral arms are clearly visible while most of the density is concentrated in the four Rossby vortices.

To summarize, here is one possible scenario that would lead to QPOs due to the RWI in microquasars:

- initial state: an accretion disk around a Schwarzschild black hole with inner radius $r_{\rm in}$ above the radius of the maximum of epicyclic frequency κ ; no instability;
- when r_{in} becomes smaller than the maximum of κ , the RWI is triggered and develops, with different modes being present; this is the QPO;
- as $r_{\rm in}$ increases, it gets bigger than the maximum of κ and the instability is quenched.

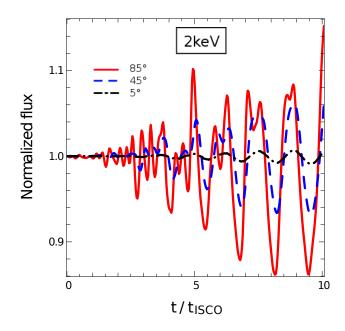


Fig. 2. Ray-traced light curve of an accretion disk surrounding a Schwarzschild black hole subject to the Rossby wave instability, seen under an inclination of 5° (black - face-on), 45° (blue) or 85° (red - edge-on). The energy of the observed radiation is 2 keV. The time is given in units of the ISCO Keplerian orbital time. The modulation of the intensity due to relativistic beaming leads to a modulation of the light curve at a few percent level, highly depending on the inclination. At high inclination, the modal signature of the instability appears clearly with higher mode number at early times, decreasing to mode m = 1 dominating at the end of the simulation.

As a consequence, the evolution of the inner radius of the accretion disk dictates the triggering of the instability and the appearance of QPOs.

3 Towards distinguishing alternative models?

One very interesting feature of the RWI model is the modal signature that is clearly illustrated in Fig. 2.

Our future aim is to develop observational strategies to distinguish alternative models of QPOs. In this perspective the future X-ray timing instrument LOFT (Feroci et al. 2012) is very interesting, as its spectral ability allows it to generate much more precise spectra than the current RXTE data. Future work will thus be devoted to simulating LOFT power spectra of QPOs described by various models, in order to determine whether the spectral signature of the various models may be used to distinguish them.

Fig. 3 gives a very first, illustrative, LOFT simulation. It shows a light curve and power spectrum, as observed by LOFT, corresponding to the theoretical light curve depicted in Fig. 2. However, this simulation assumes a black hole of the order of $1000 M_{\odot}$, which changes the time scale and allowed us to get this illustrative result without having to resort to intensive computations which will be needed to reach the time resolution required for a $10 M_{\odot}$ black hole, typical of a microquasar. Fig. 3 must then be seen as an illustration of the simulations we are aiming at. It shows very clearly the spectral signature of the RWI with three distinct peaks at one, two and three times a fundamental frequency a bit lower than the ISCO frequency. This is logical as the RWI develops at a radius somewhat bigger than the ISCO radius.

4 Conclusions

We have advocated here one model of high-frequency QPOs of microquasars: the Rossby wave instability model.

This model allows to modulate the light curve of microquasars at a few percent level, with the modulation depending strongly on inclination. It allows to explain naturally the coexistence of different modes in the observed QPO signal.

Future work will be dedicated to developing LOFT simulations of this RWI model, and compare its observed spectral signature to alternative models.

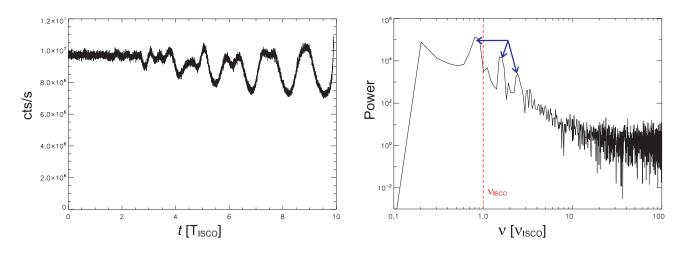


Fig. 3. Left: simulated light curve of a LOFT observation of RWI in an accretion disk surrounding a 1000 M_{\odot} black hole (see text for details). Right: corresponding power spectrum. The spectral signature of the RWI, with three peaks at one, two and three times a fundamental frequency, is clearly visible.

This work has been financially supported by the French Programme National des Hautes Energies (PNHE). Some of the simulations were performed using HPC resources from GENCI-CINES (Grant 2012046810).

References

Abramowicz, M. A. & Kluźniak, W. 2001, A&A, 374, L19
Feroci, M., Stella, L., van der Klis, M., et al. 2012, Experimental Astronomy, 34, 415
Fragile, P. C., Mathews, G. J., & Wilson, J. R. 2001, ApJ, 553, 955
Kato, S. 2001, PASJ, 53, 1
Lovelace, R. V. E., Li, H., Colgate, S. A., & Nelson, A. F. 1999, ApJ, 513, 805
Meheut, H., Lovelace, R. V. E., & Lai, D. 2013, MNRAS, 430, 1988
Remillard, R. A. & McClintock, J. E. 2006, ARA&A, 44, 49
Schnittman, J. D. & Bertschinger, E. 2004, ApJ, 606, 1098
Stella, L. & Vietri, M. 1999, Physical Review Letters, 82, 17
Stella, L., Vietri, M., & Morsink, S. M. 1999, ApJ, 524, L63
Tagger, M. & Varnière, P. 2006, ApJ, 652, 1457
Vincent, F. H., Meheut, H., Varniere, P., & Paumard, T. 2013, A&A, 551, A54
Wagoner, R. V. 1999, Phys. Rep., 311, 259