Origin of the thermodynamic time arrow demonstrated in a realistic statistical system

Krzysztof Rębilas

Katedra Chemii i Fizyki, Uniwersytet Rolniczy im. Hugona Kołłątaja w Krakowie. Al. Mickiewicza 21, 31-120 Kraków, Poland

Abstract

Emergence of one-time-direction macroscopic evolution of a classical system of two mixed gases having different temperatures is derived and explained. The analysis performed at the microscopic level, where the time-symmetric laws of mechanics govern the particles collisions, leads to a timeasymmetric macroscopic heat transfer equation and a theorem analogous to the Boltzmann Htheorem. Some statistical symmetries in the velocity distribution that should be satisfied by the incoming and outgoing particles are pointed out. The time reversed evolution is shown to be highly improbable because in this case these typical symmetries are broken. Additionally, some remarks explaining implicit time-asymmetry of the Boltzmann *Stosszahlansatz* are made.

Copyright (2012) American Association of Physics Teachers. This article may be downloaded for personal use only. Any other use requires prior permission of the author and the American Association of Physics Teachers. The following article appeared in Am. J. Phys. 80, 700 (2012) and may be found at http://ajp.aapt.org/resource/1/ajpias/v80/i8/p700_s1.

I. INTRODUCTION

Derivation of macroscopic thermodynamic laws from microscopic dynamics is an outstanding problem of statistical physics. One of the most interesting issues is explaining the *time-asymmetric* macroscopic evolution of statistical systems (the thermodynamic arrow of time). It is well known that one-time-direction macroscopic dynamics cannot be a consequence of the *time-symmetric* microscopic dynamics ruling the behavior of the microscopic constituents of a statistical system. First arguments of statistical type explaining the macroscopic time-arrow were given by L. Boltzmann¹: After some constrains are removed from an isolated macroscopic system being initially in a macrostate M_I , the phase space volume available to the system becomes fantastically enlarged; it is then very "probable" that due to the random motion of particles belonging to the system, the initial microstate of the system will evolve to the newly available huge regions of phase space, most of which (almost all) pertain to a new macrostate M_F (new state of equilibrium). As the new volume of phase space is enormously larger than the initial one, it is then very "improbable" for the system to come back spontaneously to the beginning region of the phase space, i.e. from the macrostate M_F to the macrostate M_I (see Fig. 1).

The above-mentioned reasoning, to some extent, counters the famous Loschmidt's Umkehreinwand (reversibility objection)² pointing out that each trajectory in the phase space has its precise time-reversed counterpart. Thus, preparing our system in the state M_F , there is a is a fifty-fifty chance to find our system escaping from the state M_F and going toward the state M_I . The answer to this objection is that the volume of phase space belonging to the state M_F is so huge that for "overwhelmingly many" starting points of these time-reversed trajectories, an enormously long time is required (much exceeding the time of existence of our universe) to encounter the macrostate M_I occupying a very small volume in the phase space. Then, the transition from the macrostate M_F to the macrostate M_I never occurs in our world.

Boltzmann's thoughts on the problem of the time arrow have withstood the test of time.³ However, the trouble is that this kind of argumentation is based on the comparison of respective volumes of phase space pertaining to some macrostates. The notion of "probability" defined in terms of the volumes of phase space is valid only for the states of equilibrium and cannot be applied when the system is far from equilibrium, as it happens immedi-

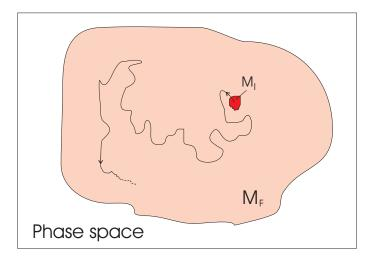


FIG. 1. It is very "probable" that a microstate belonging to the macrostate M_I will escape to the much more vast region of the macrostate M_F . To maintain the appropriate ratio of volumes of the macrostates M_I and M_F for typical statistical systems, the region of M_I should occupy the area of $2^{10^{23}}$ smaller than the region of M_F , i.e. in our figure it should be many orders smaller then the size of a single electron. Thus, coming back from the macrostate M_F to M_I is actually very "improbable".

ately after the constraints imposed on the system are released. In light of the Loschmidt's question² such a nonequilibrium situation still remains mysterious as to why from the two time-symmetric paths of the microstate evolution (onward and backward in time) chosen is always the one that leads to the time-asymmetric thermodynamic behavior of the statistical system? To understand this problem, it is necessary to trace the evolution of a microstate more directly and find some reasons (of statistical type) that apply to the nonequilibrium states and decide about their one-time direction macroscopic evolution.

The evolution of nonequilibrium states can be investigated by means of an analysis of stochastic processes for some simple models. The most famous is Boltzmann's hard sphere gas model leading to H-theorem⁴ which formulated in 1872 gave rise to the discussion on the problem of the arrow of time. Among the other examples, one can list the Kac ring,⁵ the "P and Q molecules" dynamics in the infinite plain,⁶ the Lorentz gas^{7–9} and probably the best known the double-urn model invented by P. and T. Ehrenfests¹⁰ and investigated further by other authors.^{11–13} For all these models, the one-time-direction behavior is obtained due to some reasonable probabilistic assumptions resembling the *Stosszahlansatz* used for deriving

H-theorem. Unfortunately, thus far it has not been clearly demonstrated as to why these probabilistic assumptions do *not* apply to the time-reversed microstates.¹⁴ In other words, the *Stosszahlansatz* and similar assumptions act in such a way that they select only one type of evolution (this "normal" one) and exclude the time-reversed one. Actually, a simple explanation of how this selection comes about seems to be missing in the literature so this issue is now elucidated briefly.

The *Stosszahlansatz*-like assumptions have the general form of master equation:

$$\frac{\partial \rho(s)}{\partial t} = \text{gains} - \text{losses},\tag{1}$$

where $\rho(s)$ is the probability density function for particles being in the state s. Crucial is that:

gains
$$\propto \rho(\neg s)$$
,
losses $\propto \rho(s)$, (2)

where $\rho(\neg s)$ is the probability density function for particles being in states other than s(the symbol \neg denotes the logical negation). The losses are proportional to $\rho(s)$ because the more particles are in the state s, the more of them can lose this state (in the original Boltzmann problem the particles in the state s are due to collisions scattered out to another state). In turn, the less particles are in the state s (then $\rho(\neg s)$ is large), the more of particles from these states different from s can be transferred by means of collisions to the state s. Thus the gains are proportional to $\rho(\neg s)$. As the result, the excess of particles being in s is exterminated and the deficiency of such particles is augmented. This means that $\rho(s)$ always evolves towards some equilibrium value $\rho_{eq}(s)$. The differences $|\rho_{eq}(s) - \rho(s)|$ diminish over time for any s, so that the entire system exhibits a monotonic evolution towards an equilibrium state.

The *Stosszahlansatz* ("the collision number assumption") is often referred to as "the assumption about molecular chaos". Actually, the molecular chaos, or the lack of any correlations between particles is included into the *Stosszahlansatz* by assuming that (2) is true. The randomness of the statistical process means that the more we have the candidates for gains (losses), the more gains (losses) actually happen. All candidates are equal and no special selection is accomplished. In other words, one can regard the validity of (2) as a formal definition of the uncorrelated behavior of a statistical system. In case of any kind of

correlation, we would not be able to assume the straightforward proportionality (2) because the transitions between states would happen according to some special schema following the way the particles are correlated.

To demonstrate it more formally and explain how the time-asymmetry is included into the *Stosszahlansatz* we introduce a simplest possible model where particles can assume only two states, that is $s = s_1$ or $s = s_2$. There are only two kinds of processes proceeding at the microscopic level: the particles change their state from s_1 to s_2 , or from s_2 to s_1 . It is noteworthy that in the time-reversed evolution we observe precisely the same kinds of transitions: $s_2 \rightarrow s_1$ and $s_1 \rightarrow s_2$. However, in this case the description of the system evolution will be completely different.

First the "normal" behavior of the system, i.e. the evolution governed by the *Stosszahlansatz* is considered. Denoting $\rho_1 \equiv \rho(s_1)$ and $\rho_2 \equiv \rho(s_2)$, according to (1) and (2), we have:

$$\frac{\partial \rho_1}{\partial t} = K(\rho_2 - \rho_1),$$

$$\frac{\partial \rho_2}{\partial t} = K(\rho_1 - \rho_2).$$
(3)

The proportionality constant K > 0, representing the transition rates, is assumed to be the same both for gains and losses (in the original Boltzmann reasoning, the proportionality constant depends only on the scattering cross-section and is the same both for the direct and the time-reversed collisions). The equations (3) can be easily solved and the result is shown in Fig. 2. As expected, the system evolves to an equilibrium where $\rho_1 = \rho_2 = \rho_{eq}$.

If we define a function H as follows:

$$H = \sum_{i=1}^{2} \rho_i \ln \rho_i, \tag{4}$$

we find on the basis of (3) that H changes monotonically over time for any values of ρ_1 and ρ_2 :

$$\frac{\partial H}{\partial t} = K(\rho_2 - \rho_1) \ln\left(\frac{\rho_1}{\rho_2}\right) \le 0, \tag{5}$$

(the property that $\partial(\rho(1)+\rho(2))/\partial t = 0$ was used in deriving (5)). The inequality (5) follows from the fact that if $\rho(2) - \rho(1) > 0$, then $\ln(\rho(1)/\rho(2)) < 0$ and if $\rho(2) - \rho(1) < 0$, then $\ln(\rho(1)/\rho(2)) > 0$. Equality holds only when $\rho(1) = \rho(2)$. Therefore, the system exhibits the one-time directional behavior which can be expressed as the law that H never increases over time.

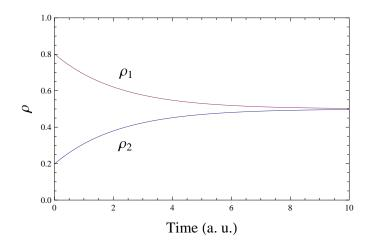


FIG. 2. The time evolution of the probability density functions ρ_1 and ρ_2 determined by the Stosszahlansatz (3).

Let us consider the time-reversed evolution of the system. Again, we deal with the same microscopic transitions of the form $s_1 \rightarrow s_2$ and $s_2 \rightarrow s_1$ but now the relations (1) and (2) are time-reversed and we have:

gains
$$\propto \rho(s)$$
,
losses $\propto \rho(\neg s)$. (6)

or stating it explicitly for our model:

$$\frac{\partial \rho_1}{\partial t} = K(\rho_1 - \rho_2),$$

$$\frac{\partial \rho_2}{\partial t} = K(\rho_2 - \rho_1)$$
(7)

However, consequences of (7) are very weird. We pay our attention at the evolution of the number of particles in the state s_1 . Although the state s_1 is gained by the particles that have been previously in the state s_2 , the number of the appropriate transitions $s_2 \rightarrow s_1$ (the number of gains) is by no means determined by the number of the candidates for such a transition, i.e. the particles in the state s_2 . The number of particles in the state s_2 appears to be completely unimportant as concerns the gains because the gains are now proportional to the number of particles in the state s_1 , i.e. ρ_1 . It is actually an extraordinary behavior. There can be very small number of particles in the state s_2 and nonetheless we can have a large number of transitions $s_2 \rightarrow s_1$ due to a large density ρ_1 . It is equivalent to state that now we deal with a kind of correlation; the transitions are not random, as it was for the

"normal" evolution where they were proportional to ρ_2 ; however, are mysteriously controlled in such a way to be proportional to ρ_1 .

To learn more about discussion on the time arrow, we refer to Ref. 15, 16 and 17–19 where new ideas are investigated. A method to demonstrate the time irreversible evolution of statistical system based on a Fourier series expansion of the probability density function is presented in Ref. 20. The role played by thermal noise in the emergence of irreversible macroscopic behavior is explained on the basis of a two-dimensional model in Ref. 21. A resolution of Loschmidt's paradox for systems governed by Nosé-Newton mechanics is proposed in Ref. 22. The probability of observing Second Law violating fluctuations for non-equilibrium systems can be estimated within the framework of Fluctuation Theorem, which is described in Ref. 23.

The aim of this paper is to provide a simple explanation of the time arrow in a realistic statistical system of two mixed gases interacting by means of elastic collisions. The advantage of the proposed approach is that it is not an artificial and merely heuristic model but it refers to real microscopic processes governed by the time-symmetric dynamics. The time arrow is shown for the development of an intuitive quantity such as the average kinetic energy of particles. Moreover, the origin of the time-arrow can be easily demonstrated by referring to spatial distributions of the velocity vectors that should be satisfied for randomly moving particles before and after collisions. These distributions appear to be significantly different (incompatible) for the incoming and outgoing particles, which is crucial for understanding the one-time direction evolution of such a system. No *Stosszahlansatz*-like assumptions are used. To formally describe the time-asymmetry, a theorem similar to the Boltzmann H-theorem is proposed.

II. DERIVATION OF THE TIME ARROW IN A REALISTIC SYSTEM

Consider two diluted mixed gases A and B (with zero bulk velocity) initially having different temperatures T_A and T_B (temperature is understood as a quantity proportional to the average kinetic energy according to the relation $\langle E \rangle = (3/2)kT$). This purely theoretical initial state can be approximately realized in practice by removing a thermal constraint insulating the two gases from each other, each in an equilibrium state, and allowing them for mutual interactions. Assumption is made that the particles of gases are hard-spheres

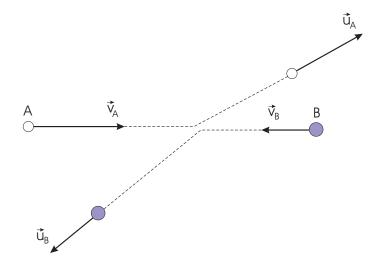


FIG. 3. A collision of two particles belonging to gases A and B.

that interact by means of elastic two-particles collisions. Due to the collision of a particle A with a particle B, the particle A changes its velocity \vec{v}_A it possessed just before the collision into the velocity \vec{u}_A ; and similarly, the initial velocity \vec{v}_B of the particle B changes into the velocity \vec{u}_B (Fig. 3):

$$(\vec{v}_A, \vec{v}_B) \rightarrow (\vec{u}_A, \vec{u}_B).$$

From the point of view of the system of coordinates connected with the center of mass of the two particles (CM-system), their velocities change from \vec{v}_{A_C} to \vec{u}_{A_C} for the particle A and from \vec{v}_{B_C} to a velocity \vec{u}_{B_C} for the particle B:

$$(\vec{v}_{A_C}, \vec{v}_{B_C}) \to (\vec{u}_{A_C}, \vec{u}_{B_C})$$

It follows from the principles of energy and momentum conservation that due to the collision the magnitude of the particle velocity remains the same in the CM system of coordinates and only its direction is altered.²⁴ So that we have:

$$u_{A_C} = v_{A_C}, \quad u_{B_C} = v_{B_C}.$$
 (8)

The change of the particles energy is:

$$\delta E_A = \frac{1}{2} m_A u_A^2 - \frac{1}{2} m_A v_A^2$$

$$\delta E_B = \frac{1}{2} m_B u_B^2 - \frac{1}{2} m_B v_B^2$$
(9)

and by substituting $\vec{v}_A = \vec{v}_{A_C} + \vec{V}_{CM}$, $\vec{v}_B = \vec{v}_{B_C} + \vec{V}_{CM}$, $\vec{u}_A = \vec{u}_{A_C} + \vec{V}_{CM}$ and $\vec{u}_B = \vec{u}_{B_C} + \vec{V}_{CM}$ we get:

$$\delta E_A = m_A \vec{u}_{A_C} \cdot \vec{V}_{CM} - m_A \vec{v}_{A_C} \cdot \vec{V}_{CM},$$

$$\delta E_B = m_B \vec{u}_{B_C} \cdot \vec{V}_{CM} - m_B \vec{v}_{B_C} \cdot \vec{V}_{CM},$$
(10)

where the property (8) was taken into account. Recalling that $\vec{v}_{A_C} = m_B(\vec{v}_A - \vec{v}_B)/(m_A + m_B)$, $\vec{v}_{B_C} = m_A(\vec{v}_B - \vec{v}_A)/(m_A + m_B)$ and $\vec{V}_{CM} = (m_A\vec{v}_A + m_B\vec{v}_B)/(m_A + m_B)$ we have:

$$m_{A}\vec{v}_{A_{C}}\cdot\vec{V}_{CM} = M\left(\frac{1}{2}m_{A}v_{A}^{2} - \frac{1}{2}m_{B}v_{B}^{2}\right) - \bar{M}\vec{v}_{A}\cdot\vec{v}_{B},$$

$$m_{B}\vec{v}_{B_{C}}\cdot\vec{V}_{CM} = M\left(\frac{1}{2}m_{B}v_{B}^{2} - \frac{1}{2}m_{A}v_{A}^{2}\right) + \bar{M}\vec{v}_{A}\cdot\vec{v}_{B},$$
(11)

where $M = 2m_A m_B/(m_A + m_B)^2$ and $\overline{M} = M(m_A - m_B)/2$. Eq. (11) can be found in a slightly different form in Ref. 25. In effect, Eqs. (10) can be written as:

$$\delta E_A = M \left(\frac{1}{2} m_B v_B^2 - \frac{1}{2} m_A v_A^2 \right) + \bar{M} \vec{v}_A \cdot \vec{v}_B + m_A \vec{u}_{A_C} \cdot \vec{V}_{CM},$$

$$\delta E_B = M \left(\frac{1}{2} m_A v_A^2 - \frac{1}{2} m_B v_B^2 \right) - \bar{M} \vec{v}_A \cdot \vec{v}_B + m_B \vec{u}_{B_C} \cdot \vec{V}_{CM}.$$
(12)

If we consider many collisions that proceed in the statistical system within a time interval δt , we may expect that the chaotic motion of particles makes them completely uncorrelated before the collisions (Fig. 4), i.e. for the particles interacting within the time δt we have:

$$S_1(\vec{v}_A, \vec{v}_B): \qquad \langle \vec{v}_A \cdot \vec{v}_B \rangle_{coll} = 0.$$
(13)

The average symbol, $\langle ... \rangle_{coll}$, means that the average is calculated over the *colliding* within δt particles (not over the all particles in the gases). The property (13) will be referred to as the symmetry $S_1(\vec{v}_A, \vec{v}_B)$. We notice that by defining the temperature as a quantity proportional to the average kinetic energy we ensure that despite the interacting gases are no longer in equilibrium their temperature is still well defined.

Now we estimate the velocity distribution after collisions and calculate $\langle \vec{u}_{A_C} \cdot \vec{V}_{CM} \rangle_{coll}$ and $\langle \vec{u}_{B_C} \cdot \vec{V}_{CM} \rangle_{coll}$. The theory of elastic collisions of hard-spheres demonstrates that the differential scattering cross-section in the CM-system is independent of the scattering angle. It means that if we consider the particles with established velocities \vec{v}_{A_C} , \vec{v}_{B_C} and \vec{V}_{CM} and differing only in the impact parameter, the outgoing velocities \vec{u}_{A_C} and \vec{u}_{B_C} will be distributed in space in CM-systems completely isotropically (Fig. 5). The average projec-

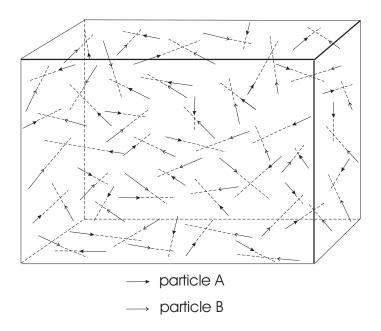


FIG. 4. The symmetry $S_1(\vec{v}_A, \vec{v}_B)$: The initial velocities of particles colliding within a time δt are uncorrelated.

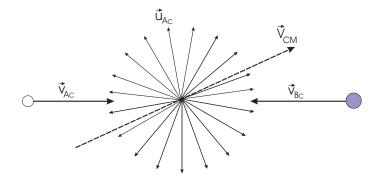


FIG. 5. Visualization of the symmetry $S_2(\vec{u}_A, \vec{u}_B)$: Many particle collisions with definite velocities \vec{v}_{A_C} and \vec{v}_{B_C} but random impact parameters yield the outgoing velocities \vec{u}_{A_C} (and \vec{u}_{B_C} – not marked in the picture) distributed isotropically in space in terms of the CM-systems connected with the colliding pairs.

tion of these velocities on the velocity \vec{V}_{CM} must then be zero: $\langle \vec{u}_{A_C} \cdot \vec{V}_{CM} \rangle_{coll} = 0$ and $\langle \vec{u}_{B_C} \cdot \vec{V}_{CM} \rangle_{coll} = 0$. The same refers to any subset of colliding within δt particles having established \vec{v}_{A_C} , \vec{v}_{B_C} and \vec{V}_{CM} . Hence, we conclude that for all colliding particles holds:

$$S_2(\vec{u}_A, \vec{u}_B): \qquad \langle \vec{u}_{A_C} \cdot \vec{V}_{CM} \rangle_{coll} = 0, \quad \langle \vec{u}_{B_C} \cdot \vec{V}_{CM} \rangle_{coll} = 0.$$
(14)

This property will be referred to as the symmetry $S_2(\vec{u}_A, \vec{u}_B)$. Now, coming back to Eq.(12) we find with help of the symmetries (13) and (14) that the change of the average energy of

colliding particles is given by the simple expression:

$$\delta \langle E_A \rangle_{coll} = M \left(\frac{m_B \langle v_B^2 \rangle_{coll}}{2} - \frac{m_A \langle v_A^2 \rangle_{coll}}{2} \right),$$

$$\delta \langle E_B \rangle_{coll} = M \left(\frac{m_A \langle v_A^2 \rangle_{coll}}{2} - \frac{m_B \langle v_B^2 \rangle_{coll}}{2} \right).$$
(15)

Note that the equality $\langle \delta E \rangle = \delta \langle E \rangle$ was used in deriving (15). If we assume²⁶ that that the particles colliding within δt are representative for the whole particles of the gas A and B (i.e. their average kinetic energy is the same as the average kinetic energy for the whole gas), then the average kinetic energy can be expressed by means of the gas temperature according to the relation $(1/2)m_A \langle v_A^2 \rangle_{coll} = (3/2)kT_A$ and $(1/2)m_B \langle v_B^2 \rangle_{coll} = (3/2)kT_B$, where k is the Boltzmann constant. In effect (15) becomes:

$$\delta \langle E_A \rangle_{coll} = \frac{3}{2} k M \left(T_B - T_A \right),$$

$$\delta \langle E_B \rangle_{coll} = \frac{3}{2} k M \left(T_A - T_B \right).$$
 (16)

Note that the mutual interactions between the particles of the same gas are unimportant because, on the basis of Eqs. (16), they depict no transfer of energy, thus could be neglected from the start. The averages in Eqs. (16) refer to the *portions* of gases that interacted within δt . To obtain the change of the average energy calculated with respect to the *whole* gas (A or B), we introduce: N – number of all particles of a given gas (N_A or N_B), δn – number of colliding within δt pairs and $n' = \delta n/\delta t$ - number of colliding pairs in a unit of time. Then, the rate of the change of the average energy for the entire gas is:

$$\frac{\delta\langle E\rangle}{\delta t} = \frac{n'}{N} \delta\langle E\rangle_{coll} \tag{17}$$

and using Eq. (16) we obtain:

$$\frac{\delta \langle E_A \rangle}{\delta t} = \frac{3}{2N_A} k M n' \left(T_B - T_A \right),$$
$$\frac{\delta \langle E_B \rangle}{\delta t} = \frac{3}{2N_B} k M n' \left(T_A - T_B \right).$$
(18)

The above-mentioned analysis carried out on the microscopic level has led us to the macroscopic time-asymmetric heat conduction equation (18). In agreement with experiment, the transfer of energy within δt is solely governed by the difference of the instantaneous temperatures T_A and T_B and proceeds with time only in one direction: the higher-temperature gas cools down and the lower-temperature gas warms up, but not vice versa. From the theoretical point of view, this is a very non-trivial result. We also notice that the identification of the temperature with the average energy of particles acquires here an additional justification. According to the experimental definition of temperature, it is a quantity that is the same for two bodies in contact and in the state of equilibrium (defined as zero flux of energy). This fact is precisely reproduced by our Eqs. (18). There is no energy transfer if the temperatures *understood as the average kinetic energies* are equal.

To express the achieved time-asymmetry in a concise and straightforward manner, we define an H function as follows:

$$H = N_A \langle E_A \rangle \ln \langle E_A \rangle + N_B \langle E_B \rangle \ln \langle E_B \rangle.$$
⁽¹⁹⁾

Its time derivative is given as:

$$\frac{\delta H}{\delta t} = N_A \frac{\delta \langle E_A \rangle}{\delta t} \ln \langle E_A \rangle + N_B \frac{\delta \langle E_B \rangle}{\delta t} \ln \langle E_B \rangle, \qquad (20)$$

where we have used the following from Eqs. (18) relation: $N_A \frac{\delta \langle E_A \rangle}{\delta t} + N_B \frac{\delta \langle E_B \rangle}{\delta t} = 0$, which is, of course, the energy conservation law. Now, using explicitly Eqs. (18), we get:

$$\frac{\delta H}{\delta t} = \frac{3}{2} k M n' \ln\left(\frac{T_A}{T_B}\right) (T_B - T_A).$$
(21)

It is evident that for any instantaneous temperatures T_A and T_B :

$$\frac{\delta H}{\delta t} \le 0 \tag{22}$$

and equality holds only when the gas temperatures are equal. The H function changes monotonically with time and may be used to represent the one-time-direction macroscopic evolution of our statistical system. We then arrive at the Boltzmann type H-theorem which is expressed here in terms of the instantaneous temperatures of gases.

III. ORIGIN OF THE TIME ARROW

It is intriguing as to how the time-asymmetry was introduced into our reasoning so that it led us to the results (18) and (22). So far, we have considered time-symmetric collisions and no choice between onward and backward collisions has been explicitly made. It appears however that the time arrow was implicitly brought in by the statistical assumptions we named the symmetries S_1 and S_2 defined in (13) and (14), respectively. Namely, it should be noticed that the symmetry S_1 is ascribed to the *incoming* velocities, $S_1(\vec{v}_A, \vec{v}_B)$, and the symmetry S_2 refers to the *outgoing* velocities, $S_2(\vec{u}_A, \vec{u}_B)$. Additionally, what is the most important, the symmetries S_1 and S_2 are *incompatible* when the temperatures T_A and T_B are different. This incompatibility (which is proved in Appendix) means that the two symmetries cannot be fulfilled at the same time by one and the same set of the velocity vectors. So that, if the initial velocities \vec{v}_A and \vec{v}_B fulfill the symmetry $S_1(\vec{v}_A, \vec{v}_B)$, they at the same time do not undergo the symmetry $S_2(\vec{v}_A, \vec{v}_B)$, i.e. $\langle \vec{v}_{A_C} \cdot \vec{V}_{CM} \rangle_{coll} \neq 0$ and $\langle \vec{v}_{B_C} \cdot \vec{V}_{CM} \rangle_{coll} \neq 0$. Similarly, as the final velocities \vec{u}_A and \vec{u}_B satisfy the symmetry $S_2(\vec{u}_A, \vec{u}_B)$, they do not exhibit the symmetry $S_1(\vec{u}_A, \vec{u}_B)$ in the sense that $\langle \vec{u}_A \cdot \vec{u}_B \rangle_{coll} \neq 0$. In brief,

$$S_1(\vec{v}_A, \vec{v}_B) \Leftrightarrow \neg S_2(\vec{v}_A, \vec{v}_B), \qquad S_2(\vec{u}_A, \vec{u}_B) \Leftrightarrow \neg S_1(\vec{u}_A, \vec{u}_B).$$
(23)

Now, imagine that we reverse in time the just considered statistical process of energy exchange between the two gases. Then, at any time interval δt , we deal with exactly the same but time-reversed collisions processes proceeding according to the schema:

$$(-\vec{u}_A, -\vec{u}_B) \to (-\vec{v}_A, -\vec{v}_B).$$

The initial velocities have become the final ones and the originally outgoing velocities are now the incoming ones. The whole process is time reversed so that the energy transfer now proceeds in the opposite direction: energy flows from the gas with lower-temperature to the higher-temperature one. So the question arises: why such a process in fact never happens?

First we must notice that the time-reversed velocities $(-\vec{v}_A, -\vec{v}_B)$ and $(-\vec{u}_A, -\vec{u}_B)$ satisfy the same symmetries as the original velocities do because the *time*-reversal does not influence the *spatial* symmetries S_1 and S_2 . It means that the symmetry $S_1(-\vec{v}_A, -\vec{v}_B)$ (i.e. that $\langle (-\vec{v}_A) \cdot (-\vec{v}_B) \rangle_{coll} = 0$) and the symmetry $S_2(-\vec{u}_A, -\vec{u}_B)$, which signifies that $\langle (-\vec{u}_{A_C}) \cdot (-\vec{V}_{CM}) \rangle_{coll} = 0$, $\langle (-\vec{u}_{B_C}) \cdot (-\vec{V}_{CM}) \rangle_{coll} = 0$, are obviously valid. It also follows that the incompatibility relations (23) are correct for the time-reversed velocities as well:

$$S_1(-\vec{v}_A, -\vec{v}_B) \Leftrightarrow \neg S_2(-\vec{v}_A, -\vec{v}_B), \qquad S_2(-\vec{u}_A, -\vec{u}_B) \Leftrightarrow \neg S_1(-\vec{u}_A, -\vec{u}_B).$$
(24)

Therefore, in the time reversed collisions, the "initial" velocities $(-\vec{u}_A, -\vec{u}_B)$ do not fulfill the symmetry S_1 , i.e. they exhibit a correlation:

$$\neg S_1(-\vec{u}_A, -\vec{u}_B): \qquad \langle (-\vec{u}_A) \cdot (-\vec{u}_B) \rangle_{coll} \neq 0.$$
(25)

However, such a correlation is regarded as very improbable for the incoming velocities of randomly moving particles. Here, we find the first reason why the considered time-reversed process never occurs. Similarly, according to (24), in the time reversed collisions the "final" velocities $(-\vec{v}_A, -\vec{v}_B)$ do not realize the symmetry S_2 , which means that the velocities $(-\vec{v}_{A_C}, -\vec{v}_{B_C})$ are not isotropically distributed in space in CM-systems:

$$\neg S_2(-\vec{v}_A, -\vec{v}_B): \quad \langle (-\vec{v}_{A_C}) \cdot (-\vec{V}_{CM}) \rangle_{coll} \neq 0, \quad \langle (-\vec{v}_{B_C}) \cdot (-\vec{V}_{CM}) \rangle_{coll} \neq 0.$$
(26)

This however is in contradiction with the scattering cross-section property for the hard spheres collisions with random impact parameters. Again, the time-reversed collisions appear to exhibit behavior that is statistically very specific and cannot be expected for the random motion of particles.

In summary, in the statistical system of two mixed gases, the *typical* symmetry for the incoming velocities is the symmetry S_1 and for the outgoing ones it is the qualitatively different symmetry S_2 . Such an assumption has led us to the experimentally confirmed result for the energy flow (18) and the time asymmetric behavior of the H function (22). For the time-reversed process, the roles of the symmetries would have to be exchanged: the initial one would be S_2 and the final one S_1 . This, however, cannot happen in realistic system of randomly moving objects. If the initial symmetry was the symmetry S_2 , it would mean that the incoming velocities are correlated (the symmetry S_1 broken), which is highly improbable. Similarly, if the final symmetry was S_1 , it would be equivalent to anisotropic distribution of the outgoing velocities in CM-systems (the symmetry S_2 broken), which is unusual for randomly moving particles. In conclusion, we have made implicitly some important selection by assuming that the symmetries in our system change in time according to the order $S_1 \rightarrow S_2$. We have discarded the (dynamically acceptable) microstates for which the order of the symmetries is inversed. This choice, we have made for statistical reasons, has ended up in the time-asymmetric final results (18) and (22).

One may ask, what happens to the symmetry S_2 acquired by the particles due to collisions within the time interval δt . Because in the consecutive time interval quite a *new* representative subset of particles is chosen for the next collisions, the *memory* about the acquired earlier symmetry S_2 is lost. This new subset of particles again possesses before the collisions the initial symmetry S_1 (not S_2). Next, within the new time interval δt , the symmetry S_1 is changed into the symmetry S_2 . And so on for the subsequent intervals δt_i and new subsets of colliding particles:

$$S_1 \xrightarrow{\delta t_1} S_2 \wr S_1 \xrightarrow{\delta t_2} S_2 \wr S_1 \xrightarrow{\delta t_3} S_2 \dots$$

It is interesting to notice that in *equilibrium* the symmetries S_1 and S_2 are *compatible*. Actually, if $T_A = T_B$ and the typical symmetries $S_1(\vec{v}_A, \vec{v}_B)$ and $S_2(\vec{u}_A, \vec{u}_B)$ are valid, then from Eqs (29) and (34) follows that:

$$\langle \vec{v}_{AC} \cdot \vec{V}_{CM} \rangle_{coll} = \langle \vec{v}_A \cdot \vec{v}_B \rangle_{coll} = 0,$$

$$\langle \vec{v}_{BC} \cdot \vec{V}_{CM} \rangle_{coll} = \langle \vec{v}_A \cdot \vec{v}_B \rangle_{coll} = 0,$$

$$\langle \vec{u}_{AC} \cdot \vec{V}_{CM} \rangle_{coll} = \langle \vec{u}_A \cdot \vec{u}_B \rangle_{coll} = 0,$$

$$\langle \vec{u}_{BC} \cdot \vec{V}_{CM} \rangle_{coll} = \langle \vec{u}_A \cdot \vec{u}_B \rangle_{coll} = 0.$$

$$(27)$$

We observe that in equilibrium, the initial and the final velocities undergo both the symmetry S_1 and the symmetry S_2 . So, the roles of the incoming and the outgoing particles may be plausibly exchanged and the time-reversed evolution is equally typical as the original one. Both these behaviors are macroscopically indistinguishable and provide the same, equal to zero, transfer of energy between the gases.

Finally, we notice that in our reasoning, we have applied a kind of "coarse-graining" with respect to the time. To expect that the subset of particles colliding within δt is representative for the entire gas, so that we can identify their average energy with the gas temperature, and that the averages defining the symmetries $S_1(\vec{v}_A, \vec{v}_B)$ and $S_2(\vec{u}_A, \vec{u}_B)$ are actually zero (or very close to zero), we have to chose the time interval δt sufficiently large to ensure we deal with many collisions. If the time interval δt was too small, the anti-thermodynamic behavior (i.e. fluctuations consisting in the heat transfer from the colder gas to the hotter one) within such a short time-scale would be very probable. In this case, Eq. (12) averaged over the colliding particles may give any sign of the average energy change because the averages $\langle \vec{v}_A \cdot \vec{v}_B \rangle_{coll}$, $\langle \vec{u}_{A_C} \cdot \vec{V}_{CM} \rangle_{coll}$ and $\langle \vec{u}_{B_C} \cdot \vec{V}_{CM} \rangle_{coll}$ are not necessary equal to zero and it is very probable that the average energies of the colliding particles do not represent the temperature of gasses.

IV. NUMERICAL SIMULATION

To demonstrate the behavior of the system at different time-scales, we have made a numerical simulation. Averaging Eq. (12) one obtains the general expression for the change

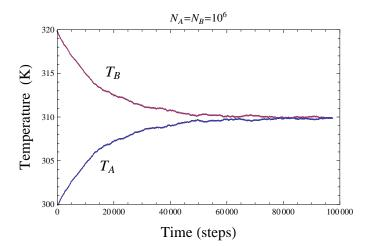


FIG. 6. The time evolution of the temperature for the gases A and B obtained with the simulation, on the basis of Eqs. (28).

of the average energy of the entire gas A and B where no symmetries are imposed on the velocity distributions:

$$\delta \langle E_A \rangle = \frac{\delta n}{N_A} \left[M \left(\frac{1}{2} m_B \langle v_B^2 \rangle_{coll} - \frac{1}{2} m_A \langle v_A^2 \rangle_{coll} \right) + \bar{M} \langle \vec{v}_A \cdot \vec{v}_B \rangle_{coll} + m_A \langle \vec{u}_{A_C} \cdot \vec{V}_{CM} \rangle_{coll} \right],$$

$$\delta \langle E_B \rangle = \frac{\delta n}{N_B} \left[M \left(\frac{1}{2} m_A \langle v_A^2 \rangle_{coll} - \frac{1}{2} m_B \langle v_B^2 \rangle_{coll} \right) - \bar{M} \langle \vec{v}_A \cdot \vec{v}_B \rangle_{coll} + m_B \langle \vec{u}_{B_C} \cdot \vec{V}_{CM} \rangle_{coll} \right] (28)$$

At each step of the numerical procedure δn pairs of velocities (\vec{v}_A, \vec{v}_B) are chosen at random from a set of vectors having a definite distribution (especially a definite average magnitude) different for the gas A and for the gas B. We have applied the Maxwell distribution. Then for each velocity the magnitude of \vec{v}_{A_C} and \vec{v}_{B_C} is calculated and a direction of $\vec{u}_{A_C} = \vec{v}_{A_C}$ and $\vec{u}_{B_C} = \vec{v}_{B_C}$ is randomly selected. In this way we get data representing δn collisions proceeding within a time δt and the respective change of the average energy can be calculated according to Eqs. (28). Before the next step is accomplished, distribution of the velocities in the set from which the velocities (\vec{v}_A, \vec{v}_B) are now to be selected is appropriately modified by taking into account the result of the previous step that has influenced the average kinetic energy in a given gas. The simulation was made for $N = N_A = N_B = 10^6$ particles. The ratio $m_A/m_B = 1/4$ and the initial temperatures are $T_A = 300$ K and $T_B = 320$ K. The result showing the time dependence of the average energy (expressed in terms of temperature) obtained from (28) is shown in Fig. 6. For details showing how the evolution proceeds at different time-scales, the simulation was performed for different numbers of collisions δn ascribed to each simulation step. We assume that $\delta n \sim \delta t$ so that the number δn imitates the length of the time-interval δt . To spot the difference, we magnified the plot in Fig. 6. An enlarged part of the plots for T_A for different values of δn is shown in Fig. 7. As can be seen, the more collisions δn is taken in the simulation step (i.e. the longer is the time step δt), the rarer we encounter the anti-thermodynamic behavior when within the step the colder gas A cools down. Such an anti-thermodynamic behavior is frequent for small samples of colliding pairs (i.e. within short δt), which reflects the fact that the symmetries $S_1(\vec{v}_A, \vec{v}_B)$ and $S_2(\vec{u}_A, \vec{u}_B)$ are not satisfied for small subsets of particles and the difference of the average kinetic energies on the right side of Eqs. (28) may be arbitrary, i.e. not determined by the gas temperatures. Therefore, the simulation confirms that the one-timedirectional evolution of our system proceeds only for "coarse-grained" time, when the time interval δt is regarded as sufficiently large, so that $\delta H/\delta t$ in Eq. (22) represents rather a ratio of finite quantities than a derivative.

V. CONCLUSIONS

We have shown some details regarding the evolution of microstates of real statistical system. At the single microstate level, it has been demonstrated as to why the development of the statistical system proceeds in one direction of the time. We have pointed out that a *statistical constraint* is imposed on typical single microstate and governs its evolution. This constraint is the property that the velocities of the particles interacting within a sufficiently large interval δt have before collisions the symmetry S_1 and the qualitatively different symmetry S_2 after collisions. In other words, the typical microscopic state of our system moves in the phase space along such a path for which the average $\langle \vec{v}_A \cdot \vec{v}_B \rangle_{coll}$ for the initial velocities and the averages $\langle \vec{u}_{A_C} \cdot \vec{V}_{CM} \rangle_{coll}$, $\langle \vec{u}_{B_C} \cdot \vec{V}_{CM} \rangle_{coll}$ for the final velocities give zero when calculated over the set of colliding within the time δt particles. The timereversed microstates are improbable because they require a breakdown of the symmetries S_1 and S_2 for the incoming and outgoing velocities, respectively. Although for many models proposed in the literature, the development of macroscopic quantities (density, energy, etc.) toward equilibrium was clearly demonstrated, so far, to our knowledge, no general analytical determinant controlling, at any moment, the evolution of the typical non-equilibrium microstate of realistic statistical system was provided. We believe that our work delivers some insight enabling a better understanding how the macroscopic time arrow emerges from the

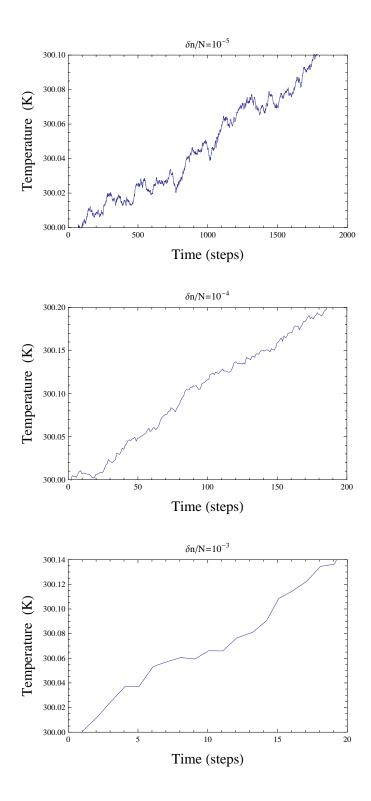


FIG. 7. The enlarged plots of the time evolution of the temperature for the gas A made for different numbers of collisions δn in a single simulation step. All plots refer to the same time period realized in different amount of steps, depending on δn .

microscopic conditions suffered by particles. Especially, it demonstrates why the innocuous reversal of particles velocities leads to very improbable velocity distribution that is never realized in normal situations.

VI. APPENDIX

To show that the symmetries S_1 and S_2 are incompatible one has to express \vec{v}_{A_C} , \vec{v}_{B_C} and \vec{V}_{CM} by \vec{v}_A , \vec{v}_B and gets:

$$m_A \langle \vec{v}_{A_C} \cdot \vec{V}_{CM} \rangle_{coll} = \frac{3}{2} k M \left(T_A - T_B \right) - \bar{M} \langle \vec{v}_A \cdot \vec{v}_B \rangle_{coll},$$

$$m_B \langle \vec{v}_{B_C} \cdot \vec{V}_{CM} \rangle_{coll} = \frac{3}{2} k M \left(T_B - T_A \right) + \bar{M} \langle \vec{v}_A \cdot \vec{v}_B \rangle_{coll}.$$
(29)

It is clear that as long as $T_A \neq T_B$, if $\langle \vec{v}_A \cdot \vec{v}_B \rangle_{coll} = 0$ (the symmetry $S_1(\vec{v}_A, \vec{v}_B)$ holds) the left side of (29) cannot be equal to zero, i.e. the symmetry $S_2(\vec{v}_A, \vec{v}_B)$ is broken.

The proof for the final velocities requires a bit more effort. Using the definitions $\vec{u}_{A_C} = m_B(\vec{u}_A - \vec{u}_B)/(m_A + m_B)$, $\vec{u}_{B_C} = m_A(\vec{u}_B - \vec{u}_A)/(m_A + m_B)$ and $\vec{V}_{CM} = (m_A\vec{u}_A + m_B\vec{u}_B)/(m_A + m_B)$ we have:

$$m_A \langle \vec{u}_{A_C} \cdot \vec{V}_{CM} \rangle_{coll} = M(E'_A - E'_B) - \bar{M} \langle \vec{u}_A \cdot \vec{u}_B \rangle_{coll}, \tag{30}$$

$$m_B \langle \vec{u}_{B_C} \cdot \vec{V}_{CM} \rangle_{coll} = M(E'_B - E'_A) + \bar{M} \langle \vec{u}_A \cdot \vec{u}_B \rangle_{coll}, \tag{31}$$

where $E'_A = 1/2m_A \langle u_A^2 \rangle_{coll}$ and $E'_B = 1/2m_B \langle u_B^2 \rangle_{coll}$. Note that we cannot identify E'_A and E'_B with the average energy of the whole gases (the subset of particles that just collided within the time interval δt is no longer representative for the whole gas) and then the instantaneous temperatures cannot be introduced at this stage. But using Eqs (31) the relations (12) can be written as:

$$E'_{A} - E_{A} = M(E_{B} - E_{A}) + \bar{M} \langle \vec{v}_{A} \cdot \vec{v}_{B} \rangle_{coll} + M (E'_{A} - E'_{B}) - \bar{M} \langle \vec{u}_{A} \cdot \vec{u}_{B} \rangle_{coll},$$

$$E'_{B} - E_{B} = M(E_{A} - E_{B}) - \bar{M} \langle \vec{v}_{A} \cdot \vec{v}_{B} \rangle_{coll} + M (E'_{B} - E'_{A}) + \bar{M} \langle \vec{u}_{A} \cdot \vec{u}_{B} \rangle_{coll}, \quad (32)$$

where $E_A = m_A \langle v_A^2/2 \rangle = 3/2kT_A$ and $E_B = m_B \langle v_B^2/2 \rangle = 3/2kT_B$. After simple calculations we get from the last equations that:

$$E'_{A} - E'_{B} = E_{A} - E_{B} - \frac{2\bar{M}}{1 - 2M} \langle \vec{u}_{A} \cdot \vec{u}_{B} \rangle_{coll} + \frac{2\bar{M}}{1 - 2M} \langle \vec{v}_{A} \cdot \vec{v}_{B} \rangle_{coll}.$$
 (33)

Inserting it into Eqs (31) we get:

$$m_A \langle \vec{u}_{A_C} \cdot \vec{V}_{CM} \rangle_{coll} = \frac{3}{2} k M \left(T_A - T_B \right) + \frac{2M\bar{M}}{1-2M} \langle \vec{v}_A \cdot \vec{v}_B \rangle_{coll} - \frac{\bar{M}}{1-2M} \langle \vec{u}_A \cdot \vec{u}_B \rangle_{coll},$$

$$m_B \langle \vec{u}_{B_C} \cdot \vec{V}_{CM} \rangle_{coll} = \frac{3}{2} k M \left(T_B - T_A \right) - \frac{2M\bar{M}}{1-2M} \langle \vec{v}_A \cdot \vec{v}_B \rangle_{coll} + \frac{\bar{M}}{1-2M} \langle \vec{u}_A \cdot \vec{u}_B \rangle_{coll},$$
(34)

It is clear that if $T_A \neq T_B$ and the symmetries $S_1(\vec{v}_A, \vec{v}_B)$ and $S_2(\vec{u}_{A_C}, \vec{u}_{B_C})$ are valid, then $\langle \vec{u}_A \cdot \vec{u}_B \rangle_{coll} \neq 0$, i.e. the symmetry $S_1(\vec{u}_A, \vec{u}_B)$ is broken.

ACKNOWLEDGMENTS

I wish to thank P. Prawda for inspiration to elaborate the problem of the thermodynamic time arrow, which resulted in this presentation. I am grateful to the anonymous reviewers for their constructive remarks and suggestions that allowed us to present some issues more clearly and adequately.

- ¹ L. Boltzmann, "On Certain Questions of the Theory of Gases," Nature (London) **51**, 413-415 (1895).
- ² J. Loschmidt, "Über das Wärmegleichgewicht eines Systems von Körpern mit Rücksicht auf die Schwere," Wien Ber. **73**, 139 (1876); *ibid.* **75**, 67-73 (1877).
- ³ J. Lebowitz, "Boltzmann's Entropy and Time's Arrow," Phys. Today 46, 32-38 (1993).
- ⁴ L. Boltzmann, "Weitere Studien über Wärmegleichgewicht unter Gasmolekülen (H-Theorem),"
 Wien Ber. 66, 275-370 (1872).
- ⁵ M. Kac, Some Stochastic Problems in Physics and Mathematics (Magnolia Petroleum Company, 1957), Sec. I.
- ⁶ P. and T. Ehrenfests, *The Conceptual Foundations of the Statistical Approach in Mechanics* (Cornell University Press, 1959), pp. 10-13.
- ⁷ J. Lebowitz, H Spohn, "Transport properties of the Lorentz gas: Fourier's law," J. Stat. Phys. 19, 633-654 (1978).
- ⁸ J. Lebowitz, H Spohn, "Steady state self-diffusion at low density," J. Stat. Phys. 29, 39-55 (1982).

- ⁹ J. Lebowitz, "Macroscopic laws, microscopic dynamics, time's arrow and Boltzmann's entropy," Physica A **194**, 1-27 (1993).
- ¹⁰ P. and T. Ehrenfest, "Über zwei bekannte Einwände gegen das Boltzmannsche H-Theorem," Phys. Z. 8, 311-314 (1907).
- ¹¹ V. Ambegaokar, A. A. Clerk, "Entropy and time," Am. J. Phys. **67**, 1068-1073 (1999).
- ¹² M. Kac, Probability and Related Topics in Physical Sciences (Interscience Publishers, Inc., New York, 1959), pp. 73-80.
- ¹³ R. Metzler, W. Kinzel, I. Kanter, "On time's arrow in Ehrenfest models with reversible deterministic dynamics," J. Phys. A 34, 317 (2001).
- ¹⁴ H. D. Zeh, The Physical Basis of the Direction of Time (Springer-Verlag, 2001), p. 45.
- ¹⁵ J. Lebowitz, "Microscopic origins of irreversible macroscopic behavior," Physica A 263, 516-527 (1999).
- ¹⁶ H. Price, *Time's Arrow and Archimedes' Point* (Oxford University Press, Oxford 1996).
- ¹⁷ I. Prigogine, "Laws of nature, probability and time symmetry breaking," Physica A 263, 528-539 (1999).
- ¹⁸ A. C. Elitzur, S. Dolev, "Black-hole uncertainty entails all intrinsic time arrow: A note on the Hawking-Penrose controversy," Phys. Lett. A **251**, 89-94 (1999).
- ¹⁹ K. Rębilas, "Does indeterminism really yield the time arrow? A comment on A.C. Elitzur and S. Dolev [Phys. Lett. A 251 (1999) 89]," Phys. Lett. A 266, 266-267 (2000).
- ²⁰ R. H. Swendsen, "Explaining irreversibility," Am. J. Phys. **76**, 643-648 (2008).
- ²¹ F. C. Pérez-Cárdenas, "Thermal noise and the emergence of the arrow of time: A simple model," Am. J. Phys. 77, 451-457 (2009).
- ²² B. L. Holian, W. G. Hoover, H. A. Posch, "Resolution of Loschmidt's Paradox: The Origin of Irreversible Behavior in Reversible Atomistic Dynamics," Phys. Rev. Lett. 59, 10-13 (1987).
- ²³ D. J. Evans, D. J. Searles, "The Fluctuation Theorem," Adv. Phys. **51**, 1529-1585 (2002).
- ²⁴ Ch. Kittel, W. D. Knight, M. A. Ruderman, *Mechanics* (McGraw-Hill Book Company, New York, 1965), Sec. 6.
- ²⁵ R. P. Feynman, R. B. Leighton, M. Sands, *The Feynman lectures on physics* (Addison-Wesley Company, Massachusetts 1963), Vol. I, Chapter 39.
- ²⁶ In fact it is enough to assume that the colliding particles are representative in a weaker sense. If one compares the temperatures T_A^{coll} and T_B^{coll} of the *colliding* particles, it is reasonable to

expect that they are mutually in the same relation as the temperatures T_A and T_B of the whole gases are. We mean that if $T_A > T_B$ ($T_A < T_B$), then also $T_A^{coll} > T_B^{coll}$ ($T_A^{coll} < T_B^{coll}$), and similarly for the equality relation. In other words, at any moment during the system evolution the difference $T_A^{coll} - T_B^{coll}$ can be expressed as $T_A^{coll} - T_B^{coll} = \alpha(T_A - T_B)$, where α is a positive coefficient and in general may depend on time. Using this assumption one should correct all the equations containing the difference $T_A - T_B$ by replacing it by $\alpha(T_A - T_B)$. This however has no impact on our results.