# WARM JUPITERS NEED CLOSE "FRIENDS" FOR HIGH-ECCENTRICITY MIGRATION – A STRINGENT UPPER LIMIT ON THE PERTURBER'S SEPARATION

Subo  $Dong^{1,2}$ , Boaz  $Katz^{2,3,4}$ , and Aristotle Socrates<sup>2,3</sup>

Draft version August 7, 2018

## ABSTRACT

We propose a stringent observational test on the formation of warm Jupiters (gas-giant planets with  $10 d \leq P \leq 100 d$ ) by high-eccentricity (high-e) migration mechanisms. Unlike hot Jupiters, the majority of observed warm Jupiters have pericenter distances too large to allow efficient tidal dissipation to induce migration. To access the close pericenter required for migration during a Kozai-Lidov cycle, they must be accompanied by a strong enough perturber to overcome the precession caused by General Relativity (GR), placing a strong upper limit on the perturber's separation. For a warm Jupiter at  $a \sim 0.2$ AU, a Jupiter-mass (solar-mass) perturber is required to be  $\lesssim 3$ AU ( $\lesssim 30$ AU) and can be identified observationally. Among warm Jupiters detected by Radial Velocities (RV),  $\gtrsim 50\%$  (5 out of 9) with large eccentricities ( $e \gtrsim 0.4$ ) have known Jovian companions satisfying this necessary condition for high-e migration. In contrast,  $\leq 20\%$  (3 out of 17) of the low-e ( $e \leq 0.2$ ) warm Jupiters have detected additional Jovian companions, suggesting that high-*e* migration with planetary perturbers may not be the dominant formation channel. Complete, long-term RV follow-ups of the warm-Jupiter population will allow a firm upper limit to be put on the fraction of these planets formed by high-e migration. Transiting warm Jupiters showing spin-orbit misalignments will be interesting to apply our test. If the misalignments are solely due to high-*e* migration as commonly suggested, we expect that the majority of warm Jupiters with low- $e \ (e \lesssim 0.2)$  are not misaligned, in contrast with low-*e* hot Jupiters.

### 1. INTRODUCTION

The origin of warm Jupiters (gas giants with period 10 d < P < 100 d) presents a similar puzzle to that of hot Jupiters ( $P \leq 10 d$ ) – neither populations can form *in-situ* according to popular theories of planet formation – yet much less attention has been paid to the former.

Rossiter-Mclaughlin measurements reveal that a considerable fraction of transiting hot Jupiters have orbits misaligned with host star spin axes (e.g. Winn et al. 2010; Triaud et al. 2010), which provide indirect support to high-eccentricity migration mechanisms (Rasio & Ford 1996; Wu & Murray 2003; Fabrycky & Tremaine 2007; Wu & Lithwick 2011; Socrates et al. 2012). These high-*e* mechanisms involve the initial excitation of hot Jupiter progenitors at a few AU to very high eccentricity due to gravitational perturbations by additional objects in the system. The excitation is then followed by successive close pericenter passages ( $r_p \leq 0.05$ AU) that drain the orbital energy via tidal dissipation. The hot Jupiter progenitors eventually become hot Jupiters at a < 0.1AU.

The majority of known warm Jupiters are sufficiently distant from their hosts ( $a_f = a(1-e^2) > 0.1$ AU) to forbid efficient tidal dissipation, due to the strong distance dependence of tidal effects. However, if the orbital eccentricity of a warm Jupiter is experiencing Kozai-Lidov oscillations due to an external perturber (Holman et al. 1997; Takeda & Rasio 2005), then it may be presently at

the low-*e* stage in the cycles and over a secular timescale, reach an eccentricity high enough for tidal dissipation to cause significant migration (e.g., Wu & Lithwick 2011). A schematic illustration of such a high-*e* migration scenario is shown in Fig 1 (red solid line). Warm Jupiters detected by RV are shown in dots in Fig 1. within the black dashed lines. We define Jovian planets to have minimum mass  $M_p \sin i > 0.3 M_{\text{Jup}}$  and set an upper limit in semi-major axis of 0.5 AU for warm Jupiters. This upper bound is well below the theoretical "snow line" of *in-situ* core-accretion formation at about 2.5 - 3AU for solar-type stars (e.g., Kennedy & Kenyon 2008) and the observed "jump" in the a distribution of giant planets at  $\sim$  1AU (e.g., Wright et al. 2009). In planet-planet scattering, a Jupiter can migrate without tidal dissipation by factor of  $\sim 2$  if another Jupiter is ejected (Rasio & Ford 1996), and our upper bound in distance is set to disfavor such a process.

We discuss a stringent observational constraint on warm Jupiter formation via high-e migration – they must be accompanied by close, easily observable perturbers. These close pertubers are strong enough to overcome the precession caused by General Relativity (GR) to reach close enough periapses for effective tidal dissipation within Kozai-Lidov cycles. In contrast, high-e migration for hot Jupiters does not subject to such a stringent constraint on perturbers. Hot Jupiter progenitors can be excited to close periapses at their initial, relatively large semi-major axes with distant perturbers, and throughout the subsequent migration, their periapses may keep close enough for tidal dissipation. Hot Jupiters formed by high-e migration can thus have distant perturbers that are difficult to detect.

<sup>&</sup>lt;sup>1</sup> Kavli Institute for Astronomy and Astrophysics, Peking University, Yi He Yuan Road 5, Hai Dian District, Beijing 100871, China

 $<sup>^2</sup>$  Institute for Advanced Study, 1 Einstein Dr., Princeton, NJ 08540, USA

<sup>&</sup>lt;sup>3</sup> John N. Bahcall Fellow

<sup>&</sup>lt;sup>4</sup> Einstein Fellow

# 2. PERTURBER CONSTRAINTS ON WARM-JUPITER HIGH-E MIGRATION

We derive below a lower limit on the perturber strength for warm-Jupiter in high-*e* migration due to tidal dissipation. We adopt a conservative criterion that tidal dissipation may operate when a Jovian planet reaches  $a_{\rm f} = a(1 - e^2) < 0.1$  AU. Observationally, the eccentricities of Jovian planets circularize at  $a_{\rm f} \sim 0.06$  AU (e.g., Socrates et al. 2012). Given that tidal dissipation has strong dependence on planet-star separation, it is safe to assume that tidal dissipation ceases to be efficient when  $a_{\rm f} > a_{\rm f,crit} = 0.1$  AU. We stress that the criterion presented below is a necessary but not an adequate condition for high-*e* migration. Without satisfying the criterion, the migration cannot occur, while fulfilling this requirement does not guarantee migration.

Consider a warm Jupiter with mass  $M_p$  at semi-major axis a and eccentricity  $e_0$  orbiting a star with mass Maccompanied by a perturber of mass  $M_{per}$  at  $a_{per}$  and  $e_{per}$ . The criterion is to require the warm Jupiter to reach  $a(1 - e^2) < a_{f,crit} = 0.1$ AU during Kozai-Lidov oscillation (see Fig. 2 for an example). At a given a, the amplitude of Kozai-Lidov oscillation in eccentricity is limited by sources of precession other than those induced by the perturber and is insensitive to tidal dissipation. At  $a_f \sim 0.1$ AU, the precessions due to tides and the rotating bulge of the host are negligible compared to GR for typical hosts. Below we consider the Kozai-Lidov oscillation at the warm Jupiter's current a due to the gravitational perturbation and GR precession. We ignore tidal dissipation and precession.

An analytical constraint is derived under the simplest assumptions: (1) quadrupole approximation in perturbing potential (2) the warm Jupiter treated as test particle (3) the equation of motion is averaged over outer and inner orbits ("double-averaging"). We show below with numerical simulations that these are excellent approximations in deriving this constraint. Under these approximations, the following is a constant: (e.g., Fabrycky & Tremaine 2007),

$$e^{2}(2-5\sin^{2}i\sin^{2}\omega) + \frac{\epsilon_{\rm GR}}{\sqrt{1-e^{2}}} = \text{const},\qquad(1)$$

where

$$\epsilon_{\rm GR} = \frac{8GM^2 b_{\rm per}^3}{c^2 a^4 M_{\rm per}} \\ \approx 1.3 \left(\frac{M}{M_{\odot}}\right)^2 \left(\frac{a}{0.2 \rm AU}\right)^{-4} \left(\frac{M_{\rm per}}{M_{\odot}}\right)^{-1} \left(\frac{b_{\rm per}}{30 \rm AU}\right)^3 \\ \approx 1.4 \left(\frac{M}{M_{\odot}}\right)^2 \left(\frac{a}{0.2 \rm AU}\right)^{-4} \left(\frac{M_{\rm per}}{M_{\rm Jup}}\right)^{-1} \left(\frac{b_{\rm per}}{3 \rm AU}\right)^3$$
(2)

represents the relative strength of GR compared to the perturber, *i* is the planet-pertuber mutual inclination,  $\omega$  is planet's argument of pericenter, and  $b_{\rm per} = a_{\rm per}(1 - e_{\rm per}^2)^{1/2}$  is perturber's semi-minor axis.

From Eq. (1), to reach an eccentricity e from  $e_0$ , the following criterion must be satisfied regardless of the values of i and  $\omega$ ,

$$\epsilon_{\rm GR}\left(\frac{1}{\sqrt{1-e^2}}-\frac{1}{\sqrt{1-e_0^2}}\right) < 2e_0^2+3e^2.$$
 (3)

We then put a lower limit on the "strength" of the perturber to reach  $a(1-e^2) < a_{\rm f,crit}$  (and an upper limit on the separation ratio between the perturber and the warm Jupiter),

$$\frac{b_{\text{per}}}{a} < \left(\frac{8GM}{c^2 a}\right)^{-1/3} \left(\frac{M}{M_{\text{per}}}\right)^{-1/3} \times \left[2e_0^2 + 3\left(1 - \frac{a_{\text{f,crit}}}{a}\right)\right]^{1/3} \left(\sqrt{\frac{a}{a_{\text{f,crit}}}} - \frac{1}{\sqrt{1 - e_0^2}}\right)^{-1/3} (4)$$

Fig.3 shows the constraints on  $b_{\text{per}}$  for  $M_{\text{per}} = M_{\odot}$  and  $M_{\text{per}} = M_{\text{Jup}}$  in the upper and lower panels respectively, derived from Eq. 4 for  $a_{\text{f,crit}} = 0.1 \text{AU}$ . The blue lines from above to below are for  $e_0 = 0.5, 0.3, 0.0$ , respectively  $(e_0 = 0.3 \text{ in dashed lines while others in solid lines})$ .

Recently, it was realized that corrections due to various approximations above may lead to significant effects in several scenarios (e.g. Ford et al. 2000; Naoz et al. 2011; Katz et al. 2011; Lithwick & Naoz 2011; Katz & Dong 2012).

We show that the analytic constraint given by Eq. 4 are not affected by the inaccuracies of the adopted approximations using numerical integrations without these approximations. The effects of the quadrupole and test particle approximations are studied by performing 20000 simulations (10000 for  $M_{\rm per} = M_{\odot}$  and 10000 for  $M_{\rm per} = M_{\rm Jup}$ ). These simulations employ the double averaged approximation but include the octupole term and are not restricted to the test particle approximation. The warm Jupiters have  $e_0 = 0.3$  and a uniformly distributed (randomly) between 0.15 and 0.5AU. The eccentricities of the outer perturbers are uniformly distributed within 0-0.5. The ratio  $b_{per}/a$  are uniformly distributed within 100 - 300 (10 - 30) for solar-mass (Jupiter-mass) perturbers. The orbital orientations of the outer and inner orbits are randomly distributed isotropically. All runs were integrated to 5 Gyrs. The results are shown in Fig 3. The integrations in which the warm Jupiter reaches  $a(1-e^2) < a_{\rm f,crit} = 0.1 \text{AU}$  are plotted as red dots and others in black. The analytical constraint given by Eq. 4 for the appropriate eccentricity  $e_0 = 0.3$  (dashed blue lines) accurately traces the border of required perturbers for achieving the required eccentricity. Note that at the limit given in Eq.4, the strength of the octupole ,  $\sim \epsilon_{\rm oct} = a/a_{\rm per}[e_{\rm per}/(1-e_{\rm per}^2)] \lesssim 1/10(M_{\rm per}/M_{\rm Jup})^{-1/3}$ , is negligible compared to GR,  $\epsilon_{\rm GR} \sim 1$ . While a small octupole can change the orbital inclination and lead to Kozai cycles with growing eccentricities, the eccentricity cannot surpass the limit Eq. (4), which is the maximal value for all mutual orientations. <sup>5</sup>

For the scenarios considered, the Kozai-Lidov time scale is much longer than the outer (and inner) orbital time scales, justifying the double averaging assumption. To illustrate this, the results of a direct 3-body integration are compared to those of an double-averaging integration in Fig 2. The considered warm Jupiter is at a = 0.3AU and  $e_0 = 0.3$  and has a solar-mass perturber corresponding to the limit derived from Eq. 4 with  $e_{\rm per} = 0.5$  and  $b_{\rm per} = 68.8$ AU. The initial inclination

 $^5$  See relevant discussion in "Maximal e and General Relativity (GR) precession" of Katz, Dong & Malhotra., 2011, arXiv:1106.3340.

is at 90°. The results of two integrations are practically indistinguishable (black dashed: double-averaging; red solid: direct 3-body), validating the double-averaging approximation. The approximation is even better for a Jupiter-mass perturber satisfying the same constraint. This is because it has a shorter period and a similar Kozai-Lidov time scale.

In the limit of  $a \gg a_{\rm f,crit}$  and  $e_0 \rightarrow 0$ , the following useful approximation can be obtained using Eq. 4,

$$\frac{b_{\rm per}}{a} < \left(\frac{8GM}{3c^2\sqrt{aa_{\rm f,crit}}}\right)^{-1/3} \left(\frac{M}{M_{\rm per}}\right)^{-1/3} \\ \approx 175 \left(\frac{M_{\rm per}}{M_{\odot}}\right)^{1/3} \left(\frac{M}{M_{\odot}}\right)^{-2/3} \left(\frac{a}{0.2\rm{AU}}\right)^{1/6} \left(\frac{a_{\rm f,crit}}{0.1\rm{AU}}\right)^{1/6} \\ \approx 17 \left(\frac{M_{\rm per}}{M_{\rm Jup}}\right)^{1/3} \left(\frac{M}{M_{\odot}}\right)^{-2/3} \left(\frac{a}{0.2\rm{AU}}\right)^{1/6} \left(\frac{a_{\rm f,crit}}{0.1\rm{AU}}\right)^{1/6}$$

We stress that this approximation should be used for order-of-magnitude estimates since it is only accurate in the limit  $e \sim 0$  and  $a \gg a_{\rm f,crit} = 0.1 \text{AU}$ .

For warm Jupiters with  $a \sim 0.1 \text{AU} - 0.5 \text{AU}$  with Jovian-planet perturbers, this constraint leads to an upper limit in orbital separation of  $\sim 1.5 - 10 \text{AU}$  (period 2 - 30 yr). The RV semi-amplitude is  $\geq 10 \text{m/s}$ , accessible to available high-precision RV instruments. The perturbers at the high end in period range ( $\sim 20 - 30 \text{yr}$ ) are more challenging since they may not have completed the full orbits yet during the monitoring projects. While for more massive perturbers, the upper limit in orbital separation implies much longer periods – ( $P_{\text{per}} \propto M_{\text{per}}^{-1/2}$ ), they can generally be identified from the easily detectable RV linear trends,

$$|\dot{v_{\perp}}| = \left|\frac{GM_{\text{per}}}{r_{\text{per}}^2} \sin i_{\text{per}} \sin \theta_{\text{per}}\right|$$

$$\sim 200 \,\text{ms}^{-1} \text{yr}^{-1} \left(\frac{M_{\text{per}}}{1M_{\odot}}\right) \left(\frac{r_{\text{per}}}{30 \text{AU}}\right)^{-2}$$

$$\sim 20 \,\text{ms}^{-1} \text{yr}^{-1} \left(\frac{M_{\text{per}}}{1M_J}\right) \left(\frac{r_{\text{per}}}{3 \text{AU}}\right)^{-2}$$
(6)

where  $i_{\text{per}}$ ,  $\theta_{\text{per}}$  and  $r_{\text{per}}$  are the inclination, position angle with respect to the line of the node and orbital separation of the perturber, respectively.

### 3. OBSERVATIONS & DISCUSSION

In RV surveys, close binaries are commonly excluded to avoid contamination of the spectra, making the bias for estimating stellar perturbers challenging. We focus on planetary perturbers. There are 34 warm Jupiters discovered with RV at  $a_{\rm f} > 0.1$ AU and a < 0.5AU listed in the exoplanets.org database (Wright et al. 2011). 10 of them have additional Jovian planets at longer orbits (see Fig.1, in which planets with outer Jovian companions are plotted in cyan). All perturbers satisfy the constraint in Eq. 4. Fig.4 shows the eccentricity distribution for all warm Jupiters (blue dashed) and for those with external Jovian perturbers (red solid). The fraction of warm Jupiters with detected Jovian perturbers appears to be a growing function of their eccentricities. This trend appears to be significant in spite of the uncertainties due to the small number statistics. If true, there are

two interesting implications: (1) There seems to exist a connection between eccentricity and the existence of a planet perturber capable of exciting such eccentricity. This implies that the eccentricities for the eccentric warm Jupiters are likely excited by their perturbers. Highe migration is therefore an attractive scenario for their formation. (2) The majority of low-e (e < 0.2) warm Jupiters lack strong perturbers necessary for high-e migration (Eq. 4). Given that for eccentric warm Jupiters, similar perturbers are indeed detected around a considerable fraction of the systems, this deficiency seems to be unlikely due to detection sensitivity. Moreover, out of the five warm Jupiter systems with e < 0.4 with Jovian <sup>6</sup> perturbers, three are in compact multiple planet systems with 3 or more planets (55 Cnc b, GJ 876 c and HIP 57274 c), which are challenging to explain with high-e migration. In contrast, for the five eccentric warm Jupiters at e > 0.4, there are no known additional planets in the system other than their Jovian perturbers, all of which are located further than 2 AU yet close enough to satisfy the constraint from Eq.4. This is indicative that the majority of low-e warm Jupiters are unlikely due to highe migration induced by planet perturbers. It is worth noting that  $M_p \sin i$  rather than  $M_p$  is constrained from RV, so the above results are statistical. Note that the perturbers for all 5 eccentric warm Jupiters have larger  $M_p \sin i$  than the inner planets, consistent with simple expectations from the planet-planet scattering scenario that less massive planets are easier to get excited into high-e orbits.

We caution that the conclusions may be affected if the chance for detecting an outer perturber strongly depends on the eccentricity of the inner planet. The observing strategies in RV surveys can be complicated, especially for those involving multiple planets. For example, Wright et al. (2009) pointed out that a system was observed more frequently after a planet was found, so the detection of a massive planet would likely facilitate the discovery of smaller planets. A similar selection effect may make the detection of perturbers of eccentric warm Jupiters easier if their eccentricities attract particular attentions. A comprehensive sensitivity study would be helpful. Additionally, there are a number of possible modeling degeneracies that may masquerade a double low-*e* planet system as an eccentric warm Jupiter (Rodigas & Hinz 2009; Anglada-Escudé et al. 2010). Systematic modeling efforts are possibly needed to evaluate such degeneracies. There might be other mechanisms that produce eccentric warm Jupiters associated with a perturber, including scattering followed by disk migration similar to Guillochon et al. (2011) and scattering of 3 planets with the third planet being ejected (Petrovich et al., in prep).

High-precision RV surveys ( $\lesssim 5m/s$ ) on thousands of stars have lasted for ~ 15 years (e.g. Mayor et al. 2011; Wright et al. 2009; Wittenmyer et al. 2011). For a considerable fraction of their targets, they can detect Jupiters at  $\lesssim 5AU$  with full orbits (though note that some discoveries from these surveys remain unpublished). Given our constraint on axis ratio of ~ 20 for Jovian perturbers, this implies the present observational constraint on planet perturbers are likely relatively incomplete for warm Jupiters at  $\gtrsim 0.3AU$ . For these systems, a thorough analysis of incomplete orbits and trends in RV is required. Unlike close solar-type companions, lowmass stellar and brown dwarf companions are unlikely to be excluded from the RV samples to search for planets. The combined efforts of RV linear trends and highcontrast imaging will yield excellent constraints for such perturbers (e.g., Crepp et al. 2012).

Rossiter-Mclaughlin effects for transiting planets are an important diagnostic for high-e migration, to which the spin-orbit misalignments have been commonly attributed. No ground-based surveys have so far detected transiting warm Jupiters  $(a_f = a(1 - e^2) > a_{f,crit} =$ 0.1 AU).<sup>6</sup> Yet it is interesting to note that, among the ground-based transiting planets with the longest period, possibly requiring eccentricity oscillations for tidal migration, several have known additional planet companions or have large RV linear trends (e.g., HAT-P-17b Howard et al. 2012, WASP-8b Queloz et al. 2010, KELT-6b Collins et al. 2013). Future ground-based surveys or space-based surveys targeting bright stars are likely to discover warm Jupiters suitable for spinorbit alignment measurements (note a possible transiting warm Jupiter candidate with a strong perturber identified by Dawson et al. 2012). They will be particularly interesting candidates subject to our proposed observational test on perturbers. If the spin-orbit misalignments are solely due to high-*e* migration, and given that the majority of low-e warm Jupiters do not seem to have strong enough perturbers for high-e migration, we expect that the majority of warm Jupiters with low- $e \ (e \leq 0.2)$  will be found to be aligned with the spin axes of their hosts.

Finally, if the warm Jupiters are indeed migrating due to tidal dissipation at the high-e stage during Kozai-Lidov oscillations, they should be tidally powered and luminous enough to be detected by the future highcontrast imaging facilities such as those to be installed at TMT, GMT and ELT (Dong et al. 2013a). Similar high-e migration mechanisms have also been raised for the formation of close binary stars at  $P \lesssim 10 \,\mathrm{d}$ (Fabrycky & Tremaine 2007; Dong et al. 2013b), and the constraint we derive in this work can also be applied to test the formation of binaries at  $10 d \leq P \leq 100 d$  due to high-e mechanisms.

We thank Andy Gould, Scott Tremaine and Cristobal Petrovich for discussions. We are grateful to the referee for a helpful report. S. D. was partly supported through a Ralph E. and Doris M. Hansmann Membership at the IAS and by NSF grant AST-0807444. B. K. is supported by NASA through the Einstein Postdoctoral Fellowship

awarded by Chandra X-ray Center, which is operated by the Smithsonian Astrophysical Observatory for NASA under contract NAS8-03060. BK and AS acknowledges support from a John N. Bahcall Fellowship at the Institute for Advanced Study, Princeton. This research has made use of the Exoplanet Orbit Database and the Exoplanet Data Explorer at exoplanets.org.

- Anglada-Escudé, G., López-Morales, M., & Chambers, J. E. 2010, ApJ, 709, 168
- Collins, K. A., Eastman, J. D., Beatty, T. G., et al. 2013, arXiv:1308.2296
- Crepp, J. R., Johnson, J. A., Howard, A. W., et al. 2012, ApJ, 761.39
- Dawson, R. I., Johnson, J. A., Morton, T. D., et al. 2012, ApJ, 761, 163
- Dong, S., Katz, B., & Socrates, A. 2013, ApJ, 762, L26
- Dong, S., Katz, B., & Socrates, A. 2013, ApJ, 763, L2 Holman, M., Touma, J., & Tremaine, S. 1997, Nature, 386, 254
- Howard, A. W., Bakos, G. Á., Hartman, J., et al. 2012, ApJ, 749, 134
- Fabrycky, D., & Tremaine, S. 2007, ApJ, 669, 1298
- Ford, E. B., Kozinsky, B., & Rasio, F. A. 2000, ApJ, 535, 385
- Guillochon, J., Ramirez-Ruiz, E., & Lin, D. 2011, ApJ, 732, 74 Katz, B., Dong, S., & Malhotra, R. 2011, Physical Review
- Letters, 107, 181101
- Katz, B., & Dong, S. 2012, arXiv:1211.4584
- Kennedy, G. M., & Kenyon, S. J. 2008, ApJ, 673, 502
- Lithwick, Y., & Naoz, S. 2011, ApJ, 742, 94
- Mayor, M., Marmier, M., Lovis, C., et al. 2011, arXiv:1109.2497 Naoz, S., Farr, W. M., Lithwick, Y., Rasio, F. A., & Teyssandier, J. 2011, Nature, 473, 187
- Queloz, D., Anderson, D. R., Collier Cameron, A., et al. 2010, A&A, 517, L1
- Rasio, F. A., & Ford, E. B. 1996, Science, 274, 954
- Rodigas, T. J., & Hinz, P. M. 2009, ApJ, 702, 716
- Sanchis-Ojeda, R., Fabrycky, D. C., Winn, J. N., et al. 2012, Nature, 487, 449
- Socrates, A., Katz, B., Dong, S., & Tremaine, S. 2012, ApJ, 750, 106
- Socrates, A., Katz, B., & Dong, S. 2012, arXiv:1209.5724
- Takeda, G., & Rasio, F. A. 2005, ApJ, 627, 1001
- Triaud, A. H. M. J., Collier Cameron, A., Queloz, D., et al. 2010, A&A, 524, A25
- Winn, J. N., Fabrycky, D., Albrecht, S., & Johnson, J. A. 2010, ApJ, 718, L145
- Wittenmyer, R. A., Tinney, C. G., O'Toole, S. J., et al. 2011, ApJ, 727, 102
- Wright, J. T., Upadhyay, S., Marcy, G. W., et al. 2009, ApJ, 693, 1084
- Wright, J. T., Fakhouri, O., Marcy, G. W., et al. 2011, PASP, 123, 412
- Wu, Y., & Murray, N. 2003, ApJ, 589, 605
- Wu, Y., & Lithwick, Y. 2011, ApJ, 735, 109

#### REFERENCES

<sup>6</sup> Note that the Kepler-30 system contains a warm Jupiter and

the orbits of its three planets are shown to be aligned with the spin axis of the host (Sanchis-Ojeda et al. 2012). The three planets are in a compact orbit configuration, and they are unlikely to be formed by high-e migration.

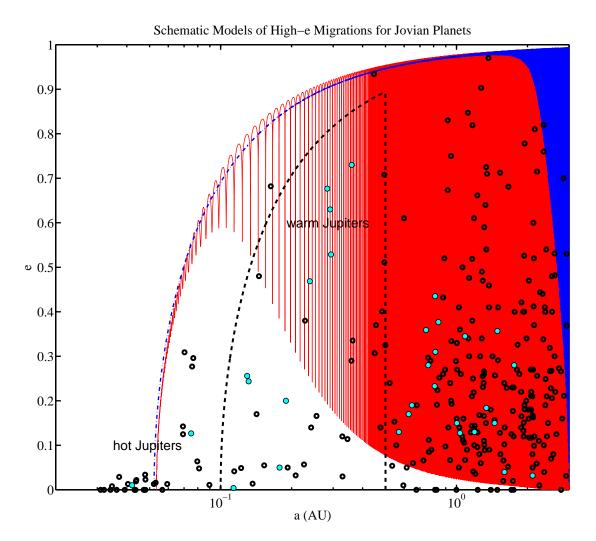
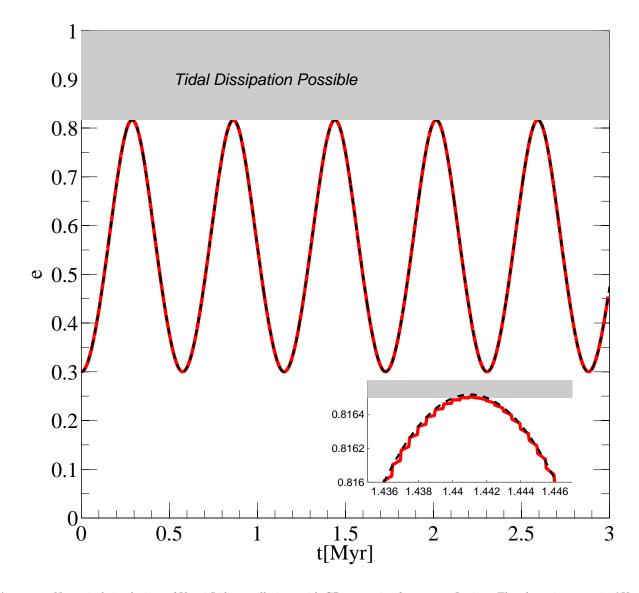


Figure 1. Schematic illustrations of high-*e* migration on a - e diagram. All Jovian planets discovered by RV are plotted in dots (those with additional known Jovian companions in cyan dots while others in black). Warm Jupiters are bounded by the black dashed lines. They are too close ( $a \leq 0.5$ AU) to be formed *in situ* and too distant to experience efficient tidal dissipation ( $a_f = a(1 - e^2) > 0.1$ AU). The red solid line shows a possible evolution path to produce a warm Jupiter. The gravitational perturber is strong enough to overcome GR precession so that the planet has significant oscillations in eccentricity at  $a \sim 0.3$ AU to access  $a_f \leq 0.1$ AU. The observed warm Jupiters may be in the low-*e* stages during such a migration from  $a \geq 1$ AU. The blue dotted-dashed line shows the high-*e* migration due to a weak perturber that cannot compete with GR near  $a \sim 0.3$ AU. Its eccentricity does not oscillate and  $a_f = a(1 - e^2)$  is "frozen" to a low value, < 0.1AU.



**Figure 2.** Numerical simulations of Kozai-Lidov oscillations with GR precession for a warm Jupiter. The planet is at a = 0.3AU, e = 0.3, and  $i = 90^{\circ}$ , and it has a solar-mass perturber at  $e_{per} = 0.5$  and  $b_{per} = a_{per}(1 - e_{per}^2)^{1/2} = 68.8$ AU, which is at the limit derived from Eq. 4 to reach  $a_f = a(1 - e^2) = a_{f,crit} = 0.1$ AU. At higher e (lower  $a_f$ ), the tidal dissipation may be efficient. The eccentricity as a function of time from direct 3-body integration is shown in red line and that from double-averaging calculations (to octupole order in the perturbing potential) is shown in black dashed line. The two integrations show excellent agreement, validating the double-averaging approximation. As can be seen in the inset, the 3-body integration shows slight variations from the double-averaging calculations within each orbital period of the outer perturber. However, their impact on the long term evolution "averages out" to essentially zero, meaning that they play no role in the current study.

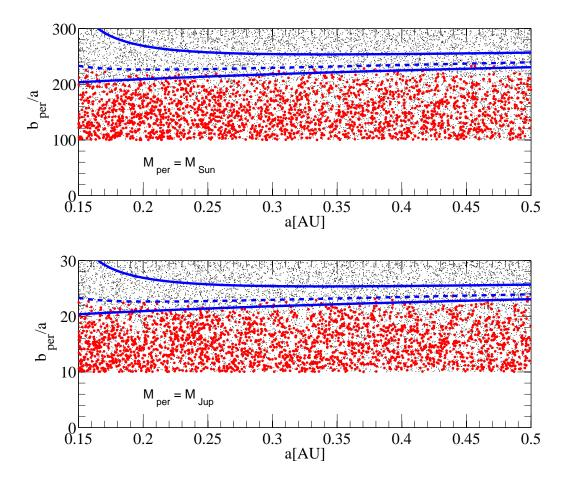


Figure 3. The perturber constraint of warm Jupiters for high-*e* migration. Upper and lower panels are for solar-mass and Jupiter-mass perturbers, respectively. The blue lines show the analytical upper limit (Eq. 4) in the ratio between semi-minor axis of the perturber and the warm Jupiters' semi-major axis  $b_{per}/a = (1 - e_{per}^2)^{1/2} a_{per}/a$  as a function of *a*. The blue lines from above to below correspond to eccentricities of warm Jupiters of  $e_0 = 0.5, 0.3, 0.0$ , which require increasing amount of oscillation amplitude to reach the required maximum eccentricity for decreasing initial eccentricities. This is verified by 10000 numerical simulations with random initial orbital orientations that include the double-averaging octupole-order approximation and without neglecting the effect of the mass of the warm Jupiter. Each simulation is shown as a dot and the initial eccentricity of the planet is fixed at 0.3. Red dots represent integrations in which the planet reaches  $a_f = a(1 - e^2) < 0.1$ AU within 5 Gyr and black otherwise. The results are in excellent agreement with the corresponding analytical constraints shown in blue dashed lines ( $e_0 = 0.3$ ).

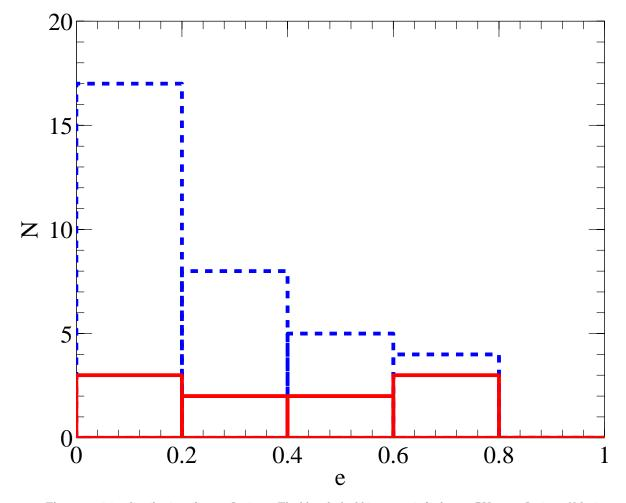


Figure 4. The eccentricity distribution of warm Jupiters. The blue-dashed histogram is for known RV warm Jupiters ( $M_p \sin i > 0.3M_{\text{Jup}}$ ,  $a_f > 0.1$ AU, a < 0.5AU). The red solid histogram is for warm Jupiters with an external Jovian perturber. All satisfy the constraint in Eq. 4. The fraction of warm Jupiters with detected Jovian perturbers is a growing function of eccentricities.  $\gtrsim 50\%$  of the warm Jupiters with large eccentricities ( $e \gtrsim 0.4$ ) have Jovian companions. A large fraction of low-e warm Jupiters lack such perturbers. Out of the five warm Jupiter systems with e < 0.4 with known additional Jovian companions, three are in compact multiple planet systems with 3 or more planet, which are difficult to be explained in high-e migration.