BRIGHT "MERGER-NOVA" FROM THE REMNANT OF A NEUTRON STAR BINARY MERGER: A SIGNATURE OF A NEWLY BORN, MASSIVE, MILLISECOND MAGNETAR

YUN-WEI YU¹, BING ZHANG^{2,3}, HE GAO² Draft version September 1. 2018

ABSTRACT

A massive millisecond magnetar may survive the merger of a neutron star (NS) binary, which would continuously power the merger ejecta. We develop a generic dynamic model for the merger ejecta with energy injection from the central magnetar. The ejecta emission (the "merger-nova") powered by the magnetar peaks in the UV band and the peak of the light curve progressively shifts to an earlier epoch with increasing frequency. A magnetar-powered mergernova could have an optical peak brightness comparable to a supernova, which is a few tens or hundreds times brighter than the radioactive-powered merger-novae (the so-called macro-nova or kilo-nova). On the other hand, such a merger-nova would peak earlier and have a significantly shorter duration than that of a supernova. An early collapse of the magnetar could suppress the brightness of the optical emission and shorten its duration. Such millisecond-magnetar-powered merger-novae may be detected from NS-NS merger events without an observed short gamma-ray burst, and could be a bright electromagnetic counterpart for gravitational wave bursts due to NS-NS mergers. If detected, it suggests that the merger leaves behind a massive NS, which has important implications for the equation-of-state of nuclear matter. Subject headings: gamma-ray burst: general — supernovae: general — stars: neutron

1. INTRODUCTION

Mergers of double neutron stars (NSs) or a NS with a stellar-mass black hole are the primary targets of direct detections of gravitational waves (GWs). It is expected that, by the end of this decade, the second generation of ground-based GW detectors would extend the detection horizons of the mergers to a few hundred Mpcs or even 1 Gpc (Abadie et al. 2010; Nissanke et al. 2013). Electromagnetic (EM) transients that are spatially and temporally coincident with the GW bursts due to the mergers could play a crucial role in the discovery and identification of the GW signals by providing position, time, redshift, and astrophysical properties of the sources.

The brightest EM emission during the compact binary mergers is probably short-duration gamma-ray bursts (SGRBs; e.g. Gehrels et al. 2005; Fox et al. 2005; Fong et al. 2013; cf. Virgili et al. 2011). However, since they are usually beamed into a small opening angle (e.g. Burrows et al. 2006; De Pasquale et al. 2010), most GW bursts would not be detected together with SGRBs (e.g. Metzger & Berger 2012). Numerical simulations show that a more isotropic, sub-relativistic $(v_{\rm ej} \sim 0.15 - 0.25c)$ outflow could be ejected during a merger, which could include the tidal tail matter during the merger and the matter from the accretion disk (e.g. Rezzolla et al. 2011; Bauswein et al. 2013; Rosswog et al. 2013). The typical mass of the ejecta is in the range $M_{\rm ej} \sim 10^{-4} - 10^{-2} M_{\odot}$ (Hotokezaka et al. 2013). Somewhat higher mass could also exist (Fan et al. 2013). The ejecta is expected to be neutron-rich and thus heavier radioactive elements could be synthesized via r-process. Li & Paczynski (1998)

suggested that the ejecta could produce a thermal UVoptical transient powered by radioactive decay, which is more isotropic than SGRBs. In the past few years, much effort has been invested in determining the details of merger dynamics, nuclear synthesis, radiative transfer, etc (e.g., Kulkarni 2005; Rosswog 2005; Metzger et al. 2010; Goriely et al. 2011; Roberts et al. 2011; Barnes & Kasen 2013; Bauswein et al. 2013; Grossman et al. 2013; Piran et al. 2013; Rosswog et al. 2013; Takami et al. 2013; Tanaka & Hotokezaka 2013). The interaction between the merger ejecta and the ambient medium is also expected to produce a long-lasting afterglow emission (Nakar & Piran 2011; Metzger & Berger 2012; Piran et al. 2013). Nevertheless, the brightness of the afterglow emission is typically low, and strongly depends on the ambient density.

The merger products are usually considered to be a black hole. Alternatively, given the uncertainties of nuclear matter equation-of-state and NS mass distributions of the merger systems, it is possible that at least some NS-NS mergers would leave behind a stable (for hours to days), rapidly rotating NS (e.g. Dai et al. 2006; Fan & Xu 2006; Zhang 2013; Giacomazzo & Perna 2013). This is indirectly supported by the fact that some SGRBs are followed by an X-ray plateau with an abrupt ending, which is best interpreted as emission from a spinning down magnetar (e.g. Rowlinson et al. 2010, 2013). More directly, the present lower limit of the maximum mass of Galactic NSs is precisely set by PSR J0348+0432 to $2.01 \pm 0.04 M_{\odot}$ (Antoniadis et al. 2013). The permitted equations of state usually lead to a maximum mass close to or higher than $2.5M_{\odot}$ for a non-rotating NS, which is comparable to the sum of the masses of some Galactic NS-NS binaries. Zhang (2013) proposed that if a NS-NS merger leaves behind a millisecond magnetar, a GW burst would be associated with a bright Xray early afterglow due to magnetar wind dissipation,

¹ Institute of Astrophysics, Central China Normal University,

² Institute of Astrophysics, Central Cinna Formal Conversion, Wuhan 430079, China, yuyw@mail.ccnu.edu.cn ² Department of Physics and Astronomy, University of Nevada, Las Vegas, NV 89154, USA, zhang@physics.unlv.edu

³ Kavli Institute for Astronomy and Astrophysics and Department of Astronomy, Peking University, Beijing 100871, China

regardless of whether there is an associated SGRB. Gao et al. (2013) studied the multi-wavelength afterglows of such a magnetar-powered merger ejecta.

Following the above consideration, we suggest in this Letter that the magnetar wind would first heat up the neutron-rich merger ejecta before powering its afterglow and consequently produce a bright "merger-nova"⁴. A similar process could have been observed in the so-called superluminous supernovae (Kasen & Bildsten 2010), the light curves of which can be explained by having a millisecond magnetar wind heating the ejecta more than radioactive processes (Inserra et al. 2013). In this letter, we develop a dynamic model for the evolution of the merger ejecta including acceleration, coasting, and deceleration. We then study the emission properties of the millisecond-magnetar-powered merger-nova and the follow-up broad-band afterglows (see also Gao et al. 2013). These predicted EM signals can serve as interesting targets for in search for EM counterparts of GW burst triggers in the upcoming Advanced LIGO/Virgo era.

2. MERGER-NOVA EMISSION

For a millisecond magnetar of an initial spin period P_i , its total rotational energy reads $E_{\rm rot} = 2 \times 10^{52} P_{i,-3}^{-2}$ erg. Hereafter the convention $Q_x = Q/10^x$ is adopted in cgs units. With a dipolar magnetic field of strength B, the spin-down luminosity of the millisecond magnetar as a function of time may be expressed by the magnetic dipole radiation formula

$$L_{\rm sd} = L_{\rm sd,i} \left(1 + \frac{t}{t_{\rm md}} \right)^{-2} \tag{1}$$

with $L_{\rm sd,i} = 10^{47} R_{s,6}^6 B_{14}^{24} P_{i,-3}^{-4}$ erg s⁻¹ and $t_{\rm md} = 2 \times 10^5 R_{s,6}^{-6} B_{14}^{-2} P_{i,-3}^2$ s, where t is time in the observer's frame. Based on the derived magnetar parameters by fitting the SGRB X-ray plateau feature (Rowlinson et al. 2013) and fitting the superluminous supernovae (Inserra et al. 2013), we adopt the following parameters as reference values: $B_{14} = 5$ and $P_{i,-3} = 5$, which give $L_{\rm sd,i} = 1.2 \times 10^{46}$ erg s⁻¹ and $t_{\rm md} = 6.7 \times 10^4$ s, where a relatively large stellar radius $R_{s,6} = 1.2$ is adopted by considering a rapidly rotating supra-massive NS.

The magnetar wind runs into the essentially isotropic ejecta with an ultra-relativistic speed and is quickly decelerated by the ejecta. At the same time, the injected wind continuously pushes from behind and accelerate the ejecta. A forward shock crosses the ejecta within seconds (Gao et al. 2013), after which it propagates into the interstellar medium. Since the ejecta is "sandwiched" between the forward shock and the magnetar wind, its internal energy steadily increases (heats up) as the forward shock speed increases. The wind energy could be deposited into the ejecta either via direct energy injection by a Poynting flux (Bucciantini et al. 2012), or due to heating from the bottom by the photons generated in a dissipating magnetar wind via forced reconnection, as the wind is decelerated by the ejecta (e.g. Zhang 2013). The latter process can be efficient, which would give rise to a relatively large efficiency ξ (for which we take a nominal value 0.3, Zhang & Yan 2011) of injecting spin-down luminosity to the ejecta. The heating process continues until the supra-massive magnetar collapses to a black hole at $t_{\rm col}$, which could not be much longer than $t_{\rm md}$ after which the star remarkably is spun down and loses a significant centrifugal support. In principle, a smaller collapsing time could be expected if some other spin-down mechanisms (e.g., gravitational radiation) act earlier.

An obvious difference between a merger-nova and a supernova would be their distinct ejecta masses. We use $E_{\rm rot}/M_{\rm ej}c^2 = 1$ to define a critical ejecta mass as $M_{\rm ej,cr} = 0.01 P_{i,-3}^{-2} M_{\odot}$, below which the ejecta can be accelerated to a relativistic speed⁵ by the magnetar wind (Gao et al. 2013). The predicted range of the ejecta masses, $M_{\rm ej} \sim 10^{-4} - 10^{-2} M_{\odot}$, indicates that a complete description of the dynamical evolution of a merger-nova, which covers both the non-relativistic and high-relativistic phases, is desirable. The total energy of the ejecta excluding the rest energy can be expressed by $E_{\rm ej} = (\Gamma - 1)M_{\rm ej}c^2 + \Gamma E'_{\rm int}$, where Γ is the Lorentz factor and $E'_{\rm int}$ is the internal energy measured in the comoving rest frame. Energy conservation gives $dE_{\rm ej} = (\xi L_{\rm sd} + L_{\rm ra} - L_{\rm e}) dt$, where a fraction ξ of the ejecta, $L_{\rm ra}$ is the radioactive power, and $L_{\rm e}$ is the radiated bolometric luminosity. The dynamic evolution of the ejecta can be determined by

$$\frac{d\Gamma}{dt} = \frac{\xi L_{\rm sd} + L_{\rm ra} - L_e - \Gamma \mathcal{D}(dE'_{\rm int}/dt')}{M_{\rm ej}c^2 + E'_{\rm int}},\qquad(2)$$

where $\mathcal{D} = 1/[\Gamma(1-\beta)]$ is the Doppler factor with $\beta = \sqrt{1-\Gamma^{-2}}$. The comoving time dt' can be connected with the observer's time by $dt' = \mathcal{D}dt$. The variation of the internal energy in the comoving frame can be expressed by (e.g. Kasen & Bildsten 2010)

$$\frac{dE'_{\rm int}}{dt'} = \xi L'_{\rm sd} + L'_{\rm ra} - L'_{\rm e} - \mathcal{P}' \frac{dV'}{dt'},\tag{3}$$

where the comoving luminosities read $L'_{\rm sd} = L_{\rm sd}/\mathcal{D}^2$, $L'_{\rm e} = L_{\rm e}/\mathcal{D}^2$, and

$$L'_{\rm ra} = \frac{L_{\rm ra}}{D^2} = 4 \times 10^{49} M_{\rm ej,-2} \left[\frac{1}{2} - \frac{1}{\pi} \arctan\left(\frac{t' - t'_0}{t'_{\sigma}}\right) \right]^{1.3} \, \text{erg s}(4)$$

with $t'_0 \sim 1.3$ s and $t'_{\sigma} \sim 0.11$ s (Korobkin et al. 2012). For typical parameters $L_{\rm ra} \ll L_{\rm sd}$ unless the magnetar only lives for a few hundred seconds. $\mathcal{P}'dV'$ represents the work due to free expansion of the ejecta which converts internal energy into bulk kinetic energy. The pressure $\mathcal{P}' = E'_{\rm int}/3V'$ is dominated by radiation, and the

⁴ The thermal emission of the merger ejecta (Li & Paczynski 1998) was named as "macro-nova" by Kulkarni (2005) due to its sub-supernova luminosity, or as "kilo-nova" by Metzger et al. (2010) due to its luminosity of ~ 10^3 times than the Eddington luminosity. In this letter, we use a more general word "merger-nova" to reflect a wider range of predicted luminosities.

⁵ The impact of a magnetar wind on a merger-nova was considered by Kulkarni (2005), who adopted a relatively long spin period of a few hundred milliseconds, so that the dynamics is still in the non-relativistic regime.

evolution of the comoving volume can be determined by

$$\frac{dV'}{dt'} = 4\pi R^2 \beta c, \qquad (5)$$

together with

$$\frac{dR}{dt} = \frac{\beta c}{(1-\beta)},\tag{6}$$

where R is the radius of the ejecta. The radiated bolometric luminosity can be derived approximately from the diffusion equation in the comoving frame (Kasen & Bildsten 2010; Kotera et al. 2013)

$$L'_{e} = \frac{E'_{\text{int}}c}{\tau R/\Gamma} = \frac{E'_{\text{int}}t'}{t'_{d}^{2}}, \text{ for } t \leq t_{\tau},$$
$$= \frac{E'_{\text{int}}c}{R/\Gamma}, \qquad \text{for } t > t_{\tau}, \qquad (7)$$

where $\tau = \kappa (M_{\rm ej}/V')(R/\Gamma)$ is the optical depth of the ejecta with κ being the opacity⁶, $t'_{\rm d} \equiv (\tau R t'/\Gamma c)^{1/2}$ is the effective diffusion time, and t_{τ} is the time at which $\tau = 1$. We note that the optical depth reads $\tau = \Gamma c t'/R \approx \beta^{-1} > 1$ when $t = t_{\rm d}$, which suggests that $t_{\tau} > t_{\rm d}$ all the time, similar to the non-relativistic case (Kasen & Bildsten 2010).

Numerical solutions to the above equations are presented in Fig. 1 for two ejecta masses, $10^{-2}M_{\odot}$ and $10^{-4} M_{\odot}$, where the magnetar collapse effect is not included. For the low mass case, the dynamical transition from the non-relativistic regime to the mildly-relativistic regime is clearly shown in the top panel. The acceleration time of the ejecta is determined by the spin-down timescale $t_{\rm md}$ in all the situations. The optical depth and the diffusion time play a crucial role in determining the temporal behavior of the merger-nova emission. As τ and the ratio $t_{\rm d}/t$ gradually drop towards unity, the bolometric light curve rises and finally reaches a peak at $t_{\rm d}$, t_{τ} , or $t_{\rm md}$ (i.e. the ejecta photosphere). To be specific, for a high-mass ejecta, the peak time $t_{\rm peak} \sim t_{\rm d}$ for $t_{\rm md} < t_{\rm d} < t_{ au}$ (e.g., the case of superluminous supernova) and $t_{\text{peak}} \sim t_{\text{md}}$ for $t_{\text{d}} < t_{\text{md}} < t_{\tau}$ (e.g., the case of $M_{\text{ej}} = 0.01 M_{\odot}$ in Fig. 1), which were analytically proved by Kasen & Bildsten (2010) and Dexter & Kasen (2013). In contrast, since a low-mass ejecta could become optically thin before $t_{\rm md}$, the emission would monotonously decrease after t_{τ} even though there is further energy injection. So for $t_{\rm d} < t_{\tau} < t_{\rm md}$ (e.g., the case of $M_{\rm ej} = 10^{-4} M_{\odot}$ in Fig. 1), the luminosity peak could appear at t_{τ} . Fig. 1 shows that the peak time of mergernovae could range from hours (low $M_{\rm ei}$ case) to ~ a day (high $M_{\rm ej}$ case). After $t_{\rm peak}$, the bolometric luminosity starts to decrease and the decrease rate approximately track the spin-down luminosity at $t > \max(t_{\tau}, t_{d}, t_{md})$.

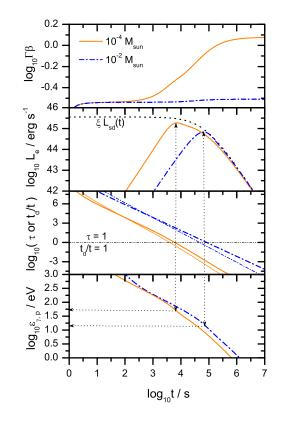


FIG. 1.— From top to bottom, evolutions of dynamics, bolometric luminosity, optical depth (thick) and ratio $t'_{\rm d}/t'$ (thin), as well as black body peak energy of merger-novae with two typical ejecta masses: $M_{\rm ej} = 10^{-4} M_{\odot}$ (solid) and $10^{-2} M_{\odot}$ (dash-dotted). The dotted arrows indicate that (i) the peak time of the merger-nova emission locates at $\tau = 1$ (for $10^{-4} M_{\odot}$) or $t_{\rm md}$ (for $10^{-2} M_{\odot}$) and (ii) the peak energy corresponding to the peak luminosity is in the range of 15-50 eV. The initial velocity of the ejecta is taken $\beta_i = 0.2$ and the initial ejecta energy $E'_{\rm int,i} = E_{k,i} = (1/2) M_{\rm ej} \beta_i^2 c^2$. The magnetar parameters are: $B_{14} = 5$, $P_{i,-3} = 5$, and $\xi = 0.3$.

The peak energy of the emission spectrum νL_{ν} can be characterized by the blackbody temperature, specifically

$$\varepsilon_{\gamma,p} \approx 4\mathcal{D}kT' = 4\mathcal{D}k \left(\frac{E'_{\text{int}}}{aV'}\right)^{1/4},$$
 (8)

where k is the Boltzmann constant and a the radiation constant. As shown in the bottom panel of Fig. 1, the blackbody peak of the photosphere emission mostly falls into the $\sim 15-50$ eV energy band for the adopted parameters. For an observational frequency ν , the luminosity light curve can be calculated as

$$\nu L_{\nu} = \frac{1}{\max(\tau, 1)} \frac{8\pi^2 \mathcal{D}^2 R^2}{h^3 c^2} \frac{(h\nu/\mathcal{D})^4}{\exp(h\nu/\mathcal{D}kT') - 1}, \quad (9)$$

where h is the Planck constant. The light curves at different frequencies (1 eV, 30 eV, 1 keV) of the millisecondmagnetar-powered merger-novae are presented in Fig. 2. For nominal parameters, the emission mainly occurs in the UV band with a peak luminosity around 10^{45} erg s⁻¹. Higher-energy (e.g. X-ray) emission peaks earlier and the

⁶ In our calculations, a constant opacity $\kappa = 0.2 \text{ cm}^2 \text{g}^{-1}$ is adopted for simplicity, which is appropriate for electron scattering in a plasma with an ionization degree of 0.5. However, for r-process elements, Kasen et al. (2013) found that the bound-bound, boundfree, and free-free transitions could provide more important contributions to the opacity, which makes the opacity higher and strongly energy-dependent. As a result, the merger-nova emission could be extended, weakened, and shifted towards softer bands (Barnes & Kasen 2013). Additionally, the ionization of the ejecta by the wind X-ray emission (Zhang 2013) could also affect the opacity.

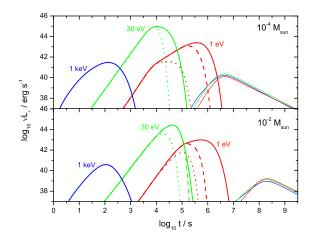


FIG. 2.— Light curves of the merger-nova (thick) and afterglow (thin) emissions at different observational frequencies as labeled. The dashed and dotted lines are obtained for an optionally taken magnetar collapsing time as $t_{\rm col} = 2t_{\rm md}$ and $t_{\rm col} = 10^4$ s, respectively. The ambient density is taken as 0.1 cm⁻³, and other model parameters are the same as Figure 1.

corresponding luminosity decreases significantly (due to the exponential tail of thermal emission) with increasing photon energy. In the optical band ($\sim 1 \text{ eV}$), a luminous flash with a peak luminosity of $\sim 10^{43}$ erg s⁻¹ appears in the day to week time scale. This was the reason why we did not adopt the word "macro-nova" or "kilo-nova". Nevertheless, such a bright optical emission could be significantly suppressed by an early collapse of the magnetar $(t_{\rm col} \ll t_{\rm md})$ due to an extra angular momentum loss (e.g. via strong gravitational radiation), as shown by the dotted lines in Fig. 2 for an optionally taken $t_{\rm col} = 10^4$ s. Of course, in a more detailed calculation, the influence on the spin down behavior of the extra angular momentum loss before this collapsing time should also be taken into account (Fan et al. 2013). For a direct impression of the merger-nova optical emission, in Figure 3 we present the optical light curve of the magnetar-powered mergernova in linear time scale, in comparison with the bolometric light curves of two supernovae (SN 1998bw and SN 2006gy) and a light curve of radioactive merger-nova (Eqs. 2 and 3 without the magnetar term). As shown, the lifetime of the magnetar plays a crucial role to determine the brightness and duration of the merger-nova optical emission.

3. AFTERGLOW FROM EXTERNAL SHOCK

For a full dynamical description of the system, here we consider the deceleration of the merger ejecta by sweeping up the ambient medium (see also Gao et al. 2013). The treatment is similar to the generic dynamic model for GRB afterglow (Huang et al. 1999), but with continuous energy injection from the magnetar (Dai & Lu 1998a,b; Zhang & Mészáros 2001). The total energy of the ejecta and shocked medium can be expressed as $E = (\Gamma - 1)M_{\rm ej}c^2 + \Gamma E'_{\rm int} + (\Gamma^2 - 1)M_{\rm sw}c^2$, where $M_{\rm sw}$ is the mass of the swept up medium, and the comoving internal energy of the shocked medium is $(\Gamma - 1)M_{\rm sw}c^2$

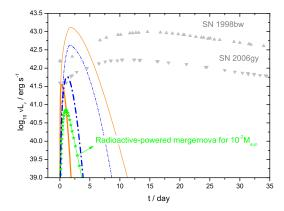


FIG. 3.— Optical (~ 1 eV) light curves of the millisecond-magnetar-powered merger-nova, in comparison with the light curves of two supernovae (bolometric) and one radioactive-powered merger-nova (as labeled). The dash-dotted (blue) and solid (orange) lines represent $M_{\rm ej} = 10^{-2} M_{\odot}$ and $10^{-4} M_{\odot}$, respectively. The thick and thin lines correspond to a magnetar collapsing time as $t_{\rm col} = 10^{4} s \ll t_{\rm md}$ and $t_{\rm col} = 2t_{\rm md}$, respectively. The zero-times of the supernovae are set at the first available data.

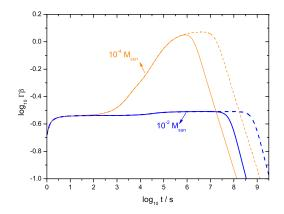


FIG. 4.— Dynamic evolutions of the millisecond-magnetarpowered merger-novae and their afterglows for the ambient density $n = 1 \text{ cm}^{-3}$ (solid) and 10^{-3} cm^{-3} (dashed), respectively.

servation law gives

$$\frac{d\Gamma}{dt} = \frac{\xi L_{\rm sd} + L_{\rm ra} - L_{\rm e} - \Gamma \mathcal{D} \left(\frac{dE_{\rm int}'}{dt'}\right) - (\Gamma^2 - 1)c^2 \left(\frac{dM_{\rm sw}}{dt}\right)}{M_{\rm ej}c^2 + E_{\rm int}' + 2\Gamma M_{\rm sw}c^2} \tag{10}$$

where the energy loss due to shock emission is ignored, an approximation usually adopted in GRB afterglow modeling. As shown in Figure 4, for a reasonable range of the ambient density, deceleration could not start before acceleration is completed. Therefore, the acceleration and deceleration processes can be in principle investigated independently, as treated in Section 2. The light curves of the afterglow synchrotron emission for a typical ambient density $n = 0.1 \text{cm}^{-3}$ are presented in Figure 2 along with the merger-nova light curves. As shown, the afterglow emission could be much weaker than that of the merger-nova in a wide frequency range, although a noteworthy fraction of the injected energy is also transferred to the shock.

4. CONCLUSION AND DISCUSSION

By describing the dynamic evolution of a merger ejecta powered by a millisecond magnetar, we calculate the thermal emission of the merger-nova and the non-thermal emission of the external shock. The optical brightness of the millisecond-magnetar-powered merger-nova is found to be comparable to or even higher than that of supernovae, which is a few tens or hundreds times brighter than the radioactive-powered kilo-novae, if the magnetar remains stable before $t_{\rm md}$. Nevertheless, early GW loss and an earlier collapsing time could suppress the optical emission significantly. The magnetar collapse due to losing most centrifugal support could also restrict the duration of the mergernova within the order of (at most) a few days, which is considerably shorter than the supernovae duration lasting months and years. Detecting such a unique EM transient associated with a GW burst would unambiguously confirm the astrophysical origin of the GW burst and robustly suggest a massive millisecond magnetar formed during the merger.

So far, no bright optical merger-nova was detected in association with SGRBs. This may be understood as follows. Along the spin axis, a strong magnetar jet could breaks out by propelling ejecta sideways (Bucciantini et al. 2012; Quataert & Kasen 2012), so that there could be no merger-nova emission toward the observer in the SGRB direction. A bright merger-nova may still be observable in the equatorial direction, but it is relativistically Doppler de-boosted in the direction of the SGRB. We expect that bright merger-nova tend to be discovered in NS-NS mergers without a SGRB association.

For the detectability of the millisecond-magnetarpowered mergernovae, a detailed Monte Carlo simulation could be desirable. Here we give a rough estimate. In the survey mode, the detection efficiency of merger-novae by an optical telescope may be estimated by

$$\eta \sim \frac{(1+z)T_{\rm mn}}{T_{\rm exp}} \frac{\rm FOV}{4\pi} \sim 2 \times 10^{-4} (1+z),$$
 (11)

where z is redshift, $T_{\rm mn} \sim {\rm days}$ is the merger-nova duration above the detector sensitivity limit, $T_{\rm exp} \sim {\rm hours}$ is the exposure time, FOV $\sim 10^{-4}$ is the field of view of the telescope. The detection rate of millisecond-magnetarpowered bright optical merger-novae without a SGRB association may be estimated as

$$\mathcal{R}_{\rm mn} = \dot{\rho}_{\rm \scriptscriptstyle NS-NS} \frac{4\pi}{3} \left[\frac{L_{\rm mn}}{4\pi S(1+z)^2} \right]^{3/2} \eta f$$

- Abadie J., Abbott B. P., Abbott R., Abernathy M., Accadia T.,
- Acernese F., Adams C., Adhikari R., Ajith P., Allen B., et al.
- 2010, Classical and Quantum Gravity, 27, 173001
- Antoniadis, J., Freire, P. C. C., Wex, N., et al. 2013, Science, 340, 448
- Barnes, J., & Kasen, D. 2013, arXiv:1303.5787
- Bauswein A., Goriely S., Janka H.-T., 2013, ArXiv e-prints 1302.6530
- Bucciantini, N., Metzger, B. D., Thompson, T. A., Quataert, E. 2012, MNRAS, 419, 1537
- Burrows, D. N., Grupe, D., Capalbi, M., et al. 2006, ApJ, 653, 468 Dai, Z. G. 2004, ApJ, 606, 1000
- Dai, Z. G., Lu, T. 1998a, A&A, 333, L87
- Dai, Z. G., Lu, T. 1998b, Phys. Rev. Lett., 81, 4301

$$= 0.06(1+z)^{-2} L_{\rm mn,42.7}^{3/2} S_{-13.7}^{-3/2} \eta_{-4} f_{-1} \\ \times \left(\frac{\dot{\rho}_{\rm NS-NS}}{500 \rm Gpc^{-3} yr^{-1}}\right) \rm yr^{-1}, \qquad (12)$$

where $\dot{\rho}_{\rm NS-NS}$ is the NS-NS merger rate density normalized to be aming-corrected SGRB rate density, $L_{\rm mn}$ is the merger-nova luminosity, S is the telescope sensitivity which is normalized to a V-band magnitude ~ 22.5 and should strongly depend on the exposure time, and f is the fraction of NS-NS mergers that give rise to a millisecond magnetar. One can see that the short duration of the merger-novae (small η) could make them easily to evade from the current supernova surveys, even though they are very luminous. A shorter lifetime of the magnetar (e.g. due to strong gravitational radiation) would reduce $L_{\rm mn}$ and $T_{\rm mn}$, which lead to a lower observed event rate of the optical merger-novae. Future wide-field optical telescope surveys (e.g. the Ground-based Wide-Angle Camera array, GWAC) would detect these events or pose important constraints on the unknown parameters such as $\dot{\rho}_{\rm NS-NS}$, η , and f.

Finally, while this Letter only focuses on the effect of energy injection into the merger ejecta, a large fraction of the spin-down luminosity carried in the magnetar wind could be dissipated directly. The internal dissipation may arise from turbulent magnetic reconnection due to internal collisions of the magnetar wind (Zhang & Yan 2011) or from the termination shock of the wind (Dai 2004). These internal dissipations could produce an emission typically in a higher energy band, e.g. in Xrays (Yu et al. 2010; Zhang 2013). This X-ray transient is also expected to ionize the entire ejecta, similar to the case of superluminous supernovae (Metzger et al. 2013).

The authors acknowledge the anonymous referee for helpful suggestions, N. Bucciantini, Z.-G. Dai, Y.-Z. Fan, L.-X. Li and R.-X. Xu for useful comments and discussions, and C. Inserra for providing the supernova data. This work is supported by the 973 program (Grant No. 2014CB845800), the National Natural Science Foundation of China (Grant No. 11103004), and the Funding for the Authors of National Excellent Doctoral Dissertations of China (Grant No. 201225).

REFERENCES

- Dai, Z. G., Wang, X. Y., Wu, X. F., Zhang, B. 2006, Science, 311, 1127
- De Pasquale, M., Schady, P., Kuin, N. P. M., et al. 2010, ApJL, 709, L146
- Dexter, J., Kasen, D. 2013, ApJ, 772, 30
- Fan, Y. Z., & Xu, D. 2006, MNRAS, 372, L19
- Fan, Y.-Z., Yu, Y.-W., Xu, D. et al. 2013, submitted
- Fong W., Berger E., Servillat M., Anglada G., et al. 2013, ApJ, 769, 56
- Fox, D. B., Frail, D. A., Price, P. A., Kulkarni, S. R., Berger, E., et al. 2005, Nature, 437, 845
- Gao, H., Ding, X., Wu, X. F., Zhang, B., & Dai, Z. G. 2013, ApJ, 771, 86
- Gehrels, N. et al. 2005, Nature, 437, 851
- Giacomazzo, B. & Perna, R. 2013, ApJ, 771, L26

- Goriely S., Bauswein A., Janka H.-T., 2011, ApJL, 738, L32
- Grossman, D., Korobkin, O., Rosswog, S., Piran, T. 2013, arXiv: 1307.2943
- Hotokezaka, K., Kiuchi, K., Kyutoku, K., et al. 2013, PRD, 87, 024001
- Huang, Y. F., Dai, Z. G., Lu, T. 1999, MNRAS, 309, 513
- Inserra, C., Smartt, S. J., Jerkstrand, A., et al. 2013, ApJ, 770, 128
- Kasen, D., Bildsten, L. 2010, ApJ, 717, 245
- Kasen, D., Badnell, N. R., Barnes, J. 2013, arXiv e-prints 1303.5788
- Korobkin, O., Rosswog, S., Arcones, A., Winteler, C. 2012, MNRAS, 426, 1940 Kotera, K., Phinney, E. S., Olinto, A. V. 2013, MNRAS, 432, 3228
- Kulkarni, S. R. 2005, ArXiv Astrophysics e-prints (arXiv:astro-ph/0510256)
- Li, L.-X., & Paczyński, B. 1998, ApJ, 507, L59
- Metzger B. D., Berger E., 2012, ApJ, 746, 48
- Metzger B. D., Martinez-Pinedo G., Darbha S., Quataert E.,
- Arcones A., Kasen D., Thomas R., Nugent P., Panov I. V.,
- Zinner N. T., 2010, MNRAS, 406, 2650 Metzger, B. D., Vurm, I., Hascoet, R., Beloborodov, A. M. 2013,
- arXiv e-prints 1307.8115

- Nakar E., Piran T., 2011, Nature, 478, 82
- Nissanke, S., Kasliwal, M., Georgieva, A. 2013, ApJ, 767, 124
- Piran T., Nakar E., Rosswog S., 2013, Mon. not. RAS., 430, 2121
- Quataert, E., Kasen, D. 2012, MNRAS, 419, L1
- Rezzolla, L., Giacomazzo, B., Baiotti, L., et al. 2011, ApJ, 732, L6 Roberts L. F., Kasen D., Lee W. H., Ramirez-Ruiz E., 2011,
- ApJL, 736, L21
- Rosswog S., 2005, ApJ, 634, 1202
- Rosswog S., Piran T., Nakar E., 2013, MNRAS, 430, 2585
- Rowlinson, A., O'Brien, P. T., Tanvir, N. R., et al. 2010, MNRAS, 409, 531
- Rowlinson, A., O'Brien, P. T., Metzger, B. D., Tanvir, N. R., and Levan, A. J. 2013, MNRAS, 430, 1061
- Tanaka, M., Hotokezaka, K. 2013, arXiv e-prints 1306.3742
- Takami, H., Kyutoku, K., Ioka, K., 2013, arXiv eprints 1307.6805 Virgili, F., Zhang, B., O'Brien, P., Troja, E. 2011, ApJ, 727, 109 Yu, Y. W., Cheng, K. S., Cao, X. F. 2010, ApJ, 715, 477

- Zhang, B. 2013, ApJL, 763, L22
- Zhang, B. & Mészáros, P. 2001, ApJ, 552, L35
- Zhang, B., Yan, H. 2011, ApJ, 726, 90