Subtle leakage of a Majorana mode into a quantum dot

E. Vernek, 1,2 P. H. Penteado, A. C. Seridonio, and J. C. Egues²

¹Instituto de Física, Universidade Federal de Uberlândia, Uberlândia, Minas Gerais 38400-902, Brazil.

²Instituto de Física de São Carlos, Universidade de São Paulo, São Carlos, São Paulo 13560-970, Brazil

³Departamento de Física e Química, Universidade Estadual Paulista, Ilha Solteira, São Paulo 15385-000, Brazil

(Dated: October 31, 2018)

We investigate quantum transport through a quantum dot connected to source and drain leads and side-coupled to a topological superconducting nanowire (Kitaev chain) sustaining Majorana end modes. Using a recursive Green's function approach, we determine the local density of states (LDOS) of the system and find that the end Majorana mode of the wire leaks into the dot thus emerging as a unique dot level *pinned* to the Fermi energy ε_F of the leads. Surprisingly, this resonance pinning, resembling in this sense a "Kondo resonance", occurs even when the gate-controlled dot level $\varepsilon_{\text{dot}}(V_g)$ is far above or far below ε_F . The calculated conductance G of the dot exhibits an unambiguous signature for the Majorana end mode of the wire: in essence, an off-resonance dot $[\varepsilon_{\text{dot}}(V_g) \neq \varepsilon_F]$, which should have G = 0, shows instead a conductance $e^2/2h$ over a wide range of V_g , due to this pinned dot mode. Interestingly, this pinning effect only occurs when the dot level is coupled to a Majorana mode; ordinary fermionic modes (e.g., disorder) in the wire simply split and broaden (if a continuum) the dot level. We discuss experimental scenarios to probe Majorana modes in wires via these leaked/pinned dot modes.

PACS numbers: 03.67.Lx, 71.10.Pm, 74.25.F-, 74.45.+c, 73.21.La, 73.63.Kv

I. INTRODUCTION

Zero-bias anomalies in transport properties are one of the most intriguing features of the low-temperature physics in nanostructures. The canonical example is the zero-bias peak in the conductance of interacting quantum dots coupled to metallic contacts, which is a clear manifestation of the Kondo effect^{1,2} arising from the dynamical screening of the unpaired electron spin in the quantum dot by the itinerant electrons of the leads. Another example is the Andreev bound state arising from electron and hole scattering at a normal-superconductor interface.³

Recently, a new type of zero-bias anomaly has emerged in connection with the appearance of Majorana bound states in Zeeman split nanowires with spin-orbit interaction in close proximity to an s-wave superconductor. It is theoretically well established that these "topological" superconducting wires sustain chargeless zero-energy end states with peculiar features such as braiding statistics, possibly relevant for topological quantum computation. Experimentally, however, there is still controversy as to what the observed zero-bias peak really means: Kondo effect, Andreev bound states and disorder effects are some of the possibilities. Franz summarizes and discusses these issues in Ref. 16.

Here we propose a direct way to probe the Majorana end mode arising in a topological superconducting nanowire by measuring the two-terminal conductance G through a dot side-coupled to the wire, Figs. 1(a) and 1(b). Using an exact recursive Green's function approach, we calculate the local density of states (LDOS) of the dot and wire, and show that the Majorana end mode of the wire leaks into the dot¹⁷ thus giving rise to a Majorana resonance in the dot, Figs. 1(c) and 1(d). Surprisingly, we find that this dot Majorana mode is pinned to the Fermi level ε_F of the leads even when the gate controlled dot level $\varepsilon_{\rm dot}(V_g)$ is far off resonance $\varepsilon_{\rm dot}(V_g) \neq \varepsilon_F$.

Based on the results above, we suggest three experimental ways of probing the Majorana end mode in the wire via

the leaked/pinned Majorana mode in the dot: (i) with the dot kept off resonance $[\varepsilon_{dot}(V_g) \neq \varepsilon_F]$ one can measure G vs t_0 , the wire-dot coupling t_0 can be controlled by an external gate, to see the emergence of the $e^2/2h$ peak in G as the Majorana end mode "leaks" into the dot, Fig. 1(e) (cf. ρ_{dot} and ρ_1 , see also Fig. 2); (ii) Alternatively, one can measure G vs V_g over a range in which $\varepsilon_{dot}(V_g)$ runs from far below to far above the Fermi-level of the leads where we find G to be essentially a *plateau* at $e^2/2h$, Figs. 1(f) and 1(g); (iii) Yet another possibility is to drive the wire through a nontopological/topological phase transition, e.g., electrically via the spin-orbit coupling, temperature or the chemical potential μ of the wire (Fig. 3), while measuring the conductance of the dot; the presence/absence of the Majorana end mode in the wire would alter drastically the conductance of the dot, see circles (black) and stars (green) in Fig. 1(g).

The above pinning of the dot Majorana resonance at ε_F is similar to that of Kondo.¹⁸ However, the Kondo resonance only occurs for $\varepsilon_{\text{dot}}(V_g)$ below ε_F [cf. Figs. 1(h) and 1(i)] and yields a conductance peak at e^2/h (per spin) instead. Even though there is no Kondo effect in our system (spinless dot), we conjecture that this symmetry of the dot-Majorana resonance with respect to $\varepsilon_{\text{dot}}(V_g)$ above and below ε_F could be used to distinguish Majorana-related peaks from those arising from the usual Kondo effect whenever this effect is relevant.¹⁹ Moreover, this Majorana resonance in the dot follows quite simply by viewing the dot as an additional site (though with no pairing gap) of the Kitaev chain.^{20,21} We emphasize that this unique pinning occurs only when the dot is coupled to a Majorana mode – a half-fermion state. When the dot is coupled to usual fermionic modes (bound, e.g., due to disorder, or not) in the wire, its energy level will simply split and broaden as we discuss later on. A spin full version of our model with a Hubbard U interaction in the dot yields similar results.²²

The paper is organized as follows. In Secs. II and III we present the Hamiltonian that describes our system and introduce the Majorana Greens functions that we use to calculate

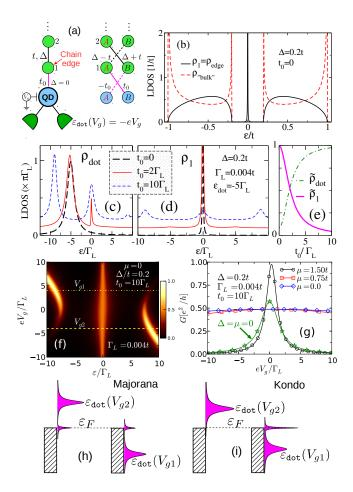


FIG. 1. (Color online) (a) Illustration of (left) a quantum dot (QD) side-coupled to a Kitaev wire and to two metallic leads and (right) the Majorana representation of the dot and the Kitaev chain. (b) "Bulk" [dashed (red) line] and edge [solid (black) line] chain LDOS for t=10 meV, $\mu=0$, $\Delta=2$ meV, $\Gamma_L=40$ μ eV and $t_0=0$. LDOS of the dot $\rho_{\rm dot}$ (c) and of the first site of the Kitaev chain ρ_1 (d) for the same set of parameters as in (b) and various values of t_0 . For clarity, the curves in (c) and (d) are offset along the y-axis. (e) $\tilde{\rho}_{\rm dot}=\rho_{\rm dot}(0)/\rho_{\rm dot}^{\rm max}$ at $\varepsilon=0$ as functions of t_0 , in which $\rho_{\rm dot,1}^{\rm max}=\max[\rho_{\rm dot,1}(\varepsilon=0,t_0)]$. (f) Color map of the LDOS of the dot vs ε and eV_g . (g) Conductance G vs eV_g for the same set of parameters as in (b) for various values of μ . For comparison we show the case $\Delta=\mu=0$ [stars (green)]. In (h) and (i) we sketch the LDOS of the dot for the Majorana and Kondo cases, respectively.

the relevant physical quantities, respectively. In Sec. IV we present our numerical results and discussions. Finally, we summarize our main findings in Sec. V.

II. MODEL HAMILTONIAN

We consider a single-level spinless quantum dot coupled to two metallic leads and to a Kitaev chain, ²² Fig. 1(a). To realize a single-level dot ('spinless' dot regime), we consider a dot with gate controlled Zeeman-split levels $\varepsilon_{dot}^{\downarrow}(V_g) = -eV_g$ (e > 0) and $\varepsilon_{dot}^{\uparrow}(V_g) = \varepsilon_{dot}^{\downarrow}(V_g) + V_Z$, with V_Z the Zeeman

energy. By varying V_g such that $|eV_g| < V_Z/2$ we can maintain the dot either empty [i.e., both spin-split levels above the Fermi level ε_F (taken as zero) of the leads] or singly occupied [i.e., only one spin-split dot level, e.g., $\varepsilon_{dot}^{\downarrow}(V_g)$ below ε_F]. This is the relevant spinless regime in our setup.²³ Typically [e.g., Fig. 1(g)], we vary $|eV_g| < 10\Gamma_L = 0.4$ meV, assuming a realistic Zeeman energy to attain topological superconductivity, i.e., $V_Z \simeq 0.8$ meV [see Rainis et al. in Ref. 26]. This picture also holds true in the presence of a Hubbard U term in the dot citemapping-U). In this spinless regime, our Hamiltonian is $H = H_{\text{chain}} + H_{\text{dot}} + H_{\text{dot-chain}} + H_{\text{leads}} + H_{\text{dot-leads}}$, with H_{chain} describing the chain

$$H_{\text{chain}} = -\mu \sum_{j=1}^{N} c_{j}^{\dagger} c_{j} - \frac{1}{2} \sum_{j=1}^{N-1} \left[t c_{j}^{\dagger} c_{j+1} + \Delta e^{i\phi} c_{j} c_{j+1} + H.c. \right],$$
(1)

N is the number of chain sites, c_j^{\dagger} (c_j) creates (annihilates) a spinless electron in the j-th site and ϕ is an arbitrary phase. The parameters t and Δ denote the inter-site hopping and the superconductor pairing amplitude of the Kitaev model, respectively; its chemical potential is μ .

The single-level dot Hamiltonian H_{dot} is

$$H_{\text{dot}} = (\varepsilon_{\text{dot}} - \varepsilon_F) c_0^{\dagger} c_0, \tag{2}$$

 c_0^{\dagger} (c_0) creates (annihilates) a spinless electron in the dot with energy $\varepsilon_{\rm dot} = -eV_g$ and $H_{\rm leads}$ denotes the free electron source (S) and drain (D) leads

$$H_{\text{leads}} = \sum_{\mathbf{k}, \ell=S, D} (\varepsilon_{\ell, \mathbf{k}} - \varepsilon_F) c_{\ell, \mathbf{k}}^{\dagger} c_{\ell, \mathbf{k}}, \tag{3}$$

where $c_{\ell,\mathbf{k}}^{\dagger}$ ($c_{\ell,\mathbf{k}}$) creates (annihilates) a spinless electron with wavevector \mathbf{k} in the leads, whose Fermi level is ε_F . The coupling between the QD and the first site of the chain and between the QD and the leads are, respectively,

$$H_{\text{dot-chain}} = t_0 \left(c_0^{\dagger} c_1 + c_1^{\dagger} c_0 \right) \tag{4}$$

and

$$H_{\text{dot-leads}} = \sum_{\mathbf{k},\ell=S,D} \left(V_{\ell,\mathbf{k}} c_0^{\dagger} c_{\ell,\mathbf{k}} + H.c. \right). \tag{5}$$

The quantity $V_{\ell,\mathbf{k}}$ is the tunneling between the QD and the source and drain leads and t_0 is the hopping amplitude between the QD and the Kitaev chain.

III. RECURSIVE GREEN'S FUNCTION AND LDOS

Our model and approach are similar to those of Ref. 27 and go beyond low-energy effective Hamiltonians. ²⁸ Let us introduce the Majorana fermions $\gamma_{\alpha j}$, $\alpha = A, B$, via $c_j = e^{-i\phi/2}(\gamma_{Bj} + i\gamma_{Aj})/2$ and $c_j^{\dagger} = e^{i\phi/2}(\gamma_{Bj} - i\gamma_{Aj})/2$, $j = 0 \cdots N$ (j = 0 is the dot). ^{20,29} The $\gamma_{\alpha j}$'s obey $[\gamma_{\alpha j}, \gamma_{\alpha' j'}]_+ = 2\delta_{\alpha \alpha'}\delta_{jj'}$ and $\gamma_{\alpha j}^{\dagger} = \gamma_{\alpha j}$. We now define the Majorana retarded Green's function

$$M_{\alpha i,\beta j}(\varepsilon) = -i \int_{-\infty}^{\infty} \Theta(\tau) \langle [\gamma_{\alpha i}(\tau), \gamma_{\beta j}(0)]_{+} \rangle e^{i\varepsilon(\tau)} d\tau, \quad (6)$$

where $\langle \cdots \rangle$ denotes either a thermodynamic average or a ground state expectation value at zero temperature; $\Theta(x)$ is the Heaviside function and $\varepsilon \to \varepsilon + i\eta$, with $\eta \to 0^+$. We can express the electron Green's function as

$$G_{ij}(\varepsilon) = \frac{1}{4} \left[M_{Ai,Aj} + M_{Bi,Bj}(\varepsilon) + i \left(M_{Ai,Bj} - M_{Bi,Aj} \right) \right] \tag{7}$$

and determine the electronic LDOS $\rho_i(\varepsilon) = (-1/\pi) \text{Im } G_{ii}(\varepsilon)$,

$$\rho_{j}(\varepsilon) = \frac{1}{4} \left[\mathcal{A}_{j}(\varepsilon) + \mathcal{B}_{j}(\varepsilon) - \frac{1}{\pi} \text{Re} \left[M_{Aj,Bj}(\varepsilon) - M_{Bj,Aj}(\varepsilon) \right] \right]. \tag{8}$$

In (8) we have introduced the Majorana LDOS $\mathcal{A}_j(\varepsilon) = (-1/\pi) \text{Im } M_{A_j,A_j}(\varepsilon)$ and $\mathcal{B}_j(\varepsilon) = (-1/\pi) \text{Im } M_{B_j,B_j}(\varepsilon)$.

Using the equation of motion for the Green's functions, we obtain a set of coupled matrix equations, e.g., for j = 0 (dot)

$$\mathbf{M}_{00}(\varepsilon) = \bar{\mathbf{m}}_{00}(\varepsilon) + \bar{\mathbf{m}}_{00}(\varepsilon)\mathbf{W}_{0}^{\dagger}\mathbf{M}_{10}(\varepsilon), \tag{9}$$

where $\mathbf{M}_{ii}(\varepsilon)$ is [see Eq. (6)]

$$\mathbf{M}_{ij}(\varepsilon) = \begin{bmatrix} M_{Ai,Aj}(\varepsilon) & M_{Ai,Bj}(\varepsilon) \\ M_{Bi,Aj}(\varepsilon) & M_{Bi,Bj}(\varepsilon) \end{bmatrix}, \tag{10}$$

 $\bar{\mathbf{m}}_{jj}(\varepsilon) = [\mathbf{I} - \mathbf{m}_{jj}(\varepsilon)\mathbf{V}_j]^{-1}\mathbf{m}_{jj}(\varepsilon) \text{ and } \mathbf{m}_{jj}(\varepsilon) = 2[\varepsilon - \Sigma_0(\varepsilon)\delta_{0,j}]^{-1}\mathbf{I}. \text{ Here } \Sigma_0(\varepsilon) \equiv \Sigma_{\text{dot}} = 2\sum_{\mathbf{k}}|\tilde{V}_{\mathbf{k}}|^2[(\varepsilon - \tilde{\varepsilon}_{\mathbf{k}})^{-1} + (\varepsilon + \tilde{\varepsilon}_{\mathbf{k}})^{-1}] \text{ is the dot level broadening (leads), with } \tilde{\varepsilon}_{\mathbf{k}} = \varepsilon_{\mathbf{k}} - \varepsilon_F, V_{S\mathbf{k}} = V_{D\mathbf{k}} = \tilde{V}_{\mathbf{k}}/\sqrt{2} \text{ and } \mathbf{I} \text{ the } 2 \times 2 \text{ identity matrix. Finally,}$

$$\mathbf{V}_{j} = \frac{1}{2} \begin{pmatrix} 0 & i\mu_{j} \\ -i\mu_{j} & 0 \end{pmatrix} \quad \text{and} \quad \mathbf{W}_{j} = \frac{1}{2} \begin{bmatrix} 0 & iW_{j}^{(+)} \\ iW_{j}^{(-)} & 0 \end{bmatrix}, \tag{11}$$

with $\mu_0 = eV_g - 2\sum_{\mathbf{k}}|\tilde{V}_{\mathbf{k}}|^2[(\varepsilon - \tilde{\varepsilon}_{\mathbf{k}})^{-1} - (\varepsilon + \tilde{\varepsilon}_{\mathbf{k}})^{-1}], \ W_0^{(\pm)} = \pm t_0$, and $\mu_j = \mu$ and $W_j^{(\pm)} = (\Delta \pm t)/2$ for all j > 0. The quantity $W_j^{(\pm)}$ is an effective coupling matrix, see Fig. 1(a). In the wide band limit and assuming a constant $\tilde{V}_{\mathbf{k}} = \sqrt{2}\tilde{V}$, we obtain $\Sigma_{\text{dot}}(\varepsilon) = -2i\Gamma_L$ and $\mu_0 = eV_g = -\varepsilon_{\text{dot}}$, with the broadening $\Gamma_L = 2\pi|\tilde{V}|^2\rho_L$ and $\rho_L = \rho(\varepsilon_F)$ being the DOS of the leads. Similarly to (9), we find for the first site (j=1) of the chain

$$\mathbf{M}_{11}(\varepsilon) = \tilde{\mathbf{m}}_{11}(\varepsilon) + \tilde{\mathbf{m}}_{11}(\varepsilon)\mathbf{W}_{1}^{\dagger}\mathbf{M}_{21}(\varepsilon), \tag{12}$$

with $\tilde{\mathbf{m}}_{11}(\varepsilon) = \left[\mathbf{I} - \bar{\mathbf{m}}_{11}(\varepsilon)\mathbf{W}_0\bar{\mathbf{m}}_{00}(\varepsilon)\mathbf{W}_0^{\dagger}\right]^{-1}\bar{\mathbf{m}}_{11}(\varepsilon)$. We can then recursively obtain the Majorana matrix at any site.

IV. NUMERICAL RESULTS

Following realistic simulations^{26,30} and experiments,⁸ here we assume t=10 meV, the dot level broadening $\Gamma_L=4.0\times 10^{-3}t=40~\mu\text{eV}$ and set $\varepsilon_F=0$ (we also set $\phi=0$). In Fig. 1(b) we show the LDOS as a function of the energy ε for a site in the middle and on the edge of the chain, $\rho_{\text{"bulk"}}$ [dashed (red) curve] and $\rho_1=\rho_{\text{edge}}$ [solid (black) curve], respectively, for $t_0=0$ (decoupled chain) and $\Delta=0.2t=2$ meV. Note that $\rho_{\text{"bulk"}}$ is fully gapped, while $\rho_1=\rho_{\text{edge}}$ exhibits a midgap zero-energy peak, corresponding to the end Majorana state of the chain.

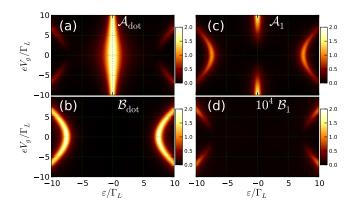


FIG. 2. (Color online) Color map of the local density of states for Majoranas "A" (top) and "B" (bottom) at the dot (left) and at the first site of the chain (right), as a function of ε and eV_g for t=10 meV, $\Delta=0.2t$, $\Gamma_L=40~\mu eV$, $t_0=10\Gamma_L$ and $\mu=0$. Panel (d) shows $10^4 \mathcal{B}_1$.

Figures 1(c) and 1(d) show the LDOS of the dot ρ_{dot} and of the first chain site ρ_1 as functions of ε for $\varepsilon_{dot} = -5\Gamma_L$ and three different values of t_0 . For clarity, the curves are offset vertically. For $t_0 = 0$ [long dashed (black) line] we see just the usual single particle peak of width Γ_L centered at $\varepsilon = \varepsilon_{\text{dot}}$. Observe that there is essentially no density of states at $\varepsilon = 0$, since the dot level is far below the Fermi level of the leads. As we increase t_0 to $2\Gamma_L$ [fine solid (red) line], however, we observe the emergence of a sharp peak at $\varepsilon = 0$ in addition to the peak at $\varepsilon \approx \varepsilon_{\text{dot}}$. For $t_0 = 10\Gamma_L$ [dashed (blue) line in Fig. 1(c)], the single-particle peak in ρ_{dot} slightly moves to lower energies while its zero-energy peak increases to 0.5 (in units of $\pi\Gamma_L$). As the this peak appears in $\rho_{\rm dot}$ for increasing t_0 's, the Majorana central peak in Fig. 1(d) decreases. We can still see a peak in ρ_1 for $t_0 = 10\Gamma_L$, dashed (blue) line in Fig. 1(d), but much weaker than its $t_0 = 0$ value. We further show $\tilde{\rho}_{\text{dot}} = \rho_{\text{dot}}(0)/\rho_{\text{dot}}^{\text{max}}$ and $\tilde{\rho}_{1} = \rho_{1}(0)/\rho_{1}^{\text{max}}$, $\rho_{\text{dot},1}^{\text{max}} = \max[\rho_{\text{dot},1}(\varepsilon=0,t_{0})]$, vs t_{0} in Fig. 1(e) clearly showing the wire Majorana leakage into the dot.

In Fig. 1(f) we display a color map of the electronic LDOS $\rho_{\rm dot}$ vs ε and eV_g for the wire in the topological phase ($\Delta > 0$ and $|\mu| < t$) with $\mu = 0$. At $eV_g = 0$ we see three bright regions that correspond to the three peaks of $\rho_{\rm dot}$ vs. ε Ref. 27. In contrast, by fixing $\varepsilon = 0$ and varying eV_g , we see that the zero-energy peak remains essentially unchanged over the range of eV_g shown. More strikingly, this central peak is pinned at $\varepsilon = \varepsilon_F = 0$ for $eV_g > 0$ and $eV_g < 0$. The pinning for $\varepsilon_{\rm dot}$ below $\varepsilon_F = 0$ is similar to that of the Kondo resonance, which, however, is known to occur at $\pi\Gamma_L$, cf Figs. 1(h) and 1(i).

Here again one can measure G vs V_g [Fig. 1(g)]: for the wire in its trivial phase ($|\mu| > t$), e.g., $\mu = 1.5t$ [circles (black)], G exhibits a single peak, whose maximum corresponds to $\varepsilon_{\rm dot}(V_g)$ crossing the Fermi level. Note that the peak is not at $eV_g=0$ but slightly shifted. This arises from the small real part of the self energy in the dot Green's function. In the topological phase ($|\mu| < t$), e.g. $\mu = 0$ and $\mu = 0.75t$ [squares (red) and diamonds (blue), respectively], we see an almost constant $G \simeq e^2/2h$ for eV_g up to $\pm 10\Gamma_L$. This conductance plateau is similar to that of Kondo, 1 except that here G is half of it (per

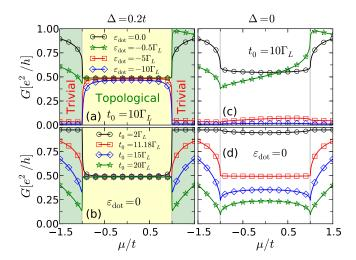


FIG. 3. (Color online) Conductance G as a function of μ for t=10 meV, $\Delta=0.2$ meV and (a) $t_0=10\Gamma_L$ and different values of $\varepsilon_{\rm dot}$ and (b) $\varepsilon_{\rm dot}=0$ and distinct t_0 's. The lighter (yellow) and darker (green) regions in (a) and (b) highlight the topological ($|\mu| < t$) and trivial ($|\mu| > t$) phases of the chain, respectively. Panels (c) and (d) correspond to (a) and (b), respectively, but for $\Delta=0$.

spin) and the plateau occurs even for $\varepsilon_{\text{dot}} > \varepsilon_F$.

The Majorana LDOS \mathcal{A}_{dot} and \mathcal{B}_{dot} shown in Figs. 2(a) and 2(b), respectively, as functions of ε and eV_g [same parameters as in Fig. 1(f)], display a zero-energy peak in \mathcal{A}_{dot} and none in \mathcal{B}_{dot} . This shows that the pinned dot-Majorana peak in Fig. 1(f) arises from Majorana A only. We note that the peaks in \mathcal{B}_{dot} at $\varepsilon \approx \pm 7\Gamma_L$ (for $eV_g = 0$) are affected by the dot-wire Majorana coupling as compared to the $\Delta = t$ case. For couplings to any ordinary fermionic wire modes, the dot LDOS would obey $\mathcal{A}_{dot} = \mathcal{B}_{dot}$ and it would split and broaden.

Figures 2(c) and 2(d) show that the Majorana LDOS of the first chain site \mathcal{A}_1 and \mathcal{B}_1 have no zero-energy peaks, thus indicating that the wire end mode has indeed leaked into the dot. We see two peaks in \mathcal{A}_1 at $\varepsilon=\pm 7\Gamma_L$ [see Fig. 2(b)] resulting from the coupling $\sim t_0$ between A_1 and B_{dot} , see Fig. 1(a). A careful look at Fig. 2(c) reveals an enhancement of the zero-energy peaks for $eV_g\gtrsim 5\Gamma_L$, as a result of the coupling between the dot Majorana A and the Majoranas of the chain via a finite ε_{dot} . The strength of this peak is much smaller than its magnitude without the dot.

Figure 3(a) shows the conductance G vs μ for several ε_{dot} 's [same parameters as in Figs. 1(f) and 1(g)]. For $\varepsilon_{\text{dot}}=0$ [circles (black)] and $|\mu|>t$ (trivial phase), G arises from the single-particle dot level at ε_F . The effect of the chain is essentially to shift and broaden ε_{dot} , so that the value e^2/h is reached only for $|\mu|\gg t$. As μ varies across $\pm t$, the wire undergoes a trivial-to-topological transition and G suddenly decreases to $e^2/2h$ as the leaked dot Majorana appears. For $\varepsilon_{\text{dot}}\neq 0$ the asymptotic ($|\mu|\gg t$) value of the G is no longer e^2/h as ε_{dot}

cannot attain ε_F . The squares (red) and diamonds (blue) in Fig. 3(a) show a tiny conductance for $\mu > t$. However, as $|\mu|$ becomes smaller than t both curves rapidly go to $e^2/2h$.

In Fig. 3(b) we fix $\varepsilon_{\text{dot}} = 0$ and plot the conductance G as a function of μ for distinct t_0 's. As t_0 increases, G remains pinned at $e^2/2h$ in the topological regime, while it decreases in the trivial phase since the dot level shifts due to the chain self energy $\sim t_0^2$. Figures 3(c) and 3(d) show G for $\Delta = 0$ and the same parameters as in Figs. 3(a) and 3(b), respectively. For $|\mu| < t$ the G is very sensitive to ε_{dot} for a fixed $t_0 = 10\Gamma_L$ [Fig. 3(c)], and to t_0 for $\varepsilon_{\text{dot}} = 0$ [Fig. 3(d)], which contrasts with its practically constant value for $\Delta = 0.2t$, Figs. 3(a) and 3(b). This is so because the wire acts as a third normal lead for $\Delta = 0$ and $t_0 \neq 0$, so the source-drain G, e.g., for $\mu = 0$, reduces to $G = (e^2/h)\Gamma_L/(\Gamma_L + \Gamma_{\text{chain}})$, where $\Gamma_{\text{chain}} = 2t_0^2/t$ is the broadening due to the chain.³¹ Curiously, for $t_0 = 11.18\Gamma_L$ and $\varepsilon_{\text{dot}} = 0$ the G curves are indistinguishable for $\Delta = 0$ and $\Delta \neq 0$, being pinned at $e^2/2h$ in the topological and trivial phases, cf. squares in 3(d) and 3(c). Therefore, the peak value $G = e^2/2h$, first found in Ref. 27 in a similar setup as ours but only for an on-resonance dot (i.e., $\varepsilon_{\text{dot}} = 0 = \varepsilon_F$), is not per se a 'smoking-gun' evidence for a Majorana end mode in conductance measurements, as we find that this peak value can appear even in the trivial phase of the wire. One should vary, e.g., ε_{dot} and/or t_0 to tell these phases apart as we do in Fig. 3. Finally, the kinks in 3(d) [e.g., diamonds (blue) and stars (green)] result from discontinuities in $\Sigma_{\text{chain}}^{31}$ at $\mu = \pm t$.

V. CONCLUDING REMARKS

We have used an exact recursive Green's function approach to calculate the LDOS and the two-terminal conductance G through a quantum dot side-coupled to a Kitaev wire. Interestingly, we found that the end Majorana mode of the wire leaks into the quantum dot thus originating a resonance pinned to the Fermi level of the leads ε_F . In contrast to the usual Kondo resonance arising only for ε_{dot} below ε_F , this unique dot-Majorana resonance appears pinned to ε_F even when the gate-controlled energy level $\varepsilon_{\text{dot}}(V_g)$ is far above or below ε_F , provided that the wire is in its topological phase. This leaked Majorana dot mode provides a clear-cut way to probe the Majorana mode of the wire via conductance measurements through the dot.

ACKNOWLEDGMENTS

We acknowledge helpful discussions with F. M. Souza. J.C.E. also acknowledges valuable discussions with D. Rainis. This work was supported by the Brazilian agencies CNPq, CAPES, FAPESP, FAPEMIG, and PRP/USP within the Research Support Center Initiative (NAP Q-NANO).

D. Goldhaber-Gordon, H. Shtrikman, D. Mahalu, D. Abusch-Magder, U. Meirav, and M. A. Kastner, Nature 391, 156 (1998).

² S. M. Cronenwett, T. H. Oosterkamp, and L. P. Kouwenhoven, Science 281, 540 (1998).

- ³ A. A. Golubov, A. Brinkman, Y. Tanaka, I. I. Mazin, and O. V. Dolgov, Phys. Rev. Lett. **103**, 077003 (2009).
- ⁴ R. M. Lutchyn, J. D. Sau, and S. Das Sarma, Phys. Rev. Lett. **105**, 077001 (2010).
- ⁵ Y. Oreg, G. Refael, and F. von Oppen, Phys. Rev. Lett. **105**, 177002 (2010).
- ⁶ A.Y. Kitaev, Ann. Phys. **303**, 2 (2003).
- ⁷ C. Nayak, S. H. Simon, A. Stern, M. Freedman, and S. Das Sarma, Rev. Mod. Phys. **80**, 1083 (2008).
- ⁸ V. Mourik, K. Zuo, S. M. Frolov, S. R. Plissard, E. P. A. M. Bakkers, and L. P. Kouwenhoven, Science 336, 1003 (2012).
- ⁹ M. T. Deng, C. L. Yu, G. Y. Huang, M. Larsson, P. Caroff, and H. Q. Xu, Nano Letters **12**, 6414 (2012).
- ¹⁰ A. Das, Y. Most, Y. Oreg, M. Heiblum, and H. Shtrikman, Nat. Phys. 8, 887 (2012).
- E. J. H. Lee, X. Jiang, R. Aguado, G. Katsaros, C. M. Lieber, and S. De Franceschi, Phys. Rev. Lett. 109, 186802 (2012).
- ¹² A. D. K. Finck, D. J. Van Harlingen, P. K. Mohseni, K. Jung and X. Li, Phys. Rev. Lett. **110**, 126406 (2013).
- ¹³ K. T. Law, P. A. Lee, and T. K. Ng, Phys. Rev. Lett. **103**, 237001 (2009).
- ¹⁴ D. I. Pikulin, J. P. Dahlhaus, M. Wimmer, H. Schomerus, and C. W. J. Beenakker, New J. Phys. 14, 125011 (2012).
- ¹⁵ H. O. H. Churchill, V. Fatemi, K. Grove-Rasmussen, M. T. Deng, P. Caroff, H. Q. Xu, and C. M. Marcus, Phys. Rev. B 87, 241401 (2013).
- ¹⁶ M. Franz, Nat. Nanotechnol. **8**, 149 (2013).
- ¹⁷ Interestingly, Klinovaja and Loss [Phys. Rev. B 86, 085408 (2012)] have reported Majorana modes leaking across a superconducting-normal interface. See also D. Chevallier, D. Sticlet, P. Simon, and C. Bena, Phys. Rev. B 85, 235307 (2012).
- ¹⁸ A. C. Hewson, The Kondo problem to heavy fermions (Cambridge University Press, 1993).
- When the Kondo resonance coexists with the dot Majorana mode, the total conductance through the dot should ideally attain $3e^2/2h$ [e^2/h (due to Kondo) + $e^2/2h$ (Majorana)], as was found by Lee et al [Phys. Rev. B **87**, 241402 (2013)] for a dot in the resonant-

- tunneling regime. See also Cheng et al. (arXiv:1308.4156) and Golub et al. [Phys. Rev. Lett. **107**, 176802 (2011)] for a discussion on the interplay between Kondo and Majorana induced couplings in a quantum dot.
- ²⁰ A. Y. Kitaev, Phys.-Usp. **44**, 131 (2001).
- For an interesting proposal for the realization of the Kitaev chain see: I. C. Fulga, A. Haim, A. R. Akhmerov, and Y. Oreg, New J. Phys. 15, 045020 (2013).
- We have also implemented a spin-full version of our system, considering a tight-binding nanowire + Rashba spin-orbit interaction + proximity-induced superconductivity + a Zeeman field (a wire with these ingredients can be mapped onto the Kitaev chain, ^{24,25}) which corroborates our findings. In addition, We have considered a Hubbard *U* term in the dot and verified that our results still hold, provided that only a single spin-split dot level lies below the Fermi level of the leads (i.e., Coulomb blockade is irrelevant in this regime). These results will be described elsewhere.
- Interestingly, this regime (empty or singly occupied dot) should by itself prevent the Kondo effect and Andreev bound states in our setup. Andreev bound states, however, have a strong gate voltage dependence as reported by Deacon *et al.* [Phys. Rev. Lett. **104**, 076805 (2010)] and appear (mostly) as doublets not pinned to ε_F [see also Lee *et al.*, Nat. Nanotechnol. **9**, 79 (2014)].
- ²⁴ Alicea, Phys. Rev. B **81**, 125318 (2010).
- ²⁵ J. Alicea, Y. Oreg, G. Refael, F. von Oppen, and M. P. A. Fisher, Nat. Phys. 7, 412 (2011).
- ²⁶ D. Rainis, L. Trifunovic, J. Klinovaja, and D. Loss, Phys. Rev. B 87, 024515 (2013).
- ²⁷ D. E. Liu, and H. U. Baranger, Phys. Rev. B **84**, 201308 (2011).
- ²⁸ M. Leijnse and K. Flensberg, Phys. Rev. B **84**, 140501 (2011).
- ²⁹ J. Alicea, Rep. Prog. Phys. **75**, 076501 (2012).
- ³⁰ E. Prada, P. San-Jose, and R. Aguado, Phys. Rev. B 86, 180503(R) (2012).
- The general expression for the conductance at T=0 is $G=\Gamma_L (\Gamma_L \text{Im } \Sigma_{\text{chain}}) / [(\text{Re } \Sigma_{\text{chain}})^2 + (\Gamma_L \text{Im } \Sigma_{\text{chain}})^2]$, with $\Sigma_{\text{chain}} = 2t_0^2 \left(1 \sqrt{1 g_0^2 t^2}\right) / g_0 t^2$ and $g_0 = (-\mu + i\eta)^{-1}$.