Corotation resonance and overstable oscillations in black-hole accretion discs: general-relativistic calculations

Jiří Horák,¹ and Dong Lai²

¹Astronomical Institute of the Academy of Sciences, Boční II 1401/1a, 141-31 Praha 4, CZ ²Department of Astronomy, Cornell University, Ithaca, NY 14853, USA

Received; Accepted

ABSTRACT

We study the dynamics of spiral waves and oscillation modes in relativistic rotating discs around black holes. Generalizing the Newtonian theory, we show that wave absorption can take place at the corotation resonance, where the pattern frequency of the wave matches the background disc rotation rate. We derive the general relativistic expression for the disc vortensity (vorticity divided by surface density), which governs the behaviour of density perturbation near corotation. Depending on the gradient of the generalized disc vortensity, corotational wave absorption can lead to the amplification or damping of the spiral wave. We apply our general theory of relativistic wave dynamics to calculate the non-axisymmetric inertial-acoustic modes (also called p-modes) trapped in the inner-most region of a black hole accretion disc. Because general relativity changes the profiles of the radial epicyclic frequency and disc vortensity near the inner disc edge close to the black hole, these p-modes can become overstable under appropriate conditions. We present the numerical results of the frequencies and growth rates of p-modes for various black hole spin and model disc parameters (the surface density profile and sound speed), and discuss their implications for understanding the enigmatic high-frequency quasi-periodic oscillations observed in black hole X-ray binaries.

Key words: accretion, accretion discs – hydrodynamics – instabilities – waves – X-rays: binaries.

1 INTRODUCTION

High-frequency quasi-periodic oscillations (HFQPOs) in the X-ray fluxes have been observed from a number of black hole (BH) X-ray binaries since the late 1990s. Their frequencies (40-450 Hz) are comparable to the orbital frequency of a test mass close to the BH (within 10 gravitational radii) and do not vary significantly in response to sizeable (factors of 5 or more) changes in the luminosity. Compared to the lowfrequency QPOs, the HFQPOs are weaker and more transient, and are only observed in the 'intermediate state' (or 'steep power-law state') of the X-ray binaries (for reviews, see Remillard & McClintock 2006; Belloni et al. 2012). In addition, several systems show pairs of QPOs with frequency ratios close to 3:2. It is generally recognized that HFQPOs may provide an important information about the BH (mass and spin) and about the dynamics of inner-most accretion flows (Török et al. 2005, e.g.,).

The physical origin of HFQPOs is currently unclear. A number of ideas/models have been suggested or studied to various degrees of sophistication. For example, in the spot models (Stella et al. 1999) the HFQPOs arise from the

© 2013 RAS

Doppler modulation of the radiation from spots orbiting in the inner part of the BH accretion disc. But it is not clear how the position of the spot (a free parameter in these models) is determined and how the spot can survive the differential rotation of the disc. Another class of models identify HFQPOs with various oscillation modes of a finite, pressuresupported accretion torus (Rezzolla et al. 2003; Blaes et al. 2006). However, it is not clear that the accretion flow can be approximated by a torus and how the position and size of the torus are determined. The harmonic relation between the observed frequencies led Abramowicz & Kluźniak (2001) to suggest that the HFQPOs are a result of a nonlinear resonance (see also Kluzniak & Abramowicz 2002). However, detailed calculations of the resonant coupling between the epicyclic modes in slender tori indicates that such resonance is very weak (Horák 2008).

Another class of theoretical models is based on the relativistic diskoseismology (for reviews, see Kato 2001, 2008; Wagoner 2008). Okazaki et al. (1987) first noticed that general-relativistic effects allow oscillation modes to be trapped in the inner region of a BH accretion disc. The g-modes (also called inertial or inertial-gravity modes) have

attracted most attention, because their existence does not require a reflective inner disc boundary. These oscillations have at least one node in the vertical direction and their restoring force results from rotation and gravity. Unfortunately, the non-axisymmetric g-modes are either damped due to corotation resonance (Kato 2003; Li et al. 2003; Tsang & Lai 2009a) or have frequencies too high compared to HFQPOs (Silbergleit & Wagoner 2008). The axisymmetric g-mode trapped around the maximum of the radial epicyclic frequency may account for some single HFQPO frequencies (see Wagoner 2012) and several studies suggested that they may be resonantly excited in the warped or eccentric discs (Kato 2008; Ferreira & Ogilvie 2008; Henisey et al. 2009; Kato 2012). However, the self-trapping property of qmodes can easily destroyed by a weak (sub-thermal) disc magnetic field (Fu & Lai 2009) and turbulence (Arras et al. 2006; Reynolds & Miller 2009).

Perhaps more promising are the disc p-modes (also called inertial acoustic modes). These modes represent nearly horizontal oscillations with almost no vertical structure, whose main restoring force results from pressure gradients. They are trapped between the inner boundary of the disc and the inner Lindblad resonance (ILR), where the condition $\omega - m\Omega = -\kappa$ is satisfied (here, ω is the mode frequency, Ω is the disc rotation rate, m is the azimuthal mode number and κ is the radial epicyclic frequency). Because of their simple two-dimensional (2D) structure, the basic wave properties of the p-modes (e.g., propagation diagram) are not strongly affected by disc magnetic fields (Fu & Lai 2009) and are likely robust in the presence of disc turbulence (see Arras et al. 2006; Reynolds & Miller 2009). Recently, Lai & Tsang (2009), (see also Tsang & Lai 2008, 2009c) showed that the non-axisymmetric p-modes can naturally grow due to the *corotational instability*. This instability arises because of two effects: (1) since the waves inside the ILR carry negative energies while those outside the outer Lindblad resonance (OLR) (where $\omega - m\Omega = \kappa$) carry positive energies; the leakage of the p-waves through the corotation barrier (between ILR and OLR) leads to mode growth. (2) More importantly, when the vortensity of the disc flow ¹, $\zeta = \kappa^2/(2\Omega\Sigma)$ (where Σ is the surface density), has a positive slope at the corotation radius (where $\omega = m\Omega$), wave absorption at the CR leads to amplification of the trapped p-mode. The non-linear evolution of overstable p-modes was recently studied by Fu & Lai (2013) using 2D simulations.

The strong gravity is a key factor for the corotational instability. In Newtonian theory, the vortensity condition $(d\zeta/dr)_{\rm CR} > 0$ is not satisfied for uniform or smooth surface density profile, and the p-modes are strongly damped. In general relativity (GR), the radial epicyclic frequency κ reaches a maximum before decreasing to zero at the innermost stable circular orbit (ISCO). This causes a non-monotonic behaviour in the vortensity profile, making mode growth possible. The previous calculations by Lai & Tsang (2009) and Tsang & Lai (2009c) adopted the pseudo-Newtonian potential of Paczyńsky & Wiita (1980) to mimic the effects of strong gravity. But a quantitative description of the corotational instability and overstable *p*modes of BH accretion discs requires full GR. Note that although oscillation modes of relativistic discs were studied in several previous works (see Ortega-Rodríguez et al. 2008; Wagoner 2008, for reviews), the important role of CR was overlooked in these works.

In this paper, we formulate the theory of the corotational instability in the framework of the GR. In Section 2, we derive the governing equations for vertically integrated perturbations of accretion discs in a general axisymmetric spacetime. These equations are then solved numerically for the particular case of the Kerr spacetime and results are presented in Section 3. Section 4 is devoted to the discussion of our results and their applications to models of HFQPOs.

2 THEORY

2.1 Preliminaries

We consider a fluid disc surrounding a compact object of mass M generating a stationary, axisymmetric space-time. The nonzero components of the corresponding metric tensor are g_{tt} , $g_{t\phi}$, g_{rr} , $g_{\theta\theta}$ and $g_{\phi\phi}$. We employ the (-, +, +, +)-signature of the metric and use the units where G = c = M = 1 throughout the paper.

The components of the inverse metric tensor are given by $g^{tt} = -g_{\phi\phi}/\mathcal{R}^2$, $g^{t\phi} = g_{t\phi}/\mathcal{R}^2$, $g^{\phi\phi} = -g_{tt}/\mathcal{R}^2$, $g^{rr} = 1/g_{rr}$ and $g^{\theta\theta} = 1/g_{\theta\theta}$, in which $\mathcal{R}^2 = g_{t\phi}^2 - g_{tt}g_{\phi\phi}$ (note that $\mathcal{R} \to r \sin \theta$ as $r \to \infty$). We assume that the fluid in the unperturbed disc is in purely orbital motion, neglecting radial infall – this is valid away from the disc inner edge. The contravariant and covariant components of the four-velocity of the fluid are given by

$$u^{\alpha} = u^{t} (\delta^{\alpha}_{t} + \Omega \delta^{\alpha}_{\phi}), \quad u_{\beta} = u_{t} (\delta^{t}_{\beta} - \ell \delta^{\phi}_{\beta}), \tag{1}$$

where $\Omega = u^{\phi}/u^t$ is the angular velocity measured by a distant observer and $\ell = -u_{\phi}/u_t$ measures the specific angular momentum. They are mutually related by

$$\Omega = \frac{g^{t\phi} - \ell g^{\phi\phi}}{g^{tt} - \ell g^{t\phi}}, \quad \ell = -\frac{g_{t\phi} + \Omega g_{\phi\phi}}{g_{tt} + \Omega g_{t\phi}}$$
(2)

Finally, it follows from the normalization of the four-velocity, $u^{\alpha}u_{\alpha} = -1$, that

$$u^t u_t (1 - \ell \Omega) = -1. \tag{3}$$

2.2 Perturbation equations

Dynamics of the disc follows from the Euler equation (we ignore effects of viscosity),

$$\nabla_{\alpha}T^{\alpha}_{\beta} = 0, \quad T^{\alpha}_{\beta} = (e+p)u^{\alpha}u_{\beta} + p\delta^{\alpha}_{\beta}, \tag{4}$$

and from the mass continuity equation,

$$\nabla_{\alpha} \left(\rho u^{\alpha} \right) = \frac{1}{\sqrt{-g}} \partial_{\alpha} \left(\sqrt{-g} \rho u^{\alpha} \right) = 0.$$
(5)

In the above equations, T^{α}_{β} is the stress-energy tensor, e, ρ , p are the energy density, rest-mass density and pressure, respectively, and $g = -g_{rr}g_{\theta\theta}\mathcal{R}^2$ is the determinant of the metric tensor.

 $^{^1\,}$ This applies to barotropic discs, for which the pressure is a unique function of the density. See Tsang & Lai (2009c) for non-barotropic discs.

Perturbing the Euler equation we obtain

$$\{ u^{\alpha} \nabla_{\alpha} (\delta e + \delta p) + \nabla_{\alpha} [(e+p)\delta u^{\alpha}] \} u_{\beta} + (\delta e + \delta p)a_{\beta} + (e+p)\delta a_{\beta} + \nabla_{\beta}\delta p = 0,$$
 (6)

where $a_{\beta} = u^{\alpha} \nabla_{\alpha} u_{\beta}$ is four-acceleration of the flow. The notation δ stands for Eulerian perturbation. The perturbation of a_{β} is given by

$$\delta a_{\beta} = u^{\alpha} \delta u_{\beta,\alpha} + u_{\beta,\alpha} \delta u^{\alpha} - g_{\mu\nu,\beta} u^{\mu} \delta u^{\nu}.$$
⁽⁷⁾

Equation (6) describes the evolution of all components of the four-velocity perturbation. In fact, they are not independent because the four-velocity of the perturbed flow always has to satisfy normalization condition and therefore

$$\delta u_t = -\Omega \delta u_\phi, \quad \delta u^t = \ell \delta u^\phi. \tag{8}$$

Since the unperturbed flow is stationary and axisymmetric, we further assume that perturbations of all quantities depend on time and the azimuth as $\delta \propto \exp[-i(\omega t - m\phi)]$. Contracting equation (6) with the vector $w^{\beta} = \delta^{\beta}_{\phi} + \ell \delta^{\beta}_{t}$, we find

$$(e+p)\left[\mathrm{i}\tilde{\omega}\frac{\delta u_{\phi}}{u_{t}}-u_{t}\ell_{,k}\delta u^{k}\right]+\mathrm{i}\tilde{m}\delta p=0,\tag{9}$$

where

$$\tilde{\omega} = \omega - m\Omega, \quad \tilde{m} = m - \ell\omega.$$
 (10)

The remaining poloidal components (in what follows denoted by Latin indices $i = r, \theta$) are

$$(\delta e + \delta p)a_i - (e + p)\left[i\tilde{\omega}u^t\delta u_i + A_i\frac{\delta u_\phi}{u_t}\right] + \delta p_{,i} = 0, \quad (11)$$

where

$$A_{i} = -u_{t}^{2} \left[(g^{tt} - \ell g^{t\phi}) \Omega_{,i} + (g^{\phi\phi} - \Omega g^{t\phi}) \ell_{,i} \right]$$
$$= \frac{\Omega_{,i}}{1 - \ell \Omega} + \frac{u_{t}^{3}}{u^{t}} \frac{\ell_{,i}}{\mathcal{R}^{2}}.$$
(12)

Finally, perturbing the continuity equation we find that

$$\frac{1}{\sqrt{-g}}\partial_k\left(\sqrt{-g\rho}\,\delta u^k\right) - \mathrm{i}\rho\frac{\tilde{m}}{\mathcal{R}^2}\frac{u_t^2}{u^t}\frac{\delta u_\phi}{u_t} - \mathrm{i}\tilde{\omega}u^t\delta\rho = 0.$$
(13)

2.3 Perturbation equations for vertically integrated discs

We consider a geometrically thin disc made of barotropic fluid. The half-thickness of the disc in the θ -coordinate is $\theta_{\rm m} \ll 1$, i.e. the disc region correspond to the interval $\pi/2 - \theta_{\rm m} < \theta < \pi/2 + \theta_{\rm m}$. The angular momentum profile is therefore approximately Keplerian, $\ell \approx \ell_{\rm K}$, and the fluid follows approximately geodesics and thus $a_r \approx a_\theta \approx 0$. The local speed of sound is always negligible with respect to the speed of light, hence $e + p \approx \rho$. Both the four-velocity of the unperturbed flow and the metric tenor vary slowly through the disc thickness and can be approximated by their values in the equatorial plane,

$$u^{\alpha}(r,\theta) \approx u^{\alpha}(r,\pi/2), \quad g_{\alpha\beta}(r,\theta) \approx g_{\alpha\beta}(r,\pi/2).$$
 (14)

in the region $\pi/2 - \theta_{\rm m} < \theta < \pi/2 + \theta_{\rm m}$.

In this paper, we concentrate on the disc p-modes (also called 'inertial-acoustic modes'). These modes have zero

Corotation resonance in relativistic discs 3

node in the θ -direction in their wavefunctions, and generally have a weak dependence on θ across the disc thickness. Hence, we replace also the velocity perturbation δu^i and the enthalpy perturbation $\delta h = \delta p / \rho$ with their equatorial values. The θ -component of equation (11) with $\delta h_{,\theta} \approx 0$ implies that δu_{θ} vanishes. Then we integrate equations (9), (11) and (13) over θ and obtain

$$-\mathrm{i}\tilde{\omega}\frac{\delta u_{\phi}}{u_{t}} + u_{t}\ell_{,r}\delta u^{r} - \mathrm{i}\tilde{m}\delta h = 0, \qquad (15)$$

$$-i\tilde{\omega}u^t\delta u_r - A\frac{\delta u_\phi}{u_t} + \delta h_{,r} = 0, \qquad (16)$$

$$-\mathrm{i}\tilde{\omega}u^{t}\frac{\Sigma}{\bar{c}_{\mathrm{s}}^{2}}\delta h + \frac{1}{\sqrt{-g_{3}}}\partial_{r}\left(\sqrt{-g_{3}}\Sigma\,\delta u^{r}\right)$$
$$-\mathrm{i}\Sigma\tilde{m}\frac{1}{\mathcal{R}^{2}}\frac{u_{t}^{2}}{u^{t}}\frac{\delta u_{\phi}}{u_{t}} = 0, \qquad (17)$$

where $g_3 = g/g_{\theta\theta} = -g_{rr}\mathcal{R}^2$, and

$$\Sigma = \int_{-\theta_{\rm m}}^{\theta_{\rm m}} \rho \sqrt{g_{\theta\theta}} \mathrm{d}\theta, \quad \bar{c}_{\rm s}^2 = \frac{\Sigma}{\int_{-\theta_{\rm m}}^{\theta_{\rm m}} (\rho/c_{\rm s}^2) \sqrt{g_{\theta\theta}} \mathrm{d}\theta}$$
(18)

are the surface density and vertically averaged sound speed squared, respectively, $A = A_r$ is evaluated at the equatorial plane.

Equations (15)-(17) are relativistic version of equations (6)-(8) of Lai & Tsang (2009). Using the azimuthal equation (15) to eliminate the azimuthal velocity perturbation, we have

$$\frac{\delta u_{\phi}}{u_t} = -\frac{1}{\tilde{\omega}} \left(\tilde{m} \delta h + \mathrm{i}\ell_{,r} u_t \delta u^r \right).$$
⁽¹⁹⁾

Substituting this into equations (16) and (17), we obtain

$$\delta h_{,r} = -\frac{1}{\tilde{\omega}} \left[\tilde{m}A\delta h + iDu^{t}\delta u_{r} \right], \qquad (20)$$

$$\delta u_{r,r} = i\tilde{\omega}g_{rr}u^{t} \left[\frac{1}{\bar{c}_{s}^{2}} - \left(\frac{\tilde{m}}{\tilde{\omega}} \frac{u_{t}}{\mathcal{R}u^{t}} \right)^{2} \right] \delta h$$

$$+ \left[\frac{\tilde{m}}{\tilde{\omega}} \frac{u_{t}^{3}}{\mathcal{R}u^{t}} \ell_{,r} - \partial_{r} \ln \left(\frac{\sqrt{-g_{3}\Sigma}}{\mathcal{L}} \right) \right] \delta u_{r}, \qquad (21)$$

 $+ \left[\frac{m}{\tilde{\omega}}\frac{u_t}{\mathcal{R}^2 u^t}\ell_{,r} - \partial_r \ln\left(\frac{\sqrt{-g_3 \Sigma}}{g_{rr}}\right)\right]\delta u_r,$

with

$$D = \kappa^2 - \tilde{\omega}^2, \tag{22}$$

and κ is the radial epicyclic frequency and is given by

$$\kappa^2 = \frac{A}{g_{rr}} \frac{u_t}{u^t} \ell_{,r}.$$
(23)

In Section 3, equations (20) and (21) will be integrated numerically with appropriate boundary conditions in seeking for global disc p-modes.

2.4 Wave equation and resonances

Isolating the velocity perturbation from equation (20), we obtain

$$\delta u_r = \frac{\mathrm{i}}{u^t D} \left[\tilde{\omega} \delta h_{,r} + \tilde{m} A \delta h \right]. \tag{24}$$

Substituting this into equation (21) and after some algebra, we arrive at the wave equation for the enthalpy perturbation:

$$\delta h_{,rr} + \partial_r \ln\left(\frac{\sqrt{-g_3\Sigma}}{g_{rr}D(u^t)^2}\right)\delta h_{,r}$$

4 J. Horák & D. Lai

$$+ \left\{ \frac{\tilde{m}}{\tilde{\omega}} A \partial_r \ln \left(\frac{\sqrt{-g_3}}{g_{rr}} \frac{\tilde{m} A \Sigma}{D u^t} \right) -g_{rr} (u^t)^2 \left[\frac{D}{\bar{c}_s^2} + \left(\frac{u_t}{u^t} \right)^2 \frac{\tilde{m}^2}{\mathcal{R}^2} \right] \right\} \delta h = 0.$$
 (25)

The first-order term $(\propto \delta h_{,r})$ can be eliminated by introducing a new variable

$$\eta = S^{-1/2} \delta h, \quad S = \frac{g_{rr} D(u^t)^2}{\sqrt{-g_3 \Sigma}}.$$
 (26)

Then equation (25) becomes

$$\left[\frac{\mathrm{d}^2}{\mathrm{d}r^2} - V_{\mathrm{eff}}(r)\right]\eta(r) = 0, \qquad (27)$$

where

$$V_{\text{eff}} = g_{rr}(u^{t})^{2} \left[\frac{D}{\bar{c}_{s}^{2}} + \left(\frac{u_{t}}{u^{t}} \right)^{2} \frac{\tilde{m}^{2}}{\mathcal{R}^{2}} \right] - \frac{\tilde{m}A}{\tilde{\omega}} \partial_{r} \ln \left(\frac{\sqrt{-g_{3}}}{g_{rr}} \frac{\tilde{m}A\Sigma}{Du^{t}} \right) + S^{1/2} \partial_{r}^{2} S^{-1/2}. \quad (28)$$

2 7

Equation (27) resembles the stationary Schrödinger equation with effective potential V_{eff} . The regions of wave propagation are given by the condition $V_{\text{eff}}(r) < 0$. For thin discs ($\bar{c}_{\text{s}} \ll r\Omega$), this potential can be approximated by

$$V_{\text{eff}} \simeq -k^2 + k \,\partial_r^2 \left(\frac{1}{k}\right) - \frac{\tilde{m}A}{\tilde{\omega}} \partial_r \ln\left(\frac{\sqrt{-g_3}}{g_{rr}} \frac{\tilde{m}A\Sigma}{Du^t}\right), \quad (29)$$

where

$$k = g_{rr}^{1/2} u^t \frac{\sqrt{-D}}{\bar{c}_s}, \quad \operatorname{Re} k \ge 0.$$
(30)

An example of the effective potential is shown in Fig. 1. The singularities of $V_{\rm eff}$ occur at points where D = 0 and $\tilde{\omega} = 0$, corresponding to the Lindblad resonances and CR, respectively. As in the non-relativistic case, the ILR (where $\tilde{\omega} = -\kappa$) and the OLR (where $\tilde{\omega} = \kappa$) are only apparent singularities (e.g. Goldreich & Tremaine 1979; Tsang & Lai 2008, see below). The Lindblad resonances are turning points of the wave equation, separating the regions of wave propagation from those where waves become evanescent. The CR is a true singularity, where energy exchange between the wave and the background flow can take place.

The nonaxisymmetric p-modes (inertial-acoustic modes), which are the subject of this paper, are partially trapped between the inner edge of the disc and the ILR. The CR at $r = r_{\rm CR}$ is surrounded by the two Lindblad resonances at $r = r_{\rm ILR}$ and $r_{\rm OLR}$. The p-mode can penetrate the corotation barrier and leak out as an outgoing wave in the wave zone $r > r_{\rm OLR}$. Before solving for these global p-modes in Section 3, we discuss below the behaviour of the fluid perturbations around the Lindblad resonances and CR.

2.5 WKBJ approximation

Far from the Lindblad resonances and CRs, $(-k^2)$ is the dominant term on the right-hand side of equation (29). Hence, k is the radial wavevector and the WKBJ approximation of the solution is

$$\delta h = S^{1/2} \eta = \left(\frac{S}{k}\right)^{1/2} \left[A_{-} \exp\left(-i \int^{r} k dr\right)\right]$$

$$+ A_{+} \exp\left(\mathrm{i} \int^{r} k \mathrm{d}r\right) \right]$$
(31)

with A_+ and A_- being constants. For $r > r_{\text{OLR}}$ they correspond to the amplitudes of the ingoing and outgoing (with respect to the central BH; we assume that $Re\omega \ge 0$) and vice versa for $r < r_{\text{ILR}}$ (note that for r_{ILR} , the group velocity of the wave is opposite to the phase velocity). The wavevector k and frequency ω are connected by the WKBJ dispersion relation

$$\tilde{\omega}^2 = \kappa^2 + \frac{\bar{c}_{\rm s}^2 k^2}{g_{rr} (u^t)^2}.$$
(32)

2.6 Regularity of the solution at Lindblad resonances

Close to the Lindblad resonance at $r = r_{\rm LR}$ we approximate D as $D \approx D'_{\rm LR}(r - r_{\rm LR})$ ($r_{\rm LR}$ is either $r_{\rm ILR}$ or $r_{\rm OLR}$, depending on the sign of $D'_{\rm LR}$). Then we apply the Fush-Frobenius analysis in that region. Substituting the ansatz

$$\delta h = (x - r_{\rm LR})^{\beta} \sum_{k=0}^{\infty} a_k (r - r_{\rm LR})^k$$
 (33)

into equation (25), we find a system of equations for the coefficients a_k . The first two equations are

$$\beta(\beta - 2)a_0 = 0, \tag{34}$$

$$(\beta^2 - 1)a_1 = \left[\frac{\tilde{m}A}{\tilde{\omega}} - \beta\partial_r \left(\frac{\sqrt{-g_3\Sigma}}{g_{rr}(u^t)^2}\right)\right]_{\rm LR} a_0.$$
(35)

The first equation implies $\beta = 0$ or 2, and the second one gives the first correction. Therefore, the solution up to the second order is

$$\delta h = \delta h(r_{\rm LR}) \left[1 - \left(\frac{\tilde{m}A}{\tilde{\omega}} \right)_{\rm L} (r - r_{\rm LR}) + \mathcal{O} \left(|r - r_{\rm LR}|^2 \right) \right]. (36)$$

Therefore, the solution is regular at the Lindblad resonance. Using relation (24), we find that the radial-velocity perturbation is also finite at the Lindblad resonance and it is given by

$$\delta u_r(r_{\rm LR}) = i \left(\frac{\tilde{m}^2 A^2 \delta h}{u^t D' \tilde{\omega}} \right)_{\rm LR}.$$
(37)

2.7 Corotation resonance and relativistic vortensity

In the vicinity of the CR, $r = r_{\rm CR}$ where $\tilde{\omega} \approx 0$, the effective potential can be approximated as

$$V_{\rm eff} \approx g_{rr} (u^t)^2 \frac{D}{\bar{c}_{\rm s}^2} - \frac{\tilde{m}A}{\tilde{\omega}} \partial_r \ln\left(\frac{\sqrt{-g_3}}{g_{rr}} \frac{\tilde{m}A\Sigma}{Du^t}\right).$$
(38)

The wave equation then takes the form of the Whittaker equation

$$\frac{\mathrm{d}^2\psi}{\mathrm{d}x^2} + \left[-\frac{1}{4} + \frac{\nu}{x+\mathrm{i}\epsilon}\right]\psi = 0,\tag{39}$$

with

$$x = 2 \int_{r_{\rm c}}^{r} \tilde{k} \mathrm{d}r, \quad \psi = \tilde{k}^{1/2} \eta, \quad \tilde{k} = \sqrt{g_{rr}} u^t \frac{\kappa}{\bar{c}_{\rm s}} \tag{40}$$

© 2013 RAS, MNRAS **000**, 1–12

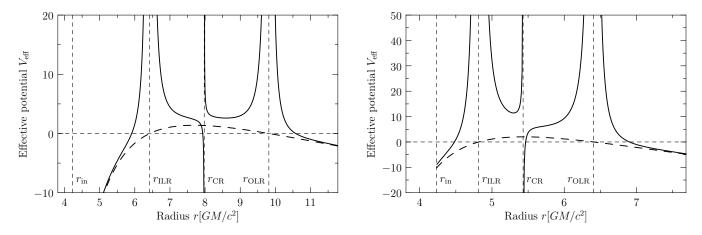


Figure 1. The effective potential V_{eff} for the wave propagation introduced in equations (27) and (28). The regions of wave propagation and evanescent regions correspond to $V_{\text{eff}} < 0$ and $V_{\text{eff}} > 0$, respectively. The dashed vertical lines denote four important radii: the inner edge of the disc r_{in} , the corotation resonance r_{CR} and the inner and outer Lindblad resonances, r_{ILR} and r_{OLR} . The solid line corresponds to the full expression (28) and the dashed line denotes the WKBJ approximation $V_{\text{eff}} \approx -k^2$ valid far from the resonances. The *p*-wave can freely propagate inside r_{ILR} , outside r_{OLR} and in a small Rossby-wave zone adjected to the corotation resonance. For a given set of disc and BH parameters, depending on the wave frequency ω , the slope of the relativistic vortensity at r_{CR} can be either positive or negative, and the Rossby-wave zone is located either outside or inside r_{CR} . In the former case, waves of positive energy are absorbed, leading to the overstability of the oscillations. The figure is made for m = 2 waves in the disc with constant density and sound speed $\bar{c}_{\rm s} = 0.1r\Omega_{\rm K}$, surrounding a BH with spin a = 0.5. The left-hand and right-hand panels correspond to the wave-frequency of $0.4m\Omega_{\rm ISCO}$ and $0.7m\Omega_{\rm ISCO}$, respectively.

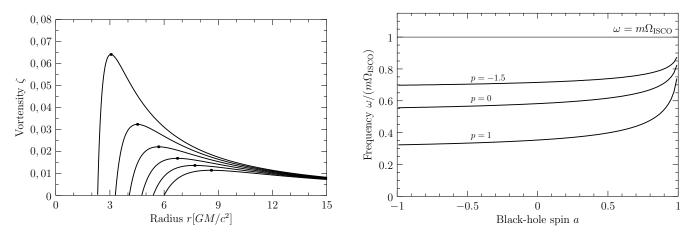


Figure 2. Left: vortensity profiles for a relativistic disc with constant surface density profile (p = 0) surrounding a BH with a = 0, 0.18, 0.36, 0.54, 0.72, 0.9 (from the bottom curve to the top one). Right: the minimum frequency of unstable p-mode ω_{\min} due to wave absorption at the corotation resonance as a function of the BH spin for p = -1.5, 0 and 1.5.

and

$$\nu = \frac{(1-\ell\Omega)rA\bar{c}_{\rm s}}{2q\kappa\Omega g_{rr}u^t}\partial_r \ln\left[\frac{g_{rr}}{\sqrt{-g_3}}\frac{\kappa^2 u^t}{(1-\ell\Omega)A\Sigma}\right],\tag{41}$$

$$\epsilon = -\frac{2}{q} \frac{\omega_{\rm i}}{\omega_{\rm r}} \frac{r g_{rr} u^t \kappa}{\bar{c}_{\rm s}},\tag{42}$$

both evaluated at the corotation radius $r = r_{\rm CR}$. The *q*-parameter is defined as $q = -(d \ln \Omega)/(d \ln r)$. As in the non-relativistic case, the CR acts to amplify the p-modes, if it absorbs positive-energy waves. This happens when the Rossby wave zone lies on the right from the singularity, at $r > r_{\rm CR}$, i.e. when $\nu > 0$.

The condition $\nu > 0$ can be expressed in a more physical way using relativistic vorticity. For a perfect fluid the relativistic vorticity tensor is defined as

$$\omega_{\mu\nu} = \nabla_{\nu}(wu_{\mu}) - \nabla_{\mu}(wu_{\nu}), \qquad (43)$$

where $w = (e+p)/\rho$ (e.g., Teukolsky 1998). In thin Keplerian accretion discs $w \approx 1$ and the dominant component of $\omega_{\mu\nu}$ is

$$\omega_{r\phi} = \frac{u_t \ell_{,r}}{1 - \ell\Omega} = \frac{g_{rr} \kappa^2 u^t}{(1 - \ell\Omega)A}.$$
(44)

The relativistic vortensity can be introduced as

$$\zeta = \frac{\omega_{r\phi}}{\sqrt{-g_3}\Sigma} = \frac{g_{rr}u^t\kappa^2}{\sqrt{-g_3}A\Sigma(1-\ell\Omega)}.$$
(45)

In the Newtonian limit, this reduces to $\zeta \simeq \kappa^2/(2\Omega_K \Sigma)$. With this definition of the relativistic vortensity, the condition for the p-mode growth due to the CR takes the form

$$\left(\frac{d}{dr}\ln\zeta\right)_{r=r_{\rm CR}} > 0. \tag{46}$$

3 DISC P-MODES IN KERR SPACETIME

3.1 Kerr metric

The nonzero components of the Kerr metric in the equatorial plane are (in dimensionless units where G = M = c = 1) given as

$$g_{rr} = \frac{r^2}{\mathcal{R}^2}, \quad g_{\theta\theta} = r^2, \quad g_{\phi\phi} = r^2 + a^2 \left(1 + \frac{2}{r}\right),$$
$$g_{tt} = -\left(1 - \frac{2}{r}\right), \quad g_{t\phi} = -\frac{2a}{r}, \tag{47}$$

where $\mathcal{R} = (r^2 - 2r + a^2)^{1/2}$. The Keplerian angular velocity and the specific angular momentum $(\ell_{\rm K} = -u_{\phi}/u_t)$ are given by

$$\Omega_{\rm K} = \frac{1}{a+r^{3/2}}, \quad \ell_{\rm K} = \frac{a^2 - 2ar^{1/2} + r^2}{a - 2r^{1/2} + r^{3/2}}.$$
(48)

The radial epicyclic frequency reads (see, e.g., Okazaki et al. 1987)

$$\kappa = \left(1 - \frac{6}{r} + \frac{8a}{r^{3/2}} - \frac{3a^2}{r^2}\right)^{1/2} \Omega_{\rm K}.$$
(49)

The function $A = A_r$ follows from equation (23) or (12):

$$A = \frac{r^2 - 2r + a\sqrt{r}}{r^2 - 2r + a^2} \left(-\frac{2\Omega_{\rm K}}{r}\right).$$
(50)

Hence, in the limit of the nonrotating central object, we have $A = -2\Omega_{\rm K}/r$. Finally, the covariant and contravariant time components of the fluid four-velocity are

$$u_t = -\frac{r^{3/2} - 2\sqrt{r} + a}{\sqrt{r^3 - 3r^2 + 2ar^{3/2}}},$$
(51)

$$u^{t} = \frac{a + r^{3/2}}{(r^3 - 3r^2 + 2ar^{3/2})^{1/2}}.$$
(52)

3.2 Disk model

For simplicity, we assume the following profiles of the disc surface density and speed of sound²:

$$\Sigma \propto r^{-p}, \quad \bar{c}_{\rm s} \propto r\Omega_{\rm K}.$$
 (53)

Fig. 2 shows some examples of the vortensity profile for these disc models. The vortensity is positive with a maximum at the radius $r = r_{\text{peak}}$ that corresponds to the orbital frequency $\Omega_{\text{peak}} = \Omega_{\text{K}}(r_{\text{peak}})$. According to the discussion in Section 2.7, only those p-modes with the corotation radius inside r_{peak} , so that $(d\zeta/dr)_{r=r_{\text{CR}}}$ is positive, can become overstable due to corotational wave absorption. This happens when the frequency of the mode exceeds $\omega_{\min} = m\Omega_{\text{peak}}$. The right-hand panel of Fig. 2 shows the frequency ω_{\min} as a function of the BH spin for different values of the density index p. With increasing p, the position of the vortensity maxima moves towards larger radii, decreasing the peak frequency Ω_{peak} . When $p \ge 3/2$ the vortensity is entirely increasing function of the radius and therefore $\omega_{\min} = 0$.

3.3 Boundary conditions

We solve equations (20) and (21) with appropriate boundary conditions to determine the disc *p*-modes. At large radii ($r > r_{OLR}$), we impose the outgoing-wave boundary condition,

$$\left[\frac{d}{dr} - ik + \frac{1}{2}\frac{d}{dr}\left(\ln\frac{S}{k}\right)\right]\delta h = 0.$$
(54)

In terms of the variables $\{\delta h, \delta u_r\}$, this reads

$$\delta u_r + \frac{1}{Du^t} \left[k\tilde{\omega} - \mathrm{i}\tilde{m}A - \frac{\mathrm{i}\tilde{\omega}}{2}\frac{d}{dr}\ln\frac{S}{k} \right] \delta h = 0.$$
(55)

In our simplified disc models, the inner disc edge is located at the innermost stable circular orbit, $r_{\rm in} = r_{\rm ISCO}$. Following the previous works (Lai & Tsang 2009; Tsang & Lai 2009c), we adopt the condition of the vanishing radial-velocity perturbation at $r = r_{\rm in}$:

$$\delta u_r(r_{\rm in}) = 0. \tag{56}$$

A significant uncertainty in calculating the disc p-modes is the inner boundary condition. The trapping of the pmodes between $r_{\rm in}$ and $r_{\rm ILR}$ requires that the inner disc boundary be partially reflective to incoming waves. In reality, the infall velocity of the disc gas increases rapidly as r approaches $r_{\rm ISCO}$, leading to mode damping. The boundary condition (56) implicitly assumes perfect wave reflection at $r_{\rm in}$, and does not capture the effect of gas infall. Indeed, the absence of HFQPOs in the thermal state of BH X-ray binaries may be a consequence of mode damping due to gas infall. A more detailed study of this issue is needed (see Lai & Tsang 2009 for an estimate). On the other hand, when a significant magnetic flux accumulates inside the ISCO, a magnetosphere may form around the BH (e.g., Bisnovatyi-Kogan & Ruzmaikin 1974, 1976; Igumenshchev et al. 2003; Rothstein & Lovelace 2008; McKinney et al. 2012). Equation (56) may then serve as an approximate boundary condition at the magnetosphere-disc interface (see Tsang & Lai 2009b; Fu & Lai 2012).

3.4 Numerical procedure

The eigenvalue problem is solved using the shooting method. For a given complex mode frequency ω , we start from an outer disc radius, typically at $r_{out} = 1.5 r_{OLR}$, and integrate inwards equations (21) and (20) using the explicit embedded Runge-Kutta Prince-Dormand method. This way we obtain the values of the right-hand side solutions $\delta u_{r,R}$ and $\delta h_{\rm R}$ at $r = r_{\rm in}$ and calculate the corresponding $(\eta_{\rm R}, \eta_{\rm R}')$. Similarly, we calculate the left-hand side solution $(\eta_{\rm L}, \eta'_{\rm L})$ from the inner boundary condition. The mismatch function is given by $\Delta(\omega) = \eta_{\rm L} \eta'_{\rm R} - \eta_{\rm R} \eta'_{\rm L}$. We than seek the roots of this function using the hybrid method. Examples of the mismatch functions are shown in the top panels of Fig. 3. The bottom panels of Fig. 3 depict the eigenfunctions of the disc p-modes founded by this method; both the enthalpy perturbations δh and the radial-velocity perturbations $i\delta u_r$ are shown.

² We denote the power-law density index by p, in order to be consistent with the notation of previous work of Lai & Tsang (2009). However, it should not be confused with the symbol for the unperturbed pressure used in Section 2.

Corotation resonance in relativistic discs 7

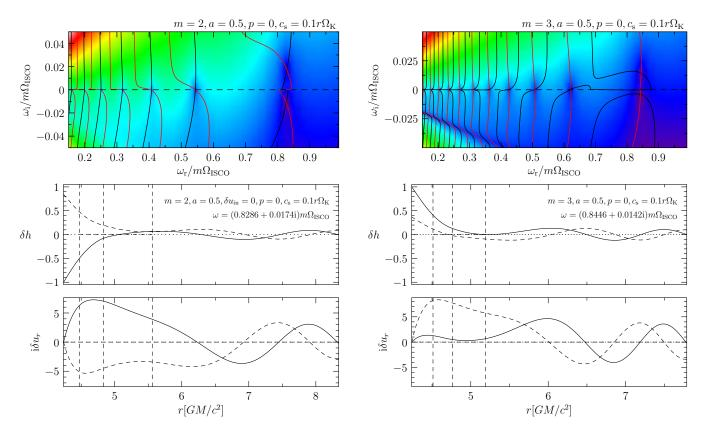


Figure 3. Top: the mismatch function Δ used in the shooting method for the m = 2 (left) and m = 3 (right) modes. The zeroes correspond to the eigenmodes of the disc. The red and black solid lines connect the points where the real or imaginary part of Δ vanishes. The colour corresponds to $|\Delta|^2$. Bottom: the eigenfunctions of the m = 2 (left) and m = 3 (right) modes. The solid and dashed lines correspond to the real and imaginary parts. The vertical dashed lines correspond to the inner Lindblad resonance, corotation resonance and the outer Lindblad resonance. The BH and disc parameters are a = 0.5, p = 0 and $\bar{c}_s = 0.1r\Omega_K$. The eigenmode frequencies are given by $\omega/(m\Omega_{\rm ISCO}) = 0.8286 + 0.0174i$ (for m = 2) and 0.8446 + 0.0142i (for m = 3), where $\Omega_{\rm ISCO}$ is the Keplerian rotation frequency at the ISCO.

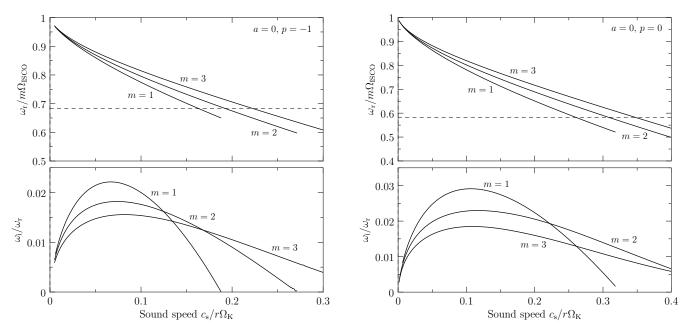


Figure 4. The eigenfrequencies of overstable p-modes as functions of the disc sound speed for increasing (p = -1, left-hand panels)and constant (p = 0, right-hand panels) surface density profiles $(\Sigma \propto r^{-p})$. The horizontal dashed lines in the upper panels denote the minimal frequency for the corotational wave absorption to amplify the oscillations.

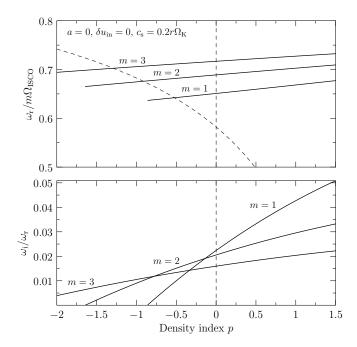


Figure 5. The eigenfrequencies of the unstable p-modes as functions of the density index p. The bent dashed line on the top panel corresponds to the minimal frequency for the corotational wave absorption to amplify the oscillations.

3.5 Frequencies of overstable p-modes: dependence on disc and black-hole parameters

Using the method outlined in the previous subsections, we calculate the overstable p-modes for various disc parameters and BH spin.

(i) Dependence on the sound speed: Fig. 4 shows the complex eigenfrequencies $\omega = \omega_r + i\omega_i$ of p-modes as functions of the disc sound speed. The left-hand panels correspond to p = -1 (increasing surface density with radius) and the right-hand panels correspond to p = 0 (constant surface density), both for the BH spin parameter a = 0. In the top panels, the horizontal dashed lines denote the orbital frequency at the vortensity maximum, corresponding to the minimal frequency ω_{\min} of the p-modes for which wave absorption at the CR leads to mode growth (see Fig. 2). Note, however, that even when the mode frequency is slightly below ω_{\min} , the p-modes can still be overstable; this is because the "transmitted" outgoing waves (in the region $r > r_{\text{OLR}}$) always lead to over-reflection and mode growth (see Tsang & Lai 2008).

(ii) Dependence on the surface density profile: Fig. 5 depicts the dependence of the p-mode eigenfrequency on the surface density distribution index p. The behaviour of the frequencies with changing p is qualitatively similar to the case of the pseudo-Newtonian discs (cf. fig. 7 (left) of Lai & Tsang 2009).

(iii) Dependence on the BH spin: Fig. 6 depicts the dependence of the p-mode eigenfrequency on the BH spin parameter a. Most strikingly, we see that as a approaches unity, the real mode frequency increases almost to $m\Omega_{\rm ISCO}$ (where $\Omega_{\rm ISCO}$ is the orbital frequency at the ISCO).

The dependence of the mode frequency ω_r on a can be understood from the wave propagation diagrams shown

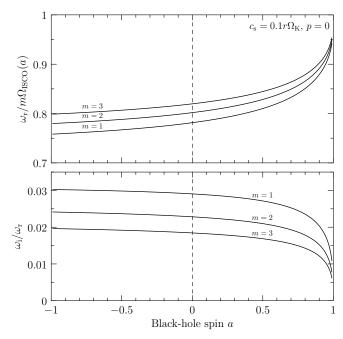


Figure 6. The eigenfrequencies of the unstable p-modes as functions the black hole spin parameter a.

in Fig. 7 and the WKBJ analysis. Since the p-modes are trapped between the disc inner edge $r_{\rm in}$ and the inner Lindblad resonance $r_{\rm ILR}$, the mode frequency is determined approximately by the Sommerfeld quantization condition:

$$\Delta \Phi_{\text{WKBJ}} = \int_{r_{\text{in}}}^{r_{\text{ILR}}} k \, \mathrm{d}r = \int_{1}^{r_{\text{ILR}}/r_{\text{in}}} \frac{1}{\hat{c}_{\text{eff}}} \left(\frac{\sqrt{-D}}{\Omega_{\text{in}}}\right) \mathrm{d}x$$
$$= n\pi + \varphi, \tag{57}$$

where the WKBJ radial wavenumber k is given by equation (30), and $x = r/r_{\rm in}$, n is an integer, φ is of the order of unity and

$$\hat{c}_{\rm eff} = \frac{1}{g_{rr}^{1/2} u^t} \frac{\bar{c}_{\rm s}}{r_{\rm in} \Omega_{\rm in}} \tag{58}$$

is the effective sound speed. Clearly, when \bar{c}_s decreases, the eigenfrequency ω_r must increase in order to decrease $r_{\rm ILR}/r_{\rm ISCO}$, so that the same amount of $\Delta \Phi_{\rm WKBJ}$ can 'fit' in the mode trapping zone. This explains the behaviour of ω_r as a function of \bar{c}_s in Fig. 4. On the other hand, as the BH spin a increases, the inner disc radius $r_{\rm ISCO}/M$ decreases, leading to larger $g_{rr}^{1/2}u^t$ and smaller effective sound speed $\hat{c}_{\rm eff}$ (see the lower panel of Fig. 7). Indeed, $g_{rr}^{1/2}u^t$ diverges to infinity and $\hat{c}_{\rm eff}$ approaches zero as $r \to r_{\rm ISCO}$ and $a \to 1$. Therefore, with increasing a, the mode frequency ω_r (in units of $\Omega_{\rm ISCO}$) must increase (lowering the $\sqrt{-D}$ factor and reducing the size of the trapping region) in order to keep $\Delta \Phi_{\rm WKBJ}$ roughly constant and satisfy the quantization condition (see Fig. 8). This explains the behaviour of ω_r as a function of aseen in the upper panel of Fig. 6.

3.6 Overstable p-modes in Novikov–Thorne discs

Having studied the basic properties of corotation instability in our parametrized disc models, we now turn to Novikov– Thorne α disc models. We assume that the p-modes are

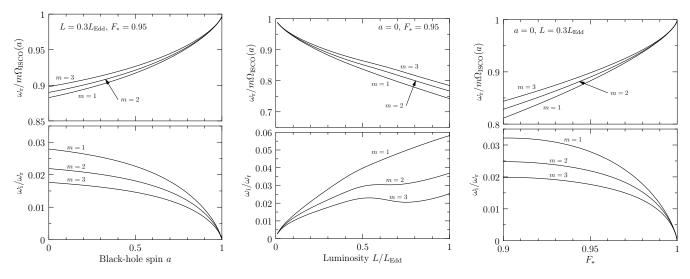


Figure 10. The eigenfrequencies of the overstable p-modes in radiation pressure dominated Novikov-Thorne discs as functions of black hole spin parameter a (left), luminosity L (middle; in units of the Eddington luminosity) and the torque parameter F_{\star} at the inner boundary (right). The zero-torque inner boundary condition corresponds to $F_{\star} = 1$.

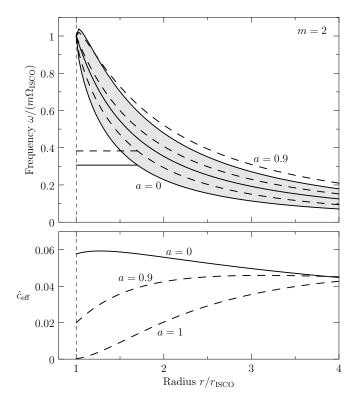


Figure 7. Upper panel: propagation diagram for the m = 2 pmode oscillations. The solid and dashed curves correspond to the black hole spin a = 0 and 0.9, respectively. From left to right: the three curves are $\Omega - \kappa/2$, Ω and $\Omega + \kappa/2$, all in units of $\Omega_{\rm ISCO}$. The two horizontal lines give the mode frequency ω_r in units of $m\Omega_{\rm ISCO}$. The p-modes are trapped between $r_{\rm in} = r_{\rm ISCO}$ and $r_{\rm ILR}$. Lower panel: the effective sound speed $\hat{c}_{\rm eff}(r/r_{\rm ISCO})$ as a function of r for three different BH spin parameters.

trapped in the inner regions of the disc where the flow is dominated by radiation pressure. The density and sound speed profiles are then given as (Novikov & Thorne 1973; Ortega-Rodríguez et al. 2008)

$$\Sigma \propto (L/L_{\rm Edd})^{-1} (r/r_{\rm g})^{3/2} \eta(a) \times \mathcal{A}^{-2} \mathcal{B}^{3} \mathcal{C}^{1/2} \mathcal{E} [\mathcal{Q} + \delta \mathcal{Q}], \qquad (59)$$
$$\frac{c_{\rm s}}{r\Omega} = 1.3 (L/L_{\rm Edd}) (r/r_{\rm g})^{-1} \eta(a)^{-1} \times \mathcal{A} \mathcal{B}^{-1} \mathcal{D}^{-1/2} \mathcal{E}^{-1/2} [\mathcal{Q} + \delta \mathcal{Q}], \qquad (60)$$

where L and $L_{\rm Edd}$ are the total luminosity of the disc and Eddington luminosity, $\eta(a)$ is the efficiency that relates the luminosity and the accretion rate as $\dot{M} = L/(\eta c^2)$, $r_{\rm g} = GM/c^2$ is the gravitational radius, and $\mathcal{A}, \mathcal{B}, \mathcal{C}, \mathcal{D}, \mathcal{E}, \mathcal{F}$ and \mathcal{Q} are functions of r and a as defined in Novikov & Thorne (1973) and take values of unity far from the BH. Following Ortega-Rodríguez et al. (2008), we introduce a function $\delta \mathcal{Q}$ to allow for a non-zero torque at the inner boundary of the disc, at $r = r_{\rm in} = r_{\rm ISCO}$:

$$\delta Q = (1 - F_*) \mathcal{B}_{\rm in} \mathcal{C}_{\rm in}^{1/2} \mathcal{B}^{-1} \mathcal{D}^{1/2} \mathcal{F}, \qquad (61)$$

where the index 'in' denotes evaluation at $r_{\rm in}$ and F_* is the fraction of the inflowing specific angular momentum at $r_{\rm in}$ that is absorbed by the BH. There is a torque at $r_{\rm in}$ unless $F_* = 1$.

The sound speed and vortensity profiles are shown in Fig. 9 for Schwarzschild (a = 0) and nearly maximally rotating (a = 0.99) BH. The sound speed is vanishing at the inner disc edge when there is no torque at the disc inner boundary $(F_* = 1)$, while it remains finite for $F_* < 1$.

The three panels of Fig. 10 show the behaviour of the unstable m = 1, m = 2 and m = 3 mode frequencies with changing BH spin, luminosity and torque at the inner boundary. The spin dependence is very similar to the one obtained in the previous subsection for the parametrized disc models. Indeed, as discussed there, it is mainly the geometrical factor $g_{rr}^{1/2}u^t$ that leads to the increase of $\omega_{\rm r}/(m\Omega_{\rm in})$ as $a \to 1$, quite independently on the adopted disc models.

Similarly, the behaviour of the modal frequencies with changing luminosity agrees qualitatively with the results of the previous subsection. With increasing L, the magnitude

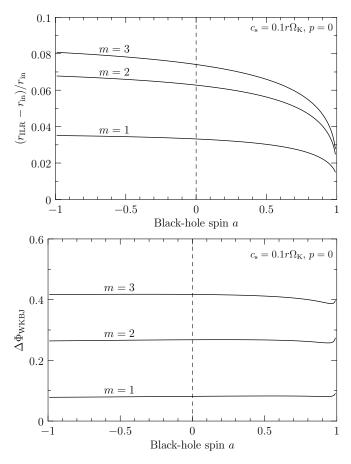


Figure 8. The width of the trapping region (upper panel) and the WKBJ phase difference (lower panel) for the most unstable p-modes as a function of the BH spin parameter.

of the sound speed grows and the real parts of the eigenfrequencies must decrease in order to increase the trapping regions of the modes. Higher sound speed also facilitates the tunneling of the waves to the Rosby wave zone, increasing the growth-rates of the modes. The subsequent decrease of ω_i/ω_r observed in Fig. 4 may in principle occur at still higher luminosities, although they are clearly out of the range of applicability of the Novikov–Thorne models.

Finally, the behaviour of the mode frequencies as a function of the inner torque parameter F_* is similar to the spin dependences in the leftmost panel of Fig 10. The fact that ω_r increases to $m\Omega_{\rm in}$ as $F_* \to 1$ is connected to vanishing sound speed at the inner edge of the disc.

4 DISCUSSION

As noted in Section 1, the origin of HFQPOs in BH X-ray binaries is currently unknown. Significant progress in numerical magnetohydrodynamic (MHD) (including GRMHD) simulations of BH accretion flows has been made in the past decade, but much work remains to capture the complex phenomenology of BH X-ray binaries. Several recent simulations have revealed quasi-periodic variabilities of various fluid variables, but the connection of these variabilities to the observed HFQPOs is far from clear (e.g., Henisey et al. 2009; O'Neill et al. 2011; Dolence et al. 2012;

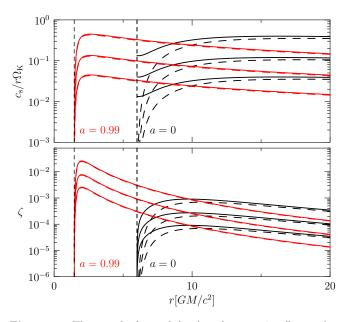


Figure 9. The speed of sound (top) and vortensity (bottom) profiles for the radiation pressure dominated Novikov-Thorne disc models. Two sets of curves are shown: the left-most red curves that terminate at r = 1.46M correspond to the black hole spin a = 0.99 while the black curves terminating at r = 6M are for the Schwarzschild BH with a = 0. These radii correspond to the ISCOs and are shown by the vertical dashed lines. Different curves in each set show behaviour for different Eddington ratios: $L/L_{\rm Edd} = 0.1, 0.3, \text{ and } 1$ (from bottom to top). In addition, the solid and dashed lines correspond to zero ($F_* = 1$) and a small but nonzero ($F_* = 0.95$) torque at the inner disc boundary.

McKinney et al. 2012; Shcherbakov & McKinney 2013). It is likely that future progress in our understanding of HFQ-POs would require a combination of high-quality data (as may be provided by the large observatory for X-ray timing, LOFT; see Feroci et al. (2012), full numerical simulations and semi-analytic studies to extract the underlying physics.

In this paper, we have studied the effect of CR on spiral wave modes in general relativistic discs around BHs. In Newtonian theory, it is known that wave energy can be absorbed at the CR; depending on the sign of the disc vortensity gradient, $(d/dr)(\kappa^2/2\Omega\Sigma)$, such corotational wave absorption can lead to the growth of spiral waves (Tsang & Lai 2008, 2009c; Goldreich & Tremaine 1979; Narayan et al. 1987; Papaloizou & Pringle 1987; Lovelace et al. 1999; Meheut et al. 2012, for other applications where CR and vortensity gradient play an important role;). Our formulation developed in Section 2 generalizes the theory of CR to fully relativistic discs [see equations (45) and (46)]. We calculated the overstable p-modes trapped in the inner-most region of a BH accretion disc based on simple disc models parametrized by disc sound speed and surface density profile. This approach helped us to isolate and understand various effects that determinate frequencies and growth rates of the modes. Later, we also studied corotation instability for Novikov & Thorne disc models.

Our selected numerical results of the frequency and growth rate of p-modes for different BH and disc parameters are presented in Figs. 4 -6 and 10. In units of $\Omega_{in} = \Omega_{ISCO}$ (the rotation frequency at the inner disc radius $r_{in} = r_{ISCO}$),

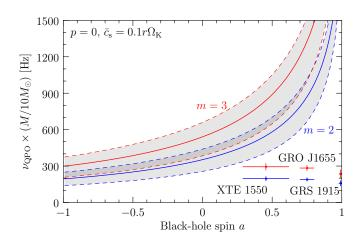


Figure 11. The frequency of overstable p-modes rescaled to the BH mass of $10 M_{\odot}$ as a function of the BH spin parameter. The two solid curves (blue and red) correspond to the computed m = 2 and 3 mode frequencies for discs with p = 0 and $c_{\rm s} = 0.1 r \Omega_{\rm K}$. The surrounding dashed areas are delimited by the frequencies $m\Omega_{\rm ISCO}$ and $m\Omega_{\rm peak}$ for both m = 2 and m = 3 cases. Hence, they correspond to the regions where the corotational wave absorption acts to amplify the waves.

the dimensionless mode frequency $\hat{\omega}_r = \omega_r/(m\Omega_{\rm in})$ ranges from 0.6 to 1 for the lowest-order (highest-frequency) pmodes, and its precise value depends on a (BH spin), p (the surface density profile index as in $\Sigma \propto r^{-p}$), $\bar{c}_{\rm s}$ (sound speed) and m (the azimuthal mode number). In physical units, the frequency of the p-mode with azimuthal number m can be written as

$$\nu_m \simeq 220 \, mF(a) \, \hat{\omega}_r \, \left(\frac{10M_\odot}{M}\right) \, \text{Hz},$$
(62)

with

$$F(a) \equiv \frac{\Omega_{\rm in}(a)}{\Omega_{\rm in}(a=0)}.$$
(63)

Fig. 11 gives an example of ν_m as a function of the BH spin a for a particular disc model.

Compared to the observations of HFQPOs in BH Xray binaries (Remillard & McClintock 2006; Belloni et al. 2012), our computed frequencies of m = 1 p-modes are generally consistent with the observed values, given the measurement of the BH mass and the constraint on the BH spin. However, if we interpret the observed harmonic pairs as the m = 2 and 3 p-modes, then our computed frequencies are too high. For example, XTE J1550-564 (mass $M = 9.1 \pm 0.61 M_{\odot}$) has two HFQPOs at 184 and 276 Hz; this would require $\hat{\omega}_r = \omega_r/(m\Omega_{\rm in}) \simeq 0.38/F(a)$, or $\hat{\omega}_r \leq 0.38$ if a > 0. Similarly, for GRO J1655-40 (mass $M = 6.3 \pm 0.3 M_{\odot}$), to explain the observed HFQPOs at 300 and 450 Hz with the m = 2 and 3 p-modes would require $\hat{\omega}_r \simeq 0.43/F(a)$. Note that the BH spin parameters for the above two systems have been constrained using the continuum spectrum fitting method to be $a = 0.34 \pm 0.24$ and 0.7 ± 0.1 , respectively (see Narayan & McClintock 2012, and references therein). The discrepancy becomes most severe for GRS 1915+105 ($M = 14 \pm 4.4 M_{\odot}$), which may have two pairs of HFQPOs (41 and 67 Hz, 113 and 168 Hz), and whose spin parameter has been constrained to be a > 0.975using the continuum fitting method.

Thus, it appears that for the simplest disc models considered in this paper, non-axisymmetric p-modes have frequencies that are too high compared to the observation of HFQPOs in BH X-ray binaries. A number of effects or complications may decrease the theoretical p-mode frequencies. For example, a higher disc sound speed leads to lower mode frequencies, and a steeper surface density profile (larger p in $\Sigma \propto r^{-p}$) reduces ω_{\min} , the minimum frequency for the corotational wave absorption to amplify the mode. Magnetic fields may also play an important role. Although toroidal disc magnetic fields tend to suppress the corotational instability (Fu & Lai 2011), large-scale poloidal fields threading the disc can enhance the instability and reduce the p-mode frequency (see Tagger & Pellat 1999; Tagger & Varnière 2006; Yu & Lai 2013). Since episodic jets are produced in the same spectral state (the 'intermediate state') where HFQPOs are observed in BH X-ray binaries, such large-scale poloidal magnetic fields may indeed be present. Finally, our calculations presented in this paper assume that the inner disc radius coincides with the ISCO. This may not be the case during the 'intermediate state' (e.g., Done et al. 2007; Oda et al. 2010). As noted before, a major uncertainty in calculating the disc p-modes is the inner disc boundary condition. When magnetic fields advect inwards in the accretion disc and accumulate around the BH (e.g. Bisnovatyi-Kogan & Ruzmaikin 1974, 1976; Igumenshchev et al. 2003; Rothstein & Lovelace 2008), the inner disc radius $r_{\rm in}$ may be larger than $r_{\rm ISCO}$. This reduces $\Omega_{\rm in}$ relative to $\Omega_{\rm ISCO}$, leading to lower *p*-mode frequencies. Significant magnetic fields also make the disc sub-Keplerian (as in the models of McKinney et al. 2012), therefore changing the mode frequencies. These issues should be addressed in future studies.

In this paper, we have not addressed how disc oscillations may manifest as X-ray flux variability. We do note that, for the same amplitudes, low-*m* modes are expected to be more 'visible' than high-*m* modes. Also, the large-scale magnetic field mentioned in the last paragraph may also play an important role: it can 'channel' the disc oscillation to the corona and therefore produce variability in the hard X-ray flux (as observed in HFQPOs).

ACKNOWLEDGEMENTS

This work has been supported in part by NSF grants AST-1008245 and AST-1211061, NASA grant NNX12AF85G, and Czech grants M100031202, ME 09036 and P209/11/2004.

REFERENCES

- Abramowicz M. A., Kluźniak W., 2001, A&A, 374, L19
- Arras P., Blaes O., Turner N. J., 2006, ApJ, 645, L65
- Belloni T. M., Sanna A., Méndez M., 2012, MNRAS, 426, 1701
- Bisnovatyi-Kogan G. S., Ruzmaikin A. A., 1974, Ap&SS, 28, 45
- Bisnovatyi-Kogan G. S., Ruzmaikin A. A., 1976, Ap&SS, 42, 401

- Blaes O. M., Arras P., Fragile P. C., 2006, MNRAS, 369, 1235
- Dolence J. C., Gammie C. F., Shiokawa H., Noble S. C., 2012, ApJ, 746, L10
- Done C., Gierliński M., Kubota A., 2007, The Astronomy and Astrophysics Review, 15, 1
- Feroci M., Stella L., et al. 2012, Exp. Astron., 34, 415
- Ferreira B. T., Ogilvie G. I., 2008, MNRAS, 386, 2297
- Fu W., Lai D., 2009, ApJ, 690, 1386
- Fu W., Lai D., 2011, MNRAS, 410, 1617
- Fu W., Lai D., 2012, MNRAS, 423, 831
- Fu W., Lai D., 2013, MNRAS, 431, 3697
- Goldreich P., Tremaine S., 1979, ApJ, 233, 857
- Henisey K. B., Blaes O. M., Fragile P. C., Ferreira B. T., 2009, ApJ, 706, 705
- Horák J., 2008, A&A, 486, 1
- Igumenshchev I. V., Narayan R., Abramowicz M. A., 2003, ApJ, 592, 1042
- Kato S., 2001, PASJ, 53, L37
- Kato S., 2003, PASJ, 55, 257
- Kato S., 2008, PASJ, 60, 111
- Kato S., 2012, PASJ, 64, 139
- Kluzniak W., Abramowicz M. A., 2002, arXiv:astro-ph/0203314
- Lai D., Tsang D., 2009, MNRAS, 393, 979
- Li L.-X., Goodman J., Narayan R., 2003, ApJ, 593, 980
- Lovelace R. V. E., Li H., Colgate S. A., Nelson A. F., 1999, ApJ, 513, 805
- McKinney J. C., Tchekhovskoy A., Blandford R. D., 2012, MNRAS, 423, 3083
- Meheut H., Yu C., Lai D., 2012, MNRAS, 422, 2399
- Narayan R., Goldreich P., Goodman J., 1987, MNRAS, 228, 1
- Narayan R., McClintock J. E., 2012, MNRAS, 419, L69
- Novikov I. D., Thorne K. S., 1973, in Dewitt C., Dewitt B. S., eds, Black Holes (Les Astres Occlus): Astrophysics of black holes. pp 343–450
- Oda H., Machida M., Nakamura K. E., Matsumoto R., 2010, ApJ, 712, 639
- Okazaki A. T., Kato S., Fukue J., 1987, PASJ, 39, 457
- O'Neill S. M., Reynolds C. S., Miller M. C., Sorathia K. A., 2011, ApJ, 736, 107
- Ortega-Rodríguez M., Silbergleit A., Wagoner R., 2008, Geophys. Astrophys. Fluid Dyn., 102, 75
- Paczyńsky B., Wiita P. J., 1980, A&A, 88, 23
- Papaloizou J. C. B., Pringle J. E., 1987, MNRAS, 225, 267
- Remillard R. A., McClintock J. E., 2006, ARA&A, 44, 49
- Reynolds C. S., Miller M. C., 2009, ApJ, 692, 869
- Rezzolla L., Yoshida S., Maccarone T. J., Zanotti O., 2003, MNRAS, 344, L37
- Rothstein D. M., Lovelace R. V. E., 2008, ApJ, 677, 1221 Shcherbakov R. V., McKinney J. C., 2013, ArXiv: 1304.7768
- Silbergleit A. S., Wagoner R. V., 2008, ApJ, 680, 1319
- Stella L., Vietri M., Morsink S. M., 1999, ApJ, 524, L63
- Tagger M., Pellat R., 1999, A&A, 349, 1003
- Tagger M., Varnière P., 2006, ApJ, 652, 1457
- Teukolsky S. A., 1998, ApJ, 504, 442
- Török G., Abramowicz M. A., Kluźniak W., Stuchlík Z., 2005, A&A, 436, 1
- Tsang D., Lai D., 2008, MNRAS, 387, 446
- Tsang D., Lai D., 2009a, MNRAS, 393, 992

- Tsang D., Lai D., 2009b, MNRAS, 400, 470
- Tsang D., Lai D., 2009c, MNRAS, 396, 589
- Wagoner R. V., 2008, J. Phy. Conf. Ser., 118, 012006
- Wagoner R. V., 2012, ApJ, 752, L18
- Yu C., Lai D., 2013, MNRAS, 429, 2748