# Robust Quantitative Comparative Statics for a Multimarket Paradox

Tobias Harks<sup>\*</sup> Philipp von Falkenhausen<sup>†</sup>

August 6, 2018

#### Abstract

We introduce a quantitative approach to comparative statics that allows to bound the maximum effect of an exogenous parameter change on a system's equilibrium. The motivation for this approach is a well known paradox in multimarket Cournot competition, where a positive price shock on a monopoly market may actually reduce the monopolist's profit. We use our approach to quantify for the first time the worst case profit reduction for multimarket oligopolies exposed to arbitrary positive price shocks. For markets with affine price functions and firms with convex cost technologies, we show that the relative profit loss of *any* firm is at most 25% no matter how many firms compete in the oligopoly. We further investigate the impact of positive price shocks on total profit of all firms as well as on social welfare. We find tight bounds also for these measures showing that total profit and social welfare decreases by at most 25% and 16.6%, respectively. Finally, we show that in our model, mixed, correlated and coarse correlated equilibria are essentially unique, thus, all our bounds apply to these game solutions as well.

JEL: C72, D43, L13

### 1 Introduction

Many economic settings can be modeled as strategic games (N, X, u), where N denotes a set of players, X is the set of possible states of the games (all possible decisions by all players) and  $u : X \to \mathbb{R}^N$  denotes the players' payoff functions, i.e. in state  $x \in X$  player *i* receives payoff  $u_i(x)$ . Given an instance of such a model, there are parameters that determine the precise values for N, X, and u. Comparative statics is concerned with the effect of changes in these parameters on the equilibria of the game. Examples of such changing parameters are exposure to international trade (Krugman [35], Melitz [38]) or a forced reduction of produced quantity (Gaudet and Salant [22]) (both affect the state space) or changes of the payoff functions via a demand shift (Quirmbach [52]), a cost shift (Février and Linnemer [21]), or the introduction of export taxes/subsidies (Brander and Spencer [5], Eaton and Grossman [16]). A classical approach to comparative statics analysis uses the implicit function theorem<sup>1</sup>(cf. Bulow et al. [6]). This type of analysis, however, is restricted to small (local) parameter changes, and, thus, does not allow for meaningful conclusions if parameter changes happens to be discrete. Moreover, it requires knowledge of the precise instantiation of the model (in contrast to knowing only some functional forms of the models, e.g., utility functions are concave). A more recent

<sup>\*</sup>University of Augsburg, Institute of Mathematics, 86135 Augsburg, Germany Email: tobias.harks@math.uni-augsburg.de

<sup>&</sup>lt;sup>†</sup>Technical University Berlin, Institute of Mathematics, 10623 Berlin, Germany Email: falkenhausen@math.tu-berlin.de

<sup>&</sup>lt;sup>1</sup>The application of the implicit function theorem for instance in oligopoly models requires some regularity assumptions such as convexity and smoothness of cost and inverse demand functions, see the discussion in Milgrom and Roberts [40].

approach to comparative statics is based on the powerful machinery of lattice theory applicable to supermodular games, see Amir [2], Edlin and Shannon [17], Milgrom and Shannon [41], Milgrom and Roberts [39, 40], Shannon [60] and Topkis [61, 62], also Athey [4], Quah [51], and Vives [68, 69]. Common to all these works is that they consider the monotonicity of effects, i.e., whether a certain objective function increases or decreases with a parameter, but they do not quantify the effect.

Our approach is to capture the *maximum possible* effect that the change of a parameter – shift of the inverse demand function in our case – can have. This worst-case approach exhibits both

- 1. significance: are changes in a given parameter worth considering?
- 2. robustness: how sensitive is the game to changes of a parameter?

Significance is a crucial motivation of both the analysis of an effect and discussion of whether it can be put to use (à la 'should a new tax be introduced?'). Robustness on the other hand is important when there is uncertainty about the values of parameters and when parameters change over time.

A Paradox in Multimarket Cournot Oligopolies. We apply our approach to the multimarket oligopoly model introduced by Bulow, Geanakoplos, and Klemperer [6]. They investigated how "changes in one market have ramifications in a second market" and discovered that a positive price shock in a firm's monopoly market can have a negative effect on the firm's profit by influencing competitors' strategies in a different market. This counterintuitive phenomenon led them to the classification of markets in terms of strategic substitutes and strategic complements.<sup>23</sup> Our paper is about rigorously quantifying profit effects induced by price shocks in multimarket Cournot oligopolies.

Let us recall the example of two markets  $\{1, 2\}$  and two firms  $\{a, b\}$  given in Bulow et al. [6]. Firm a is a monopolist on market 1 and competes with firm b on market 2. Demand is infinitely elastic on market 1 for the constant price  $p_1 = 50$ . On market 2, there is an affine price function given by  $p_2(q_{a,2} + q_{b,2}) = 200 - (q_{a,2} + q_{b,2})$ , where  $q_{a,2}, q_{b,2}$  denote the quantities offered by the respective firms on market 2. Production costs are symmetric and given by  $c(q) = 1/2q^2$ , where q is the total quantity produced by a firm.<sup>4</sup> In the Cournot equilibrium, we obtain  $q_{a,1} = 0$  and  $q_{a,2} = q_{b,2} = 50$  and each firm earns profits 3750.

Suppose now that market 1 experiences a positive price shock raising its constant price by five units to 55. The Cournot equilibrium changes to  $q_{a,1} = 8$  and  $q_{a,2} = 47$ ,  $q_{b,2} = 51$ . Under this new equilibrium, firm b increases its profit to 3901.5 while firm 1 obtains after the price shock a profit of 3721.5. As noted by Bulow et al., the "positive" price shock to market 1 has hurt a even though a sells more units than before and receives on its monopoly market even at a higher price. The actual profit reduction for firm a amounts to 0.76%. A natural question to ask is: how much can a firm lose from a positive price shock on its monopoly market?

**Robust Quantitative Comparative Statics.** To address the above question, we propose a robust quantitative approach to comparative statics. We aim at quantifying the *maximum possible* effect that the change of a parameter can have on a given set of games.

<sup>&</sup>lt;sup>2</sup>See Section VII in Bulow et al. [6].

 $<sup>^{3}</sup>$ In a market with *strategic substitutes*, more aggressive play by a firm leads to less aggressive play of the competitors on that market; with *strategic complements*, more aggressive play results in more aggressive play of the competitors.

<sup>&</sup>lt;sup>4</sup>Bulow et al. [6] assume additional fixed cost F > 0 to prevent firms from setting up multiple plants. Fixed costs, however, do not change the resulting equilibria assuming that the access to markets is exogenously determined.

Following the framework of Milgrom and Roberts [40], we denote by  $\mathcal{G}$  a *class* of models or games describing the information set of what the modeler knows about the economic environment. Suppose there is an objective function  $f: \mathcal{G} \to \mathbb{R}$  (e.g., welfare of the unique equilibrium outcome) to evaluate these games and denote for any  $G \in \mathcal{G}$  by  $\Delta_G$  all parameter changes that are to be considered. We express the effect of a parameter change  $\delta \in \Delta_G$  on a game  $G \in \mathcal{G}$ (assuming for the moment  $f(G) \neq 0$ ) as the value

$$\gamma^f(G,\delta) = \frac{f(G(\delta))}{f(G)},$$

where  $G(\delta) \in \mathcal{G}$  denotes the changed game. For f(G) = 0, we set  $\gamma^f(G, \delta) = 1$ , if  $f(G(\delta)) \ge 0$ , and  $\gamma^f(G, \delta) = -\infty$ , if  $f(G(\delta)) < 0$ . The maximum possible effect across all games in  $\mathcal{G}$  and their respective parameter changes  $\Delta_{\mathcal{G}}$  is then defined as

$$\gamma^{f}(\mathcal{G}, \Delta_{\mathcal{G}}) = \inf_{G \in \mathcal{G}} \inf_{\delta \in \Delta_{G}} \gamma^{f}(G, \delta).$$

Note that if we are interested in the opposite direction of f we can replace the infima with suprema in the above definition.

Quantifying  $\gamma^f(\mathcal{G}, \Delta_{\mathcal{G}})$  can expose the significance and robustness of the effect of parameter changes, contrasting comparative statics analysis that only reveals the monotonicity, as outlined above. Besides a quantitative instead of a qualitative result, there are further key differences to prevailing comparative statics approaches:

In practice, the economic model including the endogenous variables and parameters may not be known precisely but only approximately by knowing some functional property of the relations of endogenous variables or the space of parameters.<sup>5</sup> The nature of a worst-case analysis such as the proposed robust quantitative comparative statics is that it provides results across a class of games  $\mathcal{G}$  described for example by functional properties (e.g. any convex cost technologies in our case) and a set  $\Delta_{\mathcal{G}}$  of parameter changes. Both  $\mathcal{G}$  and  $\Delta_{\mathcal{G}}$  need to be chosen reasonably to yield a meaningful result (any combination of positive price shocks in our case). This is contrasted by the assumption of *perfect knowledge* of all elements of the precise instance G including the precise parameter change  $\delta$  common to most existing approaches in comparative statics, e.g. those based on the implicit function theorem.

**Our Results.** We conduct robust quantitative comparative statics analysis for multimarket oligopolies with affine price functions and convex cost technologies of firms, a class of games that contains the above example. We consider positive price shocks as parameter changes and three different objective functions: the individual profit of a firm, total profit measured by summing up the firm's profits, and social welfare defined by integrating the price functions and subtracting the firm's costs. We find that both profit and total profit can be reduced at most 25% by a positive price shock. For profit we give the bound as a function of the number of firms, showing e.g. that in the two firm case the profit reduction is a most 6.25%. Social welfare on the other hand can only be reduced by up to 16.7% by a positive price shock. These results immediately extend to negative price shocks, as any negative price shock can be seen as taking back a positive price shock. The profit and welfare gain from a negative price shock is no more than 33.4%, and the social welfare can increase by up to 20%. Our results give the first robust quantitative comparative statics result of an important paradoxical phenomenon previously only qualitatively analyzed. We further show that for the considered model, mixed, correlated and coarse correlated equilibria are essentially unique, thus, all these worst-case bounds apply to these solution concepts as well.

<sup>&</sup>lt;sup>5</sup>Milgrom and Roberts [40] refer to the set of possible instantiations of the model as a *class* of models, or the *context* "representing what the modeler knows about the economic environment".

Each of our upper bounds is complemented by an instance that actually attains the worst case ratio. We demonstrate that worst case instances are quite generic in the sense that only a set of rather non-restrictive properties needs to be satisfied. Thus, a common criticism of worst case analysis that isolated special cases lead to unrealistic objective function values does not apply to our setting. If linearity of price functions (or convexity of cost functions) are relaxed, our bounds do not hold anymore. For concave price functions (assuming still convex cost functions), we give an example in which the profit of a firm is eliminated after a positive price shock. For non-convex cost functions we sketch a similar example.

**Example Application.** Profit gains from negative price shocks can occur in international trade, as noted by Bulow et al. [6, Sec. VI (C)]. Consider two markets located in separate countries with convex cost technologies, one of which is a monopoly market for firm a. A tax change in the country of the monopolist can be considered a price shock. A government may decide to increase domestic taxes in order to increase firm a's profitability in the foreign market. Our results imply that this positive effect can indeed be significant as it may increase the profitability by up to 33% of current profits.

## 2 Related Literature

Comparative statics has long been used to understand how a system is affected by changes of underlying parameters, see Dixit [15] for an overview.

Since Bulow et al. [6] introduced the concepts of strategic substitutes and strategic complements, a considerable amount of research has used comparative statics to investigate situations where strategic substitutes or complements occur. Notably, Brander and Spencer [5] found that an export subsidy can increase welfare in Cournot competition with strategic substitutes (although they do not name the concept). Eaton and Grossman [16] extended this model to a two-stage game where first governments set policies and then firms engage in competition. Gaudet and Salant [22] looked at how a forced marginal change of production quantity for a subset of firms impacts profit in a situation with strategic substitutes. Février and Linnemer [21] gave a decomposition of price shocks in Cournot oligopoly into an average effect common to all firms and a heterogeneity effect that is firm-specific. Acemoglu and Jensen [1] present a framework for comparative statics results for a superclass of Cournot oligopoly called aggregative games, see also Corchón [8] and Kukushkin [36].

Worst case perspectives have a long tradition in the analysis of performance guarantees of algorithms (cf. Williamson and Shmoys [70]). With the introduction of concepts like the "price of anarchy" (cf. Koutsoupias and Papadimitriou [34]) they have found their way into economics and game theory (a good overview on the intersection of computer science and economics is given in the textbook Nisan et al. [49]). By now, there is a large body of literature quantifying the worst case efficiency loss of equilibria (cf. Roughgarden and Tardos [59], Johari and Tsitsiklis [29], Correa et al. [9]) and, in particular, in models related to Cournot competition (cf. Anderson and Renault [3], Farahat and Perakis [19, 20], Guo and Yang [25], Johari and Tsitsiklis [30], Kluberg and Perakis [32], Tsitsiklis and Xu [64, 63]). All these works follow the "price of anarchy" methodology, where some performance measure of an equilibrium outcome (e.g., total profit and/or social welfare) is compared with a corresponding optimal solution maximizing the respective performance measure. There is a conceptual difference of our approach compared to these previous worst case approaches: while in approximation algorithms and price of anarchy one compares an optimum to a solution that is returned by an algorithm or that is an equilibrium, we maintain an equilibrium concept and compare the equilibrium of an instance with that of a perturbed instance. Of course, in our setting, a bound on the price of anarchy (with respect to a specific welfare function) translates to a bound on the worst-case effect of a parameter change as long as the optimal welfare increases with the parameter change (which is true in our case).

However, the price of anarchy in cournot oligopolies, e.g., for total welfare (involving affine price functions and convex costs) is known to be 4/(3+n), where n is the number of firms (cf. Harks and Miller [27], Moulin [43]). Also for social welfare the known bound of 2/3 (cf. Johari and Tsitsiklis [30]) does not give tight bounds for our setting. In the context of multimarket Cournot oligopoly, to the best of our knowledge, we derive for the first time a worst case quantification of a parameter change previously only qualitatively described by comparative statics.

There are works in theoretical computer science and mathematics that quantify the effects of a parameter change, albeit for different settings. Prominent examples include the analysis of the famous Braess paradox, where a limit on the decrease in a network's performance when additional links are added is shown (cf. Korilis et al. [33], Lin et al. [37], Roughgarden [56], Valiant and Roughgarden [67]).

### 3 Multimarket Cournot Oligopoly Model

In this section we introduce the specific model for which we investigate robust quantitative comparative statics. As outlined above, the three ingredients for such analysis are a set of games  $\mathcal{G}$ , for each such game  $G \in \mathcal{G}$  a set of feasible parameter changes  $\Delta_G$  and an objective function  $f : \mathcal{G} \to \mathbb{R}$  to evaluate the games.

**Class of games**  $\mathcal{G}$ . We consider multimarket oligopolies defined as follows: In a game  $G \in \mathcal{G}$  a set N of n firms competes in a set of markets M. Each firm  $i \in N$  has access to some subset  $M_i \subseteq M$  of these markets. A strategy of a firm i is to choose nonnegative production quantities  $q_{i,m}$  for all markets  $m \in M_i$  that it serves. We set  $q_{i,m} = 0$  for any market not served by firm i and denote the total quantity of firm i by  $q_i = \sum_{m \in M} q_{i,m}$ . Correspondingly, the total quantity on any market m is denoted by  $q_m = \sum_{i \in N} q_{i,m}$ .

**Assumption 1.** The price of a market is an affine function of the total quantity produced, i.e., if on market  $m \in M$  a quantity  $q_m$  is produced, the price is  $p_m(q_m) = s_m - r_m q_m$ , where  $s_m > 0$  is an initial positive price and the coefficient  $r_m > 0$  describes how the price decreases as the total quantity is increased.

We sometimes denote the price function on a market simply by  $p_m(q)$ .

**Assumption 2.** Firm i's cost for producing the quantity  $q_i$  is given by the function  $c_i(q_i)$  which we assume to be nondecreasing, convex and differentiable in  $q_i$  with  $c_i(0) = 0$ .

Given production quantities for all firms, the utility of firm i is defined as

$$u_i(q) := \sum_{m \in M} p_m(q_m) q_{i,m} - c_i(q_i).$$

In a Cournot equilibrium, firms choose their quantities so as to maximize their utility. Particularly, in a Cournot equilibrium q no firm can increase its utility by unilaterally deviating to a different strategy, i.e.,  $u_i(q) \ge u_i(q'_i, q_{-i})$  for all strategies  $q'_i$  available to firm i. As the games introduced above involve convex and compact strategy spaces together with quasi-concave utilities, standard fixed-point arguments of type Kakutani (cf. [14, 18, 24, 31]) imply the existence of an equilibrium. Note that compactness of the strategy space can be guaranteed, because for every firm and every market there exists a maximum quantity at which the market price goes down to zero eliminating the firm's profit. Thus, one can effectively bound all quantities by a finite value. As shown in Section 4, the assumptions on the price and cost functions further imply that there is a unique equilibrium.

We denote the marginal revenue of firm i on market m by

$$\pi_{i,m}(q_{i,m}, q_{-i,m}) = \frac{\partial \left( p_m(q_{i,m} + q_{-i,m}) q_{i,m} \right)}{\partial q_{i,m}} = p_m(q_m) - r_m q_{i,m},$$

where  $q_{-i,m}$  is the quantity sold by firms  $j \neq i$ . The marginal cost is  $c'_i(q_i)$ , and we will often write  $\pi_{i,m}(q)$  and  $c'_i(q)$ . In an equilibrium x, the marginal revenue of any served market m equals the marginal cost:  $\pi_{i,m}(x) = c'_i(x)$  for all  $i \in N$  with  $x_{i,m} > 0$ .

**Parameter changes**  $\Delta_G$ . The parameter changes analyzed are positive shocks to the price functions: on every market m of a game  $G \in \mathcal{G}$  the price increases by some amount  $\delta_m \geq 0$  such that  $p_m^{\delta}(q_m) = p_m(q_m) + \delta_m$ . We denote the set of feasible parameter changes as  $\Delta_G := \mathbb{R}_{\geq 0}^{|M|}$ , where |M| is the number of markets in G.

**Objective functions** f. The games in  $\mathcal{G}$  have unique Cournot equilibria (as shown in Section 4 and Section 6), and our three objective functions are equilibrium firm profit, equilibrium total profit and equilibrium social welfare. Given a game G and a price shock  $\delta$ , we denote the unique equilibrium of G by x and the unique equilibrium of  $G(\delta)$  by y.

1. firm profit: the profit of an individual firm is  $u_i(q) = \sum_{m \in M} p_m(q_m)q_{i,m} - c_i(q_i)$  and we minimize across the firms of a game to obtain an overall measure:

$$\gamma^u(G,\delta) := \min_{i \in N} \frac{u_i^{\delta}(y)}{u_i(x)}$$

2. total profit: we consider utilitarian welfare, i.e. the sum of the profits of all firms  $U(q) := \sum_{i \in N} u_i(q)$ , such that

$$\gamma^U(G,\delta) := \frac{U^{\delta}(y)}{U(x)}$$

3. social welfare: this measure assumes that the price function of a market expresses the marginal value that the buyers in the market have from additional quantity of the good. We denote  $S(q) := \sum_{m \in M} \int_0^{q_m} p_m(z) dz - \sum_{i \in N} c_i(q_i)$ , such that

$$\gamma^S(G,\delta) := \frac{S^{\delta}(y)}{S(x)}.$$

While the first measure has been analyzed by Bulow et al. [6], the second two measures have been used among others by Anderson and Renault [3], Ushio [66] and Tsitsiklis and Xu [64]. For each measure, we strive to provide a infimum bound across all multimarket Cournot games in  $\mathcal{G}$ and price shocks  $\Delta_{\mathcal{G}}$  combined with concrete games that converge to this bound. The following example instance exhibits the basic intuition for the quantitative analysis in Sections 4 and 5.

**Example instance.** Consider a game with two markets. Market 1 is served only by a monopolist (denoted as firm a), while all firms compete in market 2. Given a positive price shock on market 1, firm a will reduce its quantity on market 2 in favor of selling more on its more profitable monopoly market, see Figure 1a. In effect, the competitors' marginal revenue strictly increases and leads to a new equilibrium in which these competitors increase their quantities, see Figure 1b. Markets in which a less aggressive play of one firm leads to a more aggressive play of competitors are called markets with strategic substitutes, see Bulow et al. [6]. The more aggressive competition experienced by firm a in market 2 reduces its profit below the original level, or said differently, after the price shock a part of firm a's quantity on market 2 has been substituted by the competitors, see Figure 1c.

**Negative Price Shocks.** While we restrict our analysis to positive price shocks, the results immediately extend to negative price shocks. If for example a subsidy (i.e. a positive price shock) causes the equilibrium to shift such that the firms' profits decrease, then taking back the subsidy (i.e. a negative price shock) will restore the old equilibrium and thus increase the

firm's profits. In this sense the two effects are dual: any negative price shock can be seen as taking back a positive price shock, and the profit gain from the negative price shock is equal to the profit loss from positive price shock. This is true for any objective function f and, denoting negative price shocks to a game by  $\Delta_{\mathcal{G}}^-$  we have  $\gamma^f(\mathcal{G}, \Delta_{\mathcal{G}}^-) = (\gamma^f(\mathcal{G}, \Delta_{\mathcal{G}}))^{-1}$ .

### 4 Maximum Profit Loss of An Individual Firm

We use robust quantitative comparative statics to investigate the worst case profit loss of a firm from a positive price shock as expressed by  $\gamma^u(\mathcal{G}, \Delta_{\mathcal{G}})$ .

**Theorem 4.1.** Given a game G with n firms, no firm loses more than a  $\frac{(n-1)^2}{4n^2}$  fraction of its profit from a price shock  $(\delta_m)_{m \in M}$  with  $\delta_m \geq 0$  for all  $m \in M$ ,

$$\gamma^{u}(G,\delta) \ge 1 - \frac{(n-1)^2}{4n^2} \ge \frac{3}{4}$$

This is our main result. It shows that no firm loses more than 25% of current profits. This bound is *robust* in the sense that it holds for an entire class of games and parameters, that is, in order to arrive at this bound the modeler only needs to know that price shocks are nonnegative, inverse demand functions are affine, and cost technologies are convex.

To prove the statement, we first establish uniqueness of equilibria and that a price shock  $\delta \geq 0$  causes the price on every market to increase, and that in this favorable setting every firm increases its total quantity. Using these insights into the effect of the price shock, for any given firm *i* we can identify a market where this firm suffers the relatively strongest loss and use this to bound  $\frac{u_i^{\delta}(y)}{u_i(x)}$ . This proves the theorem, as  $\gamma^u(G, \delta)$  is the minimum of this fraction across all firms. The following lemma follows easily by the fact that our games are exact (concave) potential games over a convex and compact strategy space, see Monderer and Shapley [42]. We give here an alternative combinatorial proof and some of the ideas will be used later on.

**Lemma 4.1** (Uniqueness of equilibria). Let x and y be equilibria of some game G. Then x = y.

Proof. As a first step of the proof, we show that on every market  $m, x_m = y_m$ . Let  $M^+ := \{m \in M : x_m < y_m\}$  and assume for a contradiction that  $M^+ \neq \emptyset$ . Then, there is a firm i with  $\sum_{m \in M^+} (y_{i,m} - x_{i,m}) > 0$  and a market  $m \in M^+$  with  $y_{i,m} > x_{i,m} \ge 0$ . It follows from the equilibrium definition that in y firm i's marginal cost and marginal revenue on m are equal, i.e.,

$$c'_{i}(y_{i}) = p_{m}(y_{m}) - r_{m}y_{i,m} < p_{m}(x_{m}) - r_{m}x_{i,m} \le c'_{i}(x_{i}),$$
(1)

where we used that  $p_m(y_m) < p_m(x_m)$  because  $m \in M^+$ . From  $c'_i(y_i) < c'_i(x_i)$  it follows that

$$y_i < x_i. \tag{2}$$

Also, for all markets  $m' \in M$  where  $y_{i,m'} < x_{i,m'}$ , it follows again from the equilibrium definition that

$$p_{m'}(y_{m'}) - r_{m'}y_{i,m'} \le c'_i(y_i) < c'_i(x_i) \le p_{m'}(x_{m'}) - r_{m'}x_{i,m'},$$

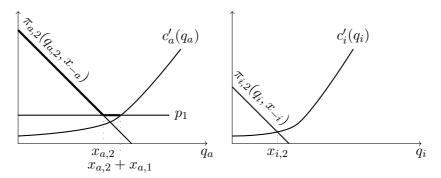
and hence,  $p_{m'}(y_{m'}) < p_{m'}(x_{m'})$ , i.e.  $m' \in M^+$ . Then, we find a contradiction as

$$0 > y_i - x_i = \sum_{m \in M} (y_{i,m} - x_{i,m}) > \sum_{m \in M^+} (y_{i,m} - x_{i,m}) > 0.$$

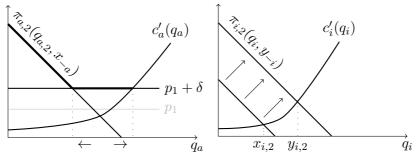
Here, we can limit the summation from all  $m \in M$  to  $m \in M^+$  because we found that  $m' \in M^+$  for all markets with  $y_{i,m'} < x_{i,m'}$ .

As the next step of the proof, we use  $x_m = y_m$  for all  $m \in M$  to show  $x_{i,m} = y_{i,m}$  for all firms i. For a contradiction, assume there are  $i \in N$  and  $m \in M$  such that  $x_{i,m} < y_{i,m}$ . Then, we can again apply (1) to obtain  $y_i < x_i$  and there must be some market  $m' \in M$  with  $y_{i,m'} < x_{i,m'}$ , which leads with the same reasoning to  $x_i < y_i$ , a contradiction. Altogether, x = y.

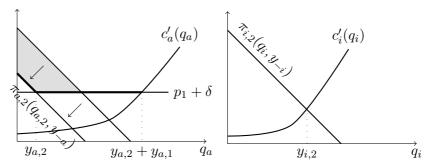
Figure 1: Example instance with two markets



(a) Initial equilibrium x: The price on market 1 is constant at  $p_1$  (thus also firm a's marginal revenue). On market 2 the price is decreasing, such that firm a sees marginal revenue  $\pi_{a,2}(\cdot, x_{-a})$ , given its competitors' equilibrium quantities  $x_{-a}$ . Firm a produces  $x_{a,2}$  on market 2 such that the marginal revenue there is equal to the marginal revenue  $p_1$  on market 1. Its production on market 1 is such that the marginal revenue  $\pi_{i,2}(\cdot, x_{-i})$  on market 2. They choose their equilibrium quantity  $x_{i,2}$  at the intersection of marginal cost and marginal revenue.



(b) Price shock triggers strategic substitution: The shock leads firm a to shift production from market 2 to market 1. This increases the marginal revenue of competitors on market 2, causing increased production  $y_{i,2} > x_{i,2}$ .



(c) *Effect on firm a's profit:* This derogates firm *a*'s marginal revenue on market 2, causing it to further withdraw from the market. The shaded area indicates the profit loss from the strategic substitution, which is partially compensated by profit gain from the increased price on market 1.

We now show that the prices on all markets increase after the positive price shock.

**Lemma 4.2.** Let x and y be equilibria of a game G before and after a price shock  $(\delta_m)_{m \in M}$ with  $\delta_m \geq 0$  for all  $m \in M$ . Then, on all markets  $m \in M$  the price in y is higher than in x, that is,  $p_m^{\delta}(y_m) \geq p_m(x_m)$ .

Proof. While in the proof of Lemma 4.1 we compared two equilibria of the same game, we now compare the equilibria before and after the price shock. The analysis remains largely unchanged: if we denote by  $M^+ := \{m \in M : x_m + \frac{\delta_m}{r_m} < y_m\}$  the set of markets where the price decreases, then  $M^+ \neq \emptyset$  still implies that there is some firm i with  $\sum_{m \in M^+} (y_{i,m} - x_{i,m}) > 0$  and  $y_i < x_i$  as in (2), leading to the same contradiction as before. It follows that  $M^+ = \emptyset$ , i.e.  $p_m^{\delta}(y_m) \ge p_m(x_m)$  for all  $m \in M$ .

Given increasing prices, all firms increase their quantity.

**Lemma 4.3.** Let x and y be equilibria of a game G before and after a price shock  $(\delta_m)_{m \in M}$ with  $\delta_m \geq 0$  for all  $m \in M$ . Then, each firm  $i \in N$  produces more in y than in  $x, y_i \geq x_i$ .

*Proof.* Assume there is  $i \in N$  with  $y_i < x_i$ . Then

$$\pi_{i,m}^{\delta}(y) \le c_i'(y_i) \le c_i'(x_i) = \pi_{i,m}(x)$$

on every market  $m \in M$  with  $x_{i,m} > 0$ . With  $p_m^{\delta}(y_m) \ge p_m(x_m)$  as found in the previous lemma, it follows that  $y_{i,m} \ge x_{i,m}$  on every market with  $x_{i,m} > 0$ , a contradiction to  $y_i < x_i$ . Hence  $x_i \le y_i$  for all  $i \in N$ .

We now show that whenever a firm sells more quantity on every market in the new equilibrium, then also the firm's profit increases.

**Lemma 4.4.** Let x and y be equilibria of a game G before and after a price shock  $(\delta_m)_{m \in M}$ with  $\delta_m \geq 0$  for all  $m \in M$ . If for a firm  $i \in N$  it holds that  $y_{i,m} \geq x_{i,m}$  for all  $m \in M$ , then  $u_i(x) \leq u_i^{\delta}(y)$ .

*Proof.* Recall that for every market m with  $x_{i,m} > 0$  (or  $y_{i,m} > 0$ ), we have

$$p_m(x_m) - r_m x_{i,m} = c'_i(x_i) p_m^{\delta}(y_m) - r_m y_{i,m} = c'_i(y_i).$$

Thus, we get

$$u_{i}^{\delta}(y) - u_{i}(x) = \sum_{m \in M} p_{m}^{\delta}(y_{m})y_{i,m} - p_{m}(x_{m})x_{i,m} - c_{i}(y_{i}) + c_{i}(x_{i})$$
$$= c_{i}'(y_{i})y_{i} - c_{i}'(x_{i})x_{i} + \sum_{m \in M} r_{m}(y_{i,m}^{2} - x_{i,m}^{2}) - c_{i}(y_{i}) + c_{i}(x_{i})$$
$$\geq c_{i}'(y_{i})y_{i} - c_{i}'(x_{i})x_{i} - c_{i}(y_{i}) + c_{i}(x_{i}),$$
(3)

where we used in (3) that (by assumption)  $y_{i,m} \ge x_{i,m}$  for all  $m \in M$ . Finally,

$$\begin{aligned} c'_{i}(y_{i})y_{i} - c'_{i}(x_{i})x_{i} - c_{i}(y_{i}) + c_{i}(x_{i}) &= c'_{i}(y_{i})(y_{i} - x_{i}) + c'_{i}(y_{i})x_{i} - c'_{i}(x_{i})x_{i} - c_{i}(y_{i}) + c_{i}(x_{i}) \\ &\ge c'_{i}(y_{i})(y_{i} - x_{i}) - c_{i}(y_{i}) + c_{i}(x_{i}) \ge 0, \end{aligned}$$

where we use that  $y_i \ge x_i$  and the assumption that  $c_i$  is convex.

We are now ready to prove the main theorem.

*Proof.* Proof of Theorem 4.1. Let G be a game with n firms. We show that for any given firm i, the inequality  $\frac{u_i^{\delta}(y)}{u_i(x)} \ge 1 - \frac{(n-1)^2}{4n^2}$  holds. The theorem follows because  $\gamma^u(G, \delta)$  is the minimum of this quantity across all firms.

We denote by  $M^- := \{m \in M : y_{i,m} < x_{i,m}\}$  the set of markets where firm *i* decreases its quantity after the price shock and similarly by  $M^+ := M \setminus M^-$  the set where *i* increases its quantity after the price shock. Note that by Lemma 4.4 we can assume that  $M^- \neq \emptyset$  since otherwise we obtain already  $u_i^{\delta}(y) \ge u_i(x)$ .

We assume that the markets are indexed such that market 1 is a solution to

$$\underset{m \in M^{-}}{\operatorname{argmin}} \frac{(p_{m}^{\delta}(y_{m}) - c_{i}'(x_{i}))x_{i,m} - r_{m}y_{i,m}(x_{i,m} - y_{i,m})}{(p_{m}(x_{m}) - c_{i}'(x_{i}))x_{i,m}}.$$
(4)

Note that the denominator of the above fraction is always positive as any market  $m \in M^-$  has a non-zero quantity  $x_{i,m} > 0$  and thus by the first order equilibrium condition also  $p_m(x_m) > c'_i(x_i)$ .

We find the following relations that will be helpful later on: The quantity added in markets in  $M^+$  corresponds exactly to the quantity taken away from markets in  $M^-$  and the additional quantity  $y_i - x_i$ , i.e.

$$\sum_{m \in M^+} y_{i,m} - x_{i,m} = \sum_{m \in M^-} x_{i,m} - y_{i,m} + y_i - x_i.$$
 (5)

Also, the price in markets  $m \in M^+$  in y is related to the marginal cost, i.e.

$$p_{m}^{\delta}(y_{m}) \ge p_{m}^{\delta}(y_{m}) - r_{m}y_{i,m} = \pi_{i,m}^{\delta}(y) = c_{i}'(y_{i})$$
(6)

which in turn is related to the price on markets  $m \in M^-$ , i.e.

$$c'_{i}(y_{i}) \ge \pi^{\delta}_{i,m}(y) = p^{\delta}_{m}(y_{m}) - r_{m}y_{i,m}.$$
 (7)

As the cost function is convex,

$$c'_{i}(y_{i})(y_{i} - x_{i}) \ge c_{i}(y_{i}) - c_{i}(x_{i}).$$
 (8)

We combine the above to a statement that relates the profit of quantity added to  $M^+$  to the profit lost by reducing quantity in  $M^-$ ,

$$\sum_{m \in M^{+}} p_{m}^{\delta}(y_{m})(y_{i,m} - x_{i,m}) \stackrel{(6)}{\geq} \sum_{m \in M^{+}} c_{i}'(y_{i})(y_{i,m} - x_{i,m})$$

$$\stackrel{(5)}{\geq} \sum_{m \in M^{-}} c_{i}'(y_{i})(x_{i,m} - y_{i,m}) + c_{i}'(y_{i})(y_{i} - x_{i})$$

$$\stackrel{(7),(8)}{\geq} \sum_{m \in M^{-}} (p_{m}^{\delta}(y_{m}) - r_{m}y_{i,m})(x_{i,m} - y_{i,m}) + c_{i}(y_{i}) - c_{i}(x_{i}).$$
(9)

We further assume that  $\frac{u_i^{\delta}(y)}{u_i(x)} < 1$ , as we are interested in worst case instances and our lower bounds show that such instances exist. Note that for a fraction with value less than 1, subtracting the same amount from both numerator and denominator decreases the value of the

fraction. We estimate

$$\frac{u_{i}^{\delta}(y)}{u_{i}(x)} = \frac{\sum_{m \in M^{-}} p_{m}^{\delta}(y_{m})y_{i,m} + \sum_{m \in M^{+}} p_{m}^{\delta}(y_{m})y_{i,m} - c_{i}(y_{i})}{\sum_{m \in M^{-}} p_{m}(x_{m})x_{i,m} + \sum_{m \in M^{+}} p_{m}(x_{m})x_{i,m} - c_{i}(x_{i})} \\ \stackrel{(9)}{\geq} \frac{\sum_{m \in M^{-}} p_{m}^{\delta}(y_{m})x_{i,m} - r_{m}y_{i,m}(x_{i,m} - y_{i,m}) + \sum_{m \in M^{+}} p_{m}^{\delta}(y_{m})x_{i,m} - c_{i}(x_{i})}{\sum_{m \in M^{-}} p_{m}(x_{m})x_{i,m} + \sum_{m \in M^{+}} p_{m}(x_{m})x_{i,m} - c_{i}(x_{i})} \\ \geq \frac{\sum_{m \in M^{-}} (p_{m}^{\delta}(y_{m}) - c_{i}'(x_{i}))x_{i,m} - r_{m}y_{i,m}(x_{i,m} - y_{i,m}) + \sum_{m \in M^{+}} (p_{m}(x_{m}) - c_{i}'(x_{i}))x_{i,m}}{\sum_{m \in M^{-}} (p_{m}(x_{m}) - c_{i}'(x_{i}))x_{i,m} + \sum_{m \in M^{+}} (p_{m}(x_{m}) - c_{i}'(x_{i}))x_{i,m}} (10)$$

$$\geq \frac{\sum_{m \in M^{-}} (p_{m}^{\delta}(y_{m}) - c_{i}'(x_{i}))x_{i,m} - r_{m}y_{i,m}(x_{i,m} - y_{i,m})}{\sum_{m \in M^{-}} (p_{m}(x_{m}) - c_{i}'(x_{i}))x_{i,m}}$$
(11)

$$\stackrel{(4)}{\geq} \frac{(p_1^{\delta}(y_1) - c'_i(x_i))x_{i,1} - r_1y_{i,1}(x_{i,1} - y_{i,1})}{(p_1(x_1) - c'_i(x_i))x_{i,1}}.$$
(12)

In (10) we use that the cost function is convex and hence  $-c_i(x_i) \geq \sum_{m \in M} -c'_i(x_i)x_{i,m}$  and in (11) that the price in a market with positive quantity is at least the marginal cost, i.e.  $p_m(x_m) \geq c'_i(x_i)$  for a market with  $x_{i,m} > 0$ .

We now further examine the relation of  $p_1^{\delta}(y_1)$ ,  $p_1(x_1)$  and  $c'_i(x_i)$ . For any firm  $j \neq i$  that has increased its quantity on market 1, i.e.  $y_{j,1} > x_{j,1}$ , we get

$$p_1(x_1) - r_1 x_{j,1} = \pi_{j,1}(x) \le c'_j(x_j) \le c'_j(y_j) = \pi^{\delta}_{j,1}(y) = p_1^{\delta}(y_1) - r_1 y_{j,1},$$

that is,

$$r_1(y_{j,1} - x_{j,1}) \le p_1^{\delta}(y_1) - p_1(x_1).$$
(13)

Then, considering  $\sum_{j:y_{j,1}>x_{j,1}} (y_{j,1}-x_{j,1}) + y_{i,1}-x_{i,1} \ge y_1-x_1$ , we can rather precisely observe how the price on market 1 changes with the price shock.

$$p_{1}^{\delta}(y_{1}) = p_{1}(x_{1}) + \delta_{1} - r_{1}(y_{1} - x_{1}) \ge p_{1}(x_{1}) + r_{1}(x_{i,1} - y_{i,1}) - r_{1} \sum_{j:y_{j,1} > x_{j,1}} (y_{j,1} - x_{j,1})$$

$$\stackrel{(13)}{\ge} p_{1}(x_{1}) + r_{1}(x_{i,1} - y_{i,1}) - (n - 1)(p_{1}^{\delta}(y_{1}) - p_{1}(x_{1})),$$

as there are at most n-1 firms with  $y_{j,1} > x_{j,1}$ . This can be rearranged to

$$p_1^{\delta}(y_1) \ge p_1(x_1) + \frac{r_1}{n}(x_{i,1} - y_{i,1}).$$
 (14)

Observe further that  $x_{i,1} > 0$  because market 1 is in  $M^-$  and hence

$$p_1(x_1) - r_1 x_{i,1} = \pi_{i,1}(x) = c'_i(x_i).$$
(15)

We continue the proof from (12),

$$\frac{u_i^{\delta}(y)}{u_i(x)} \stackrel{(12)}{\geq} \frac{(p_1^{\delta}(y_1) - c_i'(x_i))x_{i,1} - r_1y_{i,1}(x_{i,1} - y_{i,1})}{(p_1(x_1) - c_i'(x_i))x_{i,1}} \\
\stackrel{(14)}{\geq} \frac{(p_1(x_1) - c_i'(x_i))x_{i,1} + \frac{r_1}{n}(x_{i,1} - y_{i,1})x_{i,1} - r_1y_{i,1}(x_{i,1} - y_{i,1})}{(p_1(x_1) - c_i'(x_i))x_{i,1}} \\
= 1 + \frac{r_1(\frac{1}{n}x_{i,1} - y_{i,1})(x_{i,1} - y_{i,1})}{(p_1(x_1) - c_i'(x_i))x_{i,1}} \\
\stackrel{(15)}{=} 1 + \frac{(\frac{1}{n}x_{i,1} - y_{i,1})(x_{i,1} - y_{i,1})}{x_{i,1}^2} \\
\geq 1 - \frac{(n-1)^2}{4n^2} = \frac{3}{4} + \frac{2n-1}{4n^2}.$$

#### 4.1 Lower Bound

To show that the bound of the previous theorem is tight, we construct a simple instance with matching profit loss.

**Proposition 4.1.** For any n, there is a game G with n firms where a positive price shock decreases the profit of some firm a by a factor  $\frac{(n-1)^2}{4n^2}$ , that is,

$$\gamma^u(G,\delta) = 1 - \frac{(n-1)^2}{4n^2}.$$

*Proof.* The instance has two markets  $M = \{1, 2\}$  and there are n firms. All firms serve market 2 while market 1 is only served by some firm  $a \in N$ . We fix the price on market 1 before the price shock to 0, i.e.  $p_1 = 0$  and  $r_1 = 0$ . On market 2 the price is  $p_2(q_2) = 2 - q_2$ , where  $q_2$  is the total quantity sold in market 2. The cost of firm a for any total quantity  $q_a = q_{a,1} + q_{a,2}$  is 0 if  $q_a \leq \frac{2}{n+1}$ ; for any larger quantity the cost is prohibitively high. Note that although we treat the cost function of firm a as a (non-differentiable) step function, we can also use differentiable and convex functions approximating this step function within any precision leading to the same bound (up to the selected precision). For firms  $i \neq a$ , the cost is always 0.

The Cournot equilibrium x of this game can be found through convex optimization. In the equilibrium, no quantity is sold on market 1 and on market 2,  $x_{a,2} = x_{i,2} = \frac{2}{n+1}$ . Firm a's profit is  $u_a(x) = (2 - n\frac{2}{n+1})\frac{2}{n+1} = \frac{4}{(n+1)^2}$ .

A price shock that increases the price on market 1 to  $\frac{n-1}{n^2}$  leads firm *a* to shift to market 1. In the new equilibrium y,  $y_{a,1} = \frac{n-1}{n(n+1)}$ ,  $y_{a,2} = \frac{1}{n}$ , and  $y_{i,2} = \frac{2n-1}{n^2}$ . The profit of firm *a* is

$$u_a(y) = \left(2 - \frac{1}{n} - (n-1)\frac{2n-1}{n^2}\right)\frac{1}{n} + \frac{n-1}{n^2}\frac{n-1}{n(n+1)} = \frac{3n-1}{n^2(n+1)}$$

Then, the ratio of profit before and after the price shock is

$$\gamma^{u}(G,\delta) = \frac{u_{a}(y)}{u_{a}(x)} = \frac{(3n-1)(n+1)}{4n^{2}} = 1 - \frac{(n-1)^{2}}{4n^{2}}.$$

**Remark 4.1.** Note that this lower bound is quite generic in the sense that such an instance can be constructed for any price function on market 2 and any linear cost function for competitors  $i \neq a$ . In general, the profit loss of a firm can be large when it has a strongly convex cost function, such that a positive price shock in one market causes it to decrease quantity in another market, and when this is met by competitors with linear (or not "too convex") cost functions.

#### 4.2 Non-convex Cost

If we abandon Assumption 2, i.e. allow non-convex cost functions, we possibly lose uniqueness of equilibria and we would have to redefine our objective function, e.g. involving equilibrium selection.<sup>6</sup> Moreover, one can easily construct examples where a positive price shock completely eliminates the profit of firm a firm in all equilibria. If e.g. fixed costs are allowed, in the example of Bulow et al. [6] one can set the fixed cost of the monopolist equal to their revenue after the price shock using the fact that fixed costs do not change the equilibria of the game as long as nonnegative profits are guaranteed. Similar examples are possible if we mix between economies of scale and diseconomies of scale among firms' cost technologies.

<sup>&</sup>lt;sup>6</sup>Cournot equilibria continue to exist for non-convex costs if inverse demand functions satisfy rather mild assumptions, see, e.g., Novshek [50] and Amir [2] and Roberts and Sonnenschein [53].

#### 4.3 Concave Inverse Demand Functions

Relaxing Assumption 1 toward concave prices reveals another counterintuitive phenomenon: Very small price shocks may decrease the profit of a firm by an arbitrary amount. Consider the class  $\mathcal{H} \supseteq \mathcal{G}$  of games that allows for concave inverse demand functions. We obtain the following value for  $\gamma^u(\mathcal{H}, \Delta_{\mathcal{H}})$ .

**Proposition 4.2.** For any  $k \ge 4$ , there is a game with only two markets and concave price functions such that the profit ratio of one of the firms before and after a positive price shock is less than  $\frac{2}{k}$ . Thus,  $\gamma^u(\mathcal{H}, \Delta_{\mathcal{H}}) = 0$ .

*Proof.* Fix some  $k \ge 4$ . We construct a game  $G \in \mathcal{H}$  to fulfill the above claim. The firm whose profit ratio we observe, denoted by a, has cost  $c_a(q_a) = 0$  for quantities  $q_a \le 1$  and prohibitively high cost for larger quantities. All other firms  $i \ne a$  have cost  $c_i(q_i) = q_i$  for any quantity.

Market 1 is only served by firm a and has constant price  $p_1(q_1) \equiv 0$ . Market 2 is served by all firms and has a concave price function satisfying  $p_2(1) = 1$  with  $p'_2(1) = -1$  and  $p_2(1+\frac{1}{k}) = 1-\frac{2}{k}$  with  $p'_2(1+\frac{1}{k}) = -k$ .

The initial equilibrium x of this game is  $x_{a,1} = 0$ ,  $x_{a,2} = 1$  and  $x_{j,2} = 0$  for all  $j \neq a$ . To verify this, observe that marginal revenue and cost of firm a are all equal as  $\pi_{a,1}(x) = 0$ ,  $\pi_{a,2}(x) = 1 - 1 = 0$  and  $c'_a(x) = 0$  as well as for competitors  $j \neq a$  we have  $\pi_{j,2}(x) = 1 = c'_j(x)$ . Let the price shock be  $\delta_1 = \frac{1}{k}$  and  $\delta_2 = \frac{3}{k}$ . The new equilibrium is  $y_{a,1} = 1 - \frac{1}{k}$ ,  $y_{a,2} = \frac{1}{k}$ and  $y_{j,2} = \frac{1}{k^2}$  for all competitors  $j \neq a$ . We again verify  $\pi^{\delta}_{a,1}(y) = \frac{1}{k}$ ,  $\pi^{\delta}_{a,2}(y) = 1 + \frac{1}{k} - k\frac{1}{k} = \frac{1}{k}$ which are equal and greater than 0. For competitors  $j \neq a$ ,  $\pi^{\delta}_{j,2}(y) = 1 + \frac{1}{k} - k\frac{1}{k^2} = 1 = c'_j(y)$ .

We calculate the profit of firm a in both equilibria:  $u_a(x) = 1$  and thus

$$\gamma(G,\delta) = u_a^{\delta}(y) = p_1^{\delta}(y)y_{a,1} + p_2^{\delta}(y)y_{a,2} - c_a(y)$$
$$= \frac{1}{k}(1 - \frac{1}{k}) + (1 + \frac{1}{k})\frac{1}{k} = \frac{2}{k}.$$

### 5 Effect of Price Shocks on Aggregates

Theorem 4.1 shows that an individual firm can lose no more than 25% of its profit as a result of a positive price shock. The lower bound, however, had the property that one firm loses but all competitors gained in their total profits. In this section, we study effects of price shocks on *aggregate* measures: the total profit and the social welfare.

#### 5.1 Total Profit

Our first result showed that each firm may not lose more than 25% of current profits. By the definition of  $\gamma^u(G, \delta)$  it follows that the same holds true for total firm's profits, that is,  $\gamma^U(G, \delta) \geq \gamma^u(G, \delta) \geq 3/4$  for any game G. More interestingly, we show an instance, where this loss is actually attained, and, thus,  $\gamma^U(G, \delta) = \gamma^u(G, \delta)$ .

**Proposition 5.1.** There is a game  $G \in \mathcal{G}$  with n firms where a positive price shock  $\delta$  decreases the equilibrium total profit by a  $\frac{(n-1)^2}{4(n^2+n-1)}$  fraction of the original total profit, that is, by almost 25% for instances with many firms, that is

$$\gamma^{U}(G,\delta) \le 1 - \frac{(n-1)^2}{4(n^2 + n - 1)} \to_{n \to \infty} \frac{3}{4}.$$

*Proof.* The game is similar to that from that proof of Proposition 4.1, except that firm a can produce a quantity of  $q_a \leq 1$  at cost 0 and its competitors  $i \neq a$  have a per-unit cost of 1, i.e. the cost is  $c_i(q_i) = q_i$ .

The Cournot equilibrium x of this game can be found through convex optimization. In the equilibrium, no quantity is sold on market 1 and on market 2,  $x_{a,2} = 1$  and  $x_{i,2} = 0$  for all  $i \neq a$ . The equilibrium total profit is U(x) = 1.

A price shock that increases the price on market 1 to  $\delta = \frac{n^2 - 1}{2(n^2 + n - 1)}$  leads firm *a* to shift to market 1. In the new equilibrium y,  $y_{a,1} = \frac{n^2 - n}{2(n^2 + n - 1)}$ ,  $y_{a,2} = \frac{n^2 + 3n - 2}{2(n^2 + n - 1)}$ , and  $y_{i,2} = \frac{n - 1}{2(n^2 + n - 1)}$  for all  $i \neq a$ . The new equilibrium total profit is

$$U^{\delta}(y) = \delta y_{a,1} + (2 - (y_{a,2} + \sum_{i \neq a} y_{i,2}))(y_{a,2} + \sum_{i \neq a} y_{i,2}) - \sum_{i \neq a} y_{i,2}$$
$$= \frac{3n^2 + 6n - 5}{4(n^2 + n - 1)}.$$

5.2 Aggregate Social Welfare

We now consider the effect of price shocks on social welfare defined as

$$S(q) = \sum_{m \in M} \int_0^{q_m} p_m(z) dz - \sum_{i \in N} c_i(q_i) = \sum_{m \in M} \left( s_m q_m - \frac{r_m q_m^2}{2} \right) - \sum_{i \in N} c_i(q_i).$$
(16)

The first term in the above definition of S(q) measures the value that the buyers in the market have of the goods while the second term simply sums up total production cost. Social welfare has been considered before, among others, by Anderson and Renault [3], Ushio [66] and Tsitsiklis and Xu [64]. For a given game G, we want to bound the ratio  $\gamma^S(G, \delta) = \frac{S^{\delta}(y)}{S(x)}$ .

**Theorem 5.1.** Given a game G, a positive price shock  $\delta$  can decrease the social welfare by at most a factor  $\frac{1}{6}$ , that is,

$$\gamma^S(G,\delta) \ge \frac{5}{6}.$$

Before we prove the theorem, we characterize y with the following variational inequality. Variational inequalities have been used before, e.g., in the context of characterizing equilibria (cf. Dafermos [13], Haurie and Marcotte [28]) and for bounding the price of anarchy (cf. Correa et al. [9], Cominetti et al. [7], Correa et al. [10], Harks and Miller [27], Harks [26], Roughgarden [55], Roughgarden and Schoppmann [58]).

**Lemma 5.1.** Let y be the equilibrium for the game with price shock  $\delta_m \ge 0, m \in M$  and let x be the original equilibrium. Then, for all  $i \in N$  it holds

$$\sum_{m \in M_i} \left( s_m + \delta_m - r_m y_m - r_m y_{i,m} - c'_i(y_i) \right) \left( x_{i,m} - y_{i,m} \right) \le 0.$$
(17)

*Proof.* For every firm i, given the equilibrium quantities  $y_{-i}$  of its competitors, the problem

$$\max_{q_{i,m} \ge 0, m \in M_i} u_i(q_i, y_{-i})$$

is a convex program. Thus, at an optimal solution  $(y_{i,m})_{m \in M_i}$ , the gradient  $\nabla u_i(y)$  only decreases along any feasible direction. In particular,  $(x_{i,m} - y_{i,m})_{m \in M_i}$  is a feasible direction.

We now bound the welfare gained at x.

#### Lemma 5.2.

$$S(x) \ge \sum_{i \in N} \sum_{m \in M} \frac{3}{2} r_m x_{i,m}^2.$$
 (18)

*Proof.* Note that x is an equilibrium for the unperturbed game. In particular, the first order necessary optimality conditions for each firm hold:

$$s_m - r_m x_m - r_m x_{i,m} = c'_i(x_i) \text{ for all } x_{i,m} > 0.$$
(19)

We combine this with the definition of the welfare (16),

$$S(x) = \sum_{m \in M} \left( s_m x_m - \frac{r_m x_m^2}{2} \right) - \sum_{i \in N} c_i(x_i)$$
  

$$\geq \sum_{m \in M} \left( s_m x_m - \frac{r_m x_m^2}{2} \right) - \sum_{i \in N} c'_i(x_i) x_i$$
(20)  

$$\stackrel{(19)}{=} \sum_{m \in M} \left( s_m x_m - \frac{r_m x_m^2}{2} - (s_m x_m - r_m (x_m)^2 - r_m \sum_{i \in N} (x_{i,m})^2) \right)$$
  

$$= \sum_{m \in M} \frac{r_m x_m^2}{2} + \sum_{i \in N} \sum_{m \in M} r_m x_{i,m}^2 \geq \sum_{i \in N} \sum_{m \in M} \frac{3}{2} r_m x_{i,m}^2.$$

Here (20) follows by the convexity of  $c_i$  and  $c_i(0) = 0$ . Finally,  $x_m^2 = \left(\sum_{i \in N} x_{i,m}\right)^2 \ge \sum_{i \in N} x_{i,m}^2$ .

We now prove the theorem.

*Proof.* Proof of Theorem 5.1. We establish the difference between  $S^{\delta}(y)$  and S(x) through (16) and the fact that  $c_i(y_i) - c_i(x_i) \leq c'_i(y_i)(y_i - x_i)$  as the cost functions are convex and  $y_i \geq x_i$  as shown in Lemma 4.3.

$$S(x) = S^{\delta}(y) + \sum_{m \in M} \left( s_m x_m - (s_m + \delta_m) y_m - \frac{r_m}{2} (x_m^2 - y_m^2) \right) + \sum_{i \in N} \left( c_i(y_i) - c_i(x_i) \right)$$
  
$$\leq S^{\delta}(y) + \sum_{m \in M} \left( (s_m + \delta_m) (x_m - y_m) - \frac{r_m}{2} (x_m^2 - y_m^2) \right) + \sum_{i \in N} \left( c'_i(y_i) (y_i - x_i) \right).$$

Subtracting the variational inequality (17) summed up across all firms  $i \in N$  allows to simplify the term.

$$S(x) \leq S^{\delta}(y) + \sum_{m \in M} \left( -\frac{r_m}{2} (x_m^2 + y_m^2) + r_m y_m x_m + r_m \sum_{i \in N} y_{i,m} (x_{i,m} - y_{i,m}) \right)$$
  
=  $S^{\delta}(y) + \sum_{m \in M} r_m \left( -\frac{1}{2} (x_m - y_m)^2 + \sum_{i \in N} y_{i,m} (x_{i,m} - y_{i,m}) \right)$   
 $\leq S^{\delta}(y) + \sum_{m \in M} r_m \sum_{i \in N} \frac{x_{i,m}^2}{4} \leq S^{\delta}(y) + \frac{1}{6} S(x).$  (21)

Here, we used for the first inequality in (21) that  $(x_m - y_m)^2 \ge 0$  and that  $y_{i,m}(x_{i,m} - y_{i,m}) \le \frac{x_{i,m}^2}{4}$ . The final step applies the result of Lemma 5.2.

We can use the construction of Proposition 5.1 to obtain a matching lower bound.

**Proposition 5.2.** There is a game G with many firms where a positive price shock decreases the social welfare by  $1/6 \approx 16.6\%$ , that is,

$$\gamma^S(G,\delta) \stackrel{n \to \infty}{\to} \frac{5}{6}.$$

*Proof.* Note that  $S(q) = U(q) + \frac{1}{2} \sum_{m \in M} r_m q_m^2$ . We use the instance and equilibria from Proposition 5.1 and find  $S(x) = U(x) + \frac{1}{2}1^2 = \frac{3}{2}$  and

$$S(y) = U(y) + \frac{1}{2}(y_{a,2} + \sum_{i \neq a} y_{i,2})^2 = \frac{10n^4 + 22n^3 - 7n^2 - 24n + 11}{8(n^2 + n - 1)^2} \stackrel{n \to \infty}{\to} 5/4.$$

Combined, this approaches  $\gamma^S(G, \delta) \xrightarrow{n \to \infty} \frac{5}{4} \frac{2}{3} = \frac{5}{6}$ .

## 6 Extension to Coarse Correlated Equilibria

In this section, we extend our results to a broader set of equilibrium concepts including mixed, correlated and coarse correlated equilibria. It is well known that mixed equilibria are a subset of correlated equilibria which itself are a subset of coarse correlated equilibria. We derive a structural result showing that for our model coarse correlated equilibria are essentially unique. While for the class of strictly concave potential games (which includes our class of games), uniqueness of correlated equilibria is already implied by the result of Neyman [48]<sup>7</sup>, our uniqueness result extends to coarse correlated equilibria. It is worth noting that there exist strictly concave (even quadratic) potential games that allow for multiple coarse correlated equilibria, see the recent results by Moulin et al. [46, 47]. We first define coarse correlated equilibrium (cf. [45, 57]).

**Definition 6.1** (Coarse correlated equilibrium). Given a strategic game (N, X, u), a probability distribution  $\sigma : X \to [0, 1]$  is a coarse correlated equilibrium if for every player  $i \in N$ ,

$$\mathbb{E}_{x \sim \sigma} \left[ u_i(x) \right] \ge \mathbb{E}_{x \sim \sigma} \left[ u_i(y_i, x_{-i}) \right]$$

for all pure strategies  $y_i \in X_i$ .

**Theorem 6.1.** For a (multimarket oligopoly) game G, let x be a random variable drawn from the game's strategy space and let  $\bar{x} = \mathbb{E}[x]$  be its expected value. Then, the distribution of x is a coarse correlated equilibrium if and only if  $\bar{x}$  is a pure Nash equilibrium,  $x_m \stackrel{a.s.}{=} \bar{x}_m$  on every market  $m \in M$  and  $c_i(\bar{x}_i) = \mathbb{E}[c_i(x_i)]$  for every firm  $i \in N$ . In that case also  $u_i(\bar{x}) = \mathbb{E}[u_i(x)]$ ,  $U(\bar{x}) = \mathbb{E}[U(x)]$ , and  $S(\bar{x}) = \mathbb{E}[S(x)]$ .

We prove the theorem in four lemmata. We always denote by x a random variable drawn from X with  $\bar{x} = \mathbb{E}[x]$ .

**Lemma 6.1.** If the distribution of x is a coarse correlated equilibrium, then  $\bar{x}_m \stackrel{a.s.}{=} x_m$  and, thus,  $p_m(\bar{x}_m) \stackrel{a.s.}{=} p_m(x_m)$  on every market  $m \in M$ .

<sup>&</sup>lt;sup>7</sup>The uniqueness result of Neyman for correlated equilibria has later been generalized to general concave games satisfying Rosen's [54] sufficient condition for uniqueness, see Ui [65].

*Proof.* For a coarse correlated equilibrium by definition,

$$\mathbb{E} [u_i(x)] \ge \mathbb{E} [u_i(\bar{x}_i, x_{-i})] = \mathbb{E} \left[ \sum_{m \in M_i} p_m(\bar{x}_{i,m} + x_{-i,m}) \bar{x}_{i,m} - c_i(\bar{x}_i) \right] = \sum_{m \in M_i} \mathbb{E} [p_m(\bar{x}_{i,m} + x_{-i,m})] \bar{x}_{i,m} - c_i(\bar{x}_i) = \sum_{m \in M_i} p_m(\bar{x}_m) \bar{x}_{i,m} - c_i(\bar{x}_i) = u_i(\bar{x})$$
(22)

where (22) holds because the price functions are affine. Then, using that the cost is convex and hence  $c_i(\bar{x}_i) \leq \mathbb{E}[c_i(x_i)]$ ,

$$\sum_{m \in M} \mathbb{E} \left[ p_m(x_m) x_m \right] = \sum_{i \in N} \mathbb{E} \left[ u_i(x) + c_i(x_i) \right]$$
$$\geq \sum_{i \in N} u_i(\bar{x}) + c_i(\bar{x}_i)$$
$$= \sum_{m \in M} p_m(\bar{x}_m) \bar{x}_m. \tag{23}$$

However, the markets' price functions are affine, hence,  $p_m(x_m)x_m$  is concave yielding

$$\mathbb{E}\left[p_m(x_m)x_m\right] \le p_m(\bar{x}_m)\bar{x}_m.$$
(24)

Combining (23) and (24) implies that the quantity (and thus also the price) on every market is almost surely constant, that is,  $x_m \stackrel{\text{a.s.}}{=} \bar{x}_m$ .

**Lemma 6.2.** If the distribution of x is a coarse correlated equilibrium, then  $c_i(\bar{x}_i) = \mathbb{E}[c_i(x_i)]$  for every firm  $i \in N$ .

Proof.

$$\mathbb{E} \left[ u_i(\bar{x}_i, x_{-i}) \right] = \sum_{m \in M_i} \mathbb{E} \left[ p_m(\bar{x}_{i,m} + x_{-i,m}) \right] \bar{x}_{i,m} - c_i(\bar{x}_i) = \sum_{m \in M_i} \mathbb{E} \left[ p_m(x_m) x_{i,m} \right] - c_i(\bar{x}_i) = \mathbb{E} \left[ u_i(x) \right] + \mathbb{E} \left[ c_i(x_i) \right] - c_i(\bar{x}_i),$$
(25)

where in (25) we use that  $p_m(x_m)$  is almost surely constant. As the distribution of x is a coarse correlated equilibrium, i.e.,  $\mathbb{E}[u_i(\bar{x}_i, x_{-i})] \leq \mathbb{E}[u_i(x)]$ , and the cost functions are convex, i.e.,  $c_i(\bar{x}_i) \leq \mathbb{E}[c_i(x_i)]$ , we obtain  $c_i(\bar{x}_i) = \mathbb{E}[c_i(x_i)]$ .

Note that from Lemma 6.1 and Lemma 6.2 it follows that if the distribution of x is a coarse correlated equilibrium,  $u_i(\bar{x}) = \mathbb{E}[u_i(x)], U(\bar{x}) = \mathbb{E}[U(x)], \text{ and } S(\bar{x}) = \mathbb{E}[S(x)].$ 

**Lemma 6.3.** If the distribution of x is a coarse correlated equilibrium, then  $\bar{x}$  is a pure Nash equilibrium.

*Proof.* Having shown that on every market  $p_m(\bar{x}_m) \stackrel{\text{a.s.}}{=} p_m(x_m)$  and for every firm  $c_i(\bar{x}_i) = \mathbb{E}[c_i(x_i)]$ , we find that

$$u_i(\bar{x}) = \sum_{m \in M_i} p_m(\bar{x}_m) \bar{x}_{i,m} - c_i(\bar{x}_i)$$
$$= \sum_{m \in M_i} \mathbb{E} \left[ p_m(x_m) x_{i,m} \right] - \mathbb{E} \left[ c_i(x_i) \right]$$
$$= \mathbb{E} \left[ u_i(x) \right].$$

For every alternative strategy  $y_i \in X_i$ , the fact that the distribution of x is a coarse correlated equilibrium gives

$$\mathbb{E}\left[u_i(x)\right] \ge \mathbb{E}\left[u_i(y_i, x_{-i})\right],$$

and because the price functions are affine we can use the linearity of expectation to find

$$\mathbb{E}\left[u_{i}(y_{i}, x_{-i})\right] = \sum_{m \in M_{i}} \mathbb{E}\left[p_{m}(y_{i,m} + x_{-i,m})\right] y_{i,m} - c_{i}(y_{i}) = u_{i}(y_{i}, \bar{x}_{-i}).$$

Combining the above,  $u_i(\bar{x}) \ge u_i(y_i, \bar{x}_{-i})$ .

**Lemma 6.4.** Let x be distributed such that  $\bar{x} = \mathbb{E}[x]$  is a pure Nash equilibrium and  $x_m \stackrel{a.s.}{=} \bar{x}_m$  on every market  $m \in M$  and  $c_i(\bar{x}_i) = \mathbb{E}[c_i(x_i)]$  for every firm  $i \in N$ . Then, the distribution of x is a coarse correlated equilibrium.

*Proof.* As above,  $\mathbb{E}[u_i(x)] = u_i(\bar{x})$  and  $u_i(y_i, \bar{x}_{-i}) = \mathbb{E}[u_i(y_i, x_{-i})]$  for all players *i* and strategies  $y_i \in X_i$ . Also,  $u_i(\bar{x}) \leq u_i(y_i, \bar{x}_{-i})$  because  $\bar{x}$  is a pure Nash equilibrium. Consequently,  $\mathbb{E}[u_i(x)] \leq \mathbb{E}[u_i(y_i, x_{-i})]$ , that is, the distribution of *x* is a coarse correlated equilibrium.  $\Box$ 

**Remark 6.1.** For the special case of one market and two firms (duopoly), the uniqueness result stated in Theorem 6.1 is implied by a result of Gerard-Varet and Moulin [23] where locally improvable strategies via coarse correlation are characterized for a class of two-player games that includes the case of one market, two firms, affine prices and convex costs. For general n-player games, however, not much is known regarding sufficient conditions for uniqueness of coarse correlated equilibria [44].

For our robust quantitative comparative statics analysis, we obtain that all our results carry over to mixed, correlated and coarse correlated equilibria.

**Corollary 6.1.** Given a game G and a price shock  $\delta_m, m \in M$  with  $\delta_m \ge 0$  for all  $m \in M$ . It holds that

- 1.  $\gamma^{u}(G, \delta) \ge 3/4$
- 2.  $\gamma^{U}(G, \delta) \ge 3/4$
- 3.  $\gamma^{S}(G, \delta) \ge 5/6$ ,

even if in the definition of  $\gamma^t(G, \delta), t \in \{u, U, S\}$  mixed, correlated or coarse correlated equilibria are considered.

**Remark 6.2.** While our efficiency bounds are robust in the sense of Roughgarden [57] (translating to a broader set of equilibrium concepts), our bound in Theorem 4.1 is not derived based on local smoothness arguments as used in [58]. In fact, in [58] examples are shown (in the context of atomic splittable congestion games) in which coarse correlated equilibria perform strictly worse than correlated equilibria.

### 7 Conclusions

Bulow et al. [6] showed that for multimarket oligopolies, a positive price shock can reduce a monopolist's profit. We directed a quantitative approach at their setting to provide an understanding of the significance and robustness of this effect. Our results – a positive price shock can reduce a profit by 25% and a negative price shock can increase profit by 33% – imply that the effect may be significant. For example, the possible 33% increase in profit may be enough for a government to consider imposing a domestic sales tax in order to force domestic companies to compete more aggressively abroad. For a market participant on the other hand, our results

imply that equilibrium profit is robust in the sense that no more than 25% of current profit is lost in case of a positive price shock. We further showed that social welfare is more robust against positive price shocks: the worst case loss is bounded by 16,6%.

There are several natural extensions of our model:

- How does the bounds change assuming non-linear price functions or bounded price shocks?
- What can be said for more complicated market structures (nested in a graph) as considered recently by Correa et al. [11, 12]?
- What can be said for general aggregative games with strategic substitutes as considered by Acemoglu and Jensen [1]?
- Bulow et al. show qualitatively a similar paradoxical effect for markets with strategic complements and joint economies of scale. Here, a quantification remains open.

#### Acknowledgments

We thank two anonymous referees for their helpful comments that have improved the presentation of the paper. We further thank Henri de Belsunce, Amos Fiat, Paul Milgrom, Rudolf Müller, Hans Peters, Éva Tardos and the attendees of the Dagstuhl Seminar "Auctions and Electronic Markets" (November 2013) as well as the attendees of the 9th Conference on Internet and Network Economics 2013 (December 2013) for their insightful comments. This research was supported by the Deutsche Forschungsgemeinschaft within the research training group 'Methods for Discrete Structures' (GRK 1408). The research of the first author was supported by the Marie-Curie grant "Protocol Design (nr. 327546)" funded within FP7-PEOPLE-2012-IEF.

### References

- D. Acemoglu and M. K. Jensen. Aggregate comparative statics. Games Econom. Behav., 81(0):27–49, 2013.
- [2] R. Amir. Cournot oligopoly and the theory of supermodular games. Games Econom. Behav., 15(2):132–148, 1996.
- [3] S. P. Anderson and R. Renault. Efficiency and surplus bounds in Cournot competition. J. Econom. Theory, 113(2):253–264, 2003.
- [4] S. Athey. Monotone comparative statics under uncertainty. The Quarterly Journal of Economics, 117(1):187–223, 2002.
- [5] J. A. Brander and B. J. Spencer. Export subsidies and international market share rivalry. Journal of International Economics, 18(1):83–100, 1985.
- [6] J. Bulow, J. Geanakoplos, and P. Klemperer. Multimarket oligopoly: Strategic substitutes and complements. J. Polit. Econ., 93(3):488–511, 1985.
- [7] R. Cominetti, J. R. Correa, and N. E. Stier-Moses. The impact of oligopolistic competition in networks. Oper. Res., 57(6):1421–1437, 2009.
- [8] L. C. Corchón. Comparative statics for aggregative games. the strong concavity case. Math. Soc. Sci., 28(3):151–165, 1994.
- [9] J. R. Correa, A. S. Schulz, and N. E. Stier-Moses. Selfish routing in capacitated networks. Math. Oper. Res., 29(4):961–976, 2004.
- [10] J. R. Correa, A. S. Schulz, and N. E. S. Moses. A geometric approach to the price of anarchy in nonatomic congestion games. *Games Econom. Behav.*, 64(2):457–469, 2008.

- [11] J. R. Correa, N. Figueroa, R. Lederman, and N. E. S. Moses. Pricing with markups in industries with increasing marginal costs. *Math. Program.*, 146(1-2):143–184, 2014.
- [12] J. R. Correa, R. Lederman, and N. E. S. Moses. Sensitivity analysis of markup equilibria in complementary markets. *Oper. Res. Lett.*, 42(2):173–179, 2014.
- [13] S. Dafermos. Traffic equilibrium and variational inequalities. Transportation Sci., 14(1): 42-54, 1980.
- [14] G. Debreu. A social equilibrium existence theorem. Proc. Natl. Acad. Sci. USA, 38:886–893, 1952.
- [15] A. Dixit. Comparative statics for oligopoly. International Economic Review, 27(1):107–122, 1986.
- [16] J. Eaton and G. M. Grossman. Optimal trade and industrial policy under oligopoly. The Quarterly Journal of Economics, 101(2):383–406, 1986.
- [17] A. S. Edlin and C. Shannon. Strict monotonicity in comparative statics. J. Econom. Theory, 81(1):201–219, 1998.
- [18] K. Fan. Fixed point and minmax theorems in locally convex topological linear spaces. Proc. Natl. Acad. Sci. USA, 38:121–126, 1952.
- [19] A. Farahat and G. Perakis. Profit loss in differentiated oligopolies. Oper. Res. Lett., 37(1): 43–46, 2009.
- [20] A. Farahat and G. Perakis. Technical note a comparison of Bertrand and Cournot profits in oligopolies with differentiated products. Oper. Res., 59(2):507–513, 2011.
- [21] P. Février and L. Linnemer. Idiosyncratic shocks in an asymmetric Cournot oligopoly. International Journal of Industrial Organization, 22(6):835–848, 2004.
- [22] G. Gaudet and S. W. Salant. Increasing the profits of a subset of firms in oligopoly models with strategic substitutes. *The American Economic Review*, 81(3):658–665, 1991.
- [23] L. Gerard-Varet and H. Moulin. Correlation and duopoly. Journal of Economic Theory, 19 (1):123 – 149, 1978.
- [24] I. Glicksberg. A further generalization of the Kakutani fixed point theorem, with application to Nash equilibrium points. Proc. Amer. Math. Soc., 3:170–174, 1952.
- [25] X. Guo and H. Yang. The price of anarchy of Cournot oligopoly. In X. Deng and Y. Ye, editors, Proc. 1st Internat. Workshop on Internet and Network Econom., volume 3828 of LNCS, pages 246–257, 2005.
- [26] T. Harks. Stackelberg strategies and collusion in network games with splittable flow. Theory Comput. Syst., 48:781–802, 2011.
- [27] T. Harks and K. Miller. The worst-case efficiency of cost sharing methods in resource allocation games. Oper. Res., 59:1491–1503, 2011.
- [28] A. Haurie and P. Marcotte. On the relationship between Nash-Cournot and Wardrop equilibria. *Networks*, 15:295–308, 1985.
- [29] R. Johari and J. Tsitsiklis. Efficiency loss in a network resource allocation game. Math. Oper. Res., 29(3):407–435, 2004.

- [30] R. Johari and J. Tsitsiklis. Efficiency loss in Cournot games. Technical report, LIDS-P-2639, Laboratory for Information and Decision Systems, MIT, 2005.
- [31] S. Kakutani. A generalization of Brouwer's fixed point theorem. Duke Mathematics Journal, 8(3):457–458, 1941.
- [32] L. J. Kluberg and G. Perakis. Generalized quantity competition for multiple products and loss of efficiency. Oper. Res., 60(2):335–350, 2012.
- [33] Y. Korilis, A. Lazar, and A. Orda. Avoiding the Braess paradox in noncooperative networks. J. Appl. Probab., 36(1):211–222, 1999.
- [34] E. Koutsoupias and C. Papadimitriou. Worst-case equilibria. In C. Meinel and S. Tison, editors, Proc. 16th Internat. Sympos. Theoretical Aspects of Comput. Sci., volume 1563 of LNCS, pages 404–413, 1999.
- [35] P. Krugman. Scale economies, product differentiation, and the pattern of trade. *The American Economic Review*, 70(5):950–959, 1980.
- [36] N. Kukushkin. A fixed-point theorem for decreasing mappings. Econ. Lett., 46:23–26, 1994.
- [37] H. C. Lin, T. Roughgarden, É. Tardos, and A. Walkover. Stronger bounds on Braess's paradox and the maximum latency of selfish routing. *SIAM J. Discrete Math.*, 25(4): 1667–1686, 2011.
- [38] M. J. Melitz. The impact of trade on intra-industry reallocations and aggregate industry productivity. *Econometrica*, 71(6):1695–1725, 2003.
- [39] P. Milgrom and J. Roberts. Rationalizability, learning, and equilibrium in games with strategic complementarities. *Econometrica*, 58:1255–1277, 1990.
- [40] P. Milgrom and J. Roberts. Comparing equilibria. *American Economic Review*, 84(3): 441–59, June 1994.
- [41] P. Milgrom and C. Shannon. Monotone comparative statics. *Econometrica*, 62(1):157–80, 1994.
- [42] D. Monderer and L. Shapley. Potential games. Games Econom. Behav., 14(1):124–143, 1996.
- [43] H. Moulin. The price of anarchy of serial, average and incremental cost sharing. *Econom. Theory*, 36(3):379–405, 2008.
- [44] H. Moulin. private communication, 2015.
- [45] H. Moulin and J.-P. Vial. Strategically zero-sum games: The class of games whose completely mixed equilibria cannot be improved upon. *Internat. J. Game Theory*, 7(3-4): 201–221, 1978.
- [46] H. Moulin, I. Ray, and S. S. Gupta. Coarse correlated equilibria in an abatement game. Cardiff Economics Working Papers E2014/24, Cardiff University, UK, 2014.
- [47] H. Moulin, I. Ray, and S. S. Gupta. Improving Nash by coarse correlation. J. Econom. Theory, 150:852–865, 2014.
- [48] A. Neyman. Correlated equilibrium and potential games. Internat. J. Game Theory, 26 (2):223–227, 1997.

- [49] N. Nisan, T. Roughgarden, É. Tardos, and V. Vazirani. Algorithmic Game Theory. Cambridge University Press, Cambridge, UK, 2007.
- [50] W. Novshek. On the existence of Cournot equilibrium. Rev. Econ. Stud., 52(1):85–98, 1985.
- [51] J. K.-H. Quah. The comparative statics of constrained optimization problems. *Econometrica*, 75(2):401–431, 03 2007.
- [52] H. C. Quirmbach. Comparative statics for oligopoly: Demand shift effects. International Economic Review, 29(3):451–459, 1988.
- [53] J. Roberts and H. Sonnenschein. On the existence of Cournot equilibrium without concave profit functions. J. Econom. Theory, 22:112–117, 1976.
- [54] J. Rosen. Existence and uniqueness of equilibrium points in concave n-player games. Econometrica, 33(3):520–534, 1965.
- [55] T. Roughgarden. The price of anarchy is independent of the network topology. J. Comput. System Sci., 67:341–364, 2002.
- [56] T. Roughgarden. On the severity of Braess's paradox: Designing networks for selfish users is hard. J. Comput. System Sci., 72(5):922–953, 2006.
- [57] T. Roughgarden. Intrinsic robustness of the price of anarchy. In M. Mitzenmacher, editor, Proc. 41st Annual ACM Sympos. Theory Comput., pages 513–522, 2009.
- [58] T. Roughgarden and F. Schoppmann. Local smoothness and the price of anarchy in atomic splittable congestion games. In Proc. 22nd Annual ACM-SIAM Sympos. on Discrete Algorithms, pages 255–267, 2011.
- [59] T. Roughgarden and É. Tardos. How bad is selfish routing? J. ACM, 49(2):236–259, 2002.
- [60] C. Shannon. Weak and strong monotone comparative statics. J. Econom. Theory, 5(2): 209–27, 1995.
- [61] D. Topkis. Equilibrium points in nonzero n-person submodular games. SIAM J. Control Optim., 17:773–787, 1979.
- [62] D. Topkis. Supermodularity and Complementarity. Princeton University Press, Princeton, NJ, USA, 1998.
- [63] J. N. Tsitsiklis and Y. Xu. Efficiency loss in a Cournot oligopoly with convex market demand. Technical report, MIT, 2012.
- [64] J. N. Tsitsiklis and Y. Xu. Profit loss in Cournot oligopolies. Oper. Res. Lett., 41(4): 415–420, 2013.
- [65] T. Ui. Correlated equilibrium and concave games. Internat. J. Game Theory, 37(1):1–13, 2008.
- [66] Y. Ushio. Approximate efficiency of Cournot equilibria in large markets. Review of Economic Studies, 52(4):547–56, 1985.
- [67] G. Valiant and T. Roughgarden. Braess's paradox in large random graphs. Random Structures Algorithms, 37(4):495–515, 2010.
- [68] X. Vives. Nash equilibrium with strategic complementarities. J. Math. Econom., 19(3): 305–321, 1990.

- [69] X. Vives. Games with strategic complementarities: New applications to industrial organization. Int. J. Ind. Organ., 23(7-8):625-637, 2005.
- [70] D. P. Williamson and D. B. Shmoys. *The design of approximation algorithms*. Cambridge University Press, 2011.