The width of the ω meson in the nuclear medium

A. Ramos¹, L. Tolos^{2,3}, R. Molina⁴ and E. Oset⁵

(Dated: June 6, 2019) Abstract

Aptdo. 22085, E-46071 Valencia, Spain

We evaluate the width of the ω meson in nuclear matter. We consider the free decay mode of the ω into three pions, which is dominated by $\rho\pi$ decay, and replace the ρ and π propagators by their medium modified ones. We also take into account the quasielastic and inelastic processes induced by a vector-baryon interaction dominated by vector meson exchange, as well as the contributions coming from the $\omega \to K\bar{K}$ mechanism with medium modified K, \bar{K} meson propagators. We obtain a substantial increase of the ω width in the medium, reaching a value of 114 ± 10 MeV at normal nuclear matter density, which comes mainly from $\omega N \to \pi\pi N$, $\omega NN \to \pi NN$ processes associated to the dominant $\omega \to \rho\pi$ decay mode.

PACS numbers: 11.80.Gw, 12.38.Gc, 12.39.Fe, 13.75.Lb

I. INTRODUCTION

The interaction of vector mesons with nuclei is a subject that has attracted much attention. The large amount of work, experimental and theoretical, has been reviewed extensively in [1] and more recently in [2, 3]. Another recent review [4], reporting on progress done using the local hidden gauge theory for the interaction of vectors [5–7], has brought a new perspective into this topic.

Although originally there were some hopes that the mass of the vector mesons would be drastically reduced in the nuclear medium, devoted studies concluded that this was not the case [8–14] and recent experiments have confirmed the results of these calculations [2, 3, 15, 16].

In addition to the emblematic ρ meson, one of the vector mesons which has been more thoroughly investigated experimentally is the ω meson. Apart from investigations using heavy ions, other reactions, easier to interpret, have been carried out using proton beams on nuclei at KEK [17–19] or photonuclear reactions looking for dileptons in the final state [20, 21]. However, one of the most detailed experiments on the ω properties in the nucleus has been done at ELSA (Bonn), using photoproduction on nuclei and detecting the ω through its $\pi^0 \gamma$ decay mode [22]. Originally, the analysis of the experimental results led the authors of [22] to claim the first observation of the in-medium modifications of the ω meson mass, with a mass reduction of about 100 MeV at normal nuclear matter density. Yet, it was shown in [23] that the results of [22] were tied to a particular choice of background. A thorough study of the background processes in a revised analysis of the experiment [24] reached the conclusion that there was no significant shift of the in-medium ω meson mass.

Simultaneously, the possibility that some signal reported in [25, 26] could indicate the formation of a ω meson bound state in nuclei was ruled out, showing that the double hump structure observed in the experiment was due to uncorrelated $\pi^0 \gamma$ production events together with the ω production process with subsequent $\pi^0 \gamma$ decay, which scaled differently with growing nuclear mass [27]. The expectations that the use of the mixed events method to separate the background from the signal could solve the problem [28] were also shown unproductive in [29], due to the fast exponential fall of the mass distribution which made inapplicable this otherwise successful tool.

In summary, the thorough experimental and theoretical work along these reactions led to clarify the issue and set warnings for the analysis of similar reactions used to extract medium modifications of vector meson properties.

Yet, there is some physical information that survived the close scrutiny of the former works, and this is the large width of the ω in the medium found in [30] and also studied in [23]. The CBELSA/TAPS collaboration reported a width of 130-150 MeV at normal nuclear matter density [30], while the analysis based on a Monte Carlo simulation taking into account the possible reactions in the experimental set-up in the vicinity of the ω meson produced a distribution compatible with a width of the order of 100 MeV [23]. The theoretical understanding of this large width is a challenge that we take in the present work.

The theoretical determination of the ω properties in the medium has been addressed in numerous studies [31–51] where the attention was centered, mostly, in the change of mass. The obtained mass shifts split nearly equally into attractive and repulsive ones, and range from an attraction of the order of 100-200 MeV [34, 36], through no changes in the mass [46], to a net repulsion of the order of 50 MeV [42]. As for the in-medium ω width, in [32], where the three pion decay mode is explicitly considered, it is found to increase by an order of magnitude at normal nuclear saturation density as compared to the free width, while in a subsequent revision of the model [36] a value of about 40 MeV is reported. A similar result was also reported in [37], while the width was found to be around 60 MeV in [45] and [47]. All these studies point to a considerable increase of the ω width in the medium with respect to its free width, but none of the calculations predict the large width of 130 to 150 MeV claimed in the experimental work of [30].

Recently, the use of the hidden gauge theory to deal with the interaction of vector mesons with baryons, using a unitary approach with coupled channels, has brought new light into the subject since it interprets some baryonic resonances as being dynamically generated by this interaction [52, 53]. This opens a new framework to study the interaction of vector mesons with nuclei, as done recently for the \bar{K}^* [54], where a spectacular increase of the width of the \bar{K}^* in nuclei, of around 250 MeV at nuclear saturation density, was found. With this perspective, we evaluate in this work the ω width in nuclear matter, exploiting the analogies with the \bar{K}^* meson and addressing other decay channels specific to the ω meson tied to its decay into three pions.

The paper is organized as follows. The formalism employed is described in Sect. II, where the Lagrangians needed for the study of the ω properties in the medium are presented. In the next subsections, the expressions for the ω self-energy in nuclear matter corresponding to the different decay channels explored in this work are derived. Our results are discussed in Sect. III and some concluding remarks are given in Sect. IV.

II. FORMALISM FOR VECTOR MESON INTERACTIONS

A free ω meson decays predominantly into three pions, most of the strength being associated to the process $\omega \to \rho \pi$ with the subsequent decay of the ρ meson into two pions. Since $m_\omega < m_\rho + m_\pi$, the mechanism proceeds through the tail of the ρ -meson distribution, as a result of which the ω width is relatively small, $\Gamma_\omega^{(0)} = 8.49 \pm 0.08$ MeV, with 89.2% of this value corresponding to the 3π decay channel [55]. The situation may change drastically in the nuclear medium, since any of the decay pions can be absorbed by a nucleon, exciting a so-called particle-hole excitation and opening the allowed phase-space considerably. In addition, other mechanisms not forbidden by QCD symmetries but energetically closed in free space, such as $\omega \to K\bar{K}$, may also contribute when the medium modifications of the \bar{K} and K mesons are incorporated. One should also consider the modification of the ω properties associated to its quasielastic collisions with the nucleons in the medium or other inelastic processes not incorporated by the previously mentioned absorption mechanisms.

In this section we describe how the different contributions to the ω self-energy explored in this work are obtained. We start presenting the Lagrangians describing the interaction of the ω meson with other mesons (vectors and pseudoscalars) and with baryons of the ground-state octet. The transition $\omega \to \rho \pi$, depicted generically in Fig. 1(a), is obtained from the vector meson dominance (VMD) Lagrangians involving the anomalous VVP term described in [56]

$$\mathcal{L}_{VVP} = \frac{G}{\sqrt{2}} \epsilon^{\mu\nu\alpha\beta} \langle \partial_{\mu} V_{\nu} \partial_{\alpha} V_{\beta} P \rangle , \qquad (1)$$

where P is the matrix of pseudoscalar fields

$$P = \begin{pmatrix} \frac{1}{\sqrt{2}} \pi^0 + \frac{1}{\sqrt{6}} \eta_8 & \pi^+ & K^+ \\ \pi^- & -\frac{1}{\sqrt{2}} \pi^0 + \frac{1}{\sqrt{6}} \eta_8 & K^0 \\ K^- & \bar{K}^0 & -\frac{2}{\sqrt{6}} \eta_8 \end{pmatrix} , \qquad (2)$$

 V_{μ} is the matrix of vector mesons of the octet of the ρ

$$V_{\mu} = \begin{pmatrix} \frac{\rho^{0}}{\sqrt{2}} + \frac{\omega}{\sqrt{2}} & \rho^{+} & K^{*+} \\ \rho^{-} & -\frac{\rho^{0}}{\sqrt{2}} + \frac{\omega}{\sqrt{2}} & K^{*0} \\ K^{*-} & \bar{K}^{*0} & \phi \end{pmatrix}_{\mu} , \qquad (3)$$

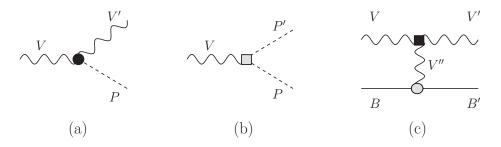


FIG. 1: Diagrams depicting the vertices needed in the evaluation of the ω meson self-energy: the anomalous VVP term (a), the VPP term (b), and the $VB \to V'B'$ amplitude mediated by t-channel vector-meson exchange.

and the $\langle \rangle$ symbol represents the trace in SU(3) space. The coupling constant of the VVP Lagrangian is $G = \frac{3g'^2}{4\pi^2 f}$, where $g' = -\frac{G_V M_V}{\sqrt{2} f^2}$ [56], with $f = f_\pi = 93\,\mathrm{MeV}$ and M_V an appropriate vector meson mass, which can be taken equal to the mass of the ρ meson. The value of G_V can be adjusted to $\rho \to \pi\pi$ decay ($G_V = 69\,\mathrm{MeV}$), to the pion charged radius ($G_V = 55\,\mathrm{MeV}$) or can be fixed invoking consistency with QCD asymptotic behavior ($G_V = f/\sqrt{2}$) [57, 58]. In the latter case one obtains $G = \frac{3m_\rho^2}{16\pi^2 f^3} = 14\,\mathrm{GeV}^{-1}$.

The formalism of the hidden gauge interaction for vector mesons, which we take from [5, 6] (see also [59] for a practical set of Feynman rules), provides the interaction of vector mesons amongst themselves

$$\mathcal{L}_{III} = -\frac{1}{4} \langle V_{\mu\nu} V^{\mu\nu} \rangle , \qquad (4)$$

where $V_{\mu\nu}$ is given by

$$V_{\mu\nu} = \partial_{\mu}V_{\nu} - \partial_{\nu}V_{\mu} - ig[V_{\mu}, V_{\nu}] , \qquad (5)$$

with the coupling of the theory given by $g = M_V/2f$. This Lagrangian gives rise to a three vector vertex

$$\mathcal{L}_{III}^{(3V)} = iq \langle (\partial_{\mu} V_{\nu} - \partial_{\nu} V_{\mu}) V^{\mu} V^{\nu} \rangle = iq \langle (V^{\mu} \partial_{\nu} V_{\mu} - \partial_{\nu} V_{\mu} V^{\mu}) V^{\nu} \rangle , \tag{6}$$

needed for the evaluation of the $VB \to V'B'$ interacting terms mediated by t-channel vector meson exchange, as seen in Fig. 1(c), which will describe the elastic $\omega N \to \omega N$ interaction and the inelastic transitions to the related coupled channels. The Lagrangian describing the baryon-baryon-vector vertex involved in the $VB \to V'B'$ amplitudes is given by [32, 60]

$$\mathcal{L}_{BBV} = g \left(\langle \bar{B} \gamma_{\mu} [V^{\mu}, B] \rangle + \langle \bar{B} \gamma_{\mu} B \rangle \langle V^{\mu} \rangle \right), \tag{7}$$

(a)
$$\bigcup_{P=k}^{k}$$

(b)
$$\rho$$
 + vertex corrections

(c)
$$\overset{\pi}{\longrightarrow}$$
 + RPA

FIG. 2: Diagrammatic representation of the ω meson self-energy coming from its decay into the $\rho\pi$ mode (a), where the ρ meson decays into two pions (b) and the π propagator is dressed by its coupling to particle-hole and Δ -hole excitations including short-range correlation effects (c).

where B stands for the matrix of the baryon octet [61, 62].

Finally, the coupling of the vector to pseudoscalar mesons depicted in Fig. 1(b), needed for evaluating the $\omega \to \bar{K}K$ transition, is also provided by the hidden gauge Lagrangian as

$$\mathcal{L}_{VPP} = -ig \langle [P, \partial_{\mu} P] V^{\mu} \rangle . \tag{8}$$

A. ω self-energy from $\rho\pi$ and uncorrelated $\pi\pi\pi$

Let us consider first the contributions to the ω width coming from its decay into the $\rho\pi$ mode in the nuclear medium. The self-energy for this process is depicted diagrammatically in Fig. 2(a), where the ρ - and π -meson lines correspond to their medium propagators shown in Figs. 2(b) and (c), respectively.

From the VVP Lagrangian, we obtain the following $\omega \rho \pi$ interaction vertex:

$$-iT = i\mathcal{L}_{\omega\rho\pi} = iG\,\epsilon^{\mu\nu\alpha\beta}\,\partial_{\mu}\omega_{\nu}\partial_{\alpha}\rho_{\beta}\,\pi = iG\,\epsilon^{\mu\nu\alpha\beta}\,P_{\mu}\epsilon_{\nu}k_{\alpha}\epsilon'_{\beta}\,\,\,\,(9)$$

where P and k are the four-momenta of the ω and ρ mesons, respectively. The contribution to the ω self-energy coming from the diagram of Fig. 2(a) can then be written as:

$$-i\Pi_{\omega\to\rho\pi}(\rho,P) = \int \frac{d^4k}{(2\pi)^4} iG \,\epsilon^{\mu\nu\alpha\beta} P_{\mu} \epsilon_{\nu} k_{\alpha} \epsilon'_{\beta} iG \,\epsilon^{\mu'\nu'\alpha'\beta'} P_{\mu'} \epsilon_{\nu'} k_{\alpha'} \epsilon'_{\beta'}$$

$$\times iD_{\rho}(\rho,k^0,\vec{k}) iD_{\pi}(\rho,P^0-k^0,\vec{P}-\vec{k}) , \qquad (10)$$

where D_{ρ} and D_{π} stand, respectively, for the ρ and π propagators. Working out the index contractions and using the spectral decomposition of the meson propagators,

$$D_x(\rho, q^0, \vec{q}) = \int_0^\infty \frac{d\omega}{\pi} (-2\omega) \frac{\operatorname{Im} D_x(\rho, \omega, \vec{q})}{(q^0)^2 - \omega^2 + i\varepsilon} \quad \text{with } x = \rho, \pi ,$$
 (11)

Eq. (10) reduces to

$$\Pi_{\omega \to \rho \pi}(\rho, P) = \int \frac{d^3k}{(2\pi)^3} \int_0^\infty \frac{d\omega}{\pi} \int_0^\infty \frac{d\omega'}{\pi} \left[\frac{2G^2 \{ (kP)^2 - P^2 k^2 \}}{P^0 - \omega - \omega' + i\varepsilon} - \frac{2G^2 \{ (k'P)^2 - P^2 k'^2 \}}{P^0 + \omega + \omega' - i\varepsilon} \right] \times \operatorname{Im} D_{\rho}(\rho, \omega, \vec{k}) \operatorname{Im} D_{\pi}(\rho, \omega', \vec{P} - \vec{k}) ,$$
(12)

with $P = (P^0, \vec{P})$, $k = (\omega, \vec{k})$, $k' = (-\omega, \vec{k})$, after integrating appropriately over k^0 and omitting the polarization dependence $\vec{\epsilon} \vec{\epsilon}'$. For practical purposes, one can take $k' \simeq k$ in the last term of Eq. (12), which contributes very little due to the much larger denominator, and then the expression can be written more compactly as

$$\Pi_{\omega \to \rho \pi}(\rho, P) = \int \frac{d^3k}{(2\pi)^3} \int_0^\infty \frac{d\omega}{\pi} \int_0^\infty \frac{d\omega'}{\pi} 2G^2 \{ (kP)^2 - P^2k^2 \} \frac{2(\omega + \omega')}{(P^0)^2 - (\omega + \omega')^2 + i\varepsilon} \times \operatorname{Im} D_{\rho}(\rho, \omega, \vec{k}) \operatorname{Im} D_{\pi}(\rho, \omega', \vec{P} - \vec{k}) .$$
(13)

The in-medium π and ρ propagators needed in the evaluation of Eq. (13) are obtained from their corresponding self-energy through the Dyson equation:

$$D_x(\rho, q^0, \vec{q}) = \frac{1}{(q^0)^2 - \vec{q}^2 - m_x^2 - \Pi_x(\rho, q^0, \vec{q})} \quad \text{with } x = \rho, \pi \ . \tag{14}$$

The pion self-energy, $\Pi_{\pi}(\rho, q^0, \vec{q})$, is strongly dominated by the p-wave coupling to particle-hole (ph) and Δ -hole (Δh) components, displayed in Fig. 2(c), and also contains a small repulsive s-wave contribution that takes over at small momenta, as well as contributions from 2p-2h excitations, which account for two-nucleon pion absorption processes. The pion self-energy also accounts for the effect of repulsive, spin-isospin NN and $N\Delta$ short range correlations [63], which are incorporated through a RPA summed Landau-Migdal type interaction, and implements the usual monopole form factor at each πNN and $\pi N\Delta$ vertex, namely $F_{\pi}(\vec{q}^2) = (\Lambda_{\pi}^2 - m_{\pi}^2)/[\Lambda_{\pi}^2 - q^{02} + \vec{q}^2]$, with $\Lambda_{\pi} = 1200$ MeV, as needed in the empirical study of NN interactions [64]. The details of the pion self-energy employed in this work can be found in Refs. [65, 66].

This pion self-energy is employed in Ref. [12] to obtain, via the diagrams of Fig. 2(b), the inmedium ρ self-energy and the corresponding in-medium propagator. The model also implements vertex corrections and the effect of resonance-hole excitations, finding that, at normal nuclear matter density $\rho_0 = 0.17$ fm⁻³, the ρ meson mass does not change and its width is increased by one third with respect to its free value, $\Gamma_{\rho}^{\text{free}} = 149.4$ MeV. To simplify our calculations, we parametrize the results of Ref. [12] in terms of a simple width function that depends on the nuclear density and is corrected by the kinematical factors associated to the fact that we are dealing with an off-shell ρ meson with invariant mass squared $s = \omega^2 - \vec{k}^2$. Thus,

$$\Gamma_{\rho}(\rho, s) = \Gamma_{\rho}^{(0)}(s) + \Delta\Gamma_{\rho}(\rho, s) , \qquad (15)$$

where

$$\Gamma_{\rho}^{(0)}(s) = \Gamma_{\rho}^{\text{free}} \frac{m_{\rho}^2}{s} \frac{\bar{k}^3(s)}{\bar{k}_{\text{on}}^3} ,$$
(16)

and

$$\Delta\Gamma_{\rho}(\rho,s) = 0.33 \,\Gamma_{\rho}^{\text{free}} \frac{\rho}{\rho_0} \frac{m_{\rho}^2}{s} \frac{k'^3(s)}{k'_{\text{app}}^3} \,. \tag{17}$$

The momenta appearing in the former equations are given by

$$\bar{k}(s) = \frac{\lambda^{1/2}(s, m_{\pi}^2, m_{\pi}^2)}{2\sqrt{s}} \theta(\sqrt{s} - 2m_{\pi}) , \quad \bar{k}_{\text{on}} = \bar{k}(m_{\rho}^2) ,$$

$$k'(s) = \frac{\lambda^{1/2}(s, m_{\pi}^2, 0)}{2\sqrt{s}} \theta(\sqrt{s} - m_{\pi}) , \quad k'_{\text{on}} = k'(m_{\rho}^2) ,$$

where $\lambda(x,y,z) = x^2 + y^2 + z^2 - 2xy - 2yz - 2zx$ is the Källen function. Note that the expression for k' reflects the fact that the in-medium ρ meson decays, in first approximation, into a π meson and a ph excitation of essentially zero energy. The ρ meson self-energy needed for the evaluation of the in-medium ρ propagator in Eq. (13) is then given by

$$\Pi_{\rho}(\rho, k) = -i \, m_{\rho} \, \Gamma_{\rho}(\rho, \omega^2 - \vec{k}^2) \ . \tag{18}$$

The in-medium ω width coming from the $\omega \to \rho \pi$ channel is obtained from

$$\Gamma_{\omega \to \rho \pi}(\rho, P) = -\frac{\operatorname{Im} \Pi_{\omega \to \rho \pi}(\rho, P)}{P^0} , \qquad (19)$$

and the corresponding in-medium width correction is finally given by

$$\Delta\Gamma_{\omega\to\rho\pi}(\rho,P) = \Gamma_{\omega\to\rho\pi}(\rho,P) - \Gamma_{\omega\to\rho\pi}^{(0)}(P) , \qquad (20)$$

where the free $\omega \to \rho \pi$ decay width can be obtained from the ω self-energy of Eq. (13) by replacing

$$\operatorname{Im} D_{\pi}(\rho, \omega', \vec{P} - \vec{k}) \to -\pi \delta(\omega' - \omega_{\pi}(\vec{P} - \vec{k})) \frac{1}{2\omega_{\pi}(\vec{P} - \vec{k})}, \qquad (21)$$

Im
$$D_{\rho}(\rho, \omega, \vec{k}) \to \text{Im} \frac{1}{\omega^2 - \vec{k}^2 - m_{\rho}^2 + i m_{\rho} \Gamma_{\rho}^{(0)}(\omega^2 - \vec{k}^2)}$$
 (22)

with
$$\omega_{\pi}(\vec{P} - \vec{k}) = \sqrt{(\vec{P} - \vec{k})^2 + m_{\pi}^2}$$
.

After performing the integration over \vec{k} , an appropriate change of variable allows one to obtain the free $\omega \to \rho \pi$ width as:

$$\Gamma^{(0)}_{\omega \to \rho \pi}(P) = -\frac{\text{Im} \,\Pi^{(0)}_{\omega \to \rho \pi}(P)}{P^0} = -\frac{G^2}{4\pi^2} \int d\tilde{m}_{\rho}^2 \,\text{Im} \,\frac{k^3(\tilde{m}_{\rho}^2)}{\tilde{m}_{\rho}^2 - m_{\rho}^2 + i m_{\rho} \Gamma^{(0)}_{\rho}(\tilde{m}_{\rho}^2)} \,. \tag{23}$$

Note that Eqs. (10)-(13) contain a factor of 3 accounting for the three different isospin channels, $\rho^+\pi^-$, $\rho^0\pi^0$ and $\rho^-\pi^+$. This would be the appropriate procedure if the ρ meson was a stable particle, since the three channels would not interfere. However, the final ρ meson decays into two

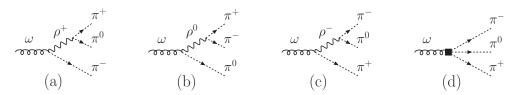


FIG. 3: Contributions to the $\omega \to \rho \pi \to \pi^+ \pi^0 \pi^+$ decay process, coming from three different intermediate charged channels: $\rho^+ \pi^-$, $\rho^0 \pi^0$ and $\rho^- \pi^+$.

pions, as depicted by the first three diagrams of Fig. 3. One then has identical final states coming from the three different channels that may give rise to important interference effects. This is more clearly visualized from the contributions to the ω width in free space displayed in the top row of Fig. 4, where the direct contribution of the $\rho^+\pi^-$ channel is shown in diagram (a), while the interference between the $\rho^+\pi^-$ and $\rho^0\pi^0$ channels is shown in diagram (b). There are a total of 9 contributions of the type shown in the top row of Fig. 4, but in our calculation we are only considering the three direct terms of type (a) and, consequently, we will miss part of the free ω

width, as we will see. However, when these processes occur in the medium, the situation is quite different, as can be easily understood from the diagrams displayed in the bottom row of Fig. 4. We see there that the pion emitted in the ω decay converts into a ph excitation, which costs very little energy. In this case, the virtual ρ meson can be left practically on-shell, enhancing the size of its propagator. For this reason, the direct diagram represented in Fig. 4(a'), where the two ρ propagators can be practically put on-shell simultaneously, is much larger than any of the other interference diagrams, such as that in Fig. 4(b'), because in this case when the ρ propagator on the left carries practically the full incoming energy m_{ω} , being then almost on-shell, the ρ propagator on the right only carries an energy of about $m_{\omega}/2$, being far off-shell. Therefore, the contribution of the interference terms to the in-medium corrections of the ω meson self-energy is essentially negligible.

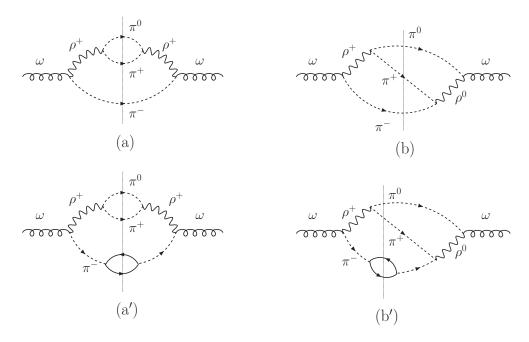


FIG. 4: Diagrammatic representation of direct and interference contributions to the ω meson self-energy coming from its decay into the $\rho\pi$ mode. Top row: free space contributions. Bottom row: in-medium contributions.

In order to obtain the ω width, we need to take a value for the coupling constant G. Following the arguments given in the recent work of Ref. [67], this coupling can be determined from different sources. Their fit to vector meson radiative decays considering that the photon emission is mediated by neutral vector mesons favors a value $G = 11.9 \pm 0.2 \text{ GeV}^{-1}$, which is supported by the agreement between VMD and low energy theorems for $\pi^0 \to \gamma \gamma$ decay. Using this value for the coupling constant G, a free ω width of $\Gamma^{(0)}_{\omega \to \rho \pi} = 4.4 \text{ MeV}$ is reported in [67]. In the present work we obtain, from equation Eq. (23), a value of 2.8 MeV, the difference coming precisely from the interference terms not considered here. The lack of agreement with the experimental ω width from its three-pion decay channel, $\Gamma^{\exp}_{\omega \to 3\pi} = 7.57 \pm 0.07 \text{ MeV}$ [55], drove the authors of [67] to complement their model with a contact term, as that of the diagram of Fig. 3(d), or with contributions from higher mass meson resonances, like the $\rho'(1450)$. The latter contributions can also be mimicked by a contact term, especially because some of the ρ' meson decay parameters are not sufficiently well known. The coupling constant of the contact term can then be adjusted so as to reproduce the free decay width of the ω into three pions. One may view the effect of the contact term as providing a background that needs to be added to the $\omega \to \rho \pi$ process.

In the present calculation, the implementation of the contact term is straightforward. One simply needs to replace in Eq. (13):

$$G^2 \operatorname{Im} D_{\rho}(\rho, \omega, \vec{k}) \to A \operatorname{Im} \left\{ \frac{1}{\omega^2 - \vec{k}^2 - m_{\rho}^2 - m_X^2 - i m_{\rho} \Gamma_{\rho}(\rho, s = \omega^2 - \vec{k}^2)} \right\} ,$$
 (24)

taking $m_X \to \infty$. This substitution implements a propagator having a practically constant real part and an imaginary part that incorporates the correct two-pion phase-space in the free case or the medium corrected phase-space at finite density.

The dynamical arguments for the negligible effect of in-medium interferences in the case of the $\omega \to \rho \pi$ process, based on the ρ propagator being practically on-shell, are no longer valid for the contact term contributions. We then assume these contact-term interferences to have a similar size in free space and in the medium. Therefore, interpreting the constant A as containing the effect of these interferences, we adjust its value so that our calculation reproduces the strength of the free ω width not accounted for by the $\omega \to \rho \pi$ terms, namely $\Delta \Gamma_{\omega \to 3\pi}^{\rm contact} = \Gamma_{\omega \to 3\pi}^{\rm exp} - \Gamma_{\omega \to \rho\pi}^{(0)} = 7.57$ MeV -4.4 MeV= 3.17 MeV, where we have taken the proper value for $\Gamma_{\omega \to \rho\pi}^{(0)}$ that contains interference effects [67]. An alternative option is to adjust the size of G to reproduce the complete free $\omega \to \pi \pi \pi$ width directly from the $\rho \pi$ mechanism. The required value is then G = 15.7 GeV⁻¹ [67].

B. ω self-energy from $\bar{K}K$

Analogous to the study of the \bar{K}^* meson in the nuclear medium [54], where the decay of the \bar{K}^* meson to $\bar{K}\pi$ is renormalized by the inclusion of the \bar{K} and π self-energies in the loop function, we consider in this section the possible modifications of the $K\bar{K}$ loop in the ω propagator in the nuclear medium as depicted in Fig. 5. The difference respect to the case of the \bar{K}^* meson decaying into $\bar{K}\pi$ is, though, that the $\omega \to \bar{K}K$ channel is energetically closed in free space. However, due to the inclusion of the self-energy of the \bar{K} meson, some processes are possible in nuclear matter.

Let us consider first the diagrams in Fig. 5 in the free case, i.e. ignoring the self-energy insertions. For the coupling of the ω meson to a $\bar{K}K$ pair, we take the Lagrangian given by Eq. (8). Both channels depicted in Fig. 5, neutral and charged, are included in the evaluation of this contribution to the ω self-energy that in the free space can be written as

$$-i\Pi^{0}_{\omega \to K\bar{K}}(P) = 4g^{2} \int \frac{d^{4}k}{(2\pi)^{4}} \frac{k_{\mu}\epsilon^{\mu}k_{\nu}\epsilon^{\nu}}{k^{2} - m_{\bar{k}}^{2} + i\epsilon} \frac{1}{(P - k)^{2} - m_{K}^{2} + i\epsilon} . \tag{25}$$

Making the substitution:

$$k_{\mu}k_{\nu}\epsilon^{\mu}\epsilon^{\nu} \to \frac{1}{3P^2} \left\{ P^2k^2 - (kP)^2 \right\} \epsilon \epsilon' \to \frac{1}{3P^2} \left\{ (kP)^2 - P^2k^2 \right\} \vec{\epsilon} \vec{\epsilon}' , \qquad (26)$$

which for a ω meson of zero momentum equals $\vec{k}^2/3$, and performing the integral in the k^0 variable, we obtain,

$$\Pi^{0}_{\omega \to K\bar{K}}(P) = \frac{4g^{2}}{3P^{2}} \int \frac{d^{3}k}{(2\pi)^{3}} \left[\frac{\omega_{K}(\vec{P} - \vec{k}) + \omega_{\bar{K}}(\vec{k})}{2\omega_{K}(\vec{P} - \vec{k})\omega_{\bar{K}}(\vec{k})} \right] \frac{(kP)^{2} - P^{2}k^{2}}{(P^{0})^{2} - \left[\omega_{K}(\vec{P} - \vec{k}) + \omega_{\bar{K}}(\vec{k})\right]^{2} + i\varepsilon} . (27)$$

In the medium, we include the self-energy of the antikaon, $\Pi_{\bar{K}}(\rho, k^0, \vec{k})$, and obtain the antikaon propagator

$$D_{\bar{K}}(\rho, k^0, \vec{k}) = \frac{1}{(k^0)^2 - \vec{k}^2 - m_{\bar{K}}^2 - \Pi_{\bar{K}}(k^0, \vec{k})},$$
(28)

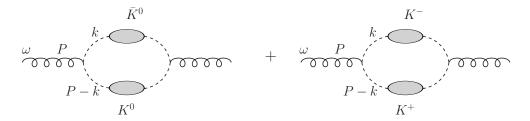


FIG. 5: The $\omega \to \bar{K}K$ channel renormalized in the nuclear medium.

that in the Lehmann representation reads

$$D_{\vec{K}}(\rho, k^0, \vec{k}) = \int_0^\infty \frac{d\omega}{\pi} (-) \left\{ \frac{\operatorname{Im} D_{\vec{K}}(\rho, \omega, \vec{k})}{k^0 - \omega + i\eta} - \frac{\operatorname{Im} D_K(\rho, \omega, \vec{k})}{k^0 + \omega - i\eta} \right\} . \tag{29}$$

For the details of the antikaon self-energy and, hence, its propagator, we refer to [65, 66, 68–77]. Essentially, the \bar{K} self-energy in symmetric nuclear matter is obtained from the antikaon-nucleon interaction within a chiral unitary approach. The model incorporates s- and p-wave contributions in a self-consistent manner. The coupled-channel structure for the s-wave interaction includes the following channels: $\bar{K}N$, $\pi\Sigma$, $\eta\Lambda$, $K\Xi$ for isospin I=0, and $\bar{K}N$, $\pi\Lambda$, $\pi\Sigma$, $\eta\Sigma$, $K\Xi$ for isospin I=1. The p-wave contribution to the K self-energy is built up from the coupling of the K meson to K0, K1, K2, K3, K3, K4, K5, K5, K5, K5, K5, K5, K6, K8, K8, K8, K9, K9,

For the kaon, due to the much weaker KN interaction, we use the low-density approximation and replace $m_K^2 \to m_K^2 + T_{KN} \, \rho$, with $T_{KN} \, \rho = 0.13 \, m_K^2 \, \rho / \rho_0$ [78]. Thus, we can write the self-energy of the ω meson as,

$$-i\Pi_{\omega \to K\bar{K}}(\rho, P) = -\frac{4g^2}{3P^2} \int \frac{d^4k}{(2\pi)^4} \frac{(kP)^2 - P^2k^2}{(P-k)^2 - m_K^2 - T_{KN}\rho} \times \int_0^\infty \frac{d\omega}{\pi} \left\{ \frac{\text{Im}D_{\bar{K}}(\omega, \vec{k})}{k^0 - \omega + i\eta} - \frac{\text{Im}D_K(\omega, \vec{k})}{k^0 + \omega - i\eta} \right\} .$$
(30)

As we take the physical mass of the ω meson, the real part of its in-medium self-energy must vanish at $\rho=0$. Therefore, the real part of the free ω self-energy, $\Pi^{(0)}_{\omega\to K\bar K}(P)$, must be subtracted to $\Pi_{\omega\to K\bar K}(\rho,P)$. The part of negative energy of the $\bar K$ propagator, represented by the last term in Eq. (29), is small. Its medium modifications are not relevant and to a very good approximation it will be cancelled by the corresponding term of the free ω self-energy. Then, after integrating over the k^0 variable, and subtracting the real part of the free $\omega\to K\bar K$ self-energy of Eq. (27), one gets the following correction to the ω width:

$$\Delta\Pi_{\omega \to K\bar{K}}(\rho, P) = -\frac{4g^2}{3P^2} \int \frac{d^3k}{(2\pi)^3} \left\{ (kP)^2 - P^2k^2 \right\} \left[\int_0^\infty \frac{d\omega}{\pi} \frac{\text{Im} D_{\bar{K}}(\rho, \omega, k)}{2\tilde{\omega}_K(\vec{P} - \vec{k})} \frac{1}{P^0 - \tilde{\omega}_K(\vec{P} - \vec{k}) - \omega + i\eta} + \frac{1}{2\omega_K(\vec{P} - \vec{k})2\omega_{\bar{K}}(\vec{k})} \frac{1}{P^0 - \omega_K(\vec{P} - \vec{k}) - \omega_{\bar{K}}(\vec{k}) + i\eta} \right].$$
(31)

where $\tilde{\omega}_K(\vec{P}-\vec{k}) = \sqrt{(\vec{P}-\vec{k})^2 + m_K^2 + T_{KN}\rho}$. Because of gauge invariance of the model, it is necessary to include vertex corrections [79, 80] associated to the last three diagrams of Fig. 6. Here we only consider vertex corrections for the antikaon. As described in Ref. [78], the vertex corrections are easily implemented by evaluating the diagram of Fig. 6 with the *p*-wave antikaon

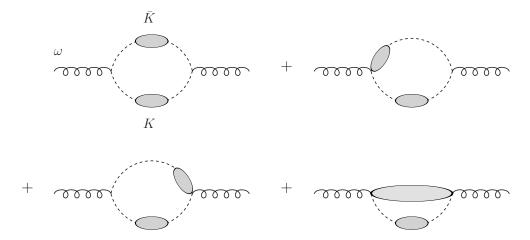


FIG. 6: Self-energy diagrams at first order in the nuclear density contributing to the decay of the ω meson in the medium.

self-energy replaced by

$$\Pi_{\bar{K}}^{\text{p-wave}}(\rho, k) \to \frac{\Pi_{\bar{K}}^{\text{p-wave}}(\rho, k)}{\vec{k}^{\,2}} \left(\vec{k}^{\,2} + \left[D_{\bar{K}}^{0}(k) \right]^{-1} + \frac{3}{4} \frac{\left[D_{\bar{K}}^{0}(k) \right]^{-2}}{\vec{k}^{\,2}} \right) ,$$
(32)

where $D^0_{\bar{K}}(k)$ is the free \bar{K} meson propagator.

C. ω self-energy from the s-wave ωN interaction with vector mesons and baryons

For completeness we also explore the contribution to the ω self-energy coming from the s-wave ωN interaction with vector mesons and baryons. The ωN interaction can be constructed within the hidden gauge formalism in coupled channels, as done in Ref. [53]. We proceed as in this latter reference by constructing the Feynman diagrams that lead to the vector-baryon (VB) transitions $VB \to V'B'$ via the exchange of a vector meson, as seen in Fig. 1(c). We thus make use of the three-vector vertex Lagrangian, given by Eq. (6), as well as the Lagrangian for the coupling of vector mesons to the baryon octet given in Eq. (7). Since we are interested in studying the interaction of the ω meson in nuclear matter, we concentrate in the isospin I=1/2 sector, where we find five vector meson-baryon channels that couple to the ωN system: ρN , ωN , ϕN , $K^*\Lambda$ and $K^*\Sigma$.

As discussed in Ref. [53], one can proceed by neglecting the three momentum of the external vectors versus the vector mass, in a similar way as done for chiral Lagrangians under the low-momentum approximation, and one obtains the $VB \to V'B'$ transition potential:

$$V_{ij} = -C_{ij} \frac{1}{4f^2} \left(k_i^0 + k_j^0 \right) \vec{\epsilon}_i \vec{\epsilon}_j, \tag{33}$$

where k_i^0, k_j^0 are the energies of the incoming and outgoing vector mesons, respectively, $\vec{\epsilon_i} \vec{\epsilon_j}$ is the product of their polarization vectors, and C_{ij} are the symmetry coefficients [53].

The meson-baryon scattering amplitude is then obtained from the coupled-channel on-shell Bethe-Salpeter equation [68, 71]

$$T = [1 - V G_{VB}]^{-1} V , (34)$$

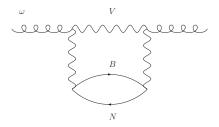


FIG. 7: Self-energy diagram coming from the s-wave ωN interaction with vector mesons and baryons

with G_{VB} being the diagonal matrix of the loop functions for the meson-baryon intermediate states. We note that the iteration of diagrams implicit in the Bethe-Salpeter equation for the scattering of vector mesons with baryons implies a sum over the polarizations of the internal vector mesons which, because they are tied to the external ones through the $\vec{\epsilon}_i \vec{\epsilon}_j$ factor, leads to a correction in the G_{VB} function of $\vec{q}^2/3M_V^2$ [81], which can be safely neglected in consonance with the low-momentum approximation done in [53]. This leads to the factorization of the factor $\vec{\epsilon}_i \vec{\epsilon}_j$ for the external vector mesons also in the T matrix. As a consequence, the $J^P = 1/2^-, 3/2^-$ vector-baryon scattering amplitudes are degenerate.

The loop function of a vector meson of mass m and a baryon of mass M with total four-momentum P ($s=P^2$) reads:

$$G_{VB}(s, m^2, M^2) = i \, 2M \int \frac{d^4q}{(2\pi)^4} \frac{1}{(P-q)^2 - M^2 + i\epsilon} \frac{1}{q^2 - m^2 + i\epsilon} ,$$
 (35)

which is evaluated using dimensional regularization and taking a natural value of -2 for the subtraction constants at a regularization scale $\mu = 630$ MeV [71]. However, the relatively large decay width of the ρ vector meson into $\pi\pi$ pairs is incorporated in the loop function via the convolution [82]:

$$\tilde{G}(s) = \frac{1}{N} \int_{(m-\Delta_I)^2}^{(m+\Delta_r)^2} d\tilde{m}^2 \left(-\frac{1}{\pi}\right) \operatorname{Im} \frac{1}{\tilde{m}^2 - m^2 + \operatorname{i} m\Gamma^{(0)}(\tilde{m}^2)} G_{VB}(s, \tilde{m}^2, M^2) , \qquad (36)$$

with

$$N = \int_{(m-\Delta_l)^2}^{(m+\Delta_r)^2} d\tilde{m}^2 \left(-\frac{1}{\pi}\right) \operatorname{Im} \frac{1}{\tilde{m}^2 - m^2 + \operatorname{im}\Gamma^{(0)}(\tilde{m}^2)}$$
(37)

being the normalization factor. The integration range around the ρ mass is established by the left and right parameters Δ_l , Δ_r , taken to be a few times the free ρ width, $\Gamma_{\rho}^{\text{free}}$. The energy dependent width $\Gamma^{(0)}(\tilde{m}^2)$ is given in Eq. (16).

In nuclear matter we should consider the contributions to the ω self-energy coming from its interactions with the nucleons in the Fermi sea. The weak interaction of ω mesons with the nucleons, as seen in Ref. [53], suggests the possibility of extending the validity of the low-density theorem to normal nuclear matter density or beyond. Thus, we obtain the ω self-energy, depicted in Fig. 7, by summing the $T_{\omega N \to \omega N}$ amplitude in free space over the nucleon Fermi sea, $n(\vec{k}) = \theta(k_F - |\vec{k}|)$,

$$\Pi_{\omega \to VBN^{-1}}(\rho, P) = \int \frac{d^3k}{(2\pi)^3} \, n(\vec{k}) \, 4 \, T_{\omega N \to \omega N}(P^0 + E_N(\vec{k}), \vec{P} + \vec{k}) \,, \tag{38}$$

where P^0, \vec{P} stand for the energy and momentum of the ω in the nuclear matter rest frame, and $E_N(\vec{k}) = \sqrt{\vec{k}^2 + M_N^2}$ is the nucleon energy.

III. RESULTS

We start this section by showing our results for the contributions to the in-medium ω width coming from the $\omega \to 3\pi$ process. We recall that, due to the coupling of the pion to ph excitations in the medium, this channel would mainly correspond to absorption processes of the type $\omega N \to \pi\pi N$, together with higher order contributions in density of the type $\omega NN \to \pi NN$.

In Table I we give the in-medium width correction $\Delta\Gamma_{\omega\to\rho\pi}$ for a ω meson at rest in nuclear matter at normal saturation density employing two different models. The most sensitive component of our calculation lies on the pion self-energy, as noted already in [45]. For this reason, we present results for three different values of the pion form-factor cut-off, $\Lambda_{\pi}=1000,\,1200,\,$ and 1400 MeV, which are the appropriate ones for monopole type form factors employed in studies of the nucleon-nucleon interaction [64]. We have checked that changes in other components of the pion self-energy, such as employing a constant Landau-Migdal parameter g'=0.6, or implementing relativistic corrections at the πNN and $\pi N\Delta$ vertices, or using a static version of the pion form factor, do not alter the results beyond the range of values shown in Table I.

The first model takes a value for the $\omega \rho \pi$ coupling of $G = 11.9 \text{ GeV}^{-1}$, obtained from a fit to vector meson radiative decays [67]. Since this value of G does not give the full 3π width of a free ω , the model must be complemented by a contact term, as already explained in Sect. II A. The contribution of these two terms to the in-medium ω width correction is given in the first two rows of Table I, while the total strength is shown in the third row. The branching ratio of the $\rho\pi$ mechanism is 60% and the remaining 40% corresponds to the contact term. The second model corresponds to a totally different strategy, which consists of adjusting the value of the $\omega \rho \pi$ coupling G to reproduce the full $\omega \to 3\pi$ free width. The resulting value of $G = 15.7 \text{ GeV}^{-1}$ produces the in medium ω width corrections shown in the last row of Table I. On inspecting the results of the last two rows we observe that, for the range of cut-off values explored, the in-medium ω width correction within each model shows at most a 15 MeV range of variation, which we will accept as an uncertainty in our estimation of the ω width. Interestingly, the results obtained by the two models are quite similar. This is a welcome feature since any other model employing a different value of G, when complemented by the appropriate contact-term, should produce values of the in-medium ω width correction in between the ones obtained for the two extreme models considered in this work.

		$\Lambda_{\pi} = 1000 \; \mathrm{MeV}$	$\Lambda_{\pi} = 1200 \; \mathrm{MeV}$	$\Lambda_{\pi} = 1400 \text{ MeV}$
$G = 11.9 \text{ GeV}^{-1}$	$\omega o ho \pi$	49.2	54.9	57.1
	contact	32.4	36.8	39.2
	$\Delta\Gamma_{\omega\to 3\pi} \; ({\rm MeV})$	81.6	91.7	96.4
$G = 15.7 \text{ GeV}^{-1}$	$\Delta\Gamma_{\omega\to\rho\pi\to3\pi} \text{ (MeV)}$	85.7	95.5	99.5

TABLE I: Contributions to the in-medium width corrections of the ω at $P^0=m_\omega$ and normal nuclear matter density, for two different models and three values of the pion form-factor cut-off Λ_π

To obtain the in-medium ω width we need to add the free decay width of the $\omega \to \rho \pi$ channel, 7.57 MeV. Taking as reference value for the in-medium ω width correction $\Delta \Gamma_{\omega \to 3\pi}(rho_0, m_\omega)$ the one obtained using $\Lambda_{\pi} = 1200$ MeV, we find the in-medium width $\Gamma_{\omega \to 3\pi}(\rho = \rho_0) = 99.3$ MeV in the case of the model that uses G = 11.9 GeV-1 plus a contact term contribution, or 103.1 MeV the case of the model that uses the effective value of G = 15.7 GeV⁻¹. We therefore conclude that the $\omega \to 3\pi$ in medium width is $\Gamma_{\omega \to 3\pi}(\rho = \rho_0) = 101 \pm 10$ MeV, the error accounting for the uncertainties of the theoretical model.

We would like to comment on the fact that Eq. (13) also provides a real part of the ω self-energy in the medium, Re $\Pi_{\omega\to\rho\pi}(\rho,P)$. When subtracting the free space contribution, Re $\Pi_{\omega\to\rho\pi}(\rho=0,P)$, one could obtain an estimate of the ω mass shift. However, the calculation requires to perform integrals over high momentum and energy components of the π and ρ propagators, on which one does not have a good knowledge. We have explored various strategies and have obtained ω mass shifts ranging from -100 to 100 MeV, meaning that it is not possible to obtain a sensible stable result. Therefore we focus only on discussing the medium modifications of the ω width.

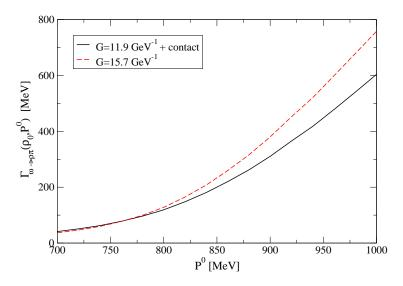


FIG. 8: Width of the ω meson at normal nuclear matter density and $\vec{P} = 0$ as a function of its energy P^0 .

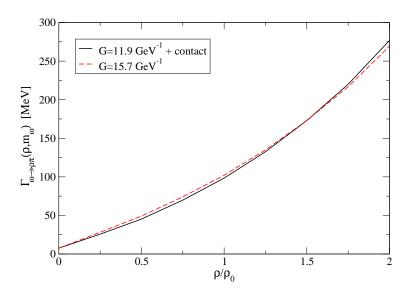


FIG. 9: Width of the omega meson at $P^0 = m_{\omega}$ and $\vec{P} = 0$ as a function of the nuclear matter density.

In Fig. 8 we show the width of a ω meson at rest in nuclear matter at normal density as a function of the ω energy P^0 , for the two models studied in this paper. Up to the free ω mass, $m_{\omega} = 783$ MeV, both models present a similar behavior but beyond this energy the width of the model employing G = 11.9 GeV⁻¹ and a contact-term contribution evolves more slowly, an effect tied to the weaker energy dependence of the contact term.

The dependence of the ω width on the nuclear matter density is shown in Fig. 9. We observe a smooth increase of the ω width with density, which is linear up to half nuclear saturation density. At full saturation density, non-linear effects represent a 25% of the total ω width. Both models show essentially the same behaviour with density.

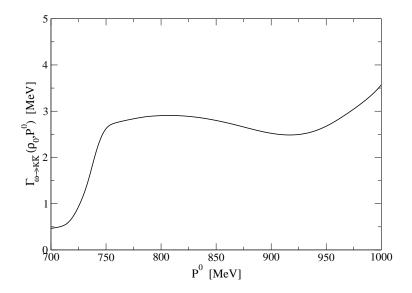


FIG. 10: In-medium ω width coming from its coupling to $K\bar{K}$, at $\rho_0 = 0.17 \text{ fm}^{-3}$ and as a function of the ω energy P^0 .

We now present in Fig. 10 the in-medium ω width correction coming from its coupling to $K\bar{K}$ states and their in-medium excitations. We observe that this contribution is very small compared with the values for the ω width coming from the anomalous decay $\omega \to \rho \pi$ in nuclear matter. At normal nuclear matter saturation density and energies around the free ω mass, the in-medium width correction associated to the $\omega \to K\bar{K}$ transition for a ω meson at rest is $\Delta\Gamma_{\omega\to K\bar{K}}(\rho_0, m_\omega) = -\text{Im}\,\Pi_{\omega\to K\bar{K}}(\rho_0, m_\omega)/m_\omega = 2.9$ MeV. This width is mainly coming from the p-wave coupling of the antikaon to Yh components, since these are the lowest possible \bar{K} excitations in the medium. This $\omega \to K\bar{K}$ in-medium width correction is therefore associated to processes such as $\omega N \to K\Sigma$ and $K\Lambda$, which are above their thresholds by 36 and 110 MeV, respectively. The antikaon-nucleon s-wave driven interaction terms, such as $\bar{K}N \to \pi\Lambda$, $\pi\Sigma$, which are significantly dominant over the p-wave $\bar{K}N \to Y$ ones, do not contribute to the related $\omega N \to K\bar{K}N \to K\pi\Lambda$, $K\pi\Sigma$ processes, since their corresponding thresholds are closed by 28 MeV and 102 MeV, respectively.

We finally present in Fig. 11 the ω width correction associated to the elastic an inelastic processes implemented by the s-wave interaction of ωN with vector mesons and baryons as a function of the ω energy. We observe that this contribution produces a very small ω width correction, $\Delta\Gamma_{\omega\to VBN^{-1}}(\rho_0,m_\omega)\sim 0.5$ MeV for energies around the free ω mass and at normal nuclear saturation density ρ_0 . This result would not change if a self-consistent calculation of the in-medium $T_{\omega N\to\omega N}$ amplitude, implementing the full width of the ω meson in the loop function of the ωN channel, was attempted. The same applies to a possible incorporation of the in-medium width of the ρ meson. This is due to the fact that the diagonal $\omega N-\omega N$ and non-diagonal $\omega N-\rho N$ couplings are zero [53] and any change in the ω or ρ widths will only affect the $\omega N-\omega N$ amplitude via the indirect coupling to K^*Y ($Y=\Lambda,\Sigma$) states, lying about 300 MeV above the ωN threshold, in higher order scattering processes. The small ω width correction obtained from the s-wave interaction of the vector mesons and baryons should be associated to the elastic $\omega N\to\omega N$

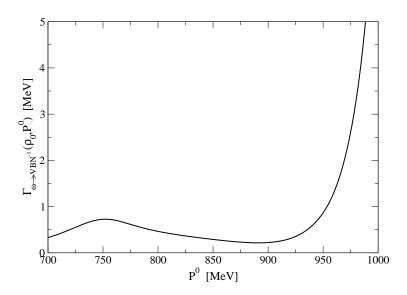


FIG. 11: Width of a zero momentum ω meson due to the s-wave $\omega N \to VB$ interaction, at normal nuclear matter density $\rho_0 = 0.17 \text{ fm}^{-3}$ and as a function of the ω energy P^0 .

and the inelastic $\omega N \to \rho N$ processes, which are the only possible decay channels allowed in the employed vector-baryon interaction model [53].

The implementation of pseudoscalar mesons into the scheme, hence opening vector-baryon to pseudoscalar-baryon transitions such as $\omega N \to \pi N$, does not seem to change the $T_{\omega N}$ amplitude significantly [83]. We note that the coupling between the vector-baryon and the pseudoscalar-baryon channels implemented by the box-diagrams built up in [83] is done through t-channel pseudoscalar meson exchange, while the anomalous t-channel vector-exchange terms are not considered. Actually, a proper implementation in the $\omega \to \rho \pi$ decay channel of the low energy branch of the ρ -meson self-energy, associated to ph excitations via a ρNN -type coupling, would provide these type of terms, giving rise to an additional contribution to the ω width coming from the $\omega N \to \pi N$ transition. However, our simple parametrization of the ρ -meson self-energy, given in Eq. (17), misses the low energy strength of the ρ spectral function. For this reason, we adopt the pragmatic, safe and model independent point of view discussed by Friman in [84], where the contribution of the πN channel to the width of the ω meson was obtained from the use of detailed balance (to relate the measured $\pi^- p \to \omega n$ cross section to the one of the reversed process $\omega n \to \pi^- p$) and unitarity (to connect the value of this cross section with the $\pi^- p$ contribution to the ωn forward scattering amplitude). A fit to the $\pi^-p \to \omega n$ data provided a πN channel contribution to the width of the ω meson of about 9 MeV [84].

Joining all the contributions together, we conclude that the width of the ω meson at rest in nuclear matter at normal saturation density is $\Gamma_{\omega}(\rho_0, m_{\omega}) = 7.6$ MeV (free width)+93.6 MeV $(\omega N \to \pi\pi N, \omega N N \to \pi N N)$ +2.9 MeV $(\omega N \to KY)$ +0.5 MeV $(\omega N \to K^*Y \to \rho N)$ +9 MeV $(\omega N \to \pi N)$ = 114±10 MeV, where the 10 MeV error is associated to uncertainties of the theoretical model. We note that one could add one more MeV to account for the other free decay channels of the ω meson, $\omega \to \pi^0 \gamma$ and $\omega \to \pi^+ \pi^-$.

Our calculated ω width in nuclear matter is larger than that found by other works in the literature. A few models derive the ω width from the elastic ωN amplitude by means of the low-density theorem, finding ω width values of the order of 40-60 MeV [36, 42, 47] up to 75 MeV [50]. The works of Refs. [42, 47] employ amplitudes that have been fitted to a variety of elastic and inelastic γN and πN data, implementing resonance contributions and rescattering effects in

unitary models. The self-consistent approach of Ref. [45], studying the influence of the in-matter spectral function of the pion in the vector-meson self-energies, is the one closer to the methodology employed in the present work for the contribution to the ω width from the $\rho\pi$ mechanism. Yet, a value of about 60 MeV is quoted in Ref. [45] while our result from this $\omega \to \rho\pi$ channel is of the order of 100 MeV. We have traced back the differences to the much softer form-factor of gaussian type, $F^{\rm g}(\vec{q}) = \exp(-\vec{q}^2/\Lambda^2)$ with $\Lambda = 440$ MeV, employed in Ref. [45], compared with the monopole form-factor, $F^{\rm m}(\vec{q}^2) = (\Lambda_\pi^2 - m_\pi^2)/[\Lambda_\pi^2 - q^{02} + \vec{q}^2]$ with $\Lambda_\pi = 1200$ MeV, employed in the present work and taken from NN interaction studies [64]. The ratio $(F^{\rm m}/F^{\rm g})^2$ depends on the loop momentum over which one must integrate to obtain the ω width but, for a characteristic value of $\vec{q} = 250$ MeV/c and setting $q^0 = 0$ MeV, it amounts to 1.7, explaining the larger size of the ω width obtained in the present work.

Our result for the width of the ω meson at rest in nuclear matter is closer to the values of 130-150 MeV and 100 MeV obtained in [30] and [23], respectively, from transparency measurements of the CBELSA/TAPS collaboration in photoproduction reactions off nuclei. Actually, the ω mesons in the experiment are produced within a distribution of finite momentum. Previous calculations showing in-medium properties of vector mesons at finite momentum [14, 47, 54] indicate moderate changes with respect to the results obtained at zero momentum and, given the similarities of these problems, we expect this to be also the case for the ω width studied here.

IV. CONCLUSIONS

We have evaluated the width of the ω meson in the nuclear medium, from a variety of processes. We have first considered the free decay mode of the ω into three pions, which is dominated by $\rho\pi$ decay, and, by replacing the ρ and π propagators by their medium modified ones, we have obtained the medium corrections to the ω width, employing two different prescriptions for the $\omega\rho\pi$ coupling G. We have taken a value of G adjusted to reproduce vector meson radiative decays, in which case the model must be supplemented by the additional consideration of a contact term. We have also employed an effective value of G adjusted to reproduce the free decay width of the ω meson into three pions. In both cases we have obtained a substantial in-medium ω width correction of around 90 MeV.

We have next taken into account the contributions from the virtual $\omega \to K\bar{K}$ decay channel, which is open in the medium due to the excitation of Yh components with antikaon quantum numbers. This ω decay channel has provided a very small contribution to the ω decay width, less than 3 MeV, because the dominant s-wave components of the $\bar{K}N$ interaction, leading to $\omega N \to KY\pi$ transitions, are not energetically allowed. The only possible transitions are $\omega N \to KY$, which are triggered by the much weaker p-wave component of the $\bar{K}N$ interaction at the low energies explored by the processes studied here.

Finally, we have obtained the quasielastic and inelastic mechanisms induced by a $t_{\omega N}\rho$ term, where $t_{\omega N}$ is the ωN scattering matrix evaluated within a unitary scheme in coupled channels of vector-baryon type. This gives rise to a practically negligible contribution, of 0.5 MeV, due to the zero value of the tree-level $\omega N - \omega N$ and $\omega N - \rho N$ amplitudes of the employed model. Unitarization through the coupling to K^*Y channels gives a non-zero but small value for these amplitudes. The extension of the model to incorporate the pseudoscalar-baryon channels through box diagrams employing normal VPP couplings does not change the situation significantly. We have therefore added a 9 MeV contribution to the ω width from the $\omega N \to \pi N$ processes, following a model independent approach based on detailed balance and unitarity [84].

With all these contributions, we obtain a value of 114 ± 10 MeV for the width of the ω meson at rest in nuclear matter at normal saturation density. This is a substantially larger width than

the values quoted in other theoretical works, but it is in line with the width of the order of 130-150 MeV found in [30] and of 100 MeV found in [23], obtained from analyzing the transparency ratio data by the CBELSA/TAPS collaboration in ω photoproduction reactions off nuclei.

Acknowledgments

This work is partly supported by the Spanish Ministerio de Economia y Competitividad and European FEDER funds under the contract numbers FIS2011-28853-C02-01, FIS2011-24154, the Generalitat Valenciana in the program Prometeo, 2009/090 and Grant No. 2009SGR-1289 from Generalitat de Catalunya. L.T. acknowledges support from Ramon y Cajal Research Programme, and from FP7-PEOPLE-2011-CIG under contract PCIG09-GA-2011-291679. We acknowledge the support of the European Community-Research Infrastructure Integrating Activity Study of Strongly Interacting Matter (acronym HadronPhysics3, Grant Agreement n. 283286) under the Seventh Framework Programme of EU.

- [1] R. Rapp and J. Wambach, Adv. Nucl. Phys. 25, 1 (2000)
- [2] R. S. Hayano and T. Hatsuda, Rev. Mod. Phys. 82, 2949 (2010)
- [3] S. Leupold, V. Metag and U. Mosel, Int. J. Mod. Phys. E 19, 147 (2010)
- [4] E. Oset, A. Ramos, E. J. Garzon, R. Molina, L. Tolos, C. W. Xiao, J. J. Wu and B. S. Zou, Int. J. Mod. Phys. E 21, 1230011 (2012)
- [5] M. Bando, T. Kugo, S. Uehara, K. Yamawaki and T. Yanagida, Phys. Rev. Lett. 54, 1215 (1985).
- [6] M. Bando, T. Kugo and K. Yamawaki, Phys. Rept. 164, 217 (1988).
- [7] U. G. Meissner, Phys. Rept. **161**, 213 (1988).
- [8] R. Rapp, G. Chanfray and J. Wambach, Nucl. Phys. A 617, 472 (1997)
- [9] W. Peters, M. Post, H. Lenske, S. Leupold and U. Mosel, Nucl. Phys. A 632, 109 (1998)
- [10] R. Rapp and J. Wambach, Adv. Nucl. Phys. 25, 1 (2000)
- [11] M. Urban, M. Buballa, R. Rapp and J. Wambach, Nucl. Phys. A 673, 357 (2000)
- [12] D. Cabrera, E. Oset and M. J. Vicente Vacas, Nucl. Phys. A 705, 90 (2002)
- [13] D. Cabrera and M. J. Vicente Vacas, Phys. Rev. C 67, 045203 (2003)
- [14] D. Cabrera, L. Roca, E. Oset, H. Toki and M. J. Vicente Vacas, Nucl. Phys. A 733, 130 (2004)
- [15] S. Damjanovic et al. [NA60 Collaboration], Nucl. Phys. A 783, 327 (2007)
- [16] N.H. Wood et al. [CLAS Collaboration], Phys. Rev. C 78, 015201 (2008)
- [17] K. Ozawa et al. [E325 Collaboration], Phys. Rev. Lett. 86, 5019 (2001)
- [18] T. Tabaru, H. En'yo, R. Muto, M. Naruki, S. Yokkaichi, J. Chiba, M. Ieiri and O. Sasaki et al., Phys. Rev. C 74, 025201 (2006)
- [19] F. Sakuma et al. [E325 Collaboration], Phys. Rev. Lett. 98, 152302 (2007)
- [20] M. H. Wood et al. [CLAS Collaboration], Phys. Rev. C 78, 015201 (2008)
- [21] M. H. Wood et al. [CLAS Collaboration], Phys. Rev. Lett. 105, 112301 (2010)
- [22] D. Trnka et al. [CBELSA/TAPS Collaboration], Phys. Rev. Lett. 94, 192303 (2005)
- [23] M. Kaskulov, E. Hernandez and E. Oset, Eur. Phys. J. A 31, 245 (2007)
- [24] M. Nanova et al. [CBELSA/TAPS Collaboration], Phys. Rev. C 82, 035209 (2010)
- [25] D. Trnka, PhD Thesis, University of Giessen (Germany).
- [26] V. Metag, Prog. Theor. Phys. Suppl. 168, 503 (2007).
- [27] M. Kaskulov, H. Nagahiro, S. Hirenzaki and E. Oset, Phys. Rev. C 75, 064616 (2007)
- [28] V. Metag, Prog. Part. Nucl. Phys. **61**, 245 (2008)
- [29] M. Kaskulov, E. Hernandez and E. Oset, Eur. Phys. J. A 46, 223 (2010)
- [30] M. Kotulla et al. [CBELSA/TAPS Collaboration], Phys. Rev. Lett. 100, 192302 (2008)
- [31] H. C. Jean, J. Piekarewicz and A. G. Williams, Phys. Rev. C 49, 1981 (1994)
- [32] F. Klingl, N. Kaiser and W. Weise, Nucl. Phys. A **624**, 527 (1997)
- [33] K. Saito, K. Tsushima, A. W. Thomas and A. G. Williams, Phys. Lett. B 433, 243 (1998)

- [34] K. Tsushima, D.-H. Lu, A. W. Thomas and K. Saito, Phys. Lett. B 443, 26 (1998)
- [35] B. Friman, Acta Phys. Polon. B **29**, 3195 (1998)
- [36] F. Klingl, T. Waas and W. Weise, Nucl. Phys. A 650, 299 (1999)
- [37] M. Post and U. Mosel, Nucl. Phys. A 688, 808 (2001)
- [38] K. Saito, K. Tsushima, D.-H. Lu and A. W. Thomas, Phys. Rev. C 59, 1203 (1999)
- [39] G. I. Lykasov, W. Cassing, A. Sibirtsev and M. V. Rzyanin, Eur. Phys. J. A 6, 71 (1999)
- [40] A. Sibirtsev, C. Elster and J. Speth, nucl-th/0203044.
- [41] A. K. Dutt-Mazumder, R. Hofmann and M. Pospelov, Phys. Rev. C 63, 015204 (2001)
- [42] M. F. M. Lutz, G. Wolf and B. Friman, Nucl. Phys. A 706, 431 (2002) [Erratum-ibid. A 765, 431 (2006)]
- [43] S. Zschocke, O. P. Pavlenko and B. Kampfer, Phys. Lett. B 562, 57 (2003)
- [44] A. K. Dutt-Mazumder, Nucl. Phys. A **713**, 119 (2003)
- [45] F. Riek and J. Knoll, Nucl. Phys. A 740, 287 (2004)
- [46] P. Muhlich, T. Falter and U. Mosel, Eur. Phys. J. A 20, 499 (2004)
- [47] P. Muehlich, V. Shklyar, S. Leupold, U. Mosel and M. Post, Nucl. Phys. A 780, 187 (2006)
- [48] P. Muhlich and U. Mosel, Nucl. Phys. A 773, 156 (2006)
- [49] B. Steinmueller and S. Leupold, Nucl. Phys. A 778, 195 (2006)
- [50] A. T. Martell and P. J. Ellis, Phys. Rev. C 69, 065206 (2004)
- [51] S. Ghosh and S. Sarkar, arXiv:1207.2251 [nucl-th].
- [52] S. Sarkar, B. -X. Sun, E. Oset et al., Eur. Phys. J. A 44, 431-443 (2010).
- [53] E. Oset and A. Ramos, Eur. Phys. J. A 44, 445 (2010)
- [54] L. Tolos, R. Molina, E. Oset and A. Ramos, Phys. Rev. C 82, 045210 (2010)
- [55] J. Beringer et al. [Particle Data Group Collaboration], Phys. Rev. D 86, 010001 (2012).
- [56] A. Bramon, A. Grau and G. Pancheri, Phys. Lett. B **283**, 416 (1992).
- [57] G. Ecker, J. Gasser, A. Pich and E. de Rafael, Nucl. Phys. B 321, 311 (1989).
- [58] G. Ecker, J. Gasser, H. Leutwyler, A. Pich and E. de Rafael, Phys. Lett. B 223, 425 (1989).
- [59] H. Nagahiro, L. Roca, A. Hosaka and E. Oset, Phys. Rev. D 79, 014015 (2009)
- [60] J. E. Palomar and E. Oset, Nucl. Phys. A 716, 169 (2003)
- [61] G. Ecker, Prog. Part. Nucl. Phys. **35**, 1 (1995)
- [62] V. Bernard, N. Kaiser and U. G. Meissner, Int. J. Mod. Phys. E 4, 193 (1995)
- [63] E. Oset, H. Toki and W. Weise, Phys. Rept. 83, 281 (1982).
- [64] R. Machleidt, K. Holinde and C. Elster, Phys. Rept. 149, 1 (1987).
- [65] E. Oset, P. Fernandez de Cordoba, L. L. Salcedo and R. Brockmann, Phys. Rept. 188, 79 (1990).
- [66] A. Ramos, E. Oset and L. L. Salcedo, Phys. Rev. C 50, 2314 (1994).
- [67] D. García-Gudino and G. Toledo-Sanchez, Int. J. Mod. Phys. A 27, 1250101 (2012)
- [68] E. Oset and A. Ramos, Nucl. Phys. A **635**, 99 (1998)
- [69] A. Ramos, E. Oset and C. Bennhold, Phys. Rev. Lett. 89, 252001 (2002)
- [70] T. Inoue, E. Oset and M. J. Vicente Vacas, Phys. Rev. C 65, 035204 (2002)
- [71] J. A. Oller and U. G. Meissner, Phys. Lett. B **500**, 263 (2001)
- [72] A. Ramos and E. Oset, Nucl. Phys. A 671, 481 (2000)
- [73] L. Tolos, A. Ramos and E. Oset, Phys. Rev. C 74, 015203 (2006)
- [74] D. Cabrera, A. Polls, A. Ramos and L. Tolos, Phys. Rev. C 80, 045201 (2009)
- [75] T. Waas, N. Kaiser and W. Weise, Phys. Lett. B 379, 34 (1996).
- [76] T. Waas and W. Weise, Nucl. Phys. A 625, 287 (1997).
- [77] C. Garcia-Recio, J. Nieves, T. Inoue and E. Oset, Phys. Lett. B 550, 47 (2002)
- [78] E. Oset and A. Ramos, Nucl. Phys. A 679, 616 (2001)
- [79] M. Herrmann, B. L. Friman and W. Norenberg, Nucl. Phys. A 560, 411 (1993).
- [80] G. Chanfray and P. Schuck, Nucl. Phys. A 555, 329 (1993).
- [81] L. Roca, E. Oset and J. Singh, Phys. Rev. D 72, 014002 (2005)
- [82] H. Nagahiro, L. Roca and E. Oset, Eur. Phys. J. A 36, 73 (2008)
- [83] E. J. Garzon and E. Oset, Eur. Phys. J. A 48, 5 (2012)
- [84] B. Friman, in Proceedings of the APCTP Workshop on astro-hadron physics: Properties of hadrons in matter, edited by G.E. Brown, C.H. Lee, H.K. Lee, D.P. Min (World Scientific, Singapore, 1999), p 337.