On the evolution of the snow line in protoplanetary discs II: Analytic Approximations

Rebecca G. Martin^{1*} and Mario Livio²

¹NASA Sagan Fellow, JILA, University of Colorado, Boulder, CO 80309, USA

²Space Telescope Science Institute, 3700 San Martin Drive, Baltimore, MD 21218, USA

ABSTRACT

We examine the evolution of the snow line in a protoplanetary disc that contains a dead zone (a region of zero or low turbulence). The snow line is within a self-gravitating part of the dead zone, and we obtain a fully analytic solution for its radius. Our formula could prove useful for future observational attempts to characterise the demographics of planets outside the snow line. External sources such as comic rays or X-rays from the central star can ionise the disc surface layers and allow the magneto-rotational instability to drive turbulence there. We show that provided that the surface density in this layer is less than about 50 g cm^{-2} , the dead zone solution exists, after an initial outbursting phase, until the disc is dispersed by photoevaporation. We demonstrate that the snow line radius is significantly larger than that predicted by a fully turbulent disc model, and that in our own solar system it remains outside of the orbital radius of the Earth. Thus, the inclusion of a dead zone into a protoplanetary disc model explains how our Earth formed with very little water.

Key words: accretion, accretion discs – Earth – protoplanetary discs – planets and satellites: formation – stars: pre-main sequence

1 INTRODUCTION

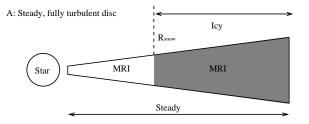
The snow line radius in a protoplanetary disc is the radius beyond which ice forms, and it occurs at a temperature of around $T_{\rm snow} = 170$ K (Lecar et al. 2006). It is thought to have very important consequences for planet formation because the solid mass density outside of the snow line is much larger due to the condensation of water. The current location of the snow line in our solar system is within the asteroid belt, at 2.7 AU. The outer asteroids are icy C-class objects (e.g. Abe et al. 2000; Morbidelli et al. 2000) whereas the inner asteroid belt objects contain little water. Thus, the snow line is thought to have been at its current location since the time of planetesimal formation within the solar nebula.

Most models of the evolution of the snow line location assume a fully turbulent steady-state accretion disc including viscous and stellar heating (e.g. Sasselov & Lecar 2000; Kennedy, Kenyon & Bromley 2006; Garaud & Lin 2007; Kennedy & Kenyon 2008; Oka, Nakamoto & Ida 2011). Turbulence is thought to be driven by the magnetorotational instability (MRI) (Balbus & Hawley 1991), and it transports angular momentum outwards allowing accretion on to the central star. However, these models all find that during the protoplanetary disc evolution the snow line moves inside the orbital radius of the Earth (e.g. Davis 2005; Garaud & Lin 2007; Oka, Nakamoto & Ida 2011). Thus, it is hard to form the relatively water-devoid Earth in such models (see introduction of Martin & Livio 2012, for more details).

However, it is now widely accepted that protoplanetary discs contain a "dead zone", a region of zero or low turbulence (Gammie 1996; Gammie & Menou 1998). Martin & Livio (2012) found that in a time-dependent disc with a dead zone the radial location of the snow line is quite different from that in the fully turbulent disc model. The inner parts of a disc with a dead zone are not in steady state because material is accumulating in the dead zone. However, the snow line occurs farther out in the dead zone, where sufficient material has accumulated that the dead zone is self gravitating. The self gravity drives a second type of turbulence (e.g. Paczynski 1978; Lodato & Rice 2004), thus around the snow line temperature, the disc may be in a selfgravitating locally steady state (Martin & Lubow 2013).

In this work we first revisit the fully turbulent disc model in order to find an analytic approximation for the snow line radius in that model. We then develop analytic approximations for the snow line radius in a model with a dead zone and consider disc parameters for which this solution is relevant.

^{*} E-mail: rebecca.martin@jila.colorado.edu



B: Time-dependent disc with a dead zone

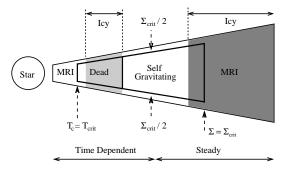


Figure 1. Sketches of the disc structure for a steady state fully turbulent disc (upper sketch) and for a time-dependent disc with a dead zone (lower sketch). For the disc with a dead zone, the outer parts of the disc are in steady state but the dead zone causes a time-dependent pile up of material in the inner parts. The dead zone extends from the radius in the disc where the midplane temperature drops below $T_{\rm c} = T_{\rm crit}$ up to the radius where the surface density drops below $\Sigma = \Sigma_{\rm crit}$. The shaded regions show where the midplane temperature of the disc is below the snow line temperature, $T_{\rm c} < T_{\rm snow}$. The outermost snow line is at the inner boundary of the darker region and is within the self-gravitating part of the dead zone.

2 THE PROTOPLANETARY DISC MODEL

Material at radius R in an accretion disc orbits the central star of mass M at Keplerian velocity, $\Omega = \sqrt{GM/R^3}$. Viscosity (when it is significant) is generated by turbulence. If the disc is fully ionised, the gas is well coupled to the magnetic field and turbulence is driven by the MRI. We consider steady-state solutions of this kind in Section 2.1.

However, if the disc is not sufficiently ionised a dead zone may be present at the mid plane where the MRI does not operate. This causes a pile up of material in the inner regions. With sufficient accumulation, the outer parts of the dead zone become self-gravitating and a second type of turbulence is driven. The snow line in this case occurs in a steady self gravitating part of the disc (Martin & Livio 2012), and we consider solutions to this configuration in Section 2.2. Fig. 1 shows a schematic representation of the two disc solutions.

As the infall accretion rate drops, the dead zone may be accreted at some point during the evolution, and the disc can transition between these two solutions. We consider this possibility in Section 2.3. Finally in Sections 2.4 and 2.5 we discuss the effects of irradiation from the central star and photoevaporation at the end of the disc lifetime, respectively.

2.1 Fully MRI Turbulent Disc

A fully turbulent MRI active disc has viscosity that may be parameterised with

$$\nu = \alpha_{\rm m} \frac{c_{\rm s}^2}{\Omega},\tag{1}$$

where $c_{\rm s} = 10^5 \sqrt{T_{\rm c}/100 \,\mathrm{K} \,\mathrm{cm} \,\mathrm{s}^{-1}}$ is the sound speed, $T_{\rm c}$ is the midplane temperature and $\alpha_{\rm m}$ is the Shakura & Sunyaev (1973) viscosity parameter. The disc has a steady state surface density

$$\Sigma = \frac{\dot{M}}{3\pi\nu} \tag{2}$$

(Pringle 1981), where \dot{M} is the constant infall accretion rate. In a steady state the accretion rate through all radii is constant. The steady surface temperature is given by

$$\sigma T_{\rm e}^4 = \frac{9}{8} \frac{\dot{M}}{3\pi} \Omega^2 \tag{3}$$

(e.g. Cannizzo 1993; Pringle 1986). The midplane temperature is found with

$$T_{\rm c}^4 = \tau T_{\rm e}^4,\tag{4}$$

where the optical depth is

$$\tau = \frac{3}{8}\kappa \frac{\Sigma}{2} \tag{5}$$

and the opacity is

$$\kappa = aT_{\rm c}^b.\tag{6}$$

At temperatures close to the snow line we take a = 3 and b = -0.01 (Bell & Lin 1994; Bell et al. 1997).

We solve the equation $T_{\rm c}=T_{\rm snow}$ and find for the snow line radius

$$R_{\rm snow} = 1.24 \left(\frac{\alpha_{\rm m}}{0.01}\right)^{-\frac{2}{9}} \left(\frac{M}{M_{\odot}}\right)^{\frac{1}{3}} \left(\frac{\dot{M}}{10^{-8} \,{\rm M}_{\odot} \,{\rm yr}^{-1}}\right)^{\frac{4}{9}} \\ \times \left(\frac{T_{\rm snow}}{170 \,{\rm K}}\right)^{-\frac{167}{150}} {\rm AU}.$$
(7)

This radius as a function of \dot{M} is shown in Fig. 2 by the long dashed line, for $\alpha_{\rm m} = 0.01$, $M = 1 \,{\rm M}_{\odot}$ and $T_{\rm snow} = 170 \,{\rm K}$. This functional form is in good agreement with previous snow line models (e.g. Garaud & Lin 2007; Min et al. 2011; Oka, Nakamoto & Ida 2011).

2.2 A Disc with a Dead Zone

In Martin & Livio (2012) we found that the evolution of the snow line is significantly altered when a dead zone is introduced in the disc model. When the infall accretion rate is very high, the disc can be gravo-magneto unstable and large outbursts in the accretion rate are a result of transitions from gravitationally produced to magnetically produced turbulence (Armitage, Livio & Pringle 2001; Zhu, Hartmann & Gammie 2009; Martin & Lubow 2011, 2013). The behaviour in this case is extremely timedependent. However, once the accretion rate drops below about $10^{-7} \,\mathrm{M_{\odot} \, yr^{-1}}$, the inflow is insufficient for outbursts, but the dead zone may remain in the inner parts of the disc and a steady state is achieved further out in the disc (see Fig. 1).

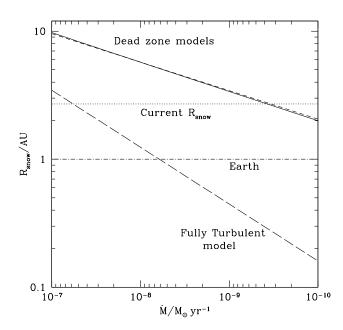


Figure 2. The snow line radius, $R_{\rm snow}$, as a function of the accretion rate through the disc, \dot{M} . The solid line shows the full dead zone solution given in equation (18) and the short dashed line shows the approximation given in equation (19). The long dashed line shows the fully MRI turbulent disc snow line given in equation (7). The dotted line shows the current position of the snow line in the solar system at R = 2.7 AU. The dot-dashed line shows the orbital radius of the Earth.

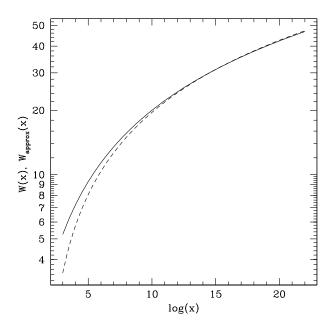


Figure 3. The Lambert W(x) function (solid line) and the approximation given in equation (16) (dashed line).

The outer parts of the dead zone become self gravitating when the Toomre (1964) parameter, $Q = c_{\rm s}\Omega/\pi G\Sigma$, is below its critical value of $Q_{\rm crit} = 2$. This drives a second type of turbulence with viscosity

$$\nu_{\rm g} = \alpha_{\rm g} \frac{c_{\rm s}^2}{\Omega},\tag{8}$$

where we take

$$\alpha_{\rm g} = \alpha_{\rm m} \exp\left(-Q^4\right) \tag{9}$$

(e.g. Zhu et al. 2010b). The precise form of such a viscosity is not important provided that it is a strongly decreasing function of Q (Zhu, Hartmann & Gammie 2010a; Zhu et al. 2010b; Martin & Lubow 2013). Note that we have taken a different functional form from that used in Martin & Livio (2012) because with this prescription we can find analytical solutions more easily.

In a disc with a dead zone in the inner regions. there may be an inner icy region within the dead zone (Martin & Livio 2012). However, it is not clear yet whether water is present in such a region and this is still to be confirmed with detailed simulations including the water distribution. The outermost snow line occurs in a part of the dead zone that is self-gravitating. There may be MRI active surface layers with surface density $\Sigma_{\rm crit}$ (that are ionised by external sources such as cosmic rays or X-rays from the central star, e.g. Glassgold, Najita & Igea 2004) on top of the self-gravitating dead zone (see Fig. 1). Here we take the limit $\Sigma >> \Sigma_{\rm crit}$, and we approximate $\Sigma_{\rm crit} = 0$, which allows us to obtain analytic solutions. Formally, this assumption means that the dead zone always extends all the way out to the outermost snow line. The numerical models in Martin & Livio (2012), with $\Sigma_{crit} > 0$, found this to be the case. We check the validity of the assumption in the next Section.

With the definition of the Toomre parameter, the surface density of the self gravitating part of the disc is

$$\Sigma = \frac{c_{\rm s}\Omega}{\pi GQ}.\tag{10}$$

For a steady state disc the accretion rate is

$$\dot{M} = 3\pi\nu_{\rm g}\Sigma.$$
(11)

Because both Σ and $\nu_{\rm g}$ depend on Q, this relates the Toomre parameter to the accretion rate

$$\dot{M} = \left(\frac{3 c_{\rm s}^3 \alpha_{\rm m}}{G}\right) \frac{\exp\left(-Q^4\right)}{Q},\tag{12}$$

where the term in brackets is constant for a fixed snow line temperature. Because of the sensitive dependence on Q, for a reasonable range of accretion rates, Q is approximately constant. This was also seen in the numerical simulations of Martin & Livio (2012). Scaling the variables to $T'_{\rm snow} = T_{\rm snow}/170$ K, $\alpha'_{\rm m} = \alpha_{\rm m}/0.01$, $M' = M/{\rm M}_{\odot}$ and $R' = R/{\rm AU}$, we solve equation (12) to find the scaled Toomre parameter, $Q' = Q/Q_{\rm crit}$. For a steady disc we find

$$Q' = 0.81 \left[\frac{W(x)}{W(x_0)} \right]^{\frac{1}{4}},$$
(13)

where we define

$$x = 2.45 \times 10^{13} \frac{\alpha_{\rm m}^{\prime 4} T_{\rm snow}^{\prime b}}{\dot{M}^{\prime 4}}$$
(14)

and $x_0 = 2.45 \times 10^{13}$. W is the Lambert function, defined by the equation

$$x = W(x) \exp[W(x)]. \tag{15}$$

For the approximate range $10^9 < x < 10^{21}$ the Lambert function can be approximated by

$$W_{\text{approx}}(x) \approx \log(x) - 3.43. \tag{16}$$

This is appropriate for accretion rates in the range $10^{-7} < \dot{M}/M_{\odot} \text{ yr}^{-1} < 10^{-10}$. Fig. 3 shows the Lambert function and the approximation in equation (16). Note that Q' is independent of radius in the disc.

At the snow line, the midplane temperature of the disc is $T_{\rm c} = T_{\rm snow}$. The midplane temperature is related to the disc surface temperature through equations (4)–(6). Because we are interested in the snow line temperature of around $T_{\rm snow} = 170$ K we again take a = 3 and b = -0.01. We solve equation (4) to find the surface temperature as a function of radius. The steady energy equation is

$$\sigma T_{\rm e}^4 = \frac{9}{8} \nu_{\rm g} \Sigma \Omega^2, \qquad (17)$$

which gives for the snow line

$$R_{\text{snow}} = 5.73 \, \alpha_{\text{m}}^{\prime \frac{2}{9}} T_{\text{snow}}^{\prime -\frac{67}{100}} M^{\prime \frac{1}{3}} \left[\frac{W(x)}{W(x_0)} \right]^{-\frac{1}{9}} \\ \times \exp\left\{ -\frac{5}{90} \left[W(x) - W(x_0) \right] \right\} \, \text{AU.} \quad (18)$$

With the approximation to the Lambert function given in equation (16) we find the simple approximation

$$R_{\rm snow} \approx 5.73 \, \left(\frac{M}{\rm M_{\odot}}\right)^{\frac{1}{3}} \left(\frac{\dot{M}}{10^{-8} \,\rm M_{\odot} \, yr^{-1}}\right)^{\frac{2}{9}} \left(\frac{T_{\rm snow}}{170 \,\rm K}\right)^{-\frac{4}{5}} \rm AU$$
(19)

The two solutions corresponding to equations (18) and (19) are shown in Fig. 2 for $M = 1 \,\mathrm{M}_{\odot}$ and $T_{\rm snow} = 170 \,\mathrm{K}$ (by the solid and short-dashed lines, respectively). As we can see, the agreement is excellent. Note that there is no $\alpha_{\rm m}$ dependence for this dead zone disc solution. The dead zone solution is also in good agreement with the numerical snow line evolution model presented in Martin & Livio (2012). For example, in the simulation, the infall accretion rate is $10^{-8} \,\mathrm{M}_{\odot} \,\mathrm{yr}^{-1}$ at a time of $7.6 \times 10^5 \,\mathrm{yr}$ and at this time the snow line radius is 5.83 AU (see their Fig. 1).

2.3 Transition Accretion Rate

As the accretion rate through the disc drops, it is possible for the dead zone to eventually be accreted on to the star. This situation may arise if the external ionisation sources are strong enough to ionise the entire disc, as it becomes depleted. If this happens, then the disc will transition from the dead zone solution described in Section 2.2 to the fully turbulent solution described in Section 2.1.

The inner parts of the disc are thermally ionised and the MRI operates out to the radius in the disc where the temperature drops below some critical value, $T_{\rm crit}$ (see Fig. 1). This is thought to be around 800 K (Umebayashi 1983). Farther out in the disc, the external sources (cosmic rays or X-rays from the central star) ionise only the surface layers so that the MRI operates in a layer with surface density $\Sigma_{\rm crit}$. The

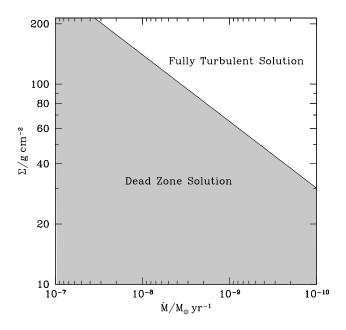


Figure 4. The surface density in the disc at the radius $R = R_{\rm crit}$ (which is where $T_{\rm c} = T_{\rm crit}$) as a function of the accretion rate through the disc. If $\Sigma_{\rm crit}$ is smaller, the dead zone solution exists (shaded region). If $\Sigma_{\rm crit}$ is larger, the disc is fully turbulent (unshaded region).

transition from the dead zone solution to the fully turbulent solution will occur when the surface density in the fully turbulent disc (at the radius where $T_{\rm c} = T_{\rm crit}$) drops below $\Sigma_{\rm crit}$. Once this occurs, the whole disc becomes fully MRI active.

The value of $\Sigma_{\rm crit}$ is not well determined. If cosmic rays are the dominant source of ionisation, $\Sigma_{\rm crit} \approx 200 \,{\rm g\,cm^{-2}}$ (Gammie 1996; Fromang et al. 2002). However, in the absence of cosmic rays, X-rays may be the dominant source and in this case the active layer surface density is much smaller (Matsumura & Pudritz 2003). The ionisation is further suppressed with the inclusion of effects such as ambipolar diffusion and the presence of dust and polycyclic aromatic hydrocarbons (Bai & Goodman 2009; Perez-Becker & Chiang 2011; Simon et al. 2013; Dzyurkevich et al. 2013). In order to explain the observed T Tauri accretion rates a value $\Sigma_{\rm crit} > 10 \,{\rm g\,cm^{-2}}$ is required (Perez-Becker & Chiang 2011). The radius where $T_{\rm c} = T_{\rm crit}$ was found by Martin & Lubow (2013) to be

$$R_{\rm crit} = 0.24 \, \alpha_{\rm m}^{\prime - \frac{2}{9}} M^{\prime \frac{1}{3}} \dot{M}^{\prime \frac{4}{9}} T_{\rm crit}^{\prime - \frac{14}{15}} \, {\rm AU}, \tag{20}$$

where $T'_{\rm crit} = T_{\rm crit}/800$ K. They solved the fully turbulent disc equations described in Section 2.1 but with an opacity law of $\kappa = 0.02 T_{\rm c}^{0.8}$ (Bell & Lin 1994; Bell et al. 1997), because the temperatures here are higher. In Fig. 4 we show the surface density of the fully MRI turbulent disc as a function of the accretion rate at $R_{\rm crit}$ with $\alpha_{\rm m} = 0.01$, $M = 1 \,{\rm M}_{\odot}$ and $T_{\rm crit} = 800$ K. If $\Sigma_{\rm crit}$ lies within the shaded region, the dead zone solution exists, whereas if $\Sigma_{\rm crit}$ lies in the unshaded region, the whole disc is MRI turbulent. If, for example, $\Sigma_{\rm crit} = 200 \,{\rm g \, cm^{-2}}$, then the dead zone will be accreted once the infall accretion rate drops to below $2.9 \times 10^{-8} \,{\rm M}_{\odot} \,{\rm yr}^{-1}$ and the disc will transition to the fully turbulent solution. However, if $\Sigma_{\rm crit} < 30 \,{\rm g}\,{\rm cm}^{-2}$, then the dead zone solution exists until the accretion rate drops to less than $10^{-10} \,{\rm M_{\odot}}\,{\rm yr}^{-1}$.

The total surface density at the snow line radius can be approximated by

$$\Sigma_{\rm snow} \approx 5571 \, \dot{M}'^{-\frac{1}{3}} T_{\rm snow}'^{\frac{5}{3}} \,{\rm g \, cm}^{-2}.$$
 (21)

This is the surface density for the self-gravitating disc solution given in equation (10), evaluated at a radius $R = R_{\rm snow}$ and temperature $T_c = T_{\rm snow}$ and where Q is related to the infall accretion rate through equation (13). The dependence on $\alpha_{\rm m}$ and M in the surface density cancels out. The surface density increases with decreasing accretion rate. The surface density for a high accretion rate of $\dot{M} = 10^{-7} \,{\rm M_{\odot} \, yr^{-1}}$ is 2758 g cm⁻². At the minimum, the surface density is at least an order of magnitude larger than the surface density in an active layer that is ionised by external sources (such as cosmic rays or X-rays). Thus, we were justified in neglecting the active layers in our self-gravitating dead zone solution in Section 2.2.

2.4 Stellar Irradiation

We have not included the effects of irradiation from the central star in our models. When there is a dead zone present, the irradiation will have little effect on the solution because the heating is dominated by that from self-gravitational turbulence. In the fully MRI turbulent solution, once the accretion rate becomes very low, $\leq 10^{-9.5} \,\mathrm{M_{\odot} yr^{-1}}$, the irradiation becomes dominant and the snow line radius is approximately constant (with accretion rate) at a value of around 2.2 AU (Garaud & Lin 2007). Similarly, Oka, Nakamoto & Ida (2011) found an increase with decreasing accretion rate for these low rates because the disc becomes optically thin as the accretion rate drops. Thus, the effect of including the irradiation would be to increase the snow line radius slightly for the smallest accretion rates.

2.5 Photoevaporation

Eventually the disc is thought to be dispersed by photoevaporation by the ultraviolet radiation from the central star (e.g. Hollenbach et al. 1994). The ionising radiation produces a wind at large radii (typically around 9 AU, Alexander, Clarke & Pringle 2006b) where the material becomes unbound. This process begins once the accretion rate drops to a few $10^{-10} \,\mathrm{M_{\odot} yr^{-1}}$, and the disc is thought to be photoevaporated on a short timescale of around $10^5 \,\mathrm{yr}$ (e.g Clarke, Gendrin & Sotomayor 2001; Alexander, Clarke & Pringle 2006a,b).

Because our disc models are in steady state, it would be hard to include such effects. However, qualitatively, photoevaporation would have a similar effect to that of decreasing the infall accretion rate. Provided that the dead zone exists until the disc is photoevaporated (this is true for $\Sigma_{\rm crit} \lesssim 50 {\rm g \, cm^{-2}}$, see Fig. 4), the dead zone solution will be appropriate for the entire disc lifetime (after the initial outburst phase). In this case, the dead zone model predicts that the snow line in the solar system reaches its current value of 2.7 AU at an infall accretion rate of $3.2 \times 10^{-10} {\rm M}_{\odot} {\rm yr}^{-1}$. In

order for the current snow line radius to be explained, the disc must be photoevaporated around this accretion rate.

3 DISCUSSION

The snow line has important implications for planet formation. It is thought that while gas giant planets form outside of the snow line, the rocky terrestrial planets form inside the snow line. The location of an asteroid belt (if one forms at all) may also be a direct consequence of the snow line. Giant planets form outside of the snow line thus preventing formation at and around the snow line and leaving an asteroid belt (Martin & Livio 2013). Knowing the location of the snow line may be important for future attempts to characterise the demographics of planets outside the snow line (such as the proposed WFIRST).

We have assumed that the surface density that is ionised by external sources is constant in radius. A more realistic way to find the dead zone may be with a critical magnetic Reynolds number (e.g. Matsumura & Pudritz 2003). However, the accretion rates produced by such models are too small to account for the observed T Tauri accretion rates (Martin et al. 2012a,b).

Shearing box simulations suggest that the turbulence in the MRI active surface layers may drive a small but non zero hydrodynamic turbulence in the dead zone (e.g Fleming & Stone 2003; Turner & Sano 2008; Simon, Armitage & Beckwith 2011). Providing that the turbulence is not strong enough for the disc to reach a steady state (which is unlikely for realistic disc parameters), the disc model presented here will not be significantly affected. A variation of turbulence with height in a snow line model has been previously considered (Kretke & Lin 2007, 2010). However, the turbulence they included in the dead zone was sufficiently high for a steady state and thus the snow line radius was not significantly different from that in the fully turbulent model.

There is an inner icy region within the dead zone predicted by our model. This is within the time dependent region of the disc. The inner edge of the icy region depends on the irradiation from the central star whereas the outer edge occurs where the disc first becomes self-gravitating. As material in the disc builds up, this radius moves inwards in time. As discussed in Martin & Livio (2012), this region could, in principle at least, allow for the formation of hot Jupiters, close to the star, without the need for significant migration. However, the evolution of the distribution of water within a disc with a dead zone should be investigated in future work to fully assess the validity of this scenario.

4 CONCLUSIONS

We have found an analytic expression for the radius of the snow line as a function of the infall accretion rate for a disc with a dead zone. This solution is appropriate for modelling the entire disc lifetime after the initial outbursting phase, up to the dispersal by photoevaporation, provided that the surface density in the MRI active surface layers that are ionised by cosmic rays or X-rays satisfies $\Sigma_{\rm crit} \lesssim 50 \,{\rm g\,cm^{-2}}$. Once the infall accretion rate drops to a few $10^{-10} \,{\rm M_{\odot}\,yr^{-1}}$,

6 R. G. Martin & M. Livio

the disc is dispersed by photoevaporation leaving the snow line at the radius where it is observed today, in the solar system at $2.7 \,\mathrm{AU}$.

With the dead zone model, unlike in the fully turbulent model, the snow line does not pass inside the orbital radius of the Earth. Thus, with this model the formation of our water devoid Earth is possible.

ACKNOWLEDGEMENTS

RGM's support was provided in part under contract with the California Institute of Technology (Caltech) funded by NASA through the Sagan Fellowship Program.

REFERENCES

- Abe Y., Ohtani E., Okuchi T., Righter K., Draker M., 2000, in Canup R. M., Righter K., eds, Origin of the Earth and Moon. Univ. Arizona Press, Tuscon, p. 413
- Alexander R. D., Clarke C. J., Pringle J. E., 2006a, MNRAS, 369, 216
- Alexander R. D., Clarke C. J., Pringle J. E., 2006b, MNRAS, 369, 229
- Armitage P. J., Livio M., Pringle J. E., 2001, MNRAS, 324, 705
- Bai X. -N., Goodman J. 2009, ApJ, 701, 737
- Bai X. -N., 2011, ApJ, 739, 50
- Balbus S. A., Hawley J. F., 1991, ApJ, 376, 214
- Bell K. R., Lin D. N. C., 1994, ApJ, 427, 987
- Bell K. R., Cassen P. M., Klahr H., Henning Th., 1997, ApJ, 486, 372
- Cannizzo J. K., 1993, ApJ, 419, 318
- Clarke C. J., Gendrin A., Sotomayor M., MNRAS, 328, 485
- Davis S. S., 2005, ApJ, 620, 994
- Dzyurkevich N., Turner N. J., Henning T., Kley W., 2013, arXiv:1301.1487
- Fromang S., Terquem C., Balbus S. A., 2002, MNRAS, 329, 18
- Fleming T., Stone J. M., 2003, ApJ, 585, 908
- Gammie C. F., 1996, ApJ, 457, 355
- Gammie C. F., Menou K., 1998, ApJ, 492, 75
- Garaud P., Lin D. N. C., 2007, ApJ, 654, 606
- Glassgold A. E., Najita J., Igea J., 2004, ApJ, 615, 972
- Hollenbach D., Johnstone D., Lizano S., Shu F., 1994, ApJ, 428,654
- Kennedy G. M., Kenyon S. J., 2008, ApJ, 673, 502
- Kennedy G. M., Kenyon S. J., Bromley B. C., 2006, ApJ, 650, L139
- Kretke K. A., Lin D. N. C., 2007, ApJ, 664, 55
- Kretke K. A., Lin D. N. C., 2010, ApJ, 721, 1585
- Lecar M., Podolak M., Sasselov D., Chiang E., 2006, ApJ, 640, 1115
- Lodato G., Rice W. K. M., 2004, MNRAS, 351, 630
- Martin R. G., Lubow S. H., 2011, ApJ, 740, L6
- Martin R. G., Lubow S. H., Livio M., Pringle J. E., 2012a, MN-RAS, 423, 2718
- Martin R. G., Lubow S. H., Livio M., Pringle J. E., 2012b, MN-RAS, 420, 3139
- Martin R. G., Livio M., 2012, MNRAS, 425, L6
- Martin R. G., Livio M., 2013, MNRAS, 428, L11
- Martin R. G., Lubow S. H., 2013, MNRAS, 432, 1616
- Matsumura, S., Pudritz, R. E. 2003, ApJ, 598, 645
- Min M., Dullemond C. P., Kama M., Dominik C., 2011, Icarus, 212, 416
- Morbidelli A., Chambers J., Lunine J. I., Petit J. M., Robert F., Valsecchi G. B., Cyr K. E., 2000, Meteoritics Planet. Sci., 35, 1309

- Oka A., Nakamoto T., Ida S., 2011, ApJ, 738, 141
- Paczynski B., 1978, AcA, 28, 91
- Perez-Becker D., Chiang E., 2011, ApJ, 727, 2
- Pringle J. E., 1981, ARA&A, 19, 137
- Pringle J. E., Verbunt F., Wade R. A., 1986, MNRAS, 221, 169
- Sasselov D. D., Lecar M., 2000, ApJ, 528, 995
- Shakura N. I., Sunyaev R. A., 1973, A&A, 24, 337
- Simon J. B., Armitage P. J., Beckwith K., ApJ, 743, 17
- Simon J. B., Bai X., Stone J. M., Armitage P. J., Beckwith K., 2013, ApJ, 764, 66
- Toomre A., 1964, ApJ, 139, 1217
- Turner N. J., Sano T., 2008, ApJ, 679, 131
- Umebayashi T., 1983, Progress Theor. Phys., 69, 480
- Zhu Z., Hartmann L., Gammie C., 2009, ApJ, 694, 1045
- Zhu Z., Hartmann L., Gammie C., 2010a, ApJ, 713, 1143
- Zhu Z., Hartmann L., Gammie C. F., Book L. G., Simon J. B., Engelhard E., 2010b, ApJ, 713, 1134