First-principles calculations of spin-triplet andreev reflection spectra at half-metallic ferromagnet/superconductor interface

Ling Tang

Department of Applied Physics, Zhejiang University of Technology, Hangzhou 310023, P. R. China

Combining the first-principles noncollinear calculations of scattering matrices with Andreev approximation, we investigated the spin-triplet Andreev reflection (AR) spectra for the interface between half-metallic ferromagnet Co_2MnSi and s-wave BCS superconductor Al with and without interfacial roughness, where the orientations of magnetic moments near the interface are randomly distributed. The calculated results show that the AR spectra have peak structures near zero bias for the clean interface with relative weak magnetic disorder. With increasing the degree of interfacial roughness or magnetic disorder, these subgap peaks of conductance spectra will be washed out. The results also show that the value of subgap conductance spectrum can be raised significantly by the magnetic disorder. Finally, our calculations reveal that the long-range spin-triplet AR in $Co_2MnSi/Al(001)$ interface can be enhanced by a small amount of interfacial roughness.

PACS numbers:

I. INTRODUCTION

In normal-metal/s-wave BCS superconductor heterostructure (NM/S), below the superconducting energy gap a spin up or down electron comes into NM/S interface will be reflected as a hole in the opposite spin subband, which is called spin-singlet Andreev reflection(AR) process¹ and this phenomenon has been well studied by the first-principles approach very recently.² If the NM is ferromagnet (F), the number of propagating states at the Fermi energy is different for majority and minority spin owing to the presence of exchange splitting. Therefore only a fraction of incident electron can be Andreev reflected and then the conductance of this spin-singlet AR is suppressed significantly.³ The most extreme case is the half-metallic ferromagnet (HF) with only one spin subband at Fermi level, thus the spin-singlet AR process will be totally prohibited in HF/S interface.

However, since the striking observation of Josephson current in S/HF/S junction has been reported,⁴ the spintriplet AR has attracted a great deal of attention in recent years.⁵⁻¹⁰ It is because that the exotic phenomena such as $0-\pi$ transitions in S/HF/S Josepson junction^{11,12} may have some potentially applications on superconducting quantum computing circuits. At HF/S interface, the spin-triplet AR means that the incident electrons undergo a spin-flip scattering and penetrate into BCS superconductor as Cooper pair, leaving a phase coherence hole in the same spin which can be survived at HF side. So the incident electrons and phase-coherently reflected holes (or vice verse) within the same spin subband can induce the spin-triplet superconducting correlation in HF. Further, these spin-triplet pairing is immune to the exchange splitting in the ferromagnet, which results in the long-range proximity effect¹² as well as the supercurrent across the S/HF/S heterostructure. In addition to all this, the spin-triplet AR induced by spin-flip scattering at HF/S also has been proposed to explain the experimental spin polarization (P) of HF deviated from its theoretical prediction P=100%.¹³

Up to now, the theoretical calculations about spintriplet AR generally deal with the interface properties by a simple delta-function potential barrier^{14–17} or scattering matrices coefficients with model parameters,¹⁸ where the complex Fermi surfaces and electronic band structure of real materials have not been considered vet. For realistic HF/S interface, it is argued that multichannel scattering theory of propagating states at Fermi surface should be taken into account for calculating AR conductance.¹⁹ Moreover, the symmetry of band states when matching wave-function between two bulk crystal has effect on transport properties of the interface, which can be large and should not be neglected.²⁰ Although the firstprinciples method has been applied to AR of Fe/Al interface with spin-flip,²¹ it is difficult to distinguish the spinsinglet and spin-triplet AR in normal F (with incomplete spin polarization), while in full HF there is only spintriplet AR. Therefore, the main purpose of this paper is to perform the first-principles density functional theory calculation without introducing any arbitrary parameters to study the spin-triplet AR conductance spectra in HF/S.

On the other hand, the well-known Heusler alloy Co_2MnSi belongs to HF and can be grown by sputtering techniques.²² It also can be well matched in the (001) direction with *s*-wave BCS superconductor Al by rotating 45°, which makes the $Co_2MnSi/Al(001)$ interface a good candidate for studying spin-triplet AR in details.

In this paper, we use the method which combined the scattering matrix approach^{23–25} with Andreev approximation²⁶ in the frame of Bogoliubov-de Gennes equations²⁷ to evaluate the spin-triplet AR conductance in Co₂MnSi/Al(001) interface with and without interfacial roughness. The spin-flip scattering process at HF/S required by spin-triplet AR is introduced by the disordered distribution of interfacial magnetic moments direction. Here the transmission and reflection matrices of magnetic noncollinear textured HF/S interface are calculated by first-principles scattering wave-function match-

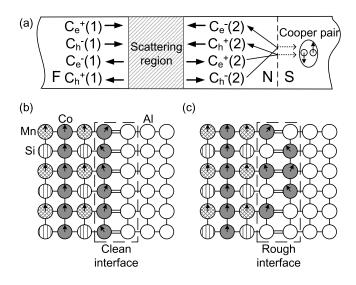


FIG. 1: (a) The sketch of the whole scattering problem. Region N is a fictitious layer of superconductor in its normal states. At the N/S interface, there is only AR process which connected the incident electron with reflected hole or vice versa leaving a Cooper pair in S. (b) Clean and (c) rough $Co_2MnSi/Al(001)$ interface model with CoCo/Al termination in scattering region respectively. The small arrows indicate the direction of magnetic moments and the disordered distribution of moments is only within the interfacial layers.

ing method.²³

Our results of AR conductance spectra show that for clean interface without roughness the relative weak disorder of interfacial magnetic moments can induced a conductance peak near zero bias. However, this subgap conductance peak structure will vanish as the degree of interfacial roughness or magnetic disorder increasing. In addition, our calculations also show that with increasing magnetic disorder the value of AR conductance spectrum can be remarkablely raised. Finally, our results demonstrate that a small amount of interfacial roughness can enhance the spin-triplet AR process.

II. METHOD

In order to investigate AR within scattering matrix framework, following Beenakker's model²⁶ we consider a general F/S junction with inserting a fictitious region N between F and S, which is composed of S in its normal state. The F/N interface with ideal F as left lead and ideal N as right lead constitute a well-defined scattering problem. Meanwhile, there is only AR at N/S interface owing to no potential difference at this interface. The sketch of the whole scattering problem including AR is shown in Fig. 1(a).

At the F/N interface, the incoming and outgoing scattering state coefficients for electrons and holes quasiparticles at excitation energy ε can be written as^{21,28}

$$\begin{pmatrix} C_{e}^{-}(1) \\ C_{e}^{+}(2) \\ C_{h}^{+}(1) \\ C_{h}^{-}(2) \end{pmatrix} = \begin{pmatrix} r_{11}^{e}(\varepsilon) & t_{12}^{e}(\varepsilon) & 0 & 0 \\ t_{21}^{e}(\varepsilon) & r_{22}^{e}(\varepsilon) & 0 & 0 \\ 0 & 0 & r_{11}^{h}(\varepsilon) & t_{12}^{h}(\varepsilon) \\ 0 & 0 & t_{21}^{h}(\varepsilon) & r_{22}^{h}(\varepsilon) \end{pmatrix} \begin{pmatrix} C_{e}^{+}(1) \\ C_{e}^{-}(2) \\ C_{h}^{-}(1) \\ C_{h}^{+}(2) \\ (1) \end{pmatrix}$$

where subscript 1 refers to F, 2 to N and + (-) denotes right or left going waves as shown in Fig. 1(a). The coefficient vectors $C_{e(h)}^{\pm}(i)$ (i = 1, 2) are amplitudes of propagating Bloch states of electron (hole) in the left lead F and right lead N. Here $r_{ij}^{e(h)}(\varepsilon)$ and $t_{ij}^{e(h)}(\varepsilon)$ (i, j = 1, 2)is reflection and transmission matrix of electron (hole) for F/N interface which is 2×2 block matrix in spin space. In our calculation the spin-flip scattering process originating from noncollinear magnetic moments distribution at F/N interface is just described by the off-diagonal scattering matrix elements in this spin space.

Moreover, these normal-state reflection and transmission matrix can be calculated by a two-steps procedure. First the effective single-electron potential for collinear F/N interface that obtained by density functional theory will serve as input to the second step. Secondly, in the rigid potential approximation the noncollinear transport coefficients can be evaluated using wave-function matching method.²³

Considering the right and left going quasiparticles in N region is connected by AR at N/S interface, the reflection matrix for the whole F/N/S system can be obtained by solving the above scattering equation Eq. (1). According to Beenakker's model,²⁶ we introduce Andreev approximation at N/S interface, i.e., $C_e^-(1) = \alpha C_h^-(1)e^{i\phi}$ and $C_h^+(1) = \alpha C_e^+(1)e^{-i\phi}$, where ϕ is phase of superconductor. The factor $\alpha = \exp[-i \arccos(\varepsilon/\Delta_0)]$ for $|\varepsilon| < \Delta_0$ and $\alpha = [\varepsilon - sgn(\varepsilon)\sqrt{\varepsilon^2 - \Delta_0^2}]/\Delta_0$ for $|\varepsilon| > \Delta_0$, where Δ_0 is s-wave superconductor pair potential at zero temperature. Therefore substituting the formula of Andreev approximation into Eq. (1), we can obtain the relationship of the incoming and reflected states only at F region, which determines the reflection matrix of whole F/N/S system. Namely,

$$R_{ee} = r_{11}^e(\varepsilon) + \alpha^2 t_{12}^e(\varepsilon) r_{22}^h(\varepsilon) \left[1 - \alpha^2 r_{22}^e(\varepsilon) r_{22}^h(\varepsilon)\right]^{-1} t_{21}^e(\varepsilon)$$
(2)

$$R_{he} = \alpha e^{-i\phi} t_{12}^h(\varepsilon) \left[1 - \alpha^2 r_{22}^e(\varepsilon) r_{22}^h(\varepsilon) \right]^{-1} t_{21}^e(\varepsilon)$$
(3)

So in the linear-response regime, the total conductance of F/S is

$$G_{\rm FS}\left(\varepsilon\right) = \frac{e^2}{h} \operatorname{Tr}\left(1 - R_{ee}R_{ee}^{\dagger} + R_{he}R_{he}^{\dagger}\right) \qquad (4)$$

and we define the spin-triplet AR conductance is

$$G_{\text{triplet}}(\varepsilon) \equiv \frac{e^2}{h} \text{Tr}(R_{he}^{\downarrow\downarrow} R_{he}^{\downarrow\downarrow\dagger} + R_{he}^{\uparrow\uparrow} R_{he}^{\uparrow\uparrow\dagger})$$
(5)

In order to study the character of subgap AR conductance spectrum, here we define the normalized conductance $g(V) \equiv [G_{\rm FS}(V) - G_{\rm FN}(0)]/G_{\rm FN}(0)$, where $G_{\rm FN}(0)$ is conductance when the superconductor in its normalstate and V is normalized bias defined as $V \equiv \varepsilon/\Delta_0$. Here the zero temperature pair potential is very small, e.g., $\Delta_0(\text{Al}) \approx 0.34 \text{ meV}.^{29}$ The difference of electronic structure within this tiny energy region can be ignored, so in our calculations the reflection and transmission matrices at excitation energy ε in Eq. (2) and (3) is approximately equal to the transport coefficients at Fermi level.

III. COMPUTATIONAL DETAILS

 Co_2MnSi is a representative compound of Heusler alloys, where the Co atoms form a simple cubic lattice while the Mn and Si atoms are situated the alternate body center positions. The experimental lattice constant of bulk Co_2MnSi is 10.68 [a.u.]³⁰ and the *s*-wave superconductor Al has fcc crystal structure with lattice constant 7.653 [a.u.].²⁹ So the fcc Al and Co_2MnSi lattice can be matched in (001) direction, by rotating 45° around (001) axis for fcc Al lattice. The mismatch of this heterostructure is about 1.3% and we keep the lattice constant of bulk Co_2MnSi unchanged and slightly compress the bulk Al lattice.

In our calculations, the atom sphere approximation $(\mathrm{ASA})^{31}$ is taken into account for obtaining electronic structure and conductance. These radius of spheres are determined by the crystal Hartree potential³² with filling up all the space. The atom spheres of the Co_2MnSi are chosen as r(Co) = 2.576 [a.u.] and r(Mn) = r(Si) =2.681 [a.u.]. Similarly, the radius of Al atom sphere is chosen as r(Al) = 2.951 [a.u.]. Due to the CoCo monolayer and MnSi monolayer stack alternately in the (001)direction, the $Co_2MnSi(001)$ has two kinds of terminations (CoCo and MnSi) adjacent to Al lead. The distance of these two ideal CoCo/Al and MnSi/Al interfaces can be determined as follows. From Fig. 1(b), one can see that the interfacial cubic unit cell consists of 0.5 Co (0.25Mn, 0.25Si) and 0.5 Al, where these Co (MnSi) and Al should fill up the space of the cubic with volume $V = d \times (a_{\rm Co_2MnSi}/2)^2$. Since we have chosen the radius of Co (MnSi) and Al, the interface distance between CoCo (MnSi) and Al monolayer d can be determined by the above formula. In addition, the other distance for Al-Al and Co-MnSi layers still maintain their bulk values.

The structural model for alloyed rough interface of CoCo/Al and MnSi/Al are constructed by a 5×5 lateral supercell which contains 50 interfacial Co atoms in CoCo/Al and 25 interfacial Mn atoms in MnSi/Al, where the lattice has no distortion but the interfacial atoms occupy the sites randomly and the possibility of occurrence is according to their concentrations x. As shown in Fig. 1(c), here we assume that Co (MnSi) and Al atoms diffuse into each other for one monolayer at interface, which can be denoted as $[Co_{1-x}Al_x|Co_xAl_{1-x}]$ or $[(MnSi)_{1-x}Al_x|(MnSi)_xAl_{1-x}]$. For MnSi/Al interface we also assumed that the Mn and Si have the same chance to diffuse into Al monolayer. Furthermore, in our rough

interface model the numbers of interfacial Co (MnSi) and Al atoms are equal to that of clean interface. Hence, for filling the interfacial space, we take the distance between CoCo (MnSi) and Al monolayer of rough interface as same as the values of clean interface.

In this paper, the effective single-electron potential of $Co_2MnSi/Al(001)$ interface is obtained from tightbinding linearized muffin-tin-orbital(TB-LMTO) surface Green function method with ASA approximation.^{33–35} For rough interface, the coherent potential approximation $(CPA)^{33,36,37}$ is used to deal with the alloved interfacial roughness. After performing self-consistent electronic structure calculation, we put the atomic sphere potentials into the corresponding sites for evaluating the AR conductance. Here the exchange-correlation potential is taken within local spin density approximation (LSDA) using von Barth-Hedin parametrization.³⁸ The electron is treated scalar-relativistically and the cutoff of orbital angular momentum of basis is $l_{\text{max}} = 2$, corresponding to *spd*-basis. The reciprocal lattice vectors of Brillouin zone (BZ) are each divided into NK=12 intervals for calculating the self-consistent electronic structure of interface. Meanwhile, the calculations of AR conductance are performed with a k_{\parallel} -mesh density equivalent to 2500 k_{\parallel} -mesh points in the 2D BZ of 1×1 lateral unit cell.

Here we assume that the spin-flip scattering, which is necessary for spin-triplet AR in full HF, only originates from the noncollinear random distribution of interfacial magnetic moments direction. Therefore the magnetic disorder in interfacial magnetic atoms is also simulated by 5×5 lateral supercell as the structural model for rough interface. For these interfacial magnetic atoms, the deviation angle between the local magnetic moment direction and the global quantum axis satisfy Gaussian random distribution, where the distribution width is $\Delta \theta$. In addition, the rigid potential approximation²³ has been employed here and the spin-orbit coupling is neglected in our noncollinear calculations.

IV. RESULTS AND DISCUSSION

In this section, we first examine the self-consistent calculated electronic structure of bulk Co₂MnSi as left lead and Co₂MnSi/Al(001) interface respectively. The resulting band structure along Γ -X direction and density of states (DOS) for bulk Co₂MnSi are shown in Fig. 2. The shape of DOS agrees well with the previous results reported in Ref.³⁹. The majority band is totally metallic and there is a semiconductor energy gap (~ 0.4 eV in agreement with Ref.⁴⁰) in minority spin. The Fermi level is inside the minority spin gap near the conduction band minimum, which indicates that the bulk Co₂MnSi is a full half-metallic ferromagnet and the current injected into Co₂MnSi/Al(001) interface from left lead has 100% spin polarization. Further, Fig. 3 shows the layer-resolved magnetic moments for CoCo- and MnSi-

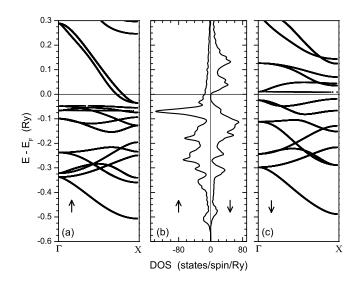


FIG. 2: The electronic structure of bulk Co_2MnSi . (a) and (c) The energy band along Γ -X direction for majority and minority channel respectively. (b) The spin-resolved density of states (per formula unit).

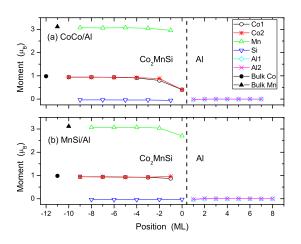


FIG. 3: The layer-resolved magnetic moments for (a) CoCoand (b) MnSi- terminated $Co_2MnSi/Al(001)$ interfaces without interfacial roughness. The magnetic moments of Co or Mn atoms have been suppressed at the interface and recover to their bulk values away about 4 [ML] from interface.

terminated $Co_2MnSi/Al(001)$ interfaces without interfacial roughness. It can be seen that the interfacial magnetic moments are suppressed due to the charge transfer between Co (Mn) and Al atoms. However, the magnetic moments of Co and Mn atoms can recover to their bulk values just about 4 [ML] away from interface. In addition, the results for rough $Co_2MnSi/Al(001)$ interface is similar to that of clean interface and have not been demonstrated here for simplicity.

Next we concentrate on the conductance spectra of $Co_2MnSi/Al(001)$ interface. Fig. 4 shows the normalized

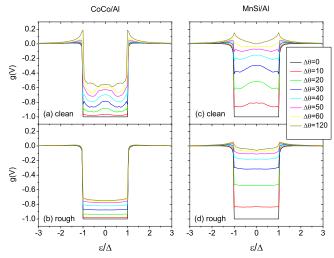


FIG. 4: The normalized conductance spectra for different degree of interfacial magnetic disorder ($\Delta \theta$). The interfacial alloy concentration of rough interface is 50%-50% (x = 0.5). For clean interface with $\Delta \theta < 60^{\circ}$, it is clear that the peak structure emerges near the zero bias. However, the larger amount of magnetic disorder ($\Delta \theta > 60^{\circ}$) or interfacial roughness can wash out this subgap conductance structure.

conductance spectra of Co₂MnSi/Al(001) interface for different $\Delta \theta$. In the case of $\Delta \theta = 0^{\circ}$ the conductance below the gap is exactly zero because the left lead Co₂MnSi only has majority spin band at the Fermi energy and the AR process is prohibited without spin-flip. Once there is spin-flip scattering created by the noncollinear random distribution of interfacial magnetic moments direction, a conductance peak structure will emerge gradually at zero bias as shown in Fig. 4(a) and (c). This zero bias conductance peak (ZBCP) has the largest relative height when $\Delta \theta \approx 30^\circ$ and will convert into a small zero bias conductance dip (ZBCD) with increasing $\Delta \theta$. The presence of ZBCP in our calculation can be attributed to the Fermi wave-vector mismatch between Co₂MnSi and Al combined with high spin polarization in ferromagnet, which has been predicted by the extend BTK theory in Ref.⁴¹. For $\Delta \theta > 60^{\circ}$ the above-mentioned ZBCP or ZBCD structure have both vanished and the subgap conductance becomes V shape. Moreover, Fig. 4(b) and (d) shows the conductance spectra of rough $Co_2MnSi/Al(001)$ with 50%-50% interfacial alloy concentration (x = 0.5). One can observe that the interfacial alloy roughness can also totally wash out the ZBCP structure for all $\Delta \theta$. Considering that these subgap conductance resonance peaks is sensitive to the phase of reflection coefficients, ^{42,43} so the disappearance of peak structure can be attributed to the random phase shift gained at $Co_2MnSi/Al(001)$ interface.

Now turning our attention to the value of normalized conductance below the gap, we can see that it increases with increasing $\Delta\theta$ as shown in Fig. 4. In general, the extend BTK theory^{44–46} is employed to fit this conduc-

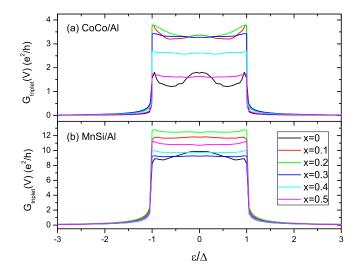


FIG. 5: The spin-triplet AR conductance spectra with $\Delta \theta = 30^{\circ}$ for different x. The conductance peak structure will vanish for the case of x > 0.2 due to the random of phase shift gained at interface.

tance spectrum of F/S with parameters including barrier strength Z, zero temperature gap Δ_0 and the spin polarization (P) of ferromagnet which is an important parameter in spintronics. However, although the ferromagnet is full half-metallic predicted by theories, the extracted spin polarization from point contact spectrum of HF/S will be less than 100% as long as the conductance around zero bias is not precisely zero.¹³ For example, it is found that the subgap conductance is nonzero in many pointcontact AR experiments of HF/S interface^{47–51}, which lead to the obtained P value ranging from 0.5 to 1. But introducing the spin-mixing parameter associated with spin-flip,¹³ one can well fit the conductance spectrum with P=100%. Similarly, our first-principles calculated results of $Co_2MnSi/Al(001)$ interface show that the spinflip induced by random distribution of interfacial magnetic moments direction also can reduce the extracted P value from spectrum, while the spin polarization of Co_2MnSi at Fermi level is still 100%.

Here let us take rough estimation of P using formula⁵² $G_{\rm FS}(0)/G_{\rm FN}(0) = 2(1-P)$, where $G_{\rm FN}(0)$ is the normalstate conductance and $G_{FS}(0)$ is AR conductance at zero bias. For rough Co₂MnSi/Al(001) with $\Delta\theta < 60^{\circ}$, as seen in Fig. 4(b) and (d), the extracted P ranges from 0.88 to 1 for CoCo/Al and 0.54 to 1 for MnSi/Al respectively. Comparing between the CoCo- and MnSiterminated interface, we see that the subgap normalized conductance as well as the estimated P of MnSi/Al is much larger than that of CoCo/Al, which is a consequence of the relative stronger spin-flip scattering induced by magnetic disorder at MnSi/Al. This is because that the magnetic moments of interfacial Mn atoms is larger than that of Co atoms and for the same deviation angle the atoms with lager magnetic moments can generate stronger spin-flip scattering. Furthermore, although

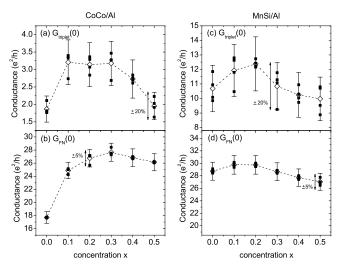


FIG. 6: The spin-triplet AR and normal-state conductance at zero bias as function of alloy concentration x. The hollow diamonds denote the average conductance values of different disorder configurations. The error bars indicate $\pm 20\%$ of average values in (a) and (c) and $\pm 5\%$ in (b) and (d). One can see that the spin-triplet AR has been enhanced by interfacial alloy roughness around x = 0.2, which is mainly owing to the increasing of transparency at interface.

it is lack of detailed information about the magnetic disorder in Co₂MnSi/Al(001), the distribution width $\Delta\theta$ in ferromagnet/nonmagnetic metal interface can be up to $40 \sim 70^{\circ}$ according to first-principles calculations.^{25,53} Therefore, our results imply that the interfacial magnetic disorder in point contact AR experiments can explain the extracted P deviated from theoretical value P=100%.

Finally, in order to study the dependence of spin-triplet AR on interfacial alloy concentration, we have calculated the spin-triplet AR using Eq. (5) with concentration from x = 0.1 to 0.5. Fig. 5 shows the spin-triplet AR conductance spectra with $\Delta \theta = 30^{\circ}$ for different x. When the concentration x < 0.2 the AR spectrum is similar to that of clean interface (x = 0) and once x is greater than 0.2 the conductance peak structure disappeared owing to the random of phase shift at Co₂MnSi/Al(001) interface.

Fig. 6 shows the zero bias spin-triplet AR conductance $G_{\rm triplet}(0)$ and normal-state conductance $G_{\rm FN}(0)$ at zero bias as function of x. In order to check the statistical error, the results given for different randomly generated disorder configuration are also shown in Fig. 6. One can see that the variation of sample to sample is larger for spin-triplet AR ($\sim \pm 20\%$) than for normal-state conductance ($< \pm 5\%$) due to the AR is more sensitive to the fluctuation of interfacial phase shift. It is noted that the expression of AR coefficient in Eq. (3) has the form like multiple beam interference, suggesting the AR conductance is more sensitive to the amplitude of normal-state scattering coefficients and phase coherence of the interface. As a consequence, the spread of spin-triplet AR is more pronounced than that of normal-state conductance.

Here as a coarse qualitative examination, next we only consider the average values of the calculated conductances. It can be seen that as the interfacial Al and Co (MnSi) atoms mixing with each other, the spintriplet AR will be enhanced and reach maximum around $x \approx 0.2$. When the interfacial alloy concentration x increases up to 0.5, the spin-triplet AR will go back to be around the value of clean interface. Further, in low concentration x the interfacial alloved atoms can be regard as the impurity at interface, such as Al atoms in CoCo (MnSi) monolaver. Hence, our results of AR conductance in $Co_2MnSi/Al(001)$ demonstrate that the impurity at interface can assist the spin-triplet AR process based on first-principles calculations, which agrees with the prediction in the recent theoretic investigation by model Hamiltonian.¹⁶

From Eq. (3) and (5) one can see that the spin-triplet AR conductance is evaluated by normal-state transmission and reflection coefficients, so the dependence of spintriplet AR on x is mainly dominated by the transparency of interface. As shown in Fig. 6, the normal-state and spin-triplet AR conductance has the similar tendency on x, but the relative range of variation is larger for spintriplet AR. With increasing x, the effect of interfacial alloy can smooth the potential step within the two layers adjacent to interface, hence the electronic structure mismatch between two leads is reduced, which results in lower normal-state reflection and resistance.²⁴ For example, in Fe/Cr interface it has been found the interfacial roughness can raise the conductance by three times.²⁰ On the other hand, with increasing the roughness the phase coherence of transport process will be destroyed. which generally suppress the conductance. So combining the two above-mentioned effects on AR conductance, it is reasonable that the spin-triplet AR will reach maximum at some interfacial alloy concentration x.

V. SUMMARY

In summary, in order to study the effect of interfacial magnetic disorder on spin-triplet AR spectra, we calcu-

6

lated the scattering matrices of $Co_2MnSi/Al(001)$ interface in normal-state by first-principles noncollinear transport calculation. Next, combining scattering theory with Andreev approximation, we obtained the spin-triplet AR spectra for clean and rough interface with different degree of interfacial magnetic disorder.

The calculated results show that there is a conductance peak below the superconducting energy gap near zero bias for clean interface with interfacial magnetic disorder. Once the fluctuation of magnetic moments directions is sufficient strong or the interface has a small amount of roughness, this subgap conductance peak structure will be smeared out. In addition, our calculations show that the value of subgap conductance will increase with increasing the interfacial magnetic disorder. Therefore we argue that the reduction of experimental spin polarization from observation of nonzero subgap conductance in HF is owing to interfacial magnetic disorder effect. Meanwhile, the spin polarization of bulk HF is still 100%. Moreover, we also found that for rough interface the spin-triplet AR conductance at zero bias has the maximum value with interfacial alloy concentration around $x \approx 0.2$, which suggests that the impurity at interface can enhance the spin-triplet AR process.

Acknowledgments

The authors acknowledge Prof. Ke Xia for suggesting the problem and Dr. Shuai Wang for useful discussion about the calculations. We are also grateful to: Ilja Turek for his TB-LMTO-SGF layer code; Anton Starikov for the TB-MTO code based upon sparse matrix techniques. This work is supported by the National Natural Science Foundation of China (Grants No. 11104247).

- ¹ A. F. Andreev, *Sov. Phys. JETP* **19** (1964) 1228.
- ² B. Wang, Y. D. Wei and J. Wang, *Phys. Rev. B* 86 (2012) 035414.
- ³ M. J. M. de Jong and C. W. J. Beenakker, *Phys. Rev. Lett.* 74 (1995) 1657.
- ⁴ R. S. Keizer, S. T. B. Goennenwein, T. M. Klapwijk, G. Miao, G. Xiao and A. Gupta, *Nature* **439** (2006) 825.
- ⁵ M. Eschrig and T. Löfwander, Nature Physics 4 (2008) 138.
- ⁶ Y. Asano, Y. Tanaka and A. A. Golubov, *Phys. Rev. Lett.* 98 (2007) 107002.
- ⁷ B. Béri, J. N. Kupferschmidt, C. W. J. Beenakker and P. W. Brouwer, *Phys. Rev. B* **79** (2009) 024517.

- ⁸ J. Linder, M. Cuoco and A. Sudbø, *Phys. Rev. B* **81** (2010) 174526.
- ⁹ K. Halterman and O. T. Valls, *Phys. Rev. B* **80** (2009) 104502.
- ¹⁰ Z. P. Niu and D. Y. Xing, *Phys. Rev. Lett.* **98** (2007) 057005.
- ¹¹ A. F. Volkov, F. S. Bergeret and K. B. Efetov, *Phys. Rev. Lett.* **90** (2003) 117006.
- ¹² F. S. Bergeret, A. F. Volkov and K. B. Efetov, *Rev. Mod. Phys.* **77** (2005) 1321.
- ¹³ T. Löfwander, R. Grein and M. Eschrig, *Phys. Rev. Lett.* **105** (2010) 207001.
- ¹⁴ J. N. Kupferschmidt and P. W. Brouwer, *Phys. Rev. B* 80

(2009) 214537.

- ¹⁵ J. N. Kupferschmidt and P. W. Brouwer, *Phys. Rev. B* 83 (2011) 014512.
- ¹⁶ F. B. Wilken and P. W. Brouwer, *Phys. Rev. B* 85 (2012) 134531.
- ¹⁷ M. Duckheim and P. W. Brouwer, *Phys. Rev. B* 83 (2011) 054513.
- ¹⁸ R. Grein, T. Löfwander, G. Metalidis and M. Eschrig, *Phys. Rev. B* **81** (2010) 094508.
- ¹⁹ K. Xia, P. J. Kelly, G. E. W. Bauer and I. Turek, *Phys. Rev. Lett.* **89** (2002) 166603.
- ²⁰ K. Xia, P. J. Kelly, G. E. W. Bauer, I. Turek, J. Kudrnovský and V. Drchal, *Phys. Rev. B* 63 (2001) 064407.
- ²¹ S. Wang, L. Tang and K. Xia, *Phys. Rev. B* **81** (2010) 094404.
- ²² T. Kubota, S. Tsunegi, M. Oogane, S. Mizukami, T. Miyazaki, H. Naganuma and Y. Ando, *Appl. Phys. Lett.* **94** (2009) 122504.
- ²³ S. Wang, Y. Xu and K. Xia, *Phys. Rev. B* **77** (2008) 184430.
- ²⁴ K. Xia, M. Zwierzycki, M. Talanana, P. J. Kelly and G. E. W. Bauer, *Phys. Rev. B* **73** (2006) 064420.
- ²⁵ L. Tang and S. Wang, *Mod. Phy. Lett. B* **22** (2008) 2553.
- ²⁶ C. W. J. Beenakker, *Rev. Mod. Phys.* **69** (1997) 731.
- ²⁷ P. G. de Gennes, Superconductivity of Metals and Alloys (Addison-Wesley, Reading, MA, 1966).
- ²⁸ F. Taddei, S. Sanvito and C. J. Lambert, J. Low. Temp. Phys **124** (2001) 305.
- ²⁹ Kittel, Introduction to solid state physics(7th) (John Wiley, Singapore, 1999).
- ³⁰ P. J. Webster, *J. Phys. Chem. Solids* **32** (1971) 1221.
- ³¹ O. K. Andersen, O. Jepsen and D. Glötzel, in Highlights in Condensed Matter Theory, ed. F. Bassani, F. Fumi, and M. P. Tosi (North-Holland, Amsterdam, 1985), p. 59.
- ³² S. Y. Savrasov and D. Y. Savrasov, *Phys. Rev. B* 46 (1992) 12181.
- ³³ I. Turek et al., Electronic Structure of Disordered Alloys, Surfaces and Interfaces (Kluwer, Dordrecht, 1997).
- ³⁴ O. K. Andersen and O. Jepsen, *Phys. Rev. Lett.* **53** (1984) 2571.

- ³⁵ O. K. Andersen, Z. Pawlowska and O. Jepsen, *Phys. Rev.* B **34** (1986) 5253.
- ³⁶ B. Velický, *Phys. Rev* **184** (1969) 614.
- ³⁷ Youqi Ke, Ke Xia and Hong Guo, *Phys. Rev. Lett.* **100** (2008) 166805.
- ³⁸ U. von Barth and L. Hedin, J. Phys. C 5 (1972) 1629.
- ³⁹ I. Turek and K. Carva, J. Phys.: Condens. Matter 19 (2007) 365203.
- ⁴⁰ S. Ishida, T. Masaki, S. Fujii and S. Asano, *Physica B* **239** (1997) 163.
- ⁴¹ I. Žutić and O. T. Valls, *Phys. Rev. B* **61** (2000) 1555.
- ⁴² A. Cottet and W. Belzig, *Phys. Rev. B* **72** (2005) 180503.
- ⁴³ A. Cottet and W. Belzig, *Phys. Rev. B* **77** (2008) 064517.
- ⁴⁴ G. E. Blonder, M. Tinkham and T. M. Klapwijk, *Phys. Rev. B* **25** (1982) 4515.
- ⁴⁵ P. Chalsani, S. K. Upadhyay, O. Ozatay and R. A. Buhrman, *Phys. Rev. B* **75** (2007) 094417.
- ⁴⁶ S. K. Upadhyay, A. Palanisami, R. N. Louie and R. A. Buhrman, *Phys. Rev. Lett.* 81 (1998) 3247.
- ⁴⁷ L. Bocklage, J. M. Scholtyssek, U. Merkt, and G. Meier, *J. Appl. Phys.* **101** (2007) 09J512.
- ⁴⁸ A. Rajanikanth, Y. K. Takahashi and K. Honoa, J. Appl. Phys. **101** (2007) 023901.
- ⁴⁹ L. Wang, K. Umemoto, R. M. Wentzcovitch, T. Y. Chen, C. L. Chien, J. G. Checkelsky, J. C. Eckert, E. D. Dahlberg and C. Leighton, *Phys. Rev. Lett.* **94** (2005) 056602.
- ⁵⁰ Y. Ji, G. J. Strijkers, F. Y. Yang, C. L. Chien, J. M. Byers, A. Anguelouch, G. Xiao and A. Gupta, *Phys. Rev. Lett.* 86 (2001) 5585.
- ⁵¹ A. Anguelouch, A. Gupta, G. Xiao, D. W. Abraham, Y. Ji, S. Ingvarsson and C. L. Chien, *Phys. Rev. B* **64** (2001) 180408(R).
- ⁵² R. J. Soulen, Jr., J. M. Byers, M. S. Osofsky, B. Nadgorny, T. Ambrose, S. F. Cheng, P. R. Broussard, C. T. Tanaka, J. Nowak, J. S. Moodera, A. Barry and J. M. D. Coey, *Science* **282** (1998) 85.
- ⁵³ A. B. Oparin, D. M. C. Nicholson, X. G. Zhang, W. H. Butler, W. A. Shelton, G. M. Stocks and Y. Wang, J. Appl. Phys. 85 (1999) 4548.