The shape of the $D \to K$ semileptonic form factor from full lattice QCD and V_{cs}

J. Koponen,^{1,*} C. T. H. Davies,^{1,†} G. C. Donald,¹ E. Follana,² G. P. Lepage,³ H. Na,⁴ and J. Shigemitsu⁵

(HPQCD collaboration)[‡]

¹SUPA, School of Physics and Astronomy, University of Glasgow, Glasgow, G12 8QQ, UK

²Departamento de Física Teórica, Universidad de Zaragoza, E-50009 Zaragoza, Spain

³Laboratory of Elementary-Particle Physics, Cornell University, Ithaca, New York 14853, USA

⁴ALCF, Argonne National Laboratory, Argonne, IL 60439, USA

⁵Physics Department, The Ohio State University, Columbus, Ohio 43210, USA

(Dated: June 4, 2018)

We present a new study of the form factors for $D \to K$ semileptonic decay from lattice QCD that allows us to compare the shape of the vector form factor to experiment and, for the first time, to extract V_{cs} using results from all experimental q^2 bins. The valence quarks are implemented with the Highly Improved Staggered Quark action on MILC configurations that include u, d and s sea quarks. The scalar and vector currents are nonperturbatively normalised and, using phased boundary conditions, we are able to cover the full q^2 range accessible to experiment. Our result is $V_{cs} = 0.963(5)_{\text{expt}}(14)_{\text{lattice}}$. We also demonstrate that the form factors are insensitive to whether the spectator quark is u/d or s, which has implications for other decay channels.

Introduction. The analysis of weak semileptonic decavs in which one meson changes into another and emits a W boson allows direct determination of elements of the critical Cabibbo-Kobayashi-Maskawa (CKM) matrix of the Standard Model. At the same time we can test details of meson internal structure that are complementary to the results obtained by comparing QCD predictions of the meson mass or leptonic decay constant to experiment. The information from QCD in semileptonic decay processes is parameterised by form factors that are functions of q^2 , the square of the 4-momentum transfer from the initial to the final meson. Accurate calculations of the form factors in lattice QCD allow the q^2 -dependence of the rate for such exclusive decays to be compared to experiment. The range of q^2 is from q^2_{max} where the daughter meson is at rest in the parent rest frame to $q^2 = 0$ where the daughter has maximum possible momentum in the opposite direction to the leptons from the virtual W. The appropriate CKM element is an overall factor in the comparison between lattice QCD and experiment and so can be determined. The accuracy achieved depends on the errors of the lattice QCD calculation but also the amount of experimental information that can be utilised in the comparison. Here, for the first time, we determine V_{cs} from $D \to K \ell \nu$ decays using all the experimental q^2 bins, rather than just the $q^2 \rightarrow 0$ limit or total rate [1-3].

 V_{cs} is the central element of the CKM matrix and a key one in tests of second row and second column unitarity. Unlike V_{cd} , which can be determined from neutrino and antineutrino interactions on the valence d quarks in nuclei, the only direct determination methods capable of percent level accuracy for V_{cs} are leptonic and semileptonic decays of charmed mesons. Here we obtain 1.5% accuracy for V_{cs} using semileptonic decays, the best result to date, combining experimental information from BaBar [4], Belle [5], BES [6] and CLEO [7]. This study also reveals the insensitivity of the charm semileptonic form factors to the mass of the spectator quark as it is varied between that of light and strange.

Lattice Calculation. For pseudoscalar to pseudoscalar meson decay only the vector piece of the weak current contributes. The vector form factor, f_+ , and the scalar form factor, f_0 , appear in the matrix element as:

$$\langle K|V^{\mu}|D\rangle = f_{+}^{D \to K}(q^{2}) \left[p_{D}^{\mu} + p_{K}^{\mu} - \frac{M_{D}^{2} - M_{K}^{2}}{q^{2}} q^{\mu} \right]$$

$$+ f_{0}^{D \to K}(q^{2}) \frac{M_{D}^{2} - M_{K}^{2}}{q^{2}} q^{\mu}.$$

$$(1)$$

with the kinematic relation $f_+(0) = f_0(0)$. It is $f_+(q^2)$ that determines the experimental rate (since the contribution of f_0 is suppressed by the lepton mass) and is the form factor we concentrate on here. We have:

$$\frac{d\Gamma(D \to K\ell\nu)}{dq^2} = \frac{G_F^2 |V_{cs}|^2}{24\pi^3} p^3 |f_+(q^2)|^2, \qquad (2)$$

where p is the 3-momentum of the K in the D rest-frame. We can separate f_0 and f_+ in Eq. 1 with a parallel calculation of f_0 from a scalar current matrix element. Using the partially conserved vector current (PCVC) relation $(\partial_{\mu}V_{\mu} = (m_c - m_s)S)$ we have [2]:

$$\langle K|S|D\rangle = f_0^{D \to K}(q^2) \frac{M_D^2 - M_K^2}{m_c - m_s},$$
 (3)

where m_c and m_s are the quark masses in lattice QCD.

We use the Highly Improved Staggered Quark (HISQ) action [8] for all the valence quarks. This action has very small discretisation errors, making it an excellent action for charm [9–11] as well as lighter quarks. We calculate HISQ quark propagators from a local random wall source on gluon field configurations generated by the MILC collaboration that include the effect of u, d and s

Set	r_1/a	$au_0m_l^{asq}$	$au_0m_s^{asq}$	$m_l/m_{s,phys}$	$L_s/a \times L_t/a$
1	2.647(3)		0.05	0.14	24×64
2	2.618(3)	0.01	0.05	0.29	20×64
3	3.699(3)	0.0062	0.031	0.24	28×96
Set	am_l^{hisq}	am_s^{hisq}	am_c^{hisq}	$n_{cfg} \times n_t$	Т
1	0.007	0.0489	0.622	$2099 \times 8(4)$	12, 15, 18
2	0.0142	0.0496	0.63	2259×8	12, 15, 18
3	0.008	0.0337	0.413	1911×4	16,19,20,23

TABLE I. Upper table: Ensembles (sets) of MILC configurations used here. Sea (asqtad) quark masses m_l^{asq} (l = u/d)and m_s^{asq} use the MILC convention where u_0 is the plaquette tadpole parameter. The lattice spacing is given in units of r_1 after 'smoothing' [12]. We use $r_1 = 0.3133(23)$ fm [14]. Sets 1 and 2 are 'coarse' $(a \approx 0.12 \text{ fm})$ and set 3, 'fine' $(a \approx 0.09 \text{ fm})$. The lattice size is given by $L_s^3 \times L_t$. Column 5 gives the sea light quark mass in units of the physical strange quark mass [10] - the physical value for this ratio is 0.036 [12]. Lower table: Valence l, s and c HISQ quark masses. The l quark mass is tuned so that the π mass is the same as that using the sea asqtad l quarks [15]. The s and c quark masses are tuned to the physical values [10]. We use n_t time sources on each of the n_{cfg} configurations. The final column lists the Tvalues used in the 3-pt correlators (see Fig. 1).

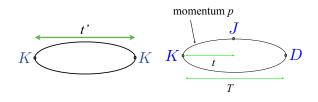


FIG. 1. 2-point (left) and 3-point (right) correlators.

sea quarks using the asqtad formalism [12]. Table I gives the parameters of the ensembles we use. By using multiple time sources on each configuration we generate very high statistics. The propagators are combined into meson correlation functions (2-point correlators) and correlation functions that allow for a D to K transition (3-point correlators). These are illustrated in Fig. 1. We also use multiple values for T, the time separation between the sources of the two mesons, so that our fits can map out fully the t and T dependence of the 3-pt correlators for improved accuracy. In our $D \to K$ 3-pt correlators we keep the D meson at rest but give the K meson a non-zero momentum by using a 'twisted' boundary condition [13] on the s quark propagator (see Fig. 1). This enables us to map out the range of q^2 values.

The 2-point and 3-point correlators are fit using Bayesian methods [16] that allow us to include the effect of excited states, both 'radial' excitations (n) and, because we are using staggered quarks, opposite parity mesons that give oscillating terms (o). We fit all the 2-point and 3-point correlators on a given ensemble at multiple momenta simultaneously to take account of cor-

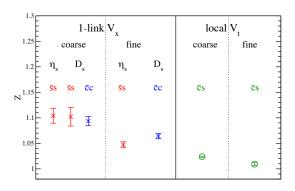


FIG. 2. Renormalization factors Z for 1-link (left) and local vector currents determined on coarse set 2 and fine set 3.

relations. The fit forms are:

$$C_{2pt}^{(P)} = \sum_{i_n, i_o} \{d_{i_n}^{(P)}\}^2 \operatorname{fn}(E_{i_n}^{(P)}, t') - \{\tilde{d}_{i_o}^{(P)}\}^2 \operatorname{fo}(\tilde{E}_{i_o}^{(P)}, t')$$

$$C_{3pt}^{P \to Q} = \sum_{i_n, j_n} d_{i_n}^{(P)} \operatorname{fn}(E_{i_n}^{(P)}, t) J_{i_n, j_n}^{n_n} d_{j_n}^{(Q)} \operatorname{fn}(E_{j_n}^{(Q)}, T - t)$$

$$- \sum_{i_n, j_o} d_{i_n}^{(P)} \operatorname{fn}(E_{i_n}^{(P)}, t) J_{i_n, j_o}^{n_o} \tilde{d}_{j_o}^{(Q)} \operatorname{fo}(\tilde{E}_{j_o}^{(Q)}, T - t)$$

$$+ (n \leftrightarrow o) \tag{4}$$

with:

$$fn(E,t) = e^{-Et} + e^{-E(L_t - t)}$$

$$fo(E,t) = (-1)^{t/a} fn(E,t)$$
(5)

Prior values and widths are taken as: ground-state, 2% width; splitting between ground-state and excited energies, 600 MeV with 50% width; splitting between ground-state and lowest oscillating state, 400 MeV for D and 350 MeV for K with 50% width; amplitudes, 0.01(1.0) for normal states and 0.01(0.5) for oscillating states; matrix elements, 0.01(2.0) for scalar currents and 0.01(1.0) for vector currents. We take the result from a 5 exponential fit; $\chi^2/\text{dof} < 1$ and results and errors are stable there.

 d_{i_n} in Eq. 4 give the amplitudes for creation/annihilation of the D/K mesons and J_{i_n,j_n} , the matrix elements of the vector/scalar current between D and K. By matching to a continuum correlator with a relativistic normalisation of states and allowing for a renormalisation of the lattice current we see that the matrix elements between the ground state mesons that we want to determine are given by:

$$\langle D|J|K\rangle = Z\sqrt{4E_0^{(D)}E_0^{(K)}}J_{0,0}^{nn}.$$
 (6)

The local scalar current that we use, when multiplied by the lattice quark mass, is absolutely normalised [2], i.e. $f_0(q^2)$ can be extracted from eqs. 3 and 6 setting Z = 1. For the vector case we use two different currents: a pointsplit spatial vector current (no gluon fields are included because we work in Coulomb gauge) and a local temporal vector current. The spatial vector current is readily normalised for the $\bar{c}\gamma_i c$ and $\bar{s}\gamma_i s$ cases by requiring that $Zf_{+}(0) = 1$. This is done in a calculation of the matrix element between two identical pseudoscalar mesons with the same non-zero momentum, achieved by giving a 'twist' to the spectator quark [13]. Fig. 2 shows the results of doing this on coarse set 2 and fine set 3. We see that the Z factor is the same, to within few % errors, for the s and c cases and is independent of the meson used at source and sink of the 3-point correlator. We have also checked that results are independent of the momentum of the spectator quark and the sea quark masses (comparing sets 1 and 2). We therefore take the Z factor for the 1-link spatial $\bar{c}\gamma_i s$ current to be that for the $\bar{c}\gamma_i c$ case. The local temporal vector $\bar{c}\gamma_0 s$ current is normalised by matching to the result for $f_0(q_{max}^2)$ that we obtain from the absolutely normalised scalar current. This is done for D_s decay to the $s\bar{s}$ pseudoscalar denoted η_s (an unphysical state because it is not allowed to decay in lattice QCD). These Z factors are also shown in Fig. 2.

Both the local scalar and the 1-link vector are 'tasteless' currents in staggered quark parlance and so the 3point correlator can be calculated between pseudoscalar mesons created using the local γ_5 (Goldstone) operator. The local temporal vector current has spin-taste $\gamma_0 \otimes \gamma_0$ and so, since tastes must cancel out in a 3-point correlator, it is used in a 3-point function between a charmed meson created with the local $\gamma_0 \gamma_5$ operator and a Goldstone light meson. Using a different operator for the $D_{(s)}$ produces negligible effect here because the mass difference induced by taste-changing effects is very small (less than 4 MeV on coarse lattices and 1 MeV on fine) ¹.

Results. Table II gives our raw results for f_+ and f_0 for $D \to K$ from combining (spatial) vector and scalar matrix elements, after renormalising the vector. To determine the functional shape of the form factors we transform to z-space where:

$$z = \frac{\sqrt{t_+ - q^2} - \sqrt{t_+ - t_0}}{\sqrt{t_+ - q^2} + \sqrt{t_+ - t_0}}, \quad t_\pm = (m_D \pm m_K)^2.$$
(7)

This maps the semi-leptonic region, $0 < q^2 < t_{-}$ to the interior of the unit circle, allowing for polynomial fits in z. We then fit the form factors to

$$f(q^2) = \frac{1}{P(q^2)\Phi(q^2)} \sum_{n=0}^{N} b_n z^n.$$
 (8)

To combine fits for f_+ and f_0 it is convenient for us to take $t_0 = 0$ (so that $q^2 = 0$ maps to z = 0) and to take the simplest form [17] for the product $P(q^2)\Phi(q^2)$, which

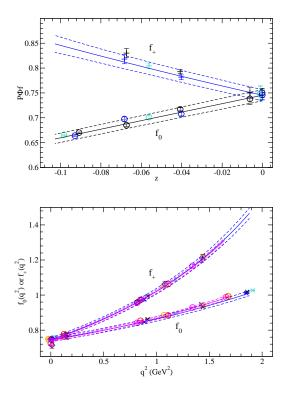


FIG. 3. Lattice results for f_+ and f_0 in (upper plot) z-space and (lower plot) q^2 -space. Upper plot shows $D \to K f_+$ (plus signs) and f_0 (circles); set 1 (light blue), set 2 (black) and set 3 (dark blue). Our fit (in the $a \to 0$ and $m_l \to m_{l,phys}$ limit) is shown with solid and dashed lines. The lower plot shows f_+ and f_0 for $D \to K$ (crosses) and $D_s \to \eta_s$ (circles for 1-link vector and diamonds for local temporal vector currents). The results from the z-space fits are plotted with lines - blue for $D \to K$ and pink for $D_s \to \eta_s$.

is $(1 - q^2/M_X^2)$ where M_X is the appropriate pole mass, $M_{D_*^*}$ for f_+ and $M_{D_{*0}^*}$ for f_0 .

Fig. 3 shows our results for $P\Phi \times f$ in z-space, where it is clear they have a very simple form. To obtain results in the continuum and physical light quark mass limits, we allow for dependence of the coefficients b_n in Eq. 8 on a and valence and sea m_l (using chiral parameter $\delta_l =$ $0.25m_l/m_{s,phys}$ from Table I) as:

$$b_n(a, m_l) = A_n \{ 1 + B_n a^2 + C_n a^4 + D_n \delta_l + E_n(\delta_l \ln[\delta_l] + F_n a^2 \delta_l) \}$$
(9)

Priors are taken as: A_0 : 0.750(75), A_n , n > 0: 0.0(2.0), B_n : 0.0(3), C_n : 0.0(1.0), D_n : 0.0(5), E_n , F_n : 0.0(1.0). We include coefficients up to n = 4, with a constraint on the n = 4 value [17]. Coefficients are independent for f_0 and f_+ except for the kinematic constraint that b_0 should be the same for both. From the fits we extract $b_{n,phys} = b_n (a = 0, m_l = m_{l,phys}).$

Our physical curve in z-space is converted back to q^2 space giving the lower plot of Fig. 3. We integrate the factor $p^3|f_+(q^2)|^2$ from Eq. 2 over the experimental bins in

¹ Taste-changing effects appear as an $\mathcal{O}(a^2)$ effect in the square of the mass for pseudoscalars. Differences in the mass itself are then suppressed by the mass for charmed mesons [8].

TABLE II. Results for form factors for $D \to K$ decay at 3 or 4 q^2 values per set corresponding to different K momenta.

Set	$q^2 a^2$	$f_+(q^2)$	$f_0(q^2)$	$q^2 a^2$	$f_{+}(q^{2})$	$f_0(q^2)$	q^2a^2	$f_+(q^2)$	$f_0(q^2)$	$q^2 a^2$	$f_0(q^2)$
1	0.010	0.755(13)	0.753(14)	0.43	1.090(8)	0.896(5)				0.69	1.027(2)
2	0.002	0.751(8)	0.751(9)	0.34	0.994(5)	0.862(3)	0.53	1.218(14)	0.932(3)	0.68	1.0186(15)
3	0.001	0.747(9)	0.746(9)	0.16	0.974(5)	0.847(5)	0.26	1.200(14)	0.948(6)	0.34	1.011(2)

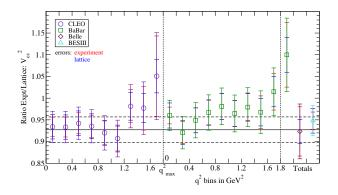


FIG. 4. Ratio of experimental to lattice results in each q^2 bin for $D^0 \to K^- \ell^+ \nu$, using CLEO [7] and BaBar [4] data. The last 3 bins are total rates for BaBar [4], Belle [5] and BESIII [6]. Error bars from experiment and from lattice QCD are marked separately on each point. The horizontal lines give our fitted result for V_{cs}^2 with its error.

 q^2 (the same for CLEO and BaBar) and can then make a bin-by-bin comparison, including the correlations between bins for lattice QCD and experiment. This comparison is shown in Fig. 4 in which we plot the ratio of experiment to lattice QCD for each bin, which is a value for $|V_{cs}|^2$ from that bin. We also show the result of fitting a weighted average over the bins to obtain a final value for $|V_{cs}|$. We use CLEO [7] and BaBar [4] binned data and BaBar, Belle [5] and BESIII [6] total rates for $D^0 \rightarrow K^$ to obtain $|V_{cs}| = 0.963(5)_{\text{expt}}(14)_{\text{lattice}}$. Different subsets of experimental results give consistent values; the error is smallest using all of them. For the binned data the experimental results are most accurate at low q^2 , the lattice QCD results, at high q^2 . The optimal bins for the combination are 1 to 6 ($q^2 = 0.1.2 \text{ GeV}^2$), see Fig. 4.

We can also compare the shape more accurately to experiment using a common z-space expansion. We take $t_0 = t_+(1 - (1 - t_-/t_+0)^{1/2})$ in Eq. 8 and a specific form for $P(q^2)\Phi(q^2)$ given in [7, 18]. Fig. 5 compares our results at the physical point for b_1/b_0 and b_2/b_0 to experiment for this case. The agreement is excellent.

Finally, we note that Fig. 3 shows both the $D \to K$ and $D_s \to \eta_s$ form factors as a function of q^2 . The two processes differ in their spectator quark - $D \to K$ has a u/d spectator and $D_s \to \eta_s$ an s - but their form factors agree to 2%. This was also found for $B_{(s)} \to D_{(s)}$ decays in [20] and is likely to be a generic feature of heavy quark decays. Model calculations give varying results [21, 22]

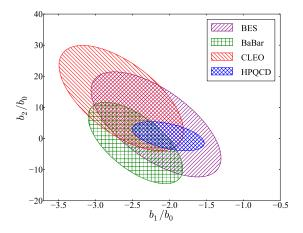


FIG. 5. 68% confidence limits on the shape parameter ratios b_1/b_0 and b_2/b_0 from a 3-parameter z-space fit to f_+ (Eq. 8 using $P\Phi$ and t_0 from [7]), for lattice QCD and experiment [4, 6, 7, 19]. BaBar parameters shown are from our fit to the binned correlated data. Our results are: $b_1/b_0 = -2.01(23)$, $b_2/b_0 = 0.75(2.5)$ and correlation, $\rho = -0.56$.

with $\mathcal{O}(10\%)$ effects possible.

Fig. 3 also demonstrates how small discretisation errors are with results from coarse and fine lattices lying on top of each other. A further check of this is a comparison of the $D_s \rightarrow \eta_s$ form factors from 1-link spatial and local temporal vector currents which also show no difference.

Conclusions. We have calculated the form factors for $D \to K$ semileptonic decay from full lattice QCD, and compared the shape of the vector form factor $f_+(q^2)$ to experiment across the full q^2 range. We extract V_{cs} for the first time using all q^2 bins. Our result is $V_{cs} = 0.963(5)_{\exp}(14)_{\text{lattice}}$, which improves the accuracy of our previous world's best determination [2] of V_{cs} by over 50%. At $q^2 = 0$ we obtain $f_+(0) = 0.745(11)$.

Our result for V_{cs} agrees with that from CKM matrix unitarity (0.97344(16) [23]) and gives separate tests of the second row and column that agree with unitarity to 3%. Combining the D_s leptonic decay rate with lattice QCD results for the D_s decay constant [10] yields a higher but consistent V_{cs} , for example $1.001(10)_{\text{latt}}(26)_{\text{expt}}$ using recent Belle results [24].

We see no difference between form factors for a s or u/d spectator quark to the $c \to s$ decay. This is also true for $c \to d$ decays comparing $D \to \pi \ell \nu$ and $D_s \to K \ell \nu$. These results will be discussed elsewhere.

Acknowledgements. We are grateful to MILC for the use of their gauge configurations and to Lawrence Gibbons for useful discussions. We used the Darwin Supercomputer as part of the DiRAC facility jointly funded by STFC, BIS and the Universities of Cambridge and Glasgow. This work was funded by STFC, the Royal Society and the Wolfson Foundation, MICINN, EU ITN StrongNet, NSF and DOE.

- * jonna.koponen@glasgow.ac.uk
- [†] christine.davies@glasgow.ac.uk
- [‡] http://www.physics.gla.ac.uk/HPQCD
- C. Aubin *et al.* (Fermilab Lattice Collaboration, MILC Collaboration, HPQCD Collaboration), Phys.Rev.Lett. 94, 011601 (2005), arXiv:hep-ph/0408306 [hep-ph]
- [2] H. Na, C. T. Davies, E. Follana, G. P. Lepage, and J. Shigemitsu (HPQCD Collaboration), Phys.Rev. D82, 114506 (2010), arXiv:1008.4562 [hep-lat]
- [3] S. Di Vita *et al.* (ETM Collaboration), PoS LAT2010 (2011), arXiv:1104.0869 [hep-lat]
- [4] B. Aubert *et al.* (BABAR Collaboration), Phys.Rev. D76, 052005 (2007), arXiv:0704.0020 [hep-ex]
- [5] L. Widhalm *et al.* (Belle Collaboration), Phys.Rev.Lett.
 97, 061804 (2006), arXiv:hep-ex/0604049 [hep-ex]
- [6] C. Liu (BES Collaboration), Proceedings of the 5th International Workshop on Charm Physics(2012), arXiv:1207.1171 [hep-ex]
- [7] D. Besson *et al.* (CLEO Collaboration), Phys.Rev. D80, 032005 (2009), arXiv:0906.2983 [hep-ex]
- [8] E. Follana *et al.* (HPQCD and UKQCD Collaborations), Phys.Rev. **D75**, 054502 (2007), arXiv:hep-lat/0610092 [hep-lat]
- [9] E. Follana, C. Davies, G. Lepage, and J. Shigemitsu (HPQCD and UKQCD Collaborations), Phys.Rev.Lett.

100, 062002 (2008), arXiv:0706.1726 [hep-lat]

- [10] C. Davies, C. McNeile, E. Follana, G. Lepage, H. Na, et al. (HPQCD Collaboration), Phys.Rev. D82, 114504 (2010), arXiv:1008.4018 [hep-lat]
- [11] G. Donald, C. Davies, R. Dowdall, E. Follana, K. Hornbostel, et al. (HPQCD Collaboration), Phys.Rev. D86, 094501 (2012), arXiv:1208.2855 [hep-lat]
- [12] A. Bazavov, D. Toussaint, C. Bernard, J. Laiho,
 C. DeTar, *et al.*, Rev.Mod.Phys. **82**, 1349 (2010),
 arXiv:0903.3598 [hep-lat]
- [13] D. Guadagnoli, F. Mescia, and S. Simula, Phys.Rev. D73, 114504 (2006), arXiv:hep-lat/0512020 [hep-lat]
- [14] C. Davies, E. Follana, I. Kendall, G. Lepage, and C. Mc-Neile (HPQCD Collaboration), Phys.Rev. D81, 034506 (2010), arXiv:0910.1229 [hep-lat]
- [15] C. Aubin, C. Bernard, C. DeTar, J. Osborn, S. Gottlieb, et al. (MILC Collaboration), Phys.Rev. D70, 094505 (2004), arXiv:hep-lat/0402030 [hep-lat]
- [16] G. P. Lepage *et al.*, Nucl. Phys. Proc. Suppl. **106**, 12 (2002), arXiv:hep-lat/0110175
- [17] C. Bourrely, I. Caprini, and L. Lellouch, Phys.Rev. D79, 013008 (2009), arXiv:0807.2722 [hep-ph]
- [18] R. J. Hill, Proceedings of FPCP 2006, 027(2006), arXiv:hep-ph/0606023 [hep-ph]
- [19] R. Briere and C. Liu (BES collaboration), private communication(2013)
- [20] J. A. Bailey, A. Bazavov, C. Bernard, C. Bouchard, C. DeTar, *et al.* (Fermilab Lattice and MILC Collaborations), Phys.Rev. **D85**, 114502 (2012), arXiv:1202.6346 [hep-lat]
- [21] J. D. Richman and P. R. Burchat, Rev.Mod.Phys. 67, 893 (1995), arXiv:hep-ph/9508250 [hep-ph]
- [22] D. Scora and N. Isgur, Phys.Rev. D52, 2783 (1995), arXiv:hep-ph/9503486 [hep-ph]
- [23] J. Beringer *et al.* (Particle Data Group), Phys. Rev. **D86**, 010001 (2012)
- [24] A. Zupanc (Belle Collaboration), Proceedings of the 5th International Workshop on Charm Physics(2012), arXiv:1212.3942 [hep-ex]