Multi-dimensional potential energy surfaces and non-axial octupole correlations in actinide and transfermium nuclei from relativistic mean field models

Bing-Nan Lu¹, Jie Zhao¹, En-Guang Zhao^{1,2}, Shan-Gui Zhou^{1,2}

¹State Key Laboratory of Theoretical Physics, Institute of Theoretical Physics, Chinese Academy of Sciences, Beijing 100190, China

²Center of Theoretical Nuclear Physics, National Laboratory of Heavy Ion Accelerator, Lanzhou 730000, China

E-mail: sgzhou@itp.ac.cn (Shan-Gui Zhou)

Abstract. We have developed multi-dimensional constrained covariant density functional theories (MDC-CDFT) for finite nuclei in which the shape degrees of freedom $\beta_{\lambda\mu}$ with even μ , e.g., β_{20} , β_{22} , β_{30} , β_{32} , β_{40} , etc., can be described simultaneously. The functional can be one of the following four forms: the meson exchange or point-coupling nucleon interactions combined with the non-linear or density-dependent couplings. For the pp channel, either the BCS approach or the Bogoliubov transformation is implemented. The MDC-CDFTs with the BCS approach for the pairing (in the following labelled as MDC-RMF models with RMF standing for "relativistic mean field") have been applied to investigate multi-dimensional potential energy surfaces and the non-axial octupole Y_{32} -correlations in N = 150 isotones. In this contribution we present briefly the formalism of MDC-RMF models and some results from these models. The potential energy surfaces with and without triaxial deformations are compared and it is found that the triaxiality plays an important role upon the second fission barriers of actinide nuclei. In the study of Y_{32} -correlations in N = 150 isotones, it is found that, for ²⁴⁸Cf and ²⁵⁰Fm, $\beta_{32} > 0.03$ and the energy is lowered by the β_{32} distortion by more than 300 keV; while for ²⁴⁶Cm and ²⁵²No, the pocket with respect to β_{32} is quite shallow.

1. Introduction

The shape of a nucleus can be described by the parametrization of the nuclear surface or the nucleon density distribution [1, 2]. One of the mostly used parametrizations is the multipole expansion with coefficients $\beta_{\lambda\mu}$'s; see Fig. 1 [3] for a schematic show of some typical nuclear shapes. Many shape degrees of freedom are important not only for the ground states or small amplitude collective motions, but also for large amplitude collective motions such as fission. The readers are referred to Ref. [4] for an overview. Here we simply mention that both the non-axial and the reflection symmetries should be broken in the study of nuclear ground state properties and potential energy surfaces.

We have developed multi-dimensional constrained covariant density functional theories (MDC-CDFT) by breaking the reflection and the axial symmetries simultaneously [3–7]. In these theories, the nuclear shape is assumed to be invariant under the reversion of x and y axes,

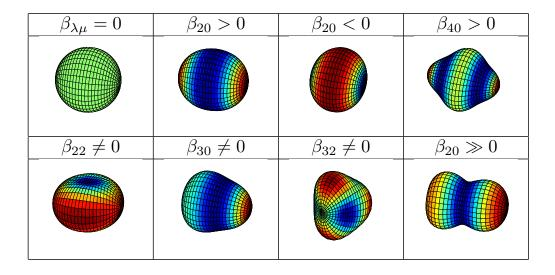


Figure 1. (Color online) A schematic show of some typical nuclear shapes. From left to right, the 1st row: (a) Sphere, (b) Prolate spheroid, (c) Oblate spheroid, (d) Hexadecapole shape, and the second row: (e) Triaxial ellipsoid, (f) Reflection symmetric octupole shape, (g) Tetrahedron, (h) Reflection asymmetric octupole shape with very large quadrupole deformation and large hexadecapole deformation. Taken from Ref. [3].

i.e., the intrinsic symmetry group is V_4 and all shape degrees of freedom $\beta_{\lambda\mu}$ with even μ , e.g., β_{20} , β_{22} , β_{30} , β_{32} , β_{40} , \cdots , are included self-consistently. The covariant density functional can be one of the following four forms: the meson exchange or point-coupling nucleon interactions combined with the non-linear or density-dependent couplings. For the pp channel, either the BCS approach or the Bogoliubov transformation is implemented. The MDC-CDFT with the BCS approach for the pairing is named as MDC-RMF and that with the Bogoliubov transformation as MDC-RHB [4]. In this contribution, we will present the formalism for MDC-RMF models and some results of actinide nuclei.

In Section 2, we give the formalism of MDC-RMF models briefly. The results for actinide nuclei are shown and discussed in Section 3. A summary is given in Section 4.

2. Formalism of MDC-RMF models

In this section, we briefly give the formalism of MDC-RMF models. More details can be found in Ref. [4]. The starting point of a RMF model with the non-linear point coupling interactions is the following Lagrangian [8–16],

$$\mathcal{L} = \psi \left(i \gamma_{\mu} \partial^{\mu} - M_B \right) \psi - \mathcal{L}_{\text{lin}} - \mathcal{L}_{\text{nl}} - \mathcal{L}_{\text{der}} - \mathcal{L}_{\text{cou}}, \tag{1}$$

where

$$\begin{aligned} \mathcal{L}_{\rm lin} &= \frac{1}{2} \alpha_S \rho_S^2 + \frac{1}{2} \alpha_V j_V^2 + \frac{1}{2} \alpha_{TS} \vec{\rho}_{TS}^2 + \frac{1}{2} \alpha_{TV} \vec{j}_{TV}^2, \\ \mathcal{L}_{\rm nl} &= \frac{1}{3} \beta_S \rho_S^3 + \frac{1}{4} \gamma_S \rho_S^4 + \frac{1}{4} \gamma_V \left[j_V^2 \right]^2, \\ \mathcal{L}_{\rm der} &= \frac{1}{2} \delta_S \left[\partial_\nu \rho_S \right]^2 + \frac{1}{2} \delta_V \left[\partial_\nu j_V^\mu \right]^2 + \frac{1}{2} \delta_{TS} \left[\partial_\nu \vec{\rho}_{TS} \right]^2 \end{aligned}$$

$$+\frac{1}{2}\delta_{TV} \left[\partial_{\nu} \vec{j}_{TV}\right]^{2}, \mathcal{L}_{cou} = \frac{1}{4}F^{\mu\nu}F_{\mu\nu} + e\frac{1-\tau_{3}}{2}A_{\mu}j_{V}^{\mu},$$
(2)

are the linear, non-linear, and derivative couplings and the Coulomb part, respectively. M_B is the nucleon mass, α_S , α_V , α_{TS} , α_{TV} , β_S , γ_S , γ_V , δ_S , δ_V , δ_{TS} , and δ_{TV} are coupling constants for different channels and e is the electric charge. ρ_S , $\vec{\rho}_{TS}$, j_V , and \vec{j}_{TV} are the iso-scalar density, iso-vector density, iso-scalar current, and iso-vector current, respectively.

Starting from the above Lagrangian and under several approximations, one can derive the Dirac equation for the nucleons,

$$\hat{h}\psi_i = \{\alpha \cdot \mathbf{p} + \beta[M_B + S(\mathbf{r})] + V(\mathbf{r})\}\psi_i = \epsilon_i\psi_i,\tag{3}$$

where the potentials $V(\mathbf{r})$ and $S(\mathbf{r})$ are calculated from the densities.

An axially deformed harmonic oscillator (ADHO) basis is adopted for solving the Dirac equation [3–7, 17–19]. Note that a RMF model with reflection asymmetry has been developed in a two-center HO basis [20]. The ADHO basis are defined as the eigen solutions of the Schrödinger equation with an ADHO potential,

$$\left[-\frac{\hbar^2}{2M_B}\nabla^2 + \frac{1}{2}M_B(\omega_\rho^2 \rho^2 + \omega_z^2 z^2)\right]\Phi_\alpha(\mathbf{r}\sigma) = E_\alpha\Phi_\alpha(\mathbf{r}\sigma), \qquad (4)$$

where ω_z and ω_ρ are the oscillator frequencies along and perpendicular to the z axis, respectively. These basis are also eigen functions of the z component of the angular momentum j_z with eigen values $K = m_l + m_s$. For any basis state $\Phi_\alpha(\mathbf{r}\sigma)$, the time reversal state is defined as $\Phi_{\bar{\alpha}}(\mathbf{r}\sigma) = \mathcal{T} \Phi_\alpha(\mathbf{r}\sigma)$, where $\mathcal{T} = i\sigma_y K$ is the time reversal operator and K is the complex conjugation. Apparently we have $K_{\bar{\alpha}} = -K_\alpha$ and $\pi_{\bar{\alpha}} = \pi_\alpha$ with $\pi = \pm 1$ being the parity. These basis form a complete set for expanding any two-component spinors. For a Dirac spinor with four components,

$$\psi_i(\mathbf{r}\sigma) = \begin{pmatrix} \sum_{\alpha} f_i^{\alpha} \Phi_{\alpha}(\mathbf{r}\sigma) \\ \sum_{\alpha} g_i^{\alpha} \Phi_{\alpha}(\mathbf{r}\sigma) \end{pmatrix},$$
(5)

where the sum runs over all the possible combination of the quantum numbers $\alpha = \{n_z, n_r, m_l, m_s\}$ and f_i^{α} and g_i^{α} are the expansion coefficients. In practical calculations, one should truncate the basis in an effective way.

In our model the nucleus is assumed to be symmetric under the V_4 group, that is, for all the potentials and densities we can do the Fourier series expansion,

$$f(\rho,\varphi,z) = f_0(\rho,z) \frac{1}{\sqrt{2\pi}} + \sum_{n=1}^{\infty} f_n(\rho,z) \frac{1}{\sqrt{\pi}} \cos(2n\varphi),$$
 (6)

where $f_0(\rho, z)$ and $f_n(\rho, z)$ are real functions of ρ and z. The formalism for calculating the Fourier components of the potentials and densities can be found in Ref. [4].

Either the BCS approach or the Bogoliubov transformation has been implemented in our model to take into account the pairing effects. For the pairing force, we can use a delta force or a separable finite-range pairing force [21–23].

To obtain a potential energy surface, i.e., the energy of a nucleus as a function of deformation parameters, we make multi-dimensional constraint calculations which are equivalent to adding external potentials during the iteration. A modified linear constraint method was included in our MDC-RMF calculations [3–7].

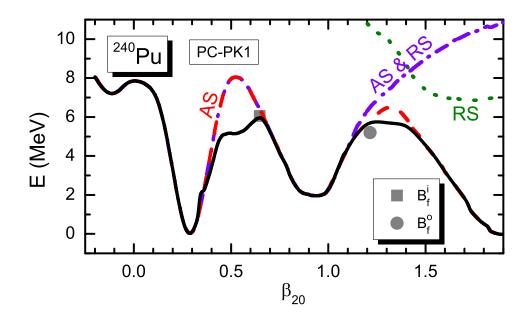


Figure 2. (Color online) Potential energy curve of ²⁴⁰Pu with various self-consistent symmetries imposed. The solid black curve represents the calculated fission path with V_4 symmetry imposed, the red dashed curve that with the axial symmetry (AS) imposed, the green dotted curve that with the reflection symmetry (RS) imposed, the violet dot-dashed line that with both symmetries (AS & RS) imposed. The empirical inner (outer) barrier height is taken from Ref. [24] and denoted by the grey square (circle). The energy is normalized with respect to the binding energy of the ground state. The parameter set used is PC-PK1. Taken from Ref. [5].

The total energy of a nucleus is obtained by substituting the densities into the expectation value of the Hamiltonian. The center of mass correction $E_{\rm c.m.}$ can be calculated either phenomenologically or microscopically, depending on the effective interactions. The intrinsic multipole moments are calculated from the vector densities by

$$Q_{\lambda\mu} = \int d^3 \mathbf{r} \rho_V(\mathbf{r}) r^{\lambda} Y_{\lambda\mu}(\Omega), \tag{7}$$

where $Y_{\lambda\mu}(\Omega)$ is the spherical harmonics.

3. Results and discussions

In Ref. [5], one- (1-d), two- (2-d), and three-dimensional (3-d) constraint calculations were made for the actinide nucleus ²⁴⁰Pu using the MDC-RMF models with the parameter set PC-PK1 [25, 26]. In Fig. 2 we show the 1-d potential energy curve from an oblate shape with β_{20} about -0.2 to the fission configuration with β_{20} beyond 2.0 which are obtained from calculations with different self-consistent symmetries imposed: The axial (AS) or triaxial (TS) symmetries combined with reflection symmetric (RS) or asymmetric cases. The importance of the triaxial deformation on the inner barrier [27, 28] and that of the octupole deformation on the outer barrier are clearly seen: The triaxial deformation reduces the inner barrier height by more than 2 MeV and results in a better agreement with the empirical value [24]; the RA shape is favored beyond the fission isomer and lowers very much the outer fission barrier. Besides these features, it was found for the first time that the outer barrier is also considerably lowered by about 1 MeV when the triaxial deformation is allowed. In addition, a better reproduction of the empirical

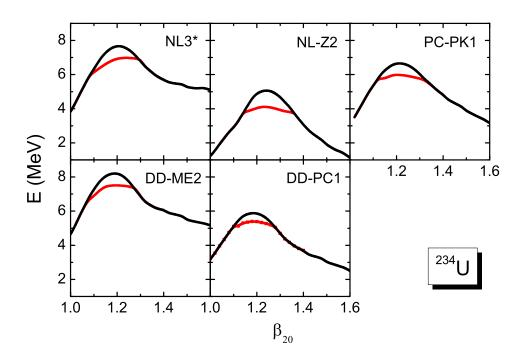


Figure 3. (Color online) Potential energy curves of ²³⁴U in the second barrier region calculated from MDC-RMF models with the NL3* [29, 30], NL-Z2 [31], PC-PK1 [25, 26], DD-ME2 [32], and DD-PC1 [33] parameter set, respectively. The reflection asymmetric shapes are allowed. The axial and non-axial symmetric results are denoted by black and red curves, respectively. Taken from Ref. [3].

barrier height can be seen for the outer barrier. It has been stressed that this feature can only be found when the axial and reflection symmetries are simultaneously broken [5].

In Ref. [5], it was also examined the parameter dependence of the influence of triaxiality on the second fission barrier and the lowering effect of the triaxiality on the second fission barrier was also observed when parameter sets other than PC-PK1 are used. In Fig. 3 we show the comparison of the potential energy curves of ²³⁴U in the second barrier region calculated from the MDC-RMF models with different parameter sets and Lagrangian forms, including mesonexchange ones NL3* [29, 30], NL-Z2 [31], DD-ME2 [32], and point-coupling ones PC-PK1 [25, 26] and DD-PC1 [33]. The results with and without triaxiality are both presented. From the figure we can see that, although the absolute values of the barriers differ a lot among these results, for all five parameter sets the second barriers are lowered by the triaxiality. The largest effect is around 1 MeV for NL-Z2 and the smallest one is around 300 keV for DD-PC1. Thus we conclude that the lowering effects of the triaxiality on the second barriers are parameter independent in the RMF models.

The self-consistent three-dimensional constraint calculations are very time-consuming. From the benchmark calculations for ²⁴⁰Pu, we learned many experiences about the important roles played by various shape degrees of freedom in different regions of the deformation space. For example, around the first fission barrier an actinide nucleus assumes triaxial and reflection symmetric shapes but around the second fission barrier both triaxial and octupole deformations are important [4]. These experiences are used in a systematic study of even-even actinide nuclei and the results were presented in Ref. [4]. Here in Fig. 4 we show the 1-d potential energy curves for even-even actinide nuclei from the fission isomer with $\beta_{20} = 1.0$ to the fission configuration with $\beta_{20} = 1.7$ calculated from the MDC-RMF model with the parameter set PC-

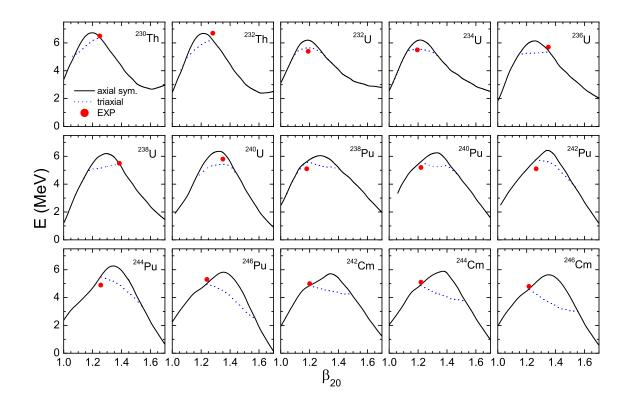


Figure 4. (Color online) Potential energy curves of even-even actinides nuclei in the second barrier regions calculated from the MDC-RMF model with the PC-PK1 parameter set [25, 26]. The reflection asymmetric shapes are allowed. The axial and non-axial symmetric results are denoted by solid and dotted curves, respectively. The binding energies are normalized with respect to the ground states. The empirical values are taken from Ref. [24] and denoted by full circles. Taken from Ref. [3].

PK1 [25, 26]. For comparison we present the results with and without the non-axial deformations. The reflection asymmetric shapes are allowed in both calculations. It was known that most of the outer barriers of the actinide nuclei are reflection asymmetric, which is consistent with the observed low-energy asymmetric fission fragments in this region. However, to estimate the fission barrier heights with an even higher accuracy, it is desirable to include also the effects of the non-axial deformations. From these potential energy curves it is clear that the non-axial deformations lower the outer barriers by around 0.5 to 1 MeV compared with the axial symmetric results. The empirical values of the fission barriers are also presented in the figure as full circles. Apparently, by including the triaxiality, the agreement between the theory and the experiment is improved.

In Ref. [6] the non-axial reflection-asymmetric β_{32} shape in some transfermium nuclei with N = 150, namely ²⁴⁶Cm, ²⁴⁸Cf, ²⁵⁰Fm, and ²⁵²No were investigated using the MDC-RMF model. In Fig. 5, we show potential energy curves for these N = 150 isotones. For ²⁴⁶Cm, the ground state deformation $\beta_{32} = 0.020$. The potential energy curve is rather flat around the minimum. We denote the energy difference between the ground state and the point with $\beta_{32} = 0$ by E_{depth} which measures the energy gain with respect to the β_{32} distortion. For ²⁴⁶Cm, E_{depth} is only 34 keV. For ²⁴⁸Cf, ²⁵⁰Fm, and ²⁵²No, the minima locate at $\beta_{32} = 0.037$, 0.034, and 0.025, respectively. The corresponding energy gain $E_{\text{depth}} = 0.351$, 0.328, and 0.104 MeV. As is discussed in Ref. [6], the occurrence of the non-axial occupole β_{32} correlations is mainly from

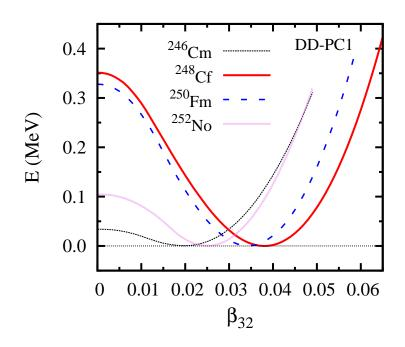


Figure 5. (Color online) The binding energy E (relative to the ground state) for N = 150 isotones ²⁴⁶Cm (dashed line), ²⁴⁸Cf (solid line), ²⁵⁰Fm (long-dashed line), and ²⁵²No (dotted line) as a function of the non-axial octupole deformation parameter β_{32} . Taken from Ref. [6].

a pair of neutron orbitals [734]9/2 ($\nu j_{15/2}$) and [622]5/2 ($\nu g_{9/2}$) which are close to the neutron Fermi surface and a pair of proton orbitals [521]3/2 ($\pi f_{7/2}$) and [633]7/2 ($\pi i_{13/2}$) which are close to the proton Fermi surface.

It may be hard to conclude that these nuclei have static non-axial octupole deformations from these results because the potential energy curve is flat around the minimum and E_{depth} is small [6]. However, the present calculations at least indicate a strong Y_{32} -correlation in these nuclei. Both the non-axial octupole parameter β_{32} and the energy gain E_{depth} reach maximal values at ²⁴⁸Cf in the four nuclei along the N = 150 isotonic chain. This is consistent with the analysis given in Refs. [34, 35] and the experimental observation that in ²⁴⁸Cf, the 2⁻ state is the lowest among these nuclei [36].

4. Summary

In this contribution we present the formalism and some applications of the multi-dimensional constrained relativistic mean field (MDC-RMF) models in which all shape degrees of freedom $\beta_{\lambda\mu}$ deformations with even μ are allowed. The potential energy surfaces (curves) of ²⁴⁰Pu and actinide nuclei with various symmetries are investigated. It is found that besides the octupole deformation, the triaxiality also plays an important role upon the second fission barriers. For most of even-even actinide nuclei, the triaxiality lowers the outer barrier by 0.5 ~ 1 MeV, accounting for about 10 ~ 20% of the barrier height. The non-axial reflection-asymmetric β_{32} shape in some transfermium nuclei with N = 150, namely ²⁴⁶Cm, ²⁴⁸Cf, ²⁵⁰Fm, and ²⁵²No are studied and rather strong non-axial octupole Y_{32} effects have been found in ²⁴⁸Cf and ²⁵⁰Fm which are both well deformed with large axial-quadrupole deformations, $\beta_{20} \approx 0.3$. We note that it is crucial to include the reflection asymmetric and non-axial shapes simultaneously for the study of potential energy surfaces and fission barriers of actinide nuclei and of nuclei in unknown mass regions such as superheavy nuclei.

Acknowledgement

This work has been supported by Major State Basic Research Development Program of China (Grant No. 2013CB834400), National Natural Science Foundation of China (Grant Nos. 11121403, 11175252, 11120101005, 11211120152, and 11275248), Knowledge Innovation Project of Chinese Academy of Sciences (Grant Nos. KJCX2- EW-N01 and KJCX2-YW-N32). The results described in this paper are obtained on the ScGrid of Supercomputing Center, Computer Network Information Center of Chinese Academy of Sciences.

References

- [1] Bohr A and Mottelson B R 1998 Nuclear Structure Vol I (World Scientific)
- [2] Ring P and Schuck P 1980 The Nuclear Many-Body Problem (Springer-Verlag Berlin, Heidelberg, and New York)
- [3] Lu B N 2012 Multi-dimensional constrained relativistic mean field theory and the potential energy surfaces and fission barriers of actinide nuclei Ph.D. thesis, Institute of Theoretical Physics, Chinese Academy of Sciences (in Chinese)
- [4] Lu B N, Zhao J, Zhao E G and Zhou S G 2013 (Preprint 1304.2513)
- [5] Lu B N, Zhao E G and Zhou S G 2012 Phys. Rev. C 85 011301(R)-5 (Preprint 1110.6769)
- [6] Zhao J, Lu B N, Zhao E G and Zhou S G 2012 Phys. Rev. C 86 057304-4 (Preprint 1209.6567)
- [7] Lu B N, Zhao J, Zhao E G and Zhou S G 2012 EPJ Web of Conferences 38 05003, Proceedings of the Int. Conf. on Nuclear Structure and Related Topics (NSRT12), Dubna, Russia, 2-7 July 2012 (Preprint 1303.0621)
- [8] Serot B D and Walecka J D 1986 Adv. Nucl. Phys. 16 1-327
- [9] Reinhard P G 1989 Rep. Prog. Phys. 52 439-514
- [10] Ring P 1996 Prog. Part. Nucl. Phys. 37 193-263
- [11] Vretenar D, Afanasjev A, Lalazissis G and Ring P 2005 Phys. Rep. 409 101-259
- [12] Meng J, Toki H, Zhou S G, Zhang S Q, Long W H and Geng L S 2006 Prog. Part. Nucl. Phys. 57 470–563 (Preprint nucl-th/0508020)
- [13] Paar N, Vretenar D and Colo G 2007 Rep. Prog. Phys. 70 691–793
- [14] Niksic T, Vretenar D and Ring P 2011 Prog. Part. Nucl. Phys. 66 519-548
- [15] Prassa V, Niksic T, Lalazissis G A and Vretenar D 2012 Phys. Rev. C 86 024317-12
- [16] Meng J, Peng J, Zhang S Q and Zhao P W 2013 Frontiers of Physics 8 55-79
- [17] Lu B N, Zhao E G and Zhou S G 2011 Phys. Rev. C 84 014328-10 (Preprint 1104.4638)
- [18] Gambhir Y K, Ring P and Thimet A 1990 Ann. Phys. 198 132-179
- [19] Ring P, Gambhir Y K and Lalazissis G A 1997 Comput. Phys. Commun. 105 77-97
- [20] Geng L S, Meng J and Toki H 2007 Chin. Phys. Lett. 24 1865-1868
- [21] Tian Y, Ma Z and Ring P 2009 Phys. Lett. B 676 44–50
- [22] Tian Y, Ma Z and Ring P 2009 Phys. Rev. C 80 024313-7
- [23] Niksic T, Ring P, Vretenar D, Tian Y and Ma Z 2010 Phys. Rev. C 81 054318–12
- [24] Capote R, Herman M, Oblozinsky P, Young P, Goriely S, Belgya T, Ignatyuk A, Koning A, Hilaire S, Plujko V, Avrigeanu M, Bersillon O, Chadwick M, Fukahori T, Ge Z, Han Y, Kailas S, Kopecky J, Maslov V, Reffo G, Sin M, Soukhovitskii E and Talou P 2009 Nucl. Data Sheets 110 3107–3214
- [25] Zhao P W, Li Z P, Yao J M and Meng J 2010 Phys. Rev. C 82 054319-14
- [26] Zhao P W, Song L S, Sun B, Geissel H and Meng J 2012 Phys. Rev. C 86 064324-6
- [27] Abusara H, Afanasjev A V and Ring P 2010 Phys. Rev. C 82 044303-11
- [28] Afanasjev A V 2013 Proceedings of Fifth International Conference on Fission and Properties of Neutron-rich Nuclei, November 4-10, 2012, Sanibel Island, USA (*Preprint* 1303.1206)
- [29] Lalazissis G A, Konig J and Ring P 1997 Phys. Rev. C 55 540-543
- [30] Lalazissis G A, Karatzikos S, Fossion R, Arteaga D P, Afanasjev A V and Ring P 2009 Phys. Lett. B 671 36–41
- [31] Bender M, Rutz K, Reinhard P G, Maruhn J A and Greiner W 1999 Phys. Rev. C 60 034304–20
- [32] Lalazissis G A, Niksic T, Vretenar D and Ring P 2005 Phys. Rev. C 71 024312–10
- [33] Niksic T, Vretenar D and Ring P 2008 Phys. Rev. C 78 034318-19
- $[34]\,$ Chen Y S, Sun Y and Gao Z C 2008 Phys. Rev. C 77 061305(R)–5
- [35] Jolos R V, Malov L A, Shirikova N Y and Sushkov A V 2011 J. Phys. G: Nucl. Part. Phys. 38 115103
- [36] Robinson A P, Khoo T L, Ahmad I, Tandel S K, Kondev F G, Nakatsukasa T, Seweryniak D, Asai M, Back B B, Carpenter M P, Chowdhury P, Davids C N, Eeckhaudt S, Greene J P, Greenlees P T, Gros S, Heinz A, Herzberg R D, Janssens R V F, Jones G D, Lauritsen T, Lister C J, Peterson D, Qian J, Tandel U S, Wang X and Zhu S 2008 Phys. Rev. C 78 034308–6