# Waveless ships in the low speed limit: Results for multi-cornered hulls

## PHILIPPE H. TRINH<sup>1,2</sup> AND S. JONATHAN CHAPMAN<sup>2</sup>

<sup>1</sup>Program in Applied and Computational Mathematics, Princeton University, Washington Road, Princeton, NJ, 08544, USA <sup>2</sup>Oxford Centre for Industrial and Applied Mathematics, Mathematical Institute, 24-29 St. Giles', Oxford, Oxfordshire, OX1 3LB, UK

(Received — and in revised form —)

In the low-speed limit, a blunt ship modeled as two-dimensional semi-infinite body with a single corner can never be made waveless. This was the conclusion of the previous part of our work in Trinh et al. (2011), which focused on the Dagan & Tulin (1972) model of ship waves in the low speed limit. In this accompanying paper, we continue our investigations with the study of more general, piecewise-linear, or multi-cornered ships. The low-speed or low-Froude limit, coupled with techniques in exponential asymptotics allows us to derive explicit formulae relating the geometry of the hull to the form of the waves. Configurations with closely spaced corners present a non-trivial extension of the theory, and we present the general methodology for their study. Lastly, numerical computations of the nonlinear ship-wave problem are presented in order to confirm the analytical predictions.

**Key Words:** surface gravity waves, wave-structure interactions

## 1. Introduction

The investigations in this paper are focused on the analysis of the low-speed, or low-Froude<sup>†</sup>, wave models proposed by Dagan & Tulin (1969, 1972), in which blunt-bodied ships are studied in the context of potential flow and asymptotic expansions in powers of the Froude number. As a particularly interesting case that draws our attention, we recall the work of Farrow & Tuck (1995), who showed that by attaching a bulbous-like obstruction to an otherwise rectangular ship's stern, one could produce a dramatic effect on the production of transverse waves. As they reported in their paper:

At this [Froude number], a rectangular stern generates waves with steepness 0.0855, whereas the stern with the downward-pointing bulb [...] yields waves with steepness 0.0119. It is clear that the addition of the downward-pointing bulb has had a dramatic effect on the downstream wave steepness, reducing it by a factor of 7.2, although it has still not eliminated the waves entirely.

Our goal is to give an analytical criterion that explains why this phenomenon occurs; that is to say, what distinguishes the two ships, one with a bulb and one without a bulb, in the context of the 'slow-ship' approximation? The advantage of the slow-ship potential-flow approximation, is that allows us to directly relate the generation of waves to the shape of the ship's hull without the need for numerical simulations.

† The Froude (draft) number represents the ratio between inertial and gravitational forces.

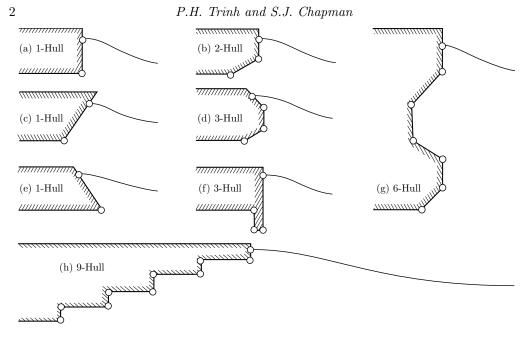


FIGURE 1. Are any of these ships waveless? In all cases, the flow is from left to right and nodes indicate singularities in the analytic continuation.

In addition to addressing the Farrow & Tuck (1995) issue, we are also interested in a more general question: in the low-speed limit, when a blunt ship is modeled as a two-dimensional semi-infinite body, can it ever be made waveless? These waveless or wave-minimisation questions in the context of the Dagan & Tulin (1972) approximation were studied by Vanden-Broeck & Tuck (1977), Vanden-Broeck et al. (1978), Madurasinghe & Tuck (1986), and Tuck (1991a,b) for ship hulls of varying geometries, and we are interested in continuing their line of inquiry.

In the previous part of our work (Trinh et al. 2011), we demonstrated that piecewise-linear hulls with a single, submerged corner can never be made waveless†. For the case of piecewise-linear hulls with multiple corners, the answer to this question is not as clear. For example, are any of the eight hulls presented in Figure 1 waveless? If not, then which ones produce the smallest waves? For the case of potential flow over a submerged obstruction, waveless configurations are certainly possible, as was demonstrated by Lustri et al. (2012) and Hocking et al. (2012), but the same question for surface-piercing ships of general form remains open. Certainly, there are notable difficulties in studying this problem. For example, waveless ships were proposed by Tuck & Vanden-Broeck (1984) and Madurasinghe & Tuck (1986), but these were later refuted in the more comprehensive numerical study by Farrow & Tuck (1995), in which they showed that

The free surface would at first sight appear to be waveless, but on closer examination of the numerical data, there are very small waves present and they have a steepness of  $1.5 \times 10^{-3}$ 

in reference to the bulbous hull in Tuck & Vanden-Broeck (1984). Our desire, then, is to study these issues in terms of the low-Froude asymptotic expansions.

† Consequently, a free surface that attaches to a single-cornered bow at a stagnation point is not possible within the Dagan & Tulin (1972) model.

Having progressed through the theory of Trinh et al. (2011), we know that at low Froude numbers, the waves generated by a ship become exponentially small and are thus invisible to a regular asymptotic expansion. The ineffectiveness of traditional asymptotics in capturing the low-speed limit was first remarked by Ogilvie (1968, 1970) and later termed the Low-Speed Paradox. Techniques in exponential asymptotics (Boyd 1998) allow us to demonstrate the fact that these hidden waves are switched-on when the regular expansion is continued across critical curves (Stokes lines) in the complex plane; this process is known as the Stokes Phenomenon. Most important, however, is the valuable insight that these approximations give: an explicit formula that relates the shape of an arbitrary hull with its resultant waves. The question of wavelessness in the low-Froude limit is then simplified to examining whether the sum of the Stokes line contributions can ever be zero in regions far from the ship.

The requisite background in exponential asymptotics can be found in Trinh  $et\ al.$  (2011). The techniques we apply are based on the use of a factorial over power ansatz to capture the divergence of the asymptotic expansions, then optimal truncation and Stokes line smoothing to relate the late-order terms to the exponentially small waves [see for example, papers by Olde Daalhuis  $et\ al.$  (1995), Chapman  $et\ al.$  (1998), and Trinh (2010a)]. Our paper also parallels the works of Chapman & Vanden-Broeck (2002, 2006) and Trinh & Chapman (2013a,b) on the application of exponential asymptotics to the study of gravity or capillary waves produced by flow over a submerged object.

## 1.1. The role of low-Froude approximations and an outline of the paper

It is important for us to mention that the low-Froude model of Dagan & Tulin (1972) is indeed a very *idealised* approximation for understanding the production of ship waves. Real stern and bow flows are very complex, and viscosity, turbulence, and necklace vorticies can all play an important role in the production of waves. We refer the reader to, for example, some of the numerical simulations of Grosenbaugh & Yeung (1989) and Yeung & Ananthakrishnan (1997) that demonstrate some of the complex dynamics that arise in ship flows once, for example, vorticity and viscosity are included. In §6 of this paper, we shall return to discuss the caveats of the low-speed approximation.

Ultimately, we are interested in obtaining analytical intuition about the connection between the ship's hull and the waves produced. The more usual routes towards analytical solutions assumes an asymptotically small geometry, which leads to the 'thin-ship', 'flat-ship' or 'streamline-ship' approximations; in such regimes, a waveless ship is impossible (see for example, Kotik & Newman 1964 and Krein in Kostyukov 1968), but these theories say very little about the case of non-thin ships. Other examples of ship wave models can be studied, including the Kelvin-Neumann formulation in which the free surface condition is linearised about a steady uniform stream annd the boundary condition on the ship's hull is satisfied exactly, but generally these problems do require a degree of numerical computation. A discussion of such problems can be found in the book by Kuznetsov et al. (2002) and the review and discussion by Newman et al. (1991) (see e.g. Pagani & Pierotti 2004 for more recent work on rigorous results applicable to non-slender geometries). We finally refer readers to the reviews by Tuck (1991a) and Tulin (2005) for a summary of the role played by low-Froude approximations, particularly in connection with problems in which we require asymptotic solutions that preserve the nonlinearity of the geometry.

The paper will proceed as follows. First, the mathematical formulation of the ship-wave problem is briefly recapitulated in §2. This is followed by the asymptotic analysis of the low-Froude problem in §3, which culminates with the derivation of explicit expressions for the wake of an arbitrary multi-cornered ship. From these analytical results, we explain

why certain classes of multi-cornered ships can never be made waveless in §4, then in §5, these theoretical results are vindicated by comparisons with numerical computations.

#### 2. Mathematical formulation

Consider steady, incompressible, irrotational, inviscid flow in the presence of gravity, past the semi-infinite body shown in Figure 2, which consists of a flat bottom and a piecewise linear front face. There is a uniform stream of speed U as  $x \to -\infty$ , and we assume that the flow attaches to stern† at a stagnation point, x = 0 and y = 0.

The dimensional problem can be reposed in terms of a non-dimensional boundary-integral formulation in the potential  $(\phi, \psi)$ -plane. The unknowns are the fluid speed  $q = q(\phi, \psi)$ , and streamline angles,  $\theta = \theta(\phi, \psi)$ , measured from the positive x-axis. The body and free-surface are given by the streamline  $\psi = 0$ , and we assume the free-surface  $(\phi > 0)$  attaches to the hull  $(\phi < 0)$  at  $\phi = 0$ . The free-surface, with  $\psi = 0$ , is then obtained by solving a boundary-integral equation, coupled with Bernoulli's condition:

$$\log q = \frac{1}{\pi} \int_{-\infty}^{\infty} \frac{\theta(\varphi)}{\varphi - \phi} \, d\varphi \tag{2.1a}$$

$$\epsilon q^2 \frac{dq}{d\phi} = -\sin\theta,\tag{2.1b}$$

where  $\epsilon = U^3/gK$  is related to the square of the Froude draft number with upstream flow U, and K is defined by  $K = \sum_{i=1}^{N} K_i$ , where N is the number of corners and  $\phi_i^* = -K_i$  is the dimensional value of the potential at each of the corners. In this way, if  $\phi = a_i$  for  $1 \leq i \leq N$  denotes the value of the potential at the corners in the non-dimensionalised problem, we have the property that  $\sum_{i=1}^{N} a_i = 1$ . The derivation of (2.1) can be found in Trinh *et al.* (2011), and the only difference is the choice of scaling for the Froude number.

We shall refer to the N-cornered piecewise-linear hull as an N-hull. For  $\phi < 0$  the geometry of the hull can be described by

$$\theta(\phi) = \theta_k = \pi \sum_{j=1}^k \sigma_j, \tag{2.2}$$

for  $a_k < \phi < a_{k+1}$  where k = 1, ..., N,  $a_{N+1} = 0$  is the stagnation point, and  $\pi \sigma_k$  is the exterior angle at the kth corner (see Figure 2). When N = 2, we will sometimes also refer to the ship as a  $[\sigma_1, \sigma_2]$ -hull.

In (2.1a), we write the portion of the boundary integral over the negative real axis as

$$\frac{1}{\pi} \int_{-\infty}^{0} \frac{\theta(\varphi)}{\varphi - \phi} d\varphi = \log \left[ \prod_{k=1}^{N+1} (\phi + a_k)^{-\sigma_k} \right] \equiv \log q_s(\phi), \tag{2.3}$$

where  $\sigma_{N+1}$  is defined according to the requirement that the free-surface approaches the uniform stream, with  $\theta \to 0$  and  $q \to 1$  as  $\phi \to \infty$ ; this gives

$$\sigma_{N+1} = -\sum_{j=1}^{N} \sigma_j.$$
 (2.4)

The function  $q_s$  in (2.3) serves to distinguish the different sorts of piecewise-linear ships.

† The reversible nature of potential flow implies that any stern flow can be reversed to bow flow, with the additional condition that there are no waves far upstream from the ship (the radiation condition).

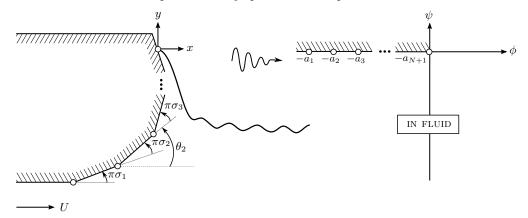


FIGURE 2. Flow past a piecewise-linear N-hull. The N corners of exterior angles  $\pi\sigma_1, \pi\sigma_2, \ldots, \pi\sigma_N$  in the (x,y) plane (left) are mapped to  $w=-a_1,-a_2,\ldots,-a_N$  in the complex potential plane (right). The stagnation point is  $w=-a_{N+1}=0$ .

Note also that the product representation of the complex quantity  $q_s$  can be alternately derived by using a Schwartz-Christoffel mapping applied to the polygonal hull shape and a rigid, flat free surface.

As explained in Trinh *et al.* (2011), in order to study the Stokes Phenomenon, we must 'complexify' the free-surface, and thus allow  $q(\phi,0)\mapsto q(w)$  and  $\theta(\phi,0)\mapsto \theta(w)$  to be complex functions of the complex potential,  $\phi+i0\mapsto w$ . Analytically continuing (2.1*a*) and (2.1*b*) gives

$$\log q \pm i\theta = \log q_s(w) + \mathcal{H}\theta(w) \tag{2.5a}$$

$$\epsilon q^2 \frac{dq}{dw} = -\sin\theta,\tag{2.5b}$$

where the  $\pm$  signs correspond to analytic continuation in the upper and lower-half  $\phi$  planes, respectively, and  $\mathscr H$  denotes the Hilbert Transform operator on the free-surface,

$$\mathcal{H}\theta(w) = \frac{1}{\pi} \int_0^\infty \frac{\theta(\varphi)}{\varphi - w} \ d\varphi.$$

### 3. Exponential asymptotics

A single-cornered ship will always produce exponentially small waves in the low Froude limit,  $\epsilon \to 0$ ; these waves are explained by the presence of a Stokes line which emerges from the singularity at the corner. For a multi-cornered ship, the analysis proceeds almost identically to Trinh *et al.* (2011), except now, each corner of the hull has the potential to produce Stokes lines and its own separate wave contribution. In this section, we shall briefly re-apply the methodology of the previous work, and provide the corresponding formulae for the case of an N-hull.

#### 3.1. Late-order terms

Here, we perform the asymptotic analysis which corresponds to analytically continuing the free-surface into the upper-half  $\phi$ -plane; continuation into the lower-half plane produces a complex conjugate contribution, which we add to our results, later.

We begin by substituting the usual asymptotic expansions

$$\theta = \sum_{n=0}^{\infty} \epsilon^n \theta_n \quad \text{and} \quad q = \sum_{n=0}^{\infty} \epsilon^n q_n,$$
 (3.1)

into (2.5a) and (2.5b) (with the + sign). In the limit  $\epsilon \to 0$ , the leading-order solution is the rigid-wall flow of (2.3),

$$\theta_0 = 0, \tag{3.2a}$$

$$q_0 = q_s = \prod_{k=1}^{N+1} (w + a_k)^{-\sigma_k},$$
 (3.2b)

while the  $\mathcal{O}(\epsilon)$  terms are

$$\theta_1 = -q_0^2 \frac{dq_0}{dw},\tag{3.3a}$$

$$q_1 = iq_0^3 \frac{dq_0}{dw} + q_0 \mathcal{H} \theta_1(w).$$
 (3.3b)

Notice that the leading-order solution,  $q_0$  in (3.2b), possesses a singularity at each of the corners,  $w = -a_k$ . However, the solution at each subsequent order involves a derivative of the previous order, so we would thus expect that as  $n \to \infty$ , the power of the singularity grows, and the asymptotic expansions (3.1) exhibit factorial over power divergence:

$$\theta_n \sim \sum_{k=1}^{N+1} \frac{\Theta_k \Gamma(n+\gamma_k)}{\chi_k^{n+\gamma_k}} \quad \text{and} \quad q_n \sim \sum_{k=1}^{N+1} \frac{Q_k \Gamma(n+\gamma_k)}{\chi_k^{n+\gamma_k}},$$
 (3.4)

where  $\gamma_k$  is complex constant,  $Q_k$  and  $\chi_k$  are functions of the complex potential w, and  $\chi_k(-a_k) = 0$ . For most of the analysis, however, we can simply choose one of the corners of interest and add the individual contributions at the end.

The singularities,  $w = -a_k$ , are located off the free surface, where the Hilbert Transform in (2.5a) is evaluated and so, as justified in Trinh *et al.* (2011),  $\mathcal{H}\theta_n(w)$  is exponentially subdominant to the terms on the left-hand side for large n. At  $\mathcal{O}(\epsilon^n)$ , (2.5a) gives

$$\theta_n \sim i \frac{q_n}{q_0} - \frac{iq_1 q_{n-1}}{q_0^2} + \dots$$
 (3.5)

as  $n \to \infty$ , and substitution into (2.5b) gives the relevant terms at  $\mathcal{O}(\epsilon^n)$ :

$$\left[q_0^3 q'_{n-1} + iq_n\right] + \left[2q_0^2 q'_0 q_{n-1} + 2q_0^2 q_1 q'_{n-2} - i\frac{q_{n-1}q_1}{q_0}\right] + \dots = 0.$$
 (3.6)

We substitute the ansatzes of (3.4) into (3.6), and this yields, at leading order as  $n \to \infty$ ,

$$\frac{d\chi}{dw} = \frac{i}{q_0^3}. (3.7)$$

Using  $\chi_k(-a_k) = 0$ , we integrate this result, to give

$$\chi_k(w) = \int_{-a_k}^w \frac{i}{q_0^3(\varphi)} d\varphi. \tag{3.8}$$

At the next order as  $n \to \infty$ , we find that

$$Q_k(w) = \frac{\Lambda_k}{q_0^2} \exp\left[3i \int_{w^*}^{w} \frac{q_1(\varphi)}{q_0^4(\varphi)} d\varphi\right], \tag{3.9}$$

where  $\Lambda_k$  is constant, and  $w^*$  is any point for which the integral is defined. Finally, (3.5) allows us to relate  $Q_k$  with  $\Theta_k$ , using  $\Theta_k \sim iQ_k/q_0$ , so that

$$\Theta_k(w) = \frac{\Lambda_k i}{q_0^3} \exp \left[ 3i \int_{w^*}^w \frac{q_1(\varphi)}{q_0^4(\varphi)} d\varphi \right].$$

With  $\chi_k$ ,  $Q_k$ , and  $\Theta_k$  now determined, we have thus derived the late-orders behaviour in (3.4), subject to the values of  $\gamma_k$  and  $\Lambda_k$ ; these must be determined by applying the method of matched asymptotics near the singularity,  $w = -a_k$ .

#### 3.2. Stokes lines and the Stokes Phenomenon

From Trinh et al. (2011), we know that the late-order terms (3.4) play a crucial role in determining the free-surface waves. Using the expression of  $\chi_k$  in (3.8), Stokes lines can be traced from each of the ship's corners, across which the Stokes Phenomenon necessitates the switching-on of waves. From Dingle (1973), these special lines are given by the points  $w \in \mathbb{C}$  where

$$\Im[\chi_k(w)] = 0$$
 and  $\Re[\chi_k(w)] \geqslant 0$ .

If we write  $q_0 \sim c_k(w+a_k)^{-\sigma_k}$  near  $w=-a_k$ , then from (3.2b), we have

$$c_k = \prod_{\substack{j=1\\j\neq k}}^{N+1} (a_j - a_k)^{-\sigma_j}, \tag{3.10}$$

and thus from (3.8), in the limit that  $w \to -a_k$ , we have

$$\chi_k \sim \left[\frac{i}{c_k^3(1+3\sigma_k)}\right](w+a_k)^{1+3\sigma_k}.$$

The condition that  $\chi_k(-a_k) = 0$  thus requires that  $\sigma_k > -1/3$ . In other words, for there to be a singularity, the local deviation of the corner must be greater than  $-\pi/3$ . This is a necessary (but not sufficient) condition for there to be a free-surface wave produced by the corner. In fact, a stronger condition for the existence of a Stokes line emerging on the relevant Riemann sheet can be derived. Since  $qe^{-i\theta} = u - iv$ , we can write

$$\arg(c_k) = \theta_k \tag{3.11}$$

for analytic continuation into the upper-half plane, where  $\theta_k \in (-\pi, \pi)$  is the angle of the hull as  $w \to a_k^+$ , measured from the positive x-axis (shown in Figure 2). If we write  $\arg(w + a_k) = \nu_k$ , then Stokes lines must leave at angles of

$$\nu_k = \left(\frac{3\theta_k + 2m\pi - \pi/2}{1 + 3\sigma_k}\right),\tag{3.12}$$

for  $m \in \mathbb{Z}$  and we thus need  $\nu \in (0, \pi)$  in order for the line to emerge in the upper-half plane. The general requirements for a Stokes line to intersect the free-surface is a global function of the leading-order flow, but for most hulls, the requirement that  $\nu \in (0, \pi)$  with (3.12) is adequate. In any case, we will let  $\mathcal{J} \subseteq \{1, 2, \dots, N+1\}$  denote those corners which have Stokes lines crossing the free-surface.

As an example, consider Figure 3, which illustrates the Stokes lines for various N-hulls, including a simple 2-hull, the 3-hull of Farrow & Tuck (1995), a bulbous 6-hull, and a step-like 9-hull. With the exception of a single configuration, the condition that a Stokes line emerges into the upper-half plane is enough to guarantee that it intersects the free-surface. The exception is with the 3-hull, for which the second singularity has a

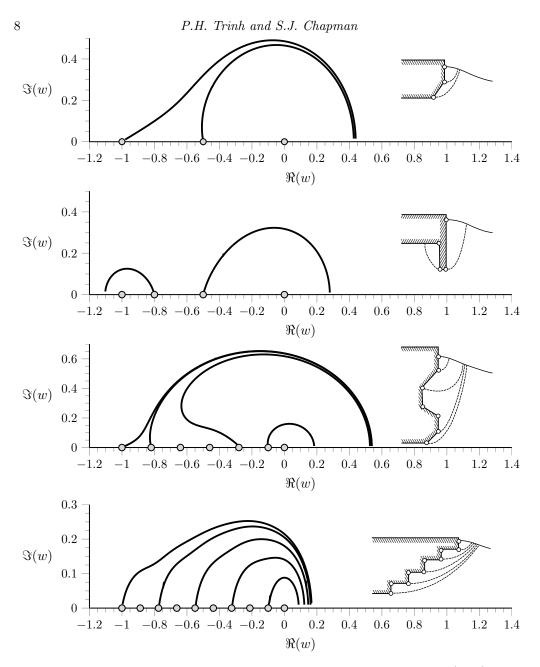


FIGURE 3. From top to bottom: Stokes lines for the 2-hull, Farrow and Tuck's (1995) 3-hull, the 9-hull, and the 6-hull shown before in Figure 2. For the 2-hull and 6-hull, the corner angles diverge at  $\pm \pi/4$ ; for the remaining hulls, the corner angles are all rectangular.

Stokes line emerging at an angle of  $\nu_2 = 3\pi/5$ , but which does not later encounter the free-surface

To derive the form of the exponentials that appear whenever a Stokes Line intersects the free-surface, we optimally truncate the asymptotic expansions (3.1), and examine the remainder as the Stokes line is crossed. We let

$$q = \sum_{n=0}^{N-1} \epsilon^n q_n + S_{\mathcal{N}},\tag{3.13}$$

with a similar expression for the series for  $\theta$ . When  $\mathcal{N}$  is chosen to be the optimal truncation point, the remainder  $S_{\mathcal{N}}$  is found to be exponentially small, and by re-scaling near the Stokes line, it can be shown that a wave of the following form switches on:

$$\sim \frac{2\pi i}{\epsilon^{\gamma_k}} Q_k \exp\left[-\frac{\chi_k}{\epsilon}\right]. \tag{3.14}$$

To (3.14), we must also include the complex conjugate due to the contributions from analytic continuation of the free-surface into the lower-half  $\phi$ -plane [see (2.5a)]. The sum of the two contributions is then

$$q_{\exp,k} \sim -\frac{4\pi}{\epsilon^{\gamma_k}} \Im \left\{ Q_k \exp\left[-\frac{\chi_k}{\epsilon}\right] \right\},$$
 (3.15)

with, of course, one such expression for every  $k \in \mathcal{J}$ .

Thus, for any given arbitrary N-hull with a geometry such that  $\mathcal{J}$  is nonempty, the appearance of exponentially small waves is a necessary consequence of the divergent low-Froude problem; in order to check that such a ship can never be waveless, we need only verify that the sum of all the contributions incurred can never be zero, so that there is a non-zero wave amplitude far downstream.

## 3.3. Wave formulae for N-hulls

The constants  $\gamma_k$  and  $\Lambda_k$ , which appear in the final form of the waves (3.15) [the latter as a prefactor in  $Q_k$  in (3.9)], can be determined by re-scaling w and q near each of the singularities, and then matching the leading-order nonlinear (inner) solutions with the late-order (outer) terms of (3.4). It can be shown (see (6.8) in Trinh *et al.* 2011) that

$$\gamma_k = \frac{6\sigma_k}{1 + 3\sigma_k} \tag{3.16}$$

and

$$\Lambda_k = \frac{c_k^{6-3\gamma_k} e^{i\pi\gamma_k/2}}{2C_k \left(1 + 3\sigma_k\right)^{\gamma_k}} \left[ \lim_{n \to \infty} \frac{\phi_{n,k}}{\Gamma(n + \gamma_k)} \right],\tag{3.17}$$

where  $C_k$  is given by

$$C_k = q_0^3(w^{\bigstar}) \exp\left(3i \int_{w^{\bigstar}}^{-a_k} \frac{\mathcal{H}\theta_1(\varphi)}{q_0^3(\varphi)} d\varphi\right). \tag{3.18}$$

The terms  $\phi_{n,k}$  are given by the recurrence relation,

$$\phi_{0,k} = 1, (3.19)$$

$$\phi_{n,k} = \sum_{m=0}^{n-1} \left( m + \frac{2\sigma_k}{1 + 3\sigma_k} \right) \phi_m \phi_{n-m-1} \quad \text{for } n \geqslant 1.$$
 (3.20)

We will often make reference to the limiting ratio in (3.17), so we define the function:

$$\Omega(\sigma_k) \equiv \lim_{n \to \infty} \frac{\phi_{n,k}}{\Gamma(n + \gamma_k)}.$$
(3.21)

The value of  $\Omega(\sigma_k)$  only depends on the local divergence of the  $k^{\text{th}}$  corner, and its values are given in Trinh *et al.* (2011). Since  $\Omega \neq 0$  for all choices of the local angle  $\sigma_k$ ,  $\Lambda_k$  is

also non-zero and this verifies that each of the  $|\mathcal{J}|$  corners of an N-hull must necessarily generate a non-zero wave on the free surface.

With  $Q_k$  given by (3.9),  $\Lambda_k$  given by (3.17) and (3.21), and  $\arg(c_k)$  from (3.11), we have from (3.15) the result that

$$q_{\exp,k} \sim -\frac{4\pi}{\epsilon^{\gamma_k}} \frac{|c_k|^{6-3\gamma_k}}{2(1+3\sigma_k)^{\gamma_k}} \frac{\Omega(\sigma_k)}{q_0^5} \exp\left[-\Im\left(3\int_{-a_k}^w \frac{\mathcal{H}\theta_1}{q_0^3} d\phi\right)\right] \exp\left[-\frac{\Re(\chi_k)}{\epsilon}\right] \times \cos\left[-\frac{\Im(\chi_k)}{\epsilon} + \frac{\pi}{2} + \frac{\pi\gamma_k}{2} + (6-3\gamma_k)\theta_k + \Re\left(3\int_{-a_k}^w \frac{\mathcal{H}\theta_1}{q_0^3} d\phi\right)\right].$$
(3.22)

Then, for each  $k \in \mathcal{J}$ , we add the waves together, so that the total wave contribution after all the Stokes lines have been crossed is

$$q_{\text{exp}} \sim \sum_{k \in \mathcal{I}} q_{\text{exp},k}.$$
 (3.23)

## 4. The non-existence of waveless ships

Let us see what would be needed to produce a waveless ship.

The wave contributions (3.22) are written in terms of different denominators  $\chi_k$  (also referred to as the 'singulants', c.f. Dingle 1973, p.148). To make it easier to sum them we rewrite them in terms of the single singulant,  $\chi_1$ . Note that

$$\chi_1(w) = i \int_{-a_1}^{-a_k} \frac{d\phi}{q_0^3} + \chi_k(w),$$

where in order for the integral to exist, we may have to avoid the intermediate corners by deforming the contour into the upper half plane. Consider now  $q_{\exp,k}$  in (3.22) when w is evaluated on the free-surface, that is, for  $w \in \mathbb{R}^+$ . From the appendix of Trinh *et al.* (2011), it was shown that

$$\exp\left[-\Im\left(3\int_{-a_1}^w \frac{\mathcal{H}\theta_1}{q_0^3} d\phi\right)\right] = q_0^3(w) e.$$

Moreover, the real part of  $\chi_1(w)$  comes from the pole at infinity, giving

$$\Re(\chi_1) = 3\pi \sum_{i=1}^{N} a_i \sigma_i. \tag{4.1}$$

Putting these together in (3.22) we find, for  $w \in \mathbb{R}^+$ ,

$$q_{\exp,k} \sim \frac{\Lambda_k}{q_0^2(w)} \exp\left[-\frac{3\pi}{\epsilon} \sum_{i=1}^N a_i \sigma_i\right] \cos\left[-\frac{\Im(\chi_1(w))}{\epsilon} + \Re\left(3 \int_{-a_1}^w \frac{\mathscr{H}\theta_1}{q_0^3} d\phi\right) + \Psi_k\right],$$

where the dependence on k arises only through the constants

$$\begin{split} & \Lambda_k = -\frac{4\pi \mathrm{e}}{\epsilon^{\gamma_k}} \frac{|c_k|^{6-3\gamma_k}}{2(1+3\sigma_k)^{\gamma_k}} \Omega(\sigma_k) \exp\left[\Im\left(3\int_{-a_1}^{-a_k} \frac{\mathscr{H}\theta_1}{q_0^3} \,\mathrm{d}\phi\right)\right] \exp\left[-\frac{1}{\epsilon}\Im\left(\int_{-a_1}^{-a_k} \frac{\mathrm{d}\phi}{q_0^3}\right)\right], \\ & \Psi_k = \frac{1}{\epsilon} \Re\left(\int_{-a_1}^{-a_k} \frac{\mathrm{d}\phi}{q_0^3}\right) - \Re\left(3\int_{-a_1}^{-a_k} \frac{\mathscr{H}\theta_1}{q_0^3} \,\mathrm{d}\phi\right) + \frac{\pi}{2} + \frac{\pi\gamma_k}{2} + (6-3\gamma_k)\theta_k. \end{split}$$

We have already shown in Trinh et al. (2011) that a single-cornered hull must produce waves. Therefore let us consider first the next simplest case of a 2-hull. For such a ship

to be waveless, both corners must generate Stokes lines which intersect the free surface, and the waves generated by each must exactly cancel; then, there will be a finite section of free surface containing waves, but no wavetrain at infinity (as happens in the case of capillary waves in Chapman & Vanden-Broeck 2002).

In order for the waves from the two corners to cancel, we need  $\Lambda_1 = \Lambda_2$ . Now for a fixed value of  $\epsilon$  this may indeed be possible (and we give such an example in §5), but what if we want the waves to vanish for *all* (small) values of  $\epsilon$ ? Then, since each  $\Lambda_k$  is of the form

$$\lambda_1 \epsilon^{\lambda_2} e^{-\lambda_3/\epsilon}$$
,

as  $\epsilon \to 0$ , we need the exponentials to be equal, the powers of  $\epsilon$  to be equal, and the prefactors to be equal. In order for the exponentials to be equal, we require

$$\Im\left(\int_{-a_1}^{-a_2} \frac{\mathrm{d}\phi}{q_0^3}\right) = 0,\tag{4.2}$$

and since

$$\arg\left(\frac{1}{q_0^3}\right) = -3\theta_k \quad \text{ for } a_k < w < a_{k+1}$$

the only way (4.2) can hold is if  $\theta_1 = \pi/3$ , so that  $q_0^3$  is real for  $-a_1 < w < -a_2$ . Now, for the algebraic factors of  $\epsilon$  to be equal, we require  $\gamma_1 = \gamma_2$ , which implies  $\sigma_1 = \sigma_2$ . Thus the only possibility for a waveless 2-hull is for a ship with  $\sigma_1 = \sigma_2 = 1/3$ . To eliminate this final possibility we need to consider the prefactors. Since

$$\Im\left(\mathcal{H}\theta_1\right) = \left\{ \begin{array}{ll} 0 & w < 0, \\ \theta_1(w) & w > 0, \end{array} \right.$$

and  $q_0^3$  is real for  $-a_1 < w < -a_2$ , then

$$\Im\left(3\int_{-a_1}^{-a_2}\frac{\mathcal{H}\theta_1}{q_0^3}\,\mathrm{d}\phi\right) = 0.$$

The only remaining difference between the two prefactors is in  $c_k$ . However, since

$$c_1^3 = \frac{a_1^2}{(a_1 - a_2)}, \qquad c_2^3 = \frac{a_2^2}{(a_1 - a_2)},$$

the only way that we can have  $|c_1| = |c_2|$  is if  $a_1 = a_2$ . Thus the two prefactors must be different, one corner always dominates the other one, and the waves can never cancel. Waveless ships with two corners are not possible.

## 4.2. On general N-cornered ships (N-hulls)

What can we say about more general ships? Let us take a general N-hull with the following assumptions: suppose that all the Stokes lines intersect the free surface, that  $\sigma_k > 0$  for each k, and that  $\theta_N \leq 2\pi/3$ . In Figure 1, hulls (a) to (e) satisfy this requirement, whereas hulls (f) to (h) do not. Under these assumptions,  $\theta_k$  is monotonically increasing with k, so that  $\arg(1/q_0^3)$  is monotonically decreasing. Thus the argument of the exponential

$$-\frac{1}{\epsilon}\Im\left(\int_{-a_1}^{-a_k}\frac{\mathrm{d}\phi}{q_0^3}\right)$$

is convex in k, increasing while  $0 < \theta_k < \pi/3$  and then decreasing while  $\pi/3 < \theta_k < 2\pi/3$ . Thus if  $\theta_j \neq \pi/3$  for all j then we can see immediately that the waves generated at the corner k such that  $\theta_{k-1} < \pi/3 < \theta_k$  exponentially dominate all the others. On the other hand, if  $\theta_k = \pi/3$  then the waves from corners k and k+1 have the same exponential

factor (as in the 2-hull case). If we further impose  $\sigma_k = \sigma_{k+1}$  then they have the same algebraic factor, and there is possibility of wave cancellation if the prefactors are equal.

Of course, even if we could get the prefactors to be equal, we still have to worry about the waves generated by all the other corners. In fact, even from these two corners there would be higher-order correction terms (both in the form  $\epsilon e^{-c/\epsilon}$ ,  $\epsilon^2 e^{-c/\epsilon}$ , etc. and also in the form of a trans-series  $e^{-c/\epsilon}$ ,  $e^{-2c/\epsilon}$  etc.). Thus it does not seem to be worth pursuing the analysis further. However, even if we cannot get the waves to cancel exactly, we might expect a significant reduction in the amplitude of the waves in the case when leading-order cancellation occurs.

This brings us to the natural question of whether the analysis we have presented may be used to design a hull to minimise the wave drag. Before we address this question, let us first demonstrate that the hulls shown in Figure 1 (f) through (h) must generate waves on the free surface.

We consider them in reverse order. The 9-hull shown in Figure 1(h) has  $|\mathcal{J}| = 5$  (as shown in Figure 3), with  $\arg(1/q_0^3)$  alternating between zero and  $-3\pi/2$ ; thus the argument above can be used to show that the contribution from  $a_1$  exponentially dominates all the others. The hull shown in Figure 1(g) has  $|\mathcal{J}| = 4$ , with three positive angles  $\sigma$  and one negative angle. Thus the algebraic factor in the contribution from  $w = -a_5$  is different to the others, and those waves must always exist on the free surface.

Finally let us consider the 3-hull shown in Figure 1(f), which is found in the work of Farrow & Tuck (1995), and for which the addition of a downward pointing bulb was shown to dramatically reduce the wave resistance compared to a rectangular ship. In this case,  $|\mathcal{J}| = 1$ , and  $w = -a_3$  is the only relevant corner, so there are always waves on the free surface. The principal effect of the bulb is to lower the usual singularity farther away from the free surface, thereby decreasing the amplitude of the waves.

This last example not only highlights the difficulty in trying to minimise the wave drag, but also the advantage of our semi-analytic approach: we have gained considerable insight into the mechanism of wave production; from this, we can immediately see why Farrow & Tuck obtained the results that they did.

In trying to design reduced-wave hulls, it is crucial to specify what exactly is the optimisation process. For example, if we simplify the hull of Farrow & Tuck to a 2-hull by reducing the width of the downward pointing bulb to zero, then we have one parameter,  $a_1$ , over which we can optimise (since  $a_1 + a_2 = 1$ ). We find the smallest waves occur for  $a_1 = 0.5$ , *i.e.* when there is no bulb. However, in our current nondimensionalisation, as we vary  $a_1$ , both the depth of the hull and that of the bulb vary. If instead we fix the depth of the hull, and allow the depth of the bulb to vary, we find that the waves get smaller as the bulb gets deeper. On the other hand, if we fix the depth of the bulb, and allow the depth of the hull to vary, we again find that the smallest waves correspond to the hull depth being equal to the bulb depth, *i.e.* to there being no bulb.

#### 5. Numerical and asymptotic results for two-cornered hulls

The numerical algorithms developed in Trinh *et al.* (2011) can be used to verify the asymptotic predictions. Here, we focus on the particular case of a 2-hull, which we refer to as a  $[\sigma_1, \sigma_2]$ -hull; this is a ship with divergent corner-angles  $\sigma_1$  and  $\sigma_2$ , and with leading-order flow given by (2.3), or

$$q_s = \frac{w^{\sigma_1 + \sigma_2}}{(w + a_1)^{\sigma_1} (w + a_2)^{\sigma_2}},\tag{5.1}$$

with  $a_1 + a_2 = 1$ .

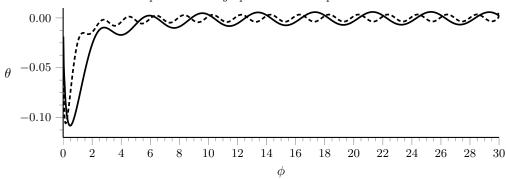


FIGURE 4. Solutions for the [0.5, 0.125]-hull (dashed line) and [0.25, 0.25]-hull (solid line) at  $\epsilon = 2/3$  and  $\epsilon = 1/3$ , respectively. Both ships have corners set at  $a_1 = 0.8$  and  $a_2 = 0.2$ . The solutions were computed using Algorithm A of Trinh *et al.* (2011) with n = 1000 and  $\Delta \phi = 0.015$  for the former ship and n = 2000 and  $\Delta \phi = 0.015$  for the latter.

As we discussed in Trinh et al. (2011), the numerical computation of the stern problem at small values of  $\epsilon$  can be particularly difficult, and the culprit is the presence of the attachment singularity at w = 0, associated with a small boundary layer; this singularity is responsible for most of the numerical error. For hulls where the in-fluid attachment angle between the free-surface and body is less than  $\pi/3$ , a simple finite difference scheme based on the methods outlined in Vanden-Broeck & Tuck (1977) can be used, provided that we limit our search to waves larger than  $\approx 10^{-4}$ . Figure 4 provides an example of solutions found using this method.

The theory of §3 and §4 can be verified by comparing the analytical predictions with numerically computed wave amplitudes far from the ship. First, consider the effect of varying the Froude number on ships of a fixed geometry. This is shown in Figure 5 for three 2-hulls with their corners fixed with  $a_1 = 0.8$  and  $a_2 = 0.2$ . The individual cosine waves are calculated from (3.22) with  $q_0 \to 1$  downstream, and then the final amplitude computed using the sum (3.23) (see §4.5 in Trinh 2010b for additional details). The match between numerical and asymptotic solutions is quite good, and like the previous work, we remark that the results are applicable over a wide range of Froude numbers.

Next, we would like to consider the effect of fixing the Froude number, but varying the positions of the corners. The problem, however, is that the interesting effects of this procedure are only seen at values of  $\epsilon$  much smaller than what we can achieve using the above numerical methods. In Appendix A, we present a slightly simplified version of the ship-wave problem (2.5a)–(2.5b) that preserves the asymptotic structure of the waves, but also enables us to compute numerical solutions to much higher accuracy.

This simplified problem was used to create Figure 6, which shows the effect of varying the positions of the corners on the wave amplitude for a  $\left[\frac{1}{4}, \frac{1}{4}\right]$ -hull with  $\epsilon = 0.15$ ,  $a_1 + a_2 = 1$ , and values of  $0.5 \le a_1 \le 1$ . The figure contains a number of interesting effects: the first is that the numerically computed wave amplitude shows a significant dip (an order of magnitude) near  $a_1 = 0.96$ , and that this effect is also captured fairly accurately in the asymptotic solution.

The reason for the dip is that at this value of  $a_1$ , the waves from the two corners exhibit partial destructive interference. However, from the of the previous section, we know that the waves generated by the corner at  $-a_2$  should exponentially dominate those from  $-a_1$ . How then are they cancelling each other? The answer is that the prefactor  $|c_1|^{6-3\gamma_1}$  is over ten times larger than  $|c_2|^{6-3\gamma_1}$ ; at this particular value of  $\epsilon$ , the difference in prefactors is

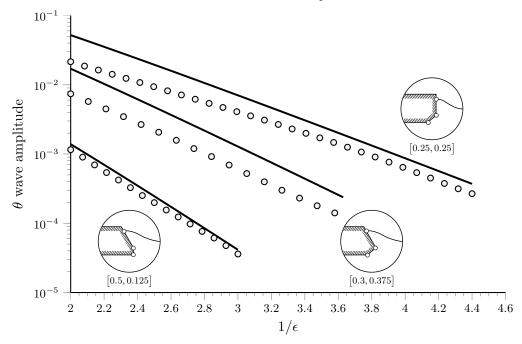


FIGURE 5. Numerical (dots) and asymptotic (solid) amplitudes of the downstream waves for a range of hull inclinations. In all cases, the corner points are fixed with  $a_1=0.8$  and  $a_2=0.2$ . The solutions were computed using ALGORITHM A of Trinh *et al.* (2011). The parameters used were the following: ① n=1000,  $\Delta\phi=0.04$ ; ② n=1500,  $\Delta\phi=0.03$ ; and ③ n=2000,  $\Delta\phi=0.025$ .

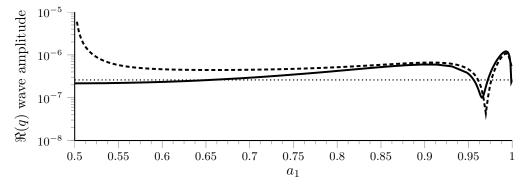


FIGURE 6. The numerical solution (solid) is plotted against the asymptotic approximation (dashed) for the simplified nonlinear problem of §A. The ship is a  $[\frac{1}{4}, \frac{1}{4}]$ -hull with  $a_1 + a_2 = 1$  and  $\epsilon = 0.15$ . The dotted line indicates the one-cornered approximation for a rectangular hull.

enough to compensate for the difference in exponentials, since

$$\Im\left(\int_{-a_1}^{-a_2} \frac{\mathrm{d}\phi}{q_0^3}\right)$$

is not very large. Thus, the value of  $a_1$  at which cancellation occurs depends on  $\epsilon$ ; for somewhat smaller of  $\epsilon$  the Stokes line from  $w = -a_2$  does indeed dominate and no cancellation is possible. This indicates that it should be possible to design hulls with reduced wave drag at a particular speed (Froude number). It is also reassuring to note that including the leading-order term from each of our exponentially-small waves captures the

behaviour of the solution very well, even though formally, one of the terms is exponentially subdominant.

The second effect illustrated by Figure 6 is the divergence between our asymptotic expansion and the numerical solution for values of  $a_1$  close to 0.5. The reason for the divergence is that the prefactors  $c_1$  and  $c_2$  are singular as the corners approach each other; our analysis in §3, in fact, implicitly assumes that the corners of the ship are spaced sufficiently far from one another.

To be more specific, in order to determine the constants  $\gamma_k$  and  $\Lambda_k$  in (3.16) and (3.17) in the previous analysis, the outer solution was required to match a nonlinear inner solution. The size of this inner region can be derived by observing where the breakdown in the outer expansion (3.1) first occurs, *i.e.* where  $\epsilon q_1 \sim q_0$ . From (3.2b) and (3.3b), the required re-scaling of w near a singularity at  $-a_k$  can be seen to be

$$w + a_k = \mathcal{O}\left(\epsilon^{\frac{1}{1+3\sigma}}\right). \tag{5.2}$$

Thus, if two (or more) singularities are spaced within a distance of (5.2) apart, then the previous asymptotic methodology breaks down as  $\epsilon \to 0$ . If we combine the two corners into a single corner of angle  $\pi/2$ , we find the wave amplitude is given by the dotted line in Figure 6. This approximation clearly works well for  $a_1$  close to 0.5.

A uniform approximation would need to smoothly match with the one-cornered approximation at one end, and the (separated) two-cornered analysis at the other, and thus bridges the dashed and dotted lines in Figure 6. Such an approximation requires us to consider the distinguished limit in which the corners of the ship are allowed to approach one another as  $\epsilon \to 0$ . This is similar to the situation in (Chapman & Vanden-Broeck 2006, Appendix B) where the asymptotic solutions for flow over a rectangular step in a channel was analysed in the case where both corners of the step lie in the same 'inner region'. For the case of the multi-cornered ship, the details of this analysis are very technical, and will be published in a future paper.

## 6. Discussion

In the end, what is the definitive answer to the conundrum of existence and non-existence of waveless ships? Unlike our results for the single-cornered ships of Trinh et al. (2011), there does not seem to be a simple answer to this question, applicable to the most general piecewise-linear hulls. Despite this, however, we have offered several new insights into the study of ship-wave resistance: we have offered explicit formulae for the computation of waves given the shape of the ship's hull; we have offered simple interpretations of the production of such waves in terms of Stokes line crossings and the Stokes Phenomenon; and perhaps most importantly, we offered a methodology which, given specific ships, provides an immediate and intuitive understanding of the effect of the body on the free-surface.

In the previous work, we highlighted the importance of distinguishing between local and global properties of the analysis. Consider the factorial over power divergence of the asymptotic series in (3.4), or the emergence-conditions of Stokes lines in (3.12), or the numerically-determined pre-factor,  $\Omega_k$ , in (3.21)—these are all *local* properties of the problem; indeed their derivation only depends on the behaviour of the asymptotic solution near the relevant singularities. These local properties, we understand well.

In contrast, many global questions remain unanswered. For example, given a ship, represented by  $q_0$ , what are the necessary and sufficient conditions for Stokes lines to intersect the free surface? Or perhaps more difficult: what are the necessary restrictions

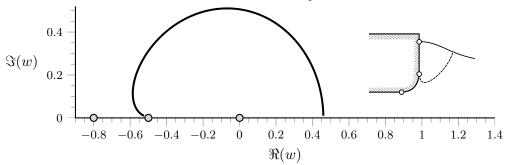


FIGURE 7. Stokes lines for the smoothed hull in (6.1) with  $a_1 = 0.8$  and  $a_2 = 0.5$ . The Stokes line leaves tangentially along the boundary, but later intersects the free-surface.

on  $q_0$  so that total phase cancellation occurs? We have provided a few preliminary results on this global problem, but a more exhaustive analysis of these issues remains an open problem.

Naturally, our study of ship waves would be incomplete without a theory applicable for smooth hulls, with the eventual goal of addressing the well-known technique of using a bulb to reduce the wave resistance of a ship (Baba 1976). However, the difficulty here is that analytic continuation is an ill-posed process and small perturbations in the shape of a hull can have large effects on the associated singularities—a unified theory for arbitrary ship geometries will likely prove difficult, if not downright impossible.

Perhaps, then, we should only consider specific classes of smooth ships. Ship waves associated with continuous geometries have been considered in the numerical work of Tuck & Vanden-Broeck (1984), Madurasinghe (1988), and Farrow & Tuck (1995), where there, the hulls are specified by piecewise-entire functions. For example, Farrow & Tuck (1995) consider the family of hulls given by

$$\theta = \begin{cases} 0 & \text{for } w \in (-\infty, -1) \\ A(w+1)(w+b) + \frac{\pi}{2} \frac{(w+1)}{(1-b)} & \text{for } w \in (-1, -b) \\ \frac{\pi}{2} & \text{for } w \in (-b, 0) \end{cases}$$

which, given parameters A and b, provides a ship consisting of a horizontal bottom and a vertical line, joined by a rounded section; A > 0 yields rounded corners and A < 0 yields bulbous sterns. The key is that if we restrict ourselves to classes of ships given by piecewise entire functions, then the complex singularities must be located at the points joining each piece. As a simpler example, we may consider the ship with

$$\theta = \begin{cases} 0 & \text{for } w \in (-\infty, -a_1) \\ \frac{\pi}{2} \left[ 1 + \frac{(w+a_2)}{(a_1 - a_2)} \right] & \text{for } w \in (-a_1, -a_2) \\ \frac{\pi}{2} & \text{for } w \in (-a_2, 0), \end{cases}$$
(6.1)

which is similar to the vertically-faced one-cornered ships studied previously, but with a rounded edge. Analysis of the Stokes lines shows that the relevant line emerges from  $w = -a_2$ ; this is shown in Figure 7. The study of these piecewise-entire ships is the subject of ongoing investigation.

A similar direction for research is towards the development of a low-Froude asymptotic theory for flows past three-dimensional, full-bodied ships. This builds upon the works of, for example, Keller (1979) and Brandsma & Hermans (1985), who apply geometrical ray theory to the case of streamline (thin) ships. In theory, the interpretation we have

presented in this paper of free-surface waves arising due to Stokes line crossings is still valid in three dimensions, except now, singularities are associated with Stokes *surfaces* rather than *lines*. In practice, however, the analysis is complicated due to the loss of complex variable techniques. We refer the reader to the work of Chapman & Mortimer (2005), which provides a first step towards extensions of exponential asymptotics to partial differential equations.

In addition to our study, which solely focuses on the low-Froude model of Dagan & Tulin (1972), it is important for us to question the place of these simplified mathematical models in terms of the bigger picture: that which includes the effects of vorticity, viscosity, and time-dependence in ship-wave interactions. As we elucidated in the introduction, numerical work (as particular examples, see Grosenbaugh & Yeung 1989 and Yeung & Ananthakrishnan 1997) show that in practice, these neglected effects can have significant roles in the production of waves. Extended discussions of the role of low-Froude theories appear in Tuck & Vanden-Broeck (1984, p. 301), Tuck (1991a), and Tulin (2005). Thus, while it is certainly true that in order to obtain analytical approximations directly relating ship geometries to free-surface waves, the low-Froude approximation provides enormous simplification, we hope that similar analytical theories can be developed which include a more complete host of effects.

#### REFERENCES

- BABA, E. 1976 Wave breaking resistance of ships. In Proc. Int. Seminar on Wave Resistance, Tokyo, pp. 75–92.
- BOYD, J. P. 1998 Weakly nonlocal solitary waves and beyond-all-orders asymptotics. Kluwer Academic Publishers.
- Brandsma, F. J. & Hermans, A. J. 1985 A quasi-linear free surface condition in slow ship theory. *Schiffstechnik Bd.* **32**, 25–41.
- Chapman, S. J., King, J. R. & Adams, K. L. 1998 Exponential asymptotics and Stokes lines in nonlinear ordinary differential equations. *Proc. R. Soc. Lond. A* **454**, 2733–2755.
- Chapman, S. J. & Mortimer, D. B. 2005 Exponential asymptotics and Stokes lines in a partial differential equation. *Proc. R. Soc. A* **461** (2060), 2385–2421.
- Chapman, S. J. & Vanden-Broeck, J.-M. 2002 Exponential asymptotics and capillary waves. SIAM J. Appl. Math. 62 (6), 1872–1898.
- Chapman, S. J. & Vanden-Broeck, J.-M. 2006 Exponential asymptotics and gravity waves. J. Fluid Mech. 567, 299–326.
- Dagan, G. & Tulin, M. P. 1969 Bow waves before blunt ships. *Tech. Rep.*. Office of Naval Research, Department of the Navy.
- Dagan, G. & Tulin, M. P. 1972 Two-dimensional free-surface gravity flow past blunt bodies. J. Fluid Mech. 51 (3), 529–543.
- DINGLE, R. B. 1973 Asymptotic Expansions: Their Derivation and Interpretation. Academic Press, London.
- FARROW, D. E. & Tuck, E. O. 1995 Further studies of stern wavemaking. J. Austral. Math. Soc. Ser. B 36, 424–437.
- GROSENBAUGH, MARK A. & YEUNG, RONALD W. 1989 Nonlinear free-surface flow at a two-dimensional bow. J. Fluid Mech. 209 (1), 57–75.
- HOCKING, GC, HOLMES, RJ & FORBES, LK 2012 A note on waveless subcritical flow past a submerged semi-ellipse. *Journal of Engineering Mathematics* pp. 1–8.
- Keller, J. B. 1979 The ray theory of ship waves and the class of streamlined ships. *J. Fluid Mech.* **91**, 465–487.
- Kostyukov, A. A. 1968 Theory of Ship Waves and Wave Resistance. Iowa City: Effective Communications Inc.
- KOTIK, J. & NEWMAN, D. J. 1964 A sequence of submerged dipole distributions whose wave resistance tends to zero. *J. Math. Mech.* 13, 693–700.

- KUZNETSOV, N, MAZ'YA, V & VAINBERG, B 2002 Linear water waves: a mathematical approach. Cambridge University Press.
- Lustri, C. J., McCue, S. W. & Binder, B. J. 2012 Free surface flow past topography: A beyond-all-orders approach. *Eur. J. Appl. Math.* 1 (1), 1–27.
- MADURASINGHE, M. A. D. 1988 Splashless ship bows with stagnant attachment. *J. Ship. Res.* 32 (3), 194–202.
- MADURASINGHE, M. A. D. & TUCK, E. O. 1986 Ship bows with continuous and splashless flow attachment. J. Austral. Math. Soc. Ser. B 27 (442-452).
- NEWMAN, JN, WEBSTER, WC, WU, GX, MYNETT, AE, FAULKNER, D & VICTORY, G 1991 The quest for a three-dimensional theory of ship-wave interactions [and discussion]. *Phil. Trans. R. Soc. Lond. A* **334** (1634), 213–227.
- OGILVIE, T. F. 1968 Wave resistance: The low speed limit. *Tech. Rep.*. Michigan University, Ann Arbor.
- OGILVIE, T. F. 1970 Singular perturbation problems in ship hydrodynamics. *Tech. Rep.*. Michigan University, Ann Arbor.
- OLDE DAALHUIS, A. B., CHAPMAN, S. J., KING, J. R., OCKENDON, J. R. & TEW, R. H. 1995 Stokes Phenomenon and matched asymptotic expansions. SIAM J. Appl. Math. 55(6), 1469–1483.
- PAGANI, CARLO D & PIEROTTI, DARIO 2004 The subcritical motion of a semisubmerged body: solvability of the free boundary problem. SIAM J. Math. Anal. 36 (1), 69–93.
- TRINH, P. H. 2010a Asymptotic Methods in Fluid Mechanics: Survey and Recent Advances, chap. Exponential Asymptotics and Stokes Line Smoothing for Generalized Solitary Waves, pp. 121–126. SpringerWienNewYork.
- Trinh, P. H. 2010b Exponential asymptotics and free-surface flows. PhD thesis, University of Oxford.
- TRINH, P. H. & CHAPMAN, S. J. 2013a New gravity-capillary waves at low speeds. Part 1: Linear theory. J. Fluid Mech. (in production).
- Trinh, P. H. & Chapman, S. J. 2013b New gravity-capillary waves at low speeds. Part 2: Nonlinear theory. J. Fluid Mech. (in production).
- Trinh, P. H., Chapman, S. J. & Vanden-Broeck, J.-M. 2011 Do waveless ships exist? Results for single-cornered hulls. *J. Fluid Mech.* **685**, 413–439.
- Tuck, E. O. 1991a Ship-hydrodynamic free-surface problems without waves. J. Ship Res. 35 (4), 277–287.
- Tuck, E. O. 1991b Waveless solutions of wave equations. In *Proceedings 6th International Workshop on Water Waves and Floating Bodies*. Wood's Hole, Mass.: M.I.T.
- Tuck, E. O. & Vanden-Broeck, J.-M. 1984 Splashless bow flows in two-dimensions. In *Proc.* 15th Symp. Naval Hydrodynamics. Hamburg, Germany: National Academy Press.
- Tulin, M. P. 2005 Reminiscences and reflections: Ship waves, 1950-2000. J. Ship Res. 49 (4), 238–246.
- Vanden-Broeck, J.-M., Schwartz, L. W. & Tuck, E. O. 1978 Divergent low-Froude-number series expansion of nonlinear free-surface flow problems. *Proc. R. Soc. Lond. A* 361, 207–224.
- VANDEN-BROECK, J.-M. & TUCK, E. O. 1977 Computation of near-bow or stern flows using series expansion in the Froude number. In 2nd Internatinal Conference on Numerical Ship Hydrodynamics. Berkeley, California: University of California, Berkeley.
- YEUNG, RW & ANANTHAKRISHNAN, P 1997 Viscosity and surface-tension effects on wave generation by a translating body. *Journal of engineering mathematics* **32** (2), 257–280.

#### Appendix A. The simplified non-linear problem

The full problem in (2.5a)–(2.5b) can be studied using the methods we develop here, but can also work with a simpler problem that nevertheless contains all of the the key components. The reason for this simplification is that, in order to verify the asymptotic analysis in the regime where the ship's corners are closely spaced, wave amplitudes must be computed to five or six digits of precision—otherwise, the fine effects of adjusting the ship's geometry are easily missed; this precision can only be easily achieved for the simpler problem, which we now derive.

As we know, when exponentially small terms are sought from (2.5a), the integral term,  $\mathcal{H}\theta$ , only serves a minor role throughout the analysis. If we return to the derivation of the late-orders ansatz (3.4), we recall that the subdominance of  $\mathcal{H}\theta$  as  $n \to \infty$  ensures that it plays no part in the derivation of  $\chi_k$ . In fact, the only role of the Hilbert Transform is to change the expression for  $q_1$  in (3.3b). Consequently, in the final form of the waves  $q_{\exp,k}$  in (3.22), the presence of  $\mathcal{H}\theta_1$  only serves to change the amplitude coefficient and the phase shift by an  $\mathcal{O}(1)$  amount.

Therefore, the salient features of the problem can still be retained if we use  $\log q \pm i\theta = \log q_s$  instead of (2.5a); this way, we simplify the full problem in (2.5a) to (2.5b) to a single nonlinear differential equation in q. Analytic continuation into the upper-half plane, and substituting  $i\theta = \log(q_s/q)$  into (2.5b) gives

$$\epsilon q_s q^3 \frac{dq}{dw} + \frac{i}{2} \left[ q^2 - q_s^2 \right] = 0, \tag{A1}$$

which can be solved subject to the single boundary condition q(0) = 0. It is more convenient to work under the substitution  $u(w) = q^2(w)$ , where we have

$$\epsilon q_s u \frac{du}{dw} + i \left[ u - q_s^2 \right] = 0, \tag{A2}$$

as a simplified nonlinear model of ship waves. Simplifications of the boundary integral problem (2.5a) and (2.5b) were also proposed in Tuck (1991a,b), but there, the simplifications were argued based on behavioural requirements. Here, (A 1) is a justified reduction based on the  $\epsilon \to 0$  limit.

Notice that in this new problem, we chose to analytically continue into the upper half-w-plane, and thus the exponentially small waves of (A 1) will possess both a real and imaginary part. If we wish, we can mirror the analysis for the lower half-w-plane and add the complex conjugate as we did before for (3.15).

However, it is somewhat simpler to examine (A 1) as a problem on its own; thus we shall only concern ourselves with studying the real component of the solution to (A 1), which we write  $\overline{q}_{\text{exp}} = \Re(q_{\text{exp}})$ . Now instead of (3.22), the form of the waves for the simplified problem (with well-separated corners) is given by

$$\overline{q}_{\exp,k} \sim -\frac{2\pi}{\epsilon^{\gamma_k}} \frac{|c_k|^{6-3\gamma_k}}{2(1+3\sigma_k)^{\gamma_k}} \frac{\Omega(\sigma_k)}{q_0^5} \exp\left[-\frac{\Re(\chi_k)}{\epsilon}\right] \times \cos\left[-\frac{\Im(\chi_k)}{\epsilon} + \frac{\pi\gamma_k}{2} + (6-3\gamma_k)\theta_k\right], \quad (A3)$$

which is effectively (3.22) with  $\mathscr{H} \equiv 0$  and without a phase shift of  $\pi/2$ . The reduction by a factor of 2 in (A 3) compared to (3.22) occurs because there is no need to add the complex conjugate wave contribution. Analytical and numerical results for the simplified nonlinear problem of (A 1) in the context of a one-cornered ship can be found in Trinh et al. (2011), whereas we have already discussed the numerical solution of the  $\left[\frac{1}{4}, \frac{1}{4}\right]$ -hull for the simplified problem in §5 and Figure 6.