Non–equilibrium dynamics of a system with Quantum Frustration

Heiner Kohler⁽¹⁾, Andreas Hackl⁽²⁾, Stefan Kehrein⁽³⁾

⁽¹⁾ Instituto de Ciencias Materiales de Madrid, CSIC,

C/ Sor Juana Inés de la Cruz 3, 28049 Madrid, Spain

⁽²⁾ SAP, SAP Allee 45, 68789 St. Leon-Rot, Germany

(3) Departement of Physics, Georg-August-Universität Göttingen Friedrich-Hund Platz 1, 37077 Göttingen*

(Dated: May 19, 2018)

Abstract

Using flow equations, equilibrium and non-equilibrium dynamics of a two-level system are investigated, which couples via non-commuting components to two independent oscillator baths. In equilibrium the two-level energy splitting is protected when the TLS is coupled symmetrically to both bath. A critical asymmetry angle separates the localized from the delocalized phase. On the other hand, real-time decoherence of a non-equilibrium initial state is for a generic initial state faster for a coupling to two baths than for a single bath.

PACS numbers: 03.65.Yz, 03.65.-w, 03.67.Lx, 03.65.Pp

Keywords: Spin–Boson model, Kondo problem, Quantum frustration, Localisation

I. INTRODUCTION

Under the notations of frustration of decoherence or quantum frustration effects are subsumed which are ascribed to the competition and mutual cancellation of two environments, which couple to non-commuting observables of a central system. The notion was coined in¹ and the effect has since then been studied in a variety of systems, like a two-level system (TLS) coupled to two oscillator bath¹⁻³ or to two spin-baths⁴, a harmonic oscillator coupled to two oscillator bath⁵⁻⁷ in spin-lattices⁸ or Josephson networks⁹. Most notably it was proposed as cooling mechanism¹⁰. The relation to Kondo physics was already pointed out in¹. Certain phenomena occuring in the two channel Kondo model or in the Bose–Fermi–Kondo model can actually be interpreted in terms of quantum frustration^{11,12}.

In the model originally studied in^{1,2}, a TLS with energy gap Δ couples linearly with its two transversal components to two independent baths. It will be called 2BTLS in the following. The strength of the ohmic coupling is measured by two quantities $\gamma_3^{(1)}$ and $\gamma_2^{(2)}$ (assuming a magnetic field in *x* direction, bath 1 couples to the *z*-component and bath 2 the *y*-component). One remarkable result of Ref.¹ were the renormalization group (RNG) equations

$$\frac{d\gamma_3^{(1)}}{dl} = -2\gamma_3^{(1)}\gamma_2^{(2)} - \gamma_3^{(1)}h^2 ,$$

$$\frac{d\gamma_2^{(2)}}{dl} = -2\gamma_3^{(1)}\gamma_2^{(2)} - \gamma_2^{(2)}h^2 ,$$

$$\frac{dh}{dl} = \left(1 - \gamma_3^{(1)} - \gamma_2^{(2)}\right)h ,$$
(1)

where $dl = -d \ln \omega_c$ is the differential of the flow parameter and $h = \Delta/\omega_c$, where ω_c is the cutoff frequency of the bath modes. If either $\gamma_3^{(1)}$ or $\gamma_2^{(2)}$ is zero, the RNG equations of the single bath spin–Boson model^{13,14} are recovered which predict a Kosterlitz Thouless phase transition for $\gamma = 1$. For $\gamma_3^{(1)} = \gamma_2^{(2)}$ the renormalization flow is different: h scales always to infinity, i. e. a phase transition never occurs, not even for arbitrary strong coupling. This is by now one of the most striking signature of quantum frustration.

However the question whether for large couplings the delocalized phase at symmetric coupling is stable against asymmetries remains unanswered by the above RNG equations. They do not yield any estimate for the renormalized energy gap Δ_r , respectively Kondo temperature in the delocalized phase.

The body of publications, mentioned above focuses on thermal equilibrium. But the question whether or not quantum coherence of a non-equilibrium initial state is protected by quantum frustration is crucial for possible applications. Time evolution of a spin in non-equilibrium can be more complicated than exponential decay predicted by Bloch equations¹⁵. In particular an initially decoupled central system might on a very short time scale, called quantum Zeno-time, incur initial slips. This happens for instance to the dissipative harmonic oscillator¹⁶. In this case short times decoherence is indeed enhanced by a second bath and only later effects of quantum frustration occur^{5,6}.

We address the above questions for the 2BTLS using the method of Hamiltonian flow equations. Flow equations were introduced in the early nineties by Głazek and Wilson¹⁷ and about the same time by Wegner¹⁸. The method rests upon a continuous diagonalization of the Hamiltonian, details can be found in¹⁹. It was applied to the single bath spin–Boson model in^{20–23}. In particular it proved to yield good results for the renormalized energy gap Δ_r .

In this work a generalization of equations (1) is derived analytically, which embraces any kind of coupling to two baths. Numerically Δ_r is calculated as a function of an asymmetry angle, called θ , which varies from zero (single bath) to $\pi/4$ (completely symmetric). Whereas for weak coupling there is little dependence on the asymmetry angle, as the coupling becomes stronger the dependence on the asymmetry becomes more and more important. A symmetric coupling protects the gap and prevents the KT-phase transition. Identifying the critical angle allows us to plot a phase diagram in the $\gamma_3^{(1)}-\gamma_2^{(2)}$ plane, where the localized and the delocalized phases are separated by a critical line.

Using techniques developed recently^{24,25} we address the question whether decoherence of a non–equilibrium initial state is protected by a second bath. The answer to this can not be given without a careful distinction about what is meant by quantum decoherence. In a folkloristic definition decoherence is the decay of the off–diagonal elements in some pointer basis and relaxation the decay of the diagonal elements. For a two–level systems both processes are obviously not independent and it is therefore not easy to distinguish them.

For symmetric coupling we find that the moduli of off-diagonal elements in the eigenbasis of the spin operator in x-direction incur initial slips and subsequent oscillations on a time scale of the cutoff-frequency ω_c . These initial slips on the time scale of ω_c are absent for a single baths, however the subsequent decay is oscillatory also in this case. The expectation value of the spin operator in x direction behaves quite differently. Here the decay is initially faster for a single bath but slows down on the time scale of the Rabi frequency Δ^{-1} . On the other hand for symmetric coupling the decay is initially slow but increases later to reach an equilibrium value, which is smaller than for a single bath.

In the first two sections of the manuscript we set up the model derive the flow equations and calculate equilibrium quantities. In section IV the non–equilibrium dynamics is considered.

II. FLOW EQUATIONS FOR THE 2BTLS

The Hamiltonian of the 2BTLS is given by

$$H^{(0)} = H_0 + H_I^{(0)}$$

$$H_0 = -\Delta S_1 + \sum_{n=1}^2 \sum_k \omega_k^{(n)} a_{n,k}^{\dagger} a_{n,k} \qquad (2)$$

$$H_I^{(0)} = S_3 \otimes \sum_k \lambda_{3,k}^{(1)} \left(a_{1,k} + a_{1,k}^{\dagger} \right) + iS_2 \otimes \sum_k \lambda_{2,k}^{(2)} \left(a_{2,k} - a_{2,k}^{\dagger} \right)$$

where S_i are spin $\frac{1}{2}$ -matrices and $a_{n,k}$ are bosonic annihilation operators $[a_{n,k}, a_{m,k'}^{\dagger}] = \delta_{kk'}\delta_{nm}$ and $[a_{n,k}, a_{m,k'}] = [a_{n,k}^{\dagger}, a_{m,k'}^{\dagger}] = 0$. We will also use $S_0 = \frac{1}{2}\mathbf{1}_2$. The sum runs over the Nbath modes, where N is assumed a large number such that the spectral functions

$$J_{3}^{(1)}(\omega) = \sum_{k} (\lambda_{3,k}^{(1)})^{2} \delta(\omega - \omega_{k}^{(1)}) ,$$

$$J_{2}^{(2)}(\omega) = \sum_{l} (\lambda_{2,l}^{(2)})^{2} \delta(\omega - \omega_{l}^{(2)})$$
(3)

of both baths are smooth functions. They obey an Ohmic power law for small frequencies $J_3^{(1)}(\omega) = 2\gamma_3^{(1)}\omega$ and $J_2^{(2)}(\omega) = 2\gamma_2^{(2)}\omega$ and are regularized by a cutoff $\omega_c \gg \Delta$. For simplicity we assume here and in the following the cut-off and the number of bath modes to be the same for both baths.

The Hamiltonian is approximately diagonalized by a unitary transformation^{18,19} which depends continuously on a flow parameter B. Any one–parameter family of unitarily equivalent Hamiltonians obeys the equation

$$\frac{d}{dB}H^{(0)}(B) = [\eta^{(0)}(B), H^{(0)}(B)]$$
(4)

with a properly chosen anti-Hermitian operator $\eta^{(0)}$. If $\eta^{(0)}$ is chosen as the commutator $\eta^{(0)} = [H_0(B), H_I^{(0)}(B)]$ it can be readily shown, see e. g.²⁶ that if H_0 is non-degenerate in the limit $B \to \infty$, tr $H(B)H_I^{(0)} \to 0$ and thus the Hamiltonian becomes diagonal. The commutator on the right hand side of equation (4) generates interaction terms not present in $H^{(0)}$. They are formally included in a more general Hamiltonian $H = H^{(0)} + H^{(1)}$ and in a new generator $\eta = [H_0, H]$. The equations are closed by neglecting normal ordered products of more than two creation or annihilation operators.

In order to write the interacting part of the form invariant Hamiltonian H in a compact form it is useful to arrange the creation and annihilation operators in a 4N vector $\vec{A}^T = (\vec{a_1}^T, (\vec{a_1}^{\dagger})^T, \vec{a_2}^T, (\vec{a_2}^{\dagger})^T)$, where $\vec{a}_n^T = (a_{n,1}, \ldots, a_{n,N})$, $(\vec{a}_n^{\dagger})^T = (a_{n,1}^{\dagger}, \ldots, a_{n,N}^{\dagger})$, n = 1, 2. It turns out useful as well to introduce coupling constants $\lambda_{\pm,k}^{(n)} \equiv \lambda_{3,k}^{(n)} \pm \lambda_{2,k}^{(n)}$ and arrange them in a 4N vector $\vec{\Lambda} = (\vec{\lambda}_+^{(1)T}, \vec{\lambda}_-^{(2)T}, \vec{\lambda}_-^{(2)T})$, where $\vec{\lambda}_{\pm}^{(n)T} = (\lambda_{\pm,1}^{(n)}, \ldots, \lambda_{\pm,N}^{(n)})$, n = 1, 2. Moreover $S_{\pm} = (S_3 \pm iS_2)/2$. Then

$$H_{\rm I} = S_+ \otimes \vec{\Lambda}^T \vec{A} + S_- \otimes \vec{A}^\dagger \vec{\Lambda} + S_1 \otimes : \vec{A}^\dagger T \vec{A} :$$
(5)

The symbol : ab : denotes normal ordering with respect to a thermal expectation value. The $4N \times 4N$ matrix T has the following block structure

$$T = \begin{pmatrix} s_{11} \ t_{11} \ s_{12} \ t_{12} \\ t_{11} \ s_{11} \ t_{12} \ s_{12} \\ s_{12}^T \ t_{12}^T \ s_{22} \ t_{22} \\ t_{12}^T \ s_{12}^T \ t_{22} \ s_{22} \end{pmatrix}, \quad t_{ii} = t_{ii}^T, \quad s_{ii} = s_{ii}^T, \quad t_{ij}, s_{ij} \in \mathbb{R} .$$
(6)

Note the invariance of T under the unitary automorphism $T \to \Sigma_x^{-1} T \Sigma_x$, where $\Sigma_x = 1_2 \otimes \sigma_x \otimes 1_N$ and $\sigma_x = \begin{bmatrix} 0 & 1 \\ 1 & 0 \end{bmatrix}$ is a Pauli matrix. Likewise we define Σ_z . The generator reads

$$\eta = S_{+} \otimes \vec{\Lambda}^{T} \left(\Delta - \Omega \right) \vec{A} - S_{-} \otimes \vec{A}^{\dagger} \left(\Delta - \Omega \right) \vec{\Lambda} + S_{1} \otimes : \vec{A}^{\dagger} [\Omega, T] \vec{A} : , \qquad (7)$$

where $\Omega = \text{diag}(\omega^{(1)}, -\omega^{(1)}, \omega^{(2)}, -\omega^{(2)})$ and $\omega^{(n)} = \text{diag}(\omega_1^{(n)}, \ldots, \omega_N^{(n)})$, n = 1, 2. In former treatments of the Spin–Boson model with a single bath^{20,22} within the flow–equation approach, a formally simpler generator was used instead of the canonical one $\eta = [H_0, H]$. This reduced the number of differential equations to be solved. The different generators were contrasted in Ref.²⁷. In general there seem to exist by now no other guideline to improve the canonical generator than educated guess or physical intuition. Thus, for the present problem we stick to the canonical one.

The commutator $[\eta, H]$ is calculated straightforwardly and a set of non–linear coupled ODE's is obtained for the tunnelling matrix element Δ , the couplings $\vec{\Lambda}$ and for the matrix elements of T. They read

$$\frac{d\Delta(B)}{dB} = \frac{1}{2}\vec{\Lambda}^{T} (\Delta - \Omega) \coth\left(\frac{\beta|\Omega|}{2}\right) \vec{\Lambda} ,$$

$$\frac{d\vec{\Lambda}(B)}{dB} = -(\Delta - \Omega)^{2}\vec{\Lambda} + \{T(\Delta - \Omega) + [\Omega, T]\} \coth\left(\frac{\beta|\Omega|}{2}\right) \vec{\Lambda} ,$$

$$\frac{dT(B)}{dB} = -[\Omega, [\Omega, T]] - \frac{1}{2}\vec{\Lambda} (\Delta - \Omega) \vec{\Lambda}^{T} - \frac{1}{2}\Sigma_{x}\vec{\Lambda} (\Delta - \Omega) \vec{\Lambda}^{T}\Sigma_{x} .$$
(8)

The equations (8) form a set of 1 + 4N + 2N(4N + 1) first order non-linear differential equations which must be solved numerically. Before we do so, we show how they reduce to the RNG equations (2) for an ohmic bath in the low frequency limit. We limit ourselves to zero temperature. The differential equations for entries of T are of the type

$$\frac{df(B)}{dB} = \omega f(B) + g(B) , \qquad \omega \in \mathbb{R}$$
(9)

which can be solved exactly

$$f(B) = f(0)e^{\omega B} + \int_0^B dB' e^{\omega(B-B')}g(B') .$$
 (10)

This might be plugged into the flow equation for $\vec{\Lambda}$. It suffices to evaluate these equations for small frequencies. Using the definitions of the spectral functions (3) and

$$\sum_{k} \lambda_{j,k}^{(n)}(B) \lambda_{j',k}^{(n)}(B') \delta(\omega - \omega_k^{(n)}) = 2\sqrt{\gamma_j^{(n)} \gamma_{j'}^{(n)}} \omega , \qquad \forall j, j' \in \{2,3\}$$
(11)

an integro-differential equation for the coupling constants is acquired

$$\frac{d\gamma_3^{(n)}(B)}{dB} = -2\Delta(B)^2\gamma_3^{(n)}(B) - 2\int_0^B dB'\sqrt{\gamma_3^{(n)}(B)\gamma_3^{(n)}(B')}\omega_c^2 \times \int_0^1 dx e^{-x\omega_c^2(B-B')}\sum_{m=1}^2 \left(\Delta(B)\sqrt{\gamma_3^{(m)}(B)} - 2\omega_c\sqrt{\gamma_2^{(m)}(B)x}\right) \times \left(2\Delta(B')\sqrt{\gamma_3^{(m)}(B')} - \omega_c\sqrt{\gamma_2^{(m)}(B')x}\right) .$$
(12)

The corresponding equation for $\gamma_2^{(n)}$ is obtained from Eq. (12) by interchanging the indices 2 and 3 everywhere. This equation allows for a perturbative expansion in $h = \Delta/\omega_c$. Keeping only the highest order term in the integral Eq. (12) reduces to

$$\frac{d\gamma_3^{(n)}(B)}{dB} = -2\omega_c^2 h^2(B)\gamma_3^{(n)}(B) - 4\int_0^B dB'\sqrt{\gamma_3^{(n)}(B)\gamma_3^{(n)}(B')}\omega_c^4 \\ \times \int_0^1 dxx e^{-x\omega_c^2(B-B')}\sum_{m=1}^2 \sqrt{\gamma_2^{(m)}(B)\gamma_2^{(m)}(B')} .$$
(13)

In the limit $\omega_c \to \infty$ the B' integration becomes δ -like for almost all $x \in [0, 1]$ and we arrive at

$$\frac{d\gamma_3^{(n)}(B)}{dB} = -2\omega_c^2 h^2(B)\gamma_3^{(n)}(B) - 4\gamma_3^{(n)}(B)\omega_c^2 \sum_{m=1}^2 \gamma_2^{(m)}(B)$$
(14)

and likewise for $\gamma_2^{(n)}(B)$. To make contact with the RNG equations, we use the relation¹⁹

$$\omega_c = \frac{1}{2\sqrt{B}} = e^{-l} \tag{15}$$

and obtain

$$\frac{d\gamma_2^{(n)}(l)}{dl} = h^2 \gamma_2^{(n)} - 2\gamma_2^{(n)} \sum_{m=1}^2 \gamma_3^{(m)}$$
$$\frac{d\gamma_3^{(n)}(l)}{dl} = h^2 \gamma_3^{(n)} - 2\gamma_3^{(n)} \sum_{m=1}^2 \gamma_2^{(m)} , \qquad n = 1, 2 .$$
(16)

One derives straightforwardly from equation (8)

$$\frac{dh(l)}{dl} = \left(1 - \sum_{j=2,3} \sum_{m=1}^{2} \gamma_{j}^{(m)}\right) h .$$
(17)

Equations (16) and (17) correspond to the one-loop perturbative renormalization group equations for arbitrary couplings $\gamma_2^{(n)}$ and $\gamma_3^{(n)}$, n = 1, 2. We do not analyze them further here, but only mention that the result of Novais et al.² stated in Eq. (1) is obtained by setting $\gamma_2^{(1)}$ and $\gamma_3^{(2)}$ to zero. However it must be pointed out that the same equations are obtained for $\gamma_3^{(1)}$ and $\gamma_2^{(1)}$, if $\gamma_3^{(2)}$ and $\gamma_2^{(2)}$ are set to zero, i. e. in the absence of the second bath.

An adaptive step-size fourth order Runge-Kutta algorithm has proved to be a reliable solver of the flow equations (8). Most entries of $\vec{\Lambda}$ and of T become exponentially small for large flow parameter and the Hamiltonian becomes diagonal

$$H(\infty) = -\Delta_r S_1 + \frac{1}{2} : \vec{A}^{\dagger} |\Omega| \vec{A} : +H_{\rm res}$$
(18)

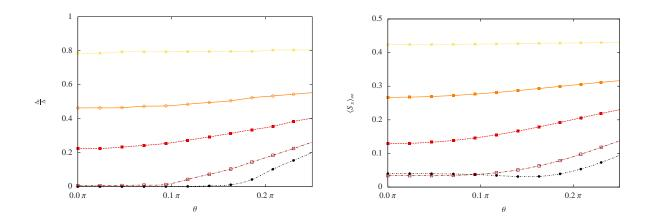


FIG. 1. Left: Plot of the renormalized tunneling matrix element Δ_r as a function of the angle θ defined in the main text, the total coupling strength is $\gamma_{\text{tot}} = 0.1$ (crosses, online yellow), $\gamma_{\text{tot}} = 0.3$ (empty circles, online orange), $\gamma_{\text{tot}} = 0.5$ (filled boxes, online red), $\gamma_{\text{tot}} = 0.8$ (empty boxes, online dark red) and $\gamma_{\text{tot}} = 1$ (filled circles, full black line). The cutoff frequency is $\omega_c = 10\Delta$. The number of bath modes is N = 1000.

Right: the same for the equilibrium expectation value $\langle S_1 \rangle$. $\omega_c = 10\Delta$, N = 400.

with a finite renormalized tunnelling matrix element $\Delta_r \equiv \Delta(\infty)$. Not all entries of $\vec{\Lambda}$ and of T decay exponentially for large B. From the flow equations (8) it is seen that the coupling matrix elements $\lambda_{+,k}^{(n)}$ for frequencies close to the renormalized tunnelling matrix element decay most slowly. On the other hand the diagonal entries of T do not decay at all, leading to an effective coupling of the bath modes to S_1 in the renormalized Hamiltonian

$$H_{\rm res} = S_1 \otimes \sum_{n=1}^2 \sum_k s_{nn,kk}(\infty) a_{n,k}^{\dagger} a_{n,k} .$$

$$\tag{19}$$

Although this term – being diagonal – causes no additional difficulties, for practical purposes it can be neglected, since the residual matrix elements $s_{11,kk}$, $s_{22,kk}$ are usually much smaller than the mean level spacing of the bath modes.

In figure 1 the renormalized energy gap of the two-level system is plotted for a fixed overall coupling $\gamma_{\text{tot}} \equiv \gamma_3^{(1)} + \gamma_2^{(2)}$ as a function of the relative angle $\theta \equiv \arctan\left(\sqrt{\gamma_2^{(2)}/\gamma_3^{(1)}}\right)$ which varies from zero (single bath) to $\pi/4$ (equal coupling strength). Whereas for small overall coupling the renormalized energy gap Δ_r is almost independent of θ , for increasing coupling strength the gap is protected by a symmetric coupling. Finally for $\gamma_{\text{tot}} = 1$ the energy gap renormalizes to zero for $\theta = 0$ but remains finite for symmetric coupling.

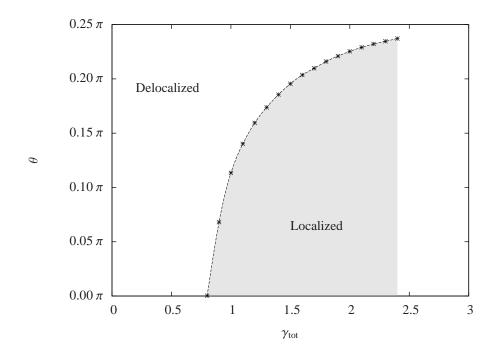


FIG. 2. Phase diagramm in the $\gamma_{\text{tot}} - \theta$ plane. The line indicates the critical asymmetry angle, which separates the localized from the delocalized phase. The critical angle was determined for N = 800 bath modes.

If γ_{tot} is increased even further the energy gap $\Delta(B)$ crosses zero for some large value of *B* and decays afterwards very slowly in an oscillatory fashion to zero. This happens for angles smaller than some critical angle, indicating the onset of the strong coupling regime, respectively of the KT phase transition. It is expected that the flow equations, being generically perturbative, become less exact for stronger coupling. However for $\theta = 0$ the critical value $\gamma = 1$ was obtained analytically and with good precision numerically²⁰. Therefore it is well justified to assume that the flow equations yield a good estimates for the critical γ_{tot} for $\theta \neq 0$ as well.

In figure 2 the critical line is plotted in the $\gamma_{tot} - \theta$ plane, which separates the localized from the delocalized phase. It is seen that it crosses the *x*-axis at some value smaller than one. This offset is due to the finite number of bath modes and of the finite cutoff frequency. This can be improved systematically by increasing the number of bath modes and simultaneously increasing the endpoint of the flow B_{max} . For values of γ_{tot} larger a than some value $\gamma_{\text{tot}} \approx 2.5$ the flow becomes unstable.

III. EQUILIBRIUM EXPECTATION VALUES

In oder to calculate equilibrium expectation values with respect to the transformed Hamiltonian $H(\infty)$ the corresponding operators have to transform as well. Complex 4N-vectors $\vec{\chi}$ and $\vec{\zeta}_{0,1}$ are introduced and the spin operators are expanded as

$$S_{1} = h_{0}S_{0} + h_{1}S_{1} + S_{+} \otimes \vec{\chi}^{\dagger}\vec{A} + S_{-} \otimes \vec{A}^{\dagger}\vec{\chi}$$

$$S_{+} = h_{+}S_{+} + h_{-}S_{-} + S_{0} \otimes \vec{\zeta}_{0}^{\dagger}\vec{A} + S_{1} \otimes \vec{\zeta}_{1}^{\dagger}\vec{A}$$

$$S_{-} = h_{-}^{*}S_{+} + h_{+}^{*}S_{-} + S_{0} \otimes \vec{A}^{\dagger}\vec{\zeta}_{0} + S_{1} \otimes \vec{A}^{\dagger}\vec{\zeta}_{1} \qquad (20)$$

The flow equations for h_0 , h_1 , h_{\pm} and for $\vec{\chi}$, $\vec{\zeta}_{0,1}$ are obtained by calculating the commutator $[\eta, S_i]$. The equations are closed by neglecting all normal ordered operator products with two or more annihilation or creation operators. They are stated in App. B. The equilibrium density matrix with respect to the renormalized free Hamiltonian (18) is just

$$\rho_{\rm eq} = \left(S_0 + \tanh\left(\frac{\Delta_r \beta}{2}\right) S_1\right) \otimes \rho_{\rm eq}^{(1)} \otimes \rho_{\rm eq}^{(2)} .$$
(21)

Here $\rho_{eq}^{(n)} = \prod_k \exp(-\beta \omega_k^{(n)} a_{n,k}^{\dagger} a_{n,k})/$ is the thermal density matrix of the two free environments. Thus, once the equations are numerically solved, an arbitrary equilibrium expectation value of the spin operators is readily calculated. As an example we consider the one-sided Fourier transform

$$\chi_{zz}(\omega) = -i \int_0^\infty \frac{dt}{2\pi} e^{i\omega t} \left\langle [S_3(0), S_3(t)] \right\rangle$$
(22)

of the correlator $\langle [S_3(0), S_3(t)] \rangle$ which was investigated in². At zero temperature, its imaginary part χ''_{zz} is given by

$$\chi_{zz}''(\omega) \propto (h_{+} + h_{-})^{2} \,\delta\left(\omega - \Delta_{r}\right) + \left(\vec{\zeta}_{0} + \vec{\zeta}_{1}\right)^{\dagger} \left(1 + \Sigma_{x}\right) \,\delta\left(\omega - |\Omega|\right) \left(\vec{\zeta}_{0} + \vec{\zeta}_{1}\right) \,. \tag{23}$$

As a second example, we consider the equilibrium expectation value

$$\langle S_1 \rangle = \frac{h_0}{2} + \frac{h_1}{2} \tanh\left(\frac{\Delta_r \beta}{2}\right) .$$
 (24)

It is plotted in the bottom picture of figure 1 for zero temperature and for different angles θ as defined before. Since the calculation is numerically more expensive than that of the energy gap, the number of bath modes is N = 400. For small and intermediate coupling it behaves qualitatively similar to the renormalized two-level energy gap Δ_r . For strong

coupling $\gamma_{\text{tot}} \approx 1$ it is seen that $\langle S_1 \rangle$ does not scale to zero for $\theta = 0$ as expected, indicating that the flow equations lose accuracy in the strong coupling regime.

Before we discuss the numerical results for the equilibrium correlation functions an explanatory remark is in order. A careful treatment of equilibrium correlation functions within the flow-equation approach requires high sophistication. For frequencies close to the renormalized tunnel matrix element Δ_r the flow converges only very slowly with B_{max} , the endpoint of the numerical integration of the flow. Since the endpoint of the integration is itself limited by the density of the bath modes an accurate resolution would require an out of scale number of bath modes. As a consequence of this numerical limitation the equilibrium correlation functions have a two-peak structure: one broad maximum at a value smaller than Δ_r and a second sharp peak right at Δ_r , which is clearly unphysical.

The problem can be overcome by employing constants of motion under the flow. This was done in^{22} for the one-bath spin Boson model. The result is a smooth curve with a single peak. But such constants of motion under the flow are not always easy to identify.

We refrain from this procedure and show the curves for $\chi''_{zz}(\omega)$ obtained by fitting the numerical data with smoothing splines using an extremely high fidelity factor (of order 10⁸) everywhere but around Δ_r , where it is quartically suppressed.

In figure 3 the correlation function $\chi''_{zz}(\omega)$ is plotted for equal coupling strength to both baths and with an overall coupling strength γ_{tot} varying between 0.1 and one. The curve corresponds to Fig. 4 in reference² and is qualitatively similar. As the coupling strength increases the resonance peak becomes smaller and smaller but never disappears. The maximum of the resonance peak is systematically below Δ_r . This is a difference to Fig. 4 in reference² where the maximum seems to be always right at the renormalized tunnel matrix element.

In figure 3 the correlation function $\chi''_{zz}(\omega)$ is plotted for fixed overall coupling strength γ_{tot} and for different angles θ . The resonance peak in the symmetric case ($\theta = \pi/4$) is largely enhanced as compared to the highly asymmetric case ($\theta = 0.1\pi$). However, the reason for this is rather trivial. In the highly asymmetric case the coupling to the z-component is largest, whereas there is no coupling to the y-component. In the symmetric case the coupling to the z-component is reduced, which is reflected by the enhanced resonance peak of χ''_{zz} . However the coupling to the y-component is larger, which yields a reduced resonance peak of χ''_{yy} (not shown here). If we write $\chi''_{zz}(\omega, \theta)$ as a function of the relative angle θ ,

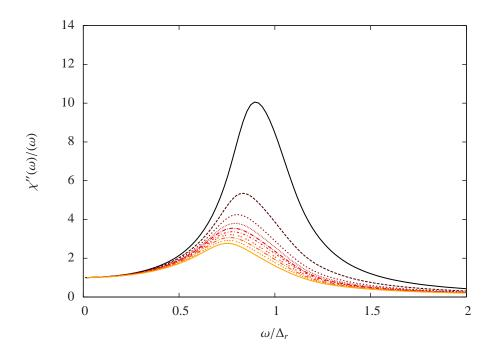


FIG. 3. Plot of the transverse susceptibility $\chi''_{zz}(\omega)/\omega$ in z-direction for symmetric coupling $\gamma_3^{(1)} = \gamma_2^{(2)}$ and for ten different values of $\gamma_{\text{tot}} = \sqrt{2} \cdot 0.1 n$, $1 \le n \le 10$, from top to bottom (online color: from dark-colored to light-colored). The number of bath modes is 400, $\Delta/\omega_c = 1/10$.

then the obvious relation $\chi''_{zz}(\omega,\theta) = \chi''_{yy}(\omega,\pi/2-\theta)$ holds. Thus an enhancement of the resonance peak in z-direction comes necessarily with a decrease in y-direction and vice versa. Indeed in Fig. 3 the resonance peak of χ''_{zz} is biggest for $\theta = 0.3\pi$ in spite of the asymmetric coupling (for even higher θ it increases more and more). Note however that the location of the maximum of the peak is maximal in the symmetric case.

IV. THERMALIZATION AND DECOHERENCE

In thermal equilibrium the mutual energy transfer from the system to the environment and vice versa is zero, warranted by fluctuation dissipation theorems. However in the process of thermalization the net energy transfer of the system to the environment is positive.

Assuming an decoupled initial state, which is fully polarized in some direction perpendicular to the x axis (we may assuume $0 \le \theta' \le \pi/4$)

$$\rho_{\text{init}} = (S_0 + \cos\theta' S_3 + \sin\theta' S_2) \otimes \rho_{\text{eq}}^{(1)} \otimes \rho_{\text{eq}}^{(2)} , \qquad (25)$$

thermalization is characterized by the time evolution of the expectation value of the system's

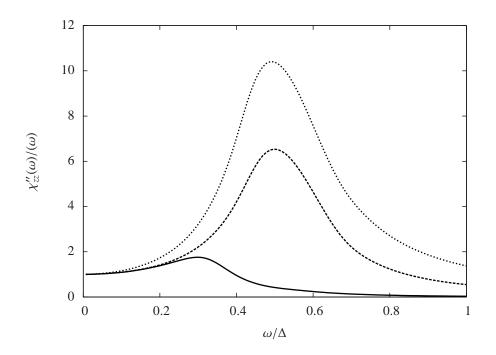


FIG. 4. Plot of the transverse susceptibility $\chi''_{zz}(\omega)/\omega$ in z-direction for three different angles θ = 0.1 π (full line), $\theta = \pi/4$ (dashed line) and $\theta = 0.3\pi$ (dotted line) for overall coupling strength $\gamma_{\text{tot}} = 0.3$. The number of bath modes is N = 400, $\omega_c/\Delta = 10$.

energy $\langle H_S(t) \rangle = -\Delta \langle S_1(t) \rangle$. This quantity is expected to approach its equilibrium value on a certain time scale, the so called relaxation time, which is usually denoted T_1 .

Decoherence is the creation of entanglement of the system with the environment. It is measured by the decay of the off-diagonal elements of the reduced density matrix of the spin in the S_1 basis, i. e. by the expectation values $\langle S_{\pm} \rangle$. A basis independent measure for decoherence is the purity $\mathcal{P}(t) = \mathcal{P}_{\parallel}(t) + \mathcal{P}_{\perp}(t)$, where $\mathcal{P}_{\parallel}(t) = 2 \sum_{n=0}^{1} \langle S_n(t) \rangle^2$ and $\mathcal{P}_{\perp}(t)$ $= 2 \sum_{n=2}^{3} \langle S_n(t) \rangle^2$. Decay of decoherence takes place on a time scale T_2 , called decoherence time¹⁵, we associate it with $\mathcal{P}_{\perp}(t)$. Both decoherence time and relaxation time enter in the definition of purity. We call the two quantities $\mathcal{P}_{\perp}(t)$ and $\mathcal{P}_{\parallel}(t)$ transverse respectively parallel purity. For the initial state (25) $\mathcal{P}_{\perp}(0) = \mathcal{P}_{\parallel}(0) = 1/2$.

Assuming a decoupled initial state as in Eq. (25) first order differential equations for the spin expectation values are straightforwardly derived in second order perturbation theory

$$\frac{d}{dt}\langle S_1 \rangle = -\left(\Gamma_2^{(2)}(t) + \Gamma_3^{(1)}(t)\right)\langle S_1 \rangle - F(t)$$
$$\frac{d}{dt}\langle S_2 \rangle = \tilde{\Delta}_3^{(1)}(t)\langle S_3 \rangle - \Gamma_3^{(1)}(t)\langle S_2 \rangle$$

$$\frac{d}{dt}\langle S_3 \rangle = -\tilde{\Delta}_2^{(2)}(t)\langle S_2 \rangle - \Gamma_2^{(2)}(t)\langle S_3 \rangle , \qquad (26)$$

with the time-dependent coefficients

$$\Gamma_n^{(m)}(t) = \int_0^t dt' \int_0^\infty d\omega \cos\left(\Delta(t'-t)\right) \cos\left(\omega(t-t')\right) J_n^{(m)}(\omega) \coth\left(\omega\beta/2\right)$$
$$\tilde{\Delta}_n^{(m)}(t) = \Delta - \int_0^t dt' \int_0^\infty d\omega \sin\left(\Delta(t'-t)\right) \cos\left(\omega(t-t')\right) J_n^{(m)}(\omega) \coth\left(\omega\beta/2\right)$$
$$F(t) = \int_0^t dt' \int_0^\infty d\omega \sin\left(\omega(t-t')\right) \sin\left(\Delta(t'-t)\right) \left(J_2^{(2)}(\omega) + J_3^{(1)}(\omega)\right) . \tag{27}$$

In the Markov approximation these coefficients become time independent $\Gamma_n^{(m)}(t) = \Gamma_n^{(m)}(t)$ = $(\pi/2)J_n^{(m)}(\Delta) \coth(\beta \Delta/2)$, $F(t) = F = (\pi/2)(J_2^{(2)}(\Delta) + J_3^{(1)}(\Delta))$ and $\tilde{\Delta}_n^{(m)}(t) = \tilde{\Delta}_n^{(m)} = \Delta - \Delta \int_0^{\omega_c} d\omega \coth(\beta \omega/2) J_n^{(m)}(\omega)/(\omega^2 - \Delta^2)$. Note that for an ohmic bath and at zero temperature $\tilde{\Delta}_n^{(m)}$ has a logarithmic singularity in the cutoff frequency ω_c .

From equations (26) the phenomenological Bloch equations are obtained which predict an exponential decay of decoherence and of relaxation. Their solutions are

$$\langle S_1(t) \rangle = (\langle S_1(0) \rangle - \langle S_1 \rangle_{eq}) e^{-(\Gamma_2^{(2)} + \Gamma_3^{(1)})t} + \langle S_1 \rangle_{eq}$$

$$\langle S_n(t) \rangle = \frac{\lambda_+ \langle S_n(0) \rangle + i \langle \dot{S}_n(0) \rangle}{\lambda_+ - \lambda_-} e^{i\lambda_- t} - \frac{\lambda_- \langle S_n(0) \rangle + i \langle \dot{S}_n(0) \rangle}{\lambda_+ - \lambda_-} e^{i\lambda_+ t}$$
(28)

where λ_{\pm} are the roots of the characteristic polynomial

$$\chi(\omega) = \omega^2 - i\omega(\Gamma_2^{(2)} + \Gamma_3^{(1)}) + \tilde{\Delta}_2^{(2)}\tilde{\Delta}_3^{(1)} - \Gamma_2^{(2)}\Gamma_3^{(1)}$$
(29)

Thus decoherence and relaxation time are given by $T_1 = 1/(\Gamma_2^{(2)} + \Gamma_3^{(1)})$ and $T_2 = 2T_1$. In second order perturbation theory the friction coefficients of the two baths add up. No frustration occurs.

In the Markov approximation Bloch equations hold beyond perturbation theory with relaxation and decoherence times depending in a more complicated non-perturbative way on the coupling strength $\gamma_3^{(1)}$ and $\gamma_2^{(2)}$. Corrections were calculated in Ref.². In the regime where the Bloch equations (26) hold, the quantum regression theorem can be invoked and the dynamics of the expectation values is governed by the equilibrium correlation functions.

Yet at low temperature and on the time scale of the inverse cutoff frequency, Bloch equations do not hold. The coefficients in Eq. (26) become time dependent and the simple exponential behavior (28) breaks down. This is seen most directly in a Taylor expansion of the time-evolution operator $U(t) = 1 - iHt - t^2H^2/2 + \mathcal{O}(t^3)$. For the initial state (25) it predicts a quadratic behavior of $\langle S_1 \rangle = t^2/2\tau^2 + \mathcal{O}(t^3)$, where $\tau^{-1} \approx \omega_c \sqrt{\gamma_3^{(1)} + \gamma_2^{(2)}}$ is the inverse quantum Zeno time. For the transverse purity one obtains

$$2P_{\perp}(t) = 1 - \frac{t^2}{\tau^2} \left\{ \sin^2(\theta) \cos^2(\theta') + \sin^2(\theta) \cos^2(\theta') \right\} + \mathcal{O}(t^3)$$
(30)

The quadratic time dependence vanishes iff $\theta = \theta' = 0$. This indicates that initially, for short times, a symmetric coupling accelerates decay of coherence.

In order to monitor the time evolution of the expectation values in the transient regime on a time scale of order of the quantum Zeno time, methods of non-equilibrium real time thermodynamics must be employed. Real time quantum evolution is addressed within the flow equation approach^{24,25} by applying subsequently the unitary transformation $U_B(B_1, B_2)$ generated by $\eta(B)$ and the time evolution operator $U_{t,\infty}(t_1, t_2) = e^{-iH(\infty)(t_1-t_2)}$ on the operator of interest according to the diagramm:

Since time evolution is simple for $B = \infty$ the observables are first transformed into the $B = \infty$ basis evolve in time and are then transformed back. At time t the Heisenberg operators have been propagated by the diagonalized Hamiltonian (18). This yields new time dependent expansion coefficients $\tilde{h}_{\pm}(t) = e^{\pm i\Delta_r t} h_{\pm}(\infty)$, $\vec{\chi}(t) = e^{i(\Delta_r - \Omega)t} \vec{\chi}(\infty)$ and $\vec{\zeta}_n(t) = e^{i\Omega t}\vec{\zeta}_n(\infty)$, n = 0, 1. The coefficients $h_0 = \tilde{h}_0$ and $h_1 = \tilde{h}_1$ remain constant under time evolution. These coefficients are numerically transformed back, yielding an approximate solution of the Heisenberg equation for the spin operators. The expectation value with respect to the density matrix (25) are

$$\langle S_1(t) \rangle = \tilde{h}_0(t)/2 \langle S_2(t) \rangle = \operatorname{Im} \left[(\tilde{h}_+(t) - \tilde{h}_-^*(t))e^{i\theta'}/2 \right] \langle S_3(t) \rangle = \operatorname{Re} \left[(\tilde{h}_+(t) + \tilde{h}_-^*(t))e^{i\theta'}/2 \right].$$

$$(31)$$

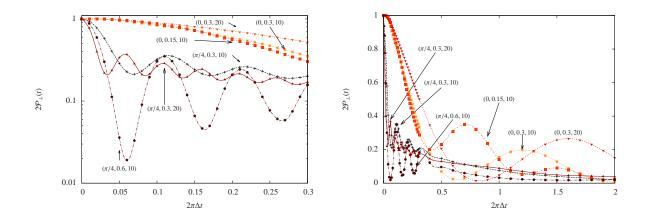


FIG. 5. Right: Time evolution of the transversal purity for an initial state characterized by the angle $\theta' = 0$ for different triplets $(\theta, \gamma_{\text{tot}}, \omega_c/\Delta)$. These are $(\pi/4, 0.3, 10)$ (online black, crosses), (0, 0.3, 10) (online yellow, asterisks), (0, 0.15, 10) (online light red, boxes), $(\pi/4, 0.6, 10)$ (online dark purple, dots), $(\pi/4, 0.3, 20)$ (online lighter purple, triangles), (0, 0.3, 20) (online darker red, triangles).

Left: The same for short times on a logscale.

The calculation is numerically delicate^{24,25}. In order to perform the backward integration the forward flow of the Hamiltonian must be stored. This is a sizable amount of data of order of one terabyte. The read-in and the read-out slow down the routine. We thus performed the calculation of \mathcal{P}_{\perp} with 250 bath modes, respectively of $\langle S_x(t) \rangle$ with 100 bath modes.

In figure 5 the transverse purity is plotted for different values of $\gamma_3^{(1)}$ and $\gamma_2^{(2)}$ for an initial state characterized by the angle $\theta' = 0$. It is seen that for short times of order of ω_c^{-1} the transverse purity decays faster for a symmetric coupling than for a single bath, as predicted by equation (30). The decay occurs in an oscillatory fashion for both a single bath and for symmetric coupling. Although the dissipative two-level system has been studied extensively²⁸ to our best knowledge this oscillatory purity revival was not reported before. By now we do not have a satisfactory physical explanation for it. For symmetric coupling the oscillations decrease rapidly in less than one period of the Rabi oscillations. As can be seen from left picture of Fig. 5 the frequency seems to scale with ω_c and the amplitudes with γ_{tot} . For a single bath the oscillations are much slower and decay less rapidly.

The dependence on the initial state is considered in Fig. 6. The transverse purity for the initial state characterized by $\theta' = 0$ and for the initial state $\theta' = \pi/4$ is plotted. Whereas for

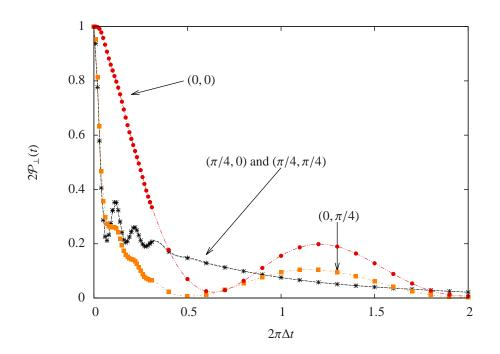


FIG. 6. Time evolution of the transversal purity for an initial state characterized by the angles $\theta' = 0, \pi/4$ for symmetric coupling (asterisks, online black) and for a single bath, $\theta' = 0$ (dotted, online red) and $\theta' = \pi/4$ (boxed, online orange). The other parameters are $\gamma_{\text{tot}} = 0.3$ and $\omega_c/\Delta = 10$.

symmetric coupling there is no visible difference, for a single bath the initial decay is much faster for $\theta' = \pi/4$ than for $\theta' = 0$, see Eq. (30).

The time evolution of $\langle S_x(t) \rangle$ is plotted in Fig. 7 for symmetric coupling ($\theta = \pi/4$) and for a single bath ($\theta = \pi/4$) for a moderate overall coupling strength $\gamma_{tot} = 0.3$. Here the expectation value indeed decays initially faster for a single bath than for symmetric coupling. However on a time scale of the Rabi–oscillations the decay grows faster for symmetric coupling to reach an equilibrium value, which is smaller than for a single bath in accordance with Fig. 1.

V. SUMMARY & DISCUSSION

While the calculation of equilibrium correlation functions is somewhat cumbersome within the flow equation approach, the method turns out to be a useful numerical tool in non– equilibrium physics. We were able to monitor purity decay on the time scale of the quantum

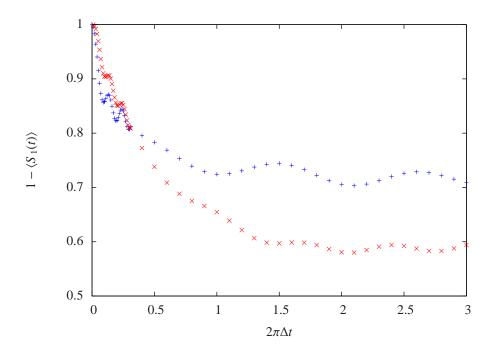


FIG. 7. Time evolution of the expectation value $\langle S_x(t) \rangle$ for the initial state (25) for symmetric coupling (online blue, stars) and for a single bath (online red, crosses), $\gamma_{\text{tot}} = 0.3$, $\omega_c/\Delta = 10$.

Zeno time as well as on the time scale of the inverse Rabi frequency.

When one speaks about coherence of a two-level system one has carefully to distinguish between the decay of the off-diagonal elements and of the diagonal elements. It is characteristic for a small size Hilbert-space that both are not independent and the distinction between decoherence and dissipation is fuzzy.

In our analysis frustration effects of two independent oscillator bath could be identified in the renormalized energy gap Δ_r , in the ground state expectation value of S_1 and in the ground state energy shift. These quantities are protected by a symmetric coupling. In particular the protection of $\langle S_1 \rangle$ can rightly be called protection of decoherence since it contributes to a high equilibrium purity of the spin.

In non-equilibrium relaxation, i. e. the decay of $\langle H_S \rangle \propto -\langle S_1 \rangle$, is protected by a symmetric coupling on a time scale of the quantum Zeno time. However, the decay of the off-diagonal matrix elements of the reduced density matrix, corresponding to $\langle S_2 \rangle$, $\langle S_3 \rangle$ and to the transverse purity is systematically faster for a symmetric coupling.

The decay of both $\langle H_S \rangle$ and of the transverse purity occurs in an oscillatory fashion. The physical reason behind these oscillations is unclear.

The dependence of the renormalized energy gap Δ_r on an asymmetry angle is a generic non perturbative effect. The flow equations (8) might be truncated by setting all second order terms, i. e. the matrix entries of T (Eq. (6)), to zero. The truncated flow equations can be analyzed analytically, see App. A. The outcome is $\ln(\Delta_r/\Delta) \propto -\gamma_{tot}/(1-\gamma_{tot})$, similar to the old result by Silbey and Harris²⁹ which features no dependence on the asymmetry angle. Our analysis affirms that the delocalized phase for couplings $1 < \gamma_{tot} < \infty$ is stable against small asymmetries.

The perturbative RNG equations (16) and (17) obtained from the flow equations are completely symmetric in the four coupling constants $\gamma_2^{(n)}$, $\gamma_3^{(n)}$, n = 1, 2. Setting any two of them to zero yields the RNG equations of Ref.¹, with the implication of a delocalized phase for $\gamma_{\text{tot}} \to \infty$. Setting for instance $\gamma_2^{(2)} = \gamma_3^{(2)} = 0$, this implys that also a symmetric coupling of the spin with its y and z components to a single bath can protect the delocalized phase. This question requires further investigation.

ACKNOWLEDGMENTS

HK acknowledges financial support from the German Research council (DFG) with grant No. Ko 3538/1-2 and from CSIC within the JAE-Doc program cofunded by the FSE (Fondo Social Europeo). AH Acknowledges support by the David and Ellen Lee foundation. We acknowledge useful discussions with F. Guinea, F. Sols and T. Stauber. The computer cluster of the University of Duisburg–Essen was used for the numerics.

Appendix A: Linearized Flow equations for two baths

We consider the linearized version of the flow equations. In the linearized version of the flow equations the flow of T can be neglected.

$$\frac{d\vec{\Lambda}(B)}{dB} = -\left(\Delta - \Omega\right)\vec{\Lambda} \tag{A1}$$

For ohmic spectral functions $J_i^{(n)}(\omega) = 2\gamma_i^{(n)}\omega\theta(\omega_c - \omega)$, i = 2, 3, n = 1, 2 immediately the first order RG equations

$$\frac{d\gamma_i^{(n)}}{dB} = -\Delta^2 \gamma_i^{(n)} \qquad i = 2, 3, \qquad n = 1, 2$$
 (A2)

are obtained. Introducing the auxiliary densities

$$G_{\pm}^{(n)}(\omega) = \sum_{k} \left(\lambda_{\pm,k}^{(n)}\right)^2 \delta\left(\omega - \omega_k^{(n)}\right) \qquad n = 1,2$$
(A3)

the renormalization group equation for the tunneling matrix element (8) can be written as

$$\frac{d\Delta(B)}{dB} = -\frac{1}{4} \sum_{n=1}^{2} \sum_{\sigma=\pm} \int d\omega \frac{\coth(\beta\omega/2)}{\Delta(B) - \sigma\omega} \frac{d}{dB} G_{\sigma}^{(n)}(\omega, B)$$
(A4)

Following the outlines of¹⁹ a self consistency equation for Δ_r can be obtained. For zero temperature it reads

$$\ln \frac{\Delta_r}{\Delta} = \sum_{n=1}^2 \sum_{\sigma=\pm} \int_0^\infty \frac{d\omega}{4\Delta_r} \frac{G_{\sigma}^{(n)}(\omega, 0)}{\Delta_r - \sigma\omega}$$
(A5)

For $\lambda_{2,k}^{(1)} = \lambda_{3,k}^{(2)} = 0$, $G_{+}^{(1)} = G_{-}^{(1)} = J_{3}^{(1)}$ and $G_{+}^{(2)} = G_{-}^{(2)} = J_{2}^{(2)}$ and for an ohmic bath the renormalized matrix element becomes

$$\Delta_r = \Delta \left(\frac{\Delta}{\omega_c}\right)^{\frac{\gamma_3^{(1)} + \gamma_2^{(2)}}{1 - \gamma_2^{(1)} - \gamma_3^{(2)}}}.$$
 (A6)

This is a straightforward extension of the old result by Silbey and Harris²⁹. In the linear approximation of the flow equations there is no angle dependence of Δ_r . The full flow equations must be employed.

Appendix B: Flow equations for the spin operators

The flow equations for the expansion coefficients of the spin-operators are obtained from the commutators $[\eta, S_1]$ and $[\eta, S_{\pm}]$. They read:

$$\frac{dh_0(B)}{dB} = \frac{1}{2}\vec{\Lambda}^T (\Delta - \Omega)\Sigma_z \vec{\chi}$$

$$\frac{dh_1(B)}{dB} = -\frac{1}{2}\vec{\Lambda}^T (\Delta - \Omega) \coth\left(\frac{\beta|\Omega|}{2}\right) \vec{\chi}$$

$$\frac{dh_+(B)}{dB} = \frac{1}{2} \left(\vec{\zeta}_1^{\dagger} \coth\left(\frac{\beta|\Omega|}{2}\right) - \vec{\zeta}_0^{\dagger}\Sigma_z\right) \Sigma_x (\Delta - \Omega)\vec{\Lambda}$$

$$\frac{dh_-(B)}{dB} = \frac{1}{2} \left(\vec{\zeta}_1^{\dagger} \coth\left(\frac{\beta|\Omega|}{2}\right) + \vec{\zeta}_0^{\dagger}\Sigma_z\right) (\Delta - \Omega)\vec{\Lambda}$$

$$\frac{d\vec{\chi}(B)}{dB} = h_1(\Delta - \Omega)\vec{\Lambda} + [\Omega, T] \coth\left(\frac{\beta|\Omega|}{2}\right) \vec{\chi}$$

$$\frac{d\vec{\zeta}_0(B)}{dB} = +[\Omega, T]\Sigma_z \vec{\zeta}_1$$

$$\frac{d\vec{\zeta}_1(B)}{dB} = -\frac{1}{2} \left(h_-^* + h_+^*\Sigma_x\right) (\Delta - \Omega)\vec{\Lambda} + [\Omega, T]\Sigma_z \vec{\zeta}_0$$
(B1)

These differential equations are the same for the forward flow and for the backward flow. However the initial conditions are different. For the forward flow the initial conditions are $h_1 = h_+ = 1$ and all other components are zero. Since the differential equations are linear in the expansion coefficients the imaginary parts of h_{\pm} , $\vec{\chi}$ and $\vec{\zeta}_{0,1}$ remain zero throughout the flow.

Due to the time evolution the imaginary parts acquire a non-trivial backward flow. The initial conditions are now $\operatorname{Re} \vec{\chi}(t,0) = \cos((\Omega - \Delta_r)t) \operatorname{Re} \vec{\chi}(\infty), \operatorname{Im} \vec{\chi}(t,0) = \sin((\Omega - \Delta_r)t) \operatorname{Re} \vec{\chi}(\infty), \operatorname{Re} \vec{\zeta}_{0,1}(t,0) = \cos(\Omega t) \operatorname{Re} \vec{\zeta}_{0,1}(\infty), \operatorname{Im} \vec{\zeta}_{0,1}(t,0) = \operatorname{Re} \vec{\zeta}_{0,1}(\infty) \sin(\Omega t), \operatorname{Re} \tilde{h}_{\pm}(t,0) = \cos(\Delta_r t) h_{\pm}(\infty)$ and $\operatorname{Im} \tilde{h}_{\pm}(t,0) = \pm \sin(\Delta_r t) \operatorname{Re} h_{\pm}(\infty)$. The flow of the imaginary parts $\operatorname{Im} \vec{\chi}$ decouples from that of the real parts and of h_0 and of H_1 . Thus it needs not to be considered.

* hkohler@icmm.csic.es

- ¹ A. H. Castro Neto, E. Novais, L. Borda, G. Zarand, and I. Affleck, Phys. Rev. Lett. **91**, 096401 (2003).
- ² E. Novais, A. H. Castro Neto, L. Borda, I. Affleck, and G. Zarand, Phys. Rev. B **72**, 014417 (2005).
- ³ C. Guo, A. Weichselbaum, J. von Delft, and M. Vojta, Phys. Rev. Lett. **108**, 160401 (2012).
- ⁴ D. D. Bhaktavatsala Rao, H. Kohler, and F. Sols, New Jour. Phys. **10**, 115017 (2008).
- ⁵ H. Kohler and F. Sols, Phys. Rev. B **72**, 014417 (2005).
- ⁶ H. Kohler and F. Sols, New Jour. Phys. **8**, 149 (2006).
- ⁷ A. Cuccoli, N. D. Sette, and R. Vaia, Phys. Rev. E **81**, 041110 (2010).
- ⁸ A. Cuccoli, A. Fubini, V. Tognetti, and R. Vaia, in *Path Integrals: "New trends and Perspectives"* (World Scientific, Singapore) p. 500.
- ⁹ D. Giuliano and P. Sodano, New Jour. Phys. **10** (2008).
- ¹⁰ N. Erez, G. Gordon, M. Nest, and G. Kuritzki, Nature **452**, 724 (2008).
- ¹¹ Zhu, Lijun and Si, Qimiao, Phys. Rev. B **66**, 15 (2002).
- ¹² G. Zárand and E. Demler, Phys. Rev. B **66**, 024427 (2002).
- ¹³ A. J. Bray and N. A. Moore, Phys. Rev. Lett. **49**, 1545 (1982).
- ¹⁴ S. Chakravarty, Phys. Rev. Lett. **50**, 1811 (1982).

- ¹⁵ C. P. Slichter, *Principles of Magnetic Resonance*, 3rd ed., Springer Series in Solid State Sciences
 1 (Springer, Heidelberg, 1996).
- ¹⁶ F. Haake and R. Reibold, Phys. Rev. A **32**, 2462 (1985).
- ¹⁷ S. D. Głazek and K. G. Wilson, Phys. Rev. D 48, 5863 (1993).
- ¹⁸ F. Wegner, Ann. Phys. Leipzig **3**, 77 (1994).
- ¹⁹ S. Kehrein, The Flow Equation Approach to Many Particle Systems, 1st ed. (Springer, Heidelberg, 2006).
- ²⁰ S. Kehrein, A. Mielke, and P. Neu, Zeitschrift für Physik B **99**, 269 (1996).
- ²¹ S. Kehrein and A. Mielke, Phys. Lett. A **219**, 313 (1996).
- $^{22}\,$ S. Kehrein and A. Mielke, Ann. Phys. Leipzig ${\bf 6},\,90$ (1997).
- $^{23}\,$ T. Stauber and A. Mielke, Physics Letters A $305,\,275$ (2002).
- ²⁴ A. Hackl and S. Kehrein, Phys. Rev. B **78**, 092303 (2008).
- ²⁵ A. Hackl and S. Kehrein, J. Phys. C **21**, 015601 (2009).
- ²⁶ F. Wegner, J. Phys. A **39**, 8221 (2006).
- ²⁷ T. Stauber and A. Mielke, J. Phys. A **36**, 2707 (2003).
- ²⁸ A. J. Leggett, S. Chakravarty, A. T. Dorsey, M. P. A. Fisher, A. Garg, and W. Zwerger, Rev. Mod. Phys. 59, 1 (1987).
- ²⁹ R. Silbey and R. A. Harris, J. Chem. Phys. **80**, 2615 (1983).