The upgrade of the ALICE Inner Tracking System

Serhiy Senyukov for the ALICE-ITS collaboration^a

^aUniversité de Strasbourg, IPHC-CNRS, 23 rue du Loess 67037 Strasbourg, France

Abstract

ALICE is a general purpose experiment dedicated to the study of nucleus-nucleus collisions at LHC. After more than 3 years of successful operation, an upgrade of the apparatus during the second long shutdown of LHC (LS2) in 2017/18 is in preparation. One of the major goals of the proposed upgrade is to extend the physics reach for rare probes at low transverse momentum. The

Successful operation, an upgrade of the apparatus during the second long shutdown of LHC (LS2) in 2017/18 is in preparation. One of the major goals of the proposed upgrade is to extend the physics reach for rare probes at low transverse momentum. The reconstruction of the proposed upgrade is to extend the physics reach for rare probes at low transverse momentum. The reconstruction of the proposed upgrade is to extend the physics reach for rare probes at low transverse momentum. The tracking System (ITS). The present TIS made of 6 layers of three technologies of silicon devices allows, for example, to reconstruct *D* mesons with the transverse momentum down to ~ 2 GeV/c. Further extension of this range towards lower p_T requires the installation of the new ITS consisting of 7 layers of silicon detectors with significantly better single point resolution and reduced material budget. It is expected that the new system will allow to improve the data rate capability of the upgrade ITS should be significantly present calculate specific transmitted and the transverse momentum rate. The present contribution describes first the requirements for the new ITS followed by the conceptual design of the system and its expected performance. Secondly, an overview of the different R&D activities from the concept towards the final detector is given. *Keywords*: Heavy ions, ALICE, ITS, upgrade, CMOS pixel sensors

I. Introduction
C General ALICE upgrade

Maller (A Large Ion Collider Experiment)[1] is one of the main multipose is to study the four main LHC experiments. Its main purpose is to study the performance gain will be achieved thanks to two important improvements. The first one is the increased luminons in the Pole collisions and baryons represent approach of the experiment has been developed in 2011-2012. The performance gain will be achieved thanks to two importent improves the probes like charmed and beavy mesons and baryons represent approach (

struction down to zero p_T became one of the major motivations for the future ALICE upgrade. Other probes that would become available with the upgraded detector are beauty mesons and baryons, quarkonia, low-mass dileptons and heavy nuclear states.

- 3. Upgrade of the Time Projection Chamber (TPC)[5] consisting in the replacement of the wire chambers with GEM detectors and new pipelined electronics allowing for the high readout rate;
- 4. Upgrade of the readout electronics of the Transition Radiation (TRD) and Time-Of-Flight (TOF) detectors, Photon (PHOS) and Muon spectrometers for the high readout rate;
- 5. Upgrade of the forward trigger detectors: V0, T0 and the Zero Degree Calorimeters (ZDCs);

Email address: serhiy.senyukov@cern.ch (Serhiy Senyukov for the ALICE-ITS collaboration)

6. Upgrade of the online systems and offline reconstruction and analysis framework.

More details on the general ALICE upgrade strategy can be found in the Letter Of Intent[6] endorsed by LHCC in September 2012.

3. ALICE ITS upgrade requirements

The construction of the new ITS is an important part of the general ALICE upgrade. Indeed, the main purpose of the ITS is to improve the primary vertex position and reconstruct the decay vertices of heavy flavour particles. An improvement of the spatial resolution of the ITS by increasing the segmentation and decreasing the material budget will allow to extend the accessible transverse momentum range well below $p_T = 2 \text{ GeV/c}$. The new ITS will have to cope with the important event rates of 50 kHz in Pb-Pb collisions and several hundreds of kHz in pp collisions. Such event rates will lead to a relatively high radiation load on the detector. According to recent simulations, the overall dose expected for the full physics program after LS2 for the innermost layer can reach up to 700 kRad and $10^{13} n_{eq}/cm^2$ including a safety factor of 4.

4. Conceptual design and expected performance of the upgraded ITS

The work on the conceptual design of the new ITS was started in 2011 by the investigation of possible technologies for the new detector. The following three technological options were initially considered.

- **Hybrid pixel detectors** represent a well-known technology with proven radiation hardness. Hybrid pixel detectors were used to equip the two innermost layers of the present ALICE ITS, as well as the tracking detectors of CMS and ATLAS experiments. However, this technology has some important limitations. First, the pixel pitch is limited to about $50 \,\mu$ m by the bump bonding process and second the cost of the flip-chip bonding does not allow to equip a large surface with this type of detectors.
- CMOS pixel detectors is a novel approach to the silicon particle detectors. CMOS process allows to integrate the sensing volume and the readout electronics in a single silicon die. Such an integration gives a possibility to reduce significantly the pixel pitch to about $20\,\mu\text{m}$. Moreover, by the thinning of the chip to $\sim 50\,\mu\text{m}$ one can substantially reduce the silicon contribution to the overall material budget. The radiation hardness of CMOS sensors was limiting their application in high energy physics experiments. Nevertheless, recent developments in CMOS technology allowed to significantly improve the tolerance both to the ionizing and non-ionizing radiations. Presently the STAR[7] collaboration is installing PXL[8] – the first tracking system based on CMOS sensors. It is equipped with 400 Ultimate[9] sensors produced in the AMS 0.35 μm process that can withstand the combined radiation dose

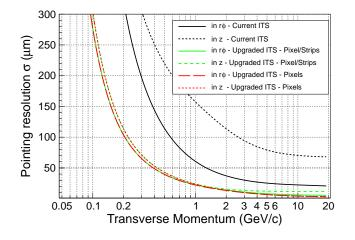


Figure 1: Pointing resolution to the vertex for charged pions as a function of p_T for the current ITS and the upgraded ITS. Ref. [10]

of 150 kRad and $3 \times 10^{12} n_{eq}/cm^2$ at an operation temperature of 30 °C.

Micro-strip detectors represent another well-known and widely used technology. An important added value of this technology is the possibility of the particle identification (PID) via the specific ionizing energy-loss dE/dx in the silicon. The micro-strip detector for the upgrade can have 1536 strips on each side of the 300 μm sensor. Strip pitch can be 95 μm with the stereo angle between the strips on opposite sides of 35 mrad. The limitations of micro-strip detectors are the limited spatial resolution along the beam axis and the low granularity. The low granularity makes them usable only in the low track density conditions i.e. in the outermost layers of the ITS.

After considering pros and cons of the available technological solutions a conceptual design of the new ITS was proposed. It includes 7 layers of pixel detectors. Optionally the 4 outermost layers can be equipped with the silicon micro-strip detectors. The parameters of the proposed layout are summarized in Table 1. The intrinsic resolutions and material budget of the pixel layers correspond to what can be reached with the CMOS pixel sensors. The longitudinal extensions of the new layers were chosen to provide the pseudo-rapidity coverage of $|\eta| < 1.22$ over 90% of the luminous region. The radial positions of the layers were tuned to obtain the optimal combined performance in terms of the pointing resolution, p_T -resolution and tracking efficiency. The expected pointing resolution of the new layout is compared with that of the present ITS in Figure 1. It is clear that the ITS upgrade can significantly improve the performance of the detector. For example, the pointing resolution in $r\phi$ plane becomes 3 times better at 1 GeV/c, passing from about 60 μ m to $\simeq 20 \,\mu$ m.

The conceptual design of the new ITS was finalized by the end of August 2012. It was described in the corresponding report[10] that was reviewed by the LHCC in September 2012. Following this review, LHCC endorsed the ITS upgrade project and encouraged the ALICE collaboration to prepare the Tech-

Layer	Туре	Radius [cm]	Length [cm]	Intrinsic <i>rφ</i>	resolution [μm] Z	Material budget [% X_0]
Beam pipe	-	2.0	-	-	-	0.22
1	Pixels	2.2	22.4	4	4	0.3
2		2.8	24.2	4	4	0.3
3		3.6	26.8	4	4	0.3
4	Pixels (Strips)	20.0	78.0	4 (20)	4 (830)	0.3 (0.83)
5		22.0	83.6	4 (20)	4 (830)	0.3 (0.83)
6		41.0	142.4	4 (20)	4 (830)	0.3 (0.83)
7		43.0	148.6	4 (20)	4 (830)	0.3 (0.83)

Table 1: Parameters of the conceptual layout of the ITS upgrade. Numbers in parentheses correspond to the micro-strip detectors.

nical Design Report.

5. R&D towards the final detector design

A dedicated and intense research and development activity is being carried out now in order to evaluate the technical feasibility of the upgrade and to develop the final detector design. It covers various topics like the pixel chip development, mechanical layout design, cooling system and final detector integration.

At present the selected technology for the pixel sensor is $TowerJazz^1$ CIS process.

5.1. Pixel chip development

Following the laboratory and beam tests of the MIMOSA 32 prototype chips in 2012, the radiation hardness of the *TowerJazz* 0.18 μm imaging CMOS process has been validated up to the combined load of 1 MRad and 10¹³ n_{eq}/cm^2 at 30 °C [11].

Three groups are presently working in parallel on the design of the final pixel chip. The main challenge of this development is to satisfy simultaneously the stringent requirements in terms of the spatial resolution, readout speed and power consumption. The PICSEL group of IPHC (Strasbourg) is working on the baseline chip called MISTRAL. It will be based on the rolling shutter readout with column level discriminators providing the full integration time of $30 \mu s$. The expected power density is about $400 \, mW/cm^2$. Additionally, the PICSEL group works on a more advanced chip called ASTRAL. The latter will have in-pixel discriminators that will allow to reduce the integration time to $15 \mu s$ and the power density to $350 \, mW/cm^2$. More details on these developments can be found in Ref.[12]. Two other groups from RAL (UK) and CERN are working on the further optimization of the architecture in order to reduce the integration time and power consumption of the chip. In the approach being developed in RAL the pixel matrix will be divided into several sub-arrays that will be read out in the parallel rolling shutter mode. An architecture proposed by the CERN group relies on the in-pixel discriminators and the readout using the priority encoder technique.

5.2. Mechanical design and cooling

The mechanical layout of the new ITS has been divided in 2 independent parts: Inner Barrel and Outer Barrel. Due to the different mechanical constraints the design of the two barrels is being done separately.

5.2.1. Inner barrel design

The Inner Barrel will include the 3 innermost layers. Each layer is composed of the staves containing 9 pixel chips of the size of $15 \times 30 \text{ mm}^2$ and $50 \mu m$ thickness. The relevant dimensions and composition of the inner barrel are summarized in Table 2.

Figure 2 shows the preliminary composition of the stave. Nine chips will be first flip-chip bonded to the aluminiumpolyimide flex-cable with BGA balls or via laser soldering. Then the cable with the chips will be glued to the carbon fibre support which embeds the water cooling circuit. Several solutions are under consideration for the cooling including polyimide tubes, polyimide micro-channels planes and silicon micro-channels planes. More details on the mechanical structure design and the cooling options can be found in Ref.[13].

The assembly scheme for the Inner Barrel is schematically shown on Figure 3. The top part of the figure shows the Inner Barrel composed of the two half-barrels and a cylindrical outer support shell. The bottom part of the figure shows a part of the half-barrel corresponding to one of the layers. This part is formed by the staves mounted on the two carbon half-wheels.

First prototypes of the Inner Barrel and staves have been produced at CERN in 2012 proving the technical feasibility of this design.

5.2.2. Outer barrel design

The design studies for the outer barrel are still in progress. This is mostly due to the pending choice between pixel and micro-strip detectors for the 4 outermost layers. This choice will define the mechanical constraints for the final layout. Presently the pixel option is being considered as the baseline and the final decision will be taken in 2013. Several aspects will be taken into account:

 Possible benefits of the PID provided by the micro-strip detectors for some specific physics analyses;

¹http://www.jazzsemi.com/

Table 2: Mechanical design of the inner barrel.

Layer	Radius [mm]	Stave length [mm]	Staves	Chips/stave	Material budget [% X_0]
1	22		12		0.3
2	28	270	16	9	0.3
3	36		20		0.3

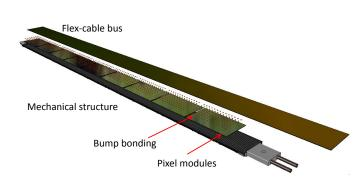


Figure 2: Composition of the stave. Ref. [10]

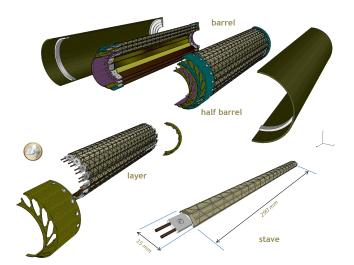


Figure 3: Assembly of the Inner Barrel. Ref. [10]. The inner barrel composed of the two half-barrels and a cylindrical outer support shell is shown at the top. A part of the half-barrel corresponding to one of the layers composed of the staves and supporting carbon structures is shown at the bottom.

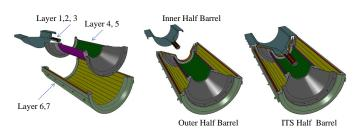


Figure 4: Final integration of the detector. Ref. [10]

- Technical feasibility of the large area (~ 10 m²) pixel layers in terms of the power distribution, cooling and mechanical integration;
- Overall cost of the two options.

5.3. Final integration

The final integration of the ITS is schematically shown on Figure 4. The integration procedure is designed in the way to permit the installation and removal of the ITS without moving the TPC. This opens the possibility of the detector maintenance during the short winter shutdown of the LHC.

6. Conclusions

A new upgraded ITS is expected to significantly improve the physics performance of the ALICE detector in reconstruction of the rare probes at low transverse momentum. It will be reached by relying on CMOS pixel sensors that guarantee the high granularity and low material budget. The radiation hardness of the *TowerJazz 0.18 µm* CMOS process has been validated up to the level of 1 MRad and $10^{13} n_{eq}/cm^2$ at 30 °C. Presently an intense R&D for the final pixel chip is in progress.

First mechanical and cooling prototypes showed encouraging results in terms of the material budget and heat removing properties, proving the feasibility of the low mass ITS with the material budget of ~ $0.3 \% X_0$ per layer.

References

- K. Aamodt, et al., The ALICE experiment at the CERN LHC, JINST 0803 (2008) S08002. doi:10.1088/1748-0221/3/08/S08002.
- [2] B. Abelev, et al., Suppression of high transverse momentum D mesons in central Pb-Pb collisions at $\sqrt{s_{NN}} = 2.76$ TeV, JHEP 1209 (2012) 112. arXiv:1203.2160, doi:10.1007/JHEP09(2012)112.
- [3] D. Caffarri, Measurement of the *D* meson elliptic flow in Pb-Pb collisions at $\sqrt{s_{NN}} = 2.76$ TeV with ALICE arXiv:1212.0786.
- [4] D. Manglunki, Plans for ions in the injector complex (2012) 6 p. URL http://cds.cern.ch/record/1493028

- [5] B. Ketzer, A Time Projection Chamber for High-Rate Experiments: Towards an Upgrade of the ALICE TPC, 2013. arXiv:1303.6694.
- [6] ALICE Collaboration, Letter of Intent for the Upgrade of the ALICE Experiment, Tech. Rep. CERN-LHCC-2012-012. LHCC-I-022, CERN, Geneva (Aug 2012).

URL http://cds.cern.ch/record/1475243

- [7] K. Ackermann, et al., STAR detector overview, Nucl.Instrum.Meth. A499 (2003) 624–632. doi:10.1016/S0168-9002(02)01960-5.
- [8] L. Greiner, E. Anderssen, H. Matis, H. Ritter, J. Schambach, et al., A MAPS based vertex detector for the STAR experiment at RHIC, Nucl.Instrum.Meth. A650 (2011) 68-72. doi:10.1016/j.nima.2010. 12.006.
- [9] A. Besson, M. Winter, J. Baudot, G. Bertolone, N. Chon-Sen, et al., CMOS sensors with high resistivity epitaxial layer, PoS EPS-HEP2011 (2011) 204.
- [10] ALICE Collaboration, Conceptual Design Report for the Upgrade of the ALICE ITS, Tech. Rep. CERN-LHCC-2012-013. LHCC-P-005, CERN, Geneva (2012).

URL http://cds.cern.ch/record/1475244

- [11] S. Senyukov, J. Baudot, A. Besson, G. Claus, L. Cousin, et al., Charged particle detection performances of CMOS pixel sensors produced in a 0.18 um process with a high resistivity epitaxial layer arXiv:1301. 0515, doi:10.1016/j.nima.2013.03.017.
- [12] J. Baudot, A. Besson, G. Claus, W. Dulinski, A. Dorokhov, et al., Optimisation of CMOS pixel sensors for high performance vertexing and tracking, 2013. arXiv:1305.0531, doi:10.1016/j.nima.2013.06.101.
- [13] G. Feofilov, paper presented at this conference.