NEAR- AND FAR-FIELD RESPONSE TO COMPACT ACOUSTIC SOURCES IN STRATIFIED CONVECTION ZONES

PAUL S. CALLY

Monash Centre for Astrophysics and School of Mathematical Sciences, Monash University, Clayton, Victoria 3800, Australia Draft version November 10. 2021

ABSTRACT

The role of the acoustic continuum associated with compact sources in the Sun's interior wave field is explored for a simple polytropic model. The continuum produces a near-field acoustic structure – the so-called 'acoustic jacket' – that cannot be represented by a superposition of discrete normal modes. Particular attention is paid to monochromatic point sources of various frequency and depth, and to the surface velocity power that results, both in the discrete f- and p-mode spectrum and in the continuum. It is shown that a major effect of the continuum is to heal the surface wave field produced by compact sources, and therefore to hide them from view. It is found that the continuous spectrum is not a significant contributor to observable inter-ridge seismic power.

Subject headings: Sun: helioseismology – Sun: oscillations

1. INTRODUCTION

Acoustic oscillations in the solar convection zone are believed to be turbulently excited in a shallow sub-surface layer (Goldreich et al. 1994; Stein & Nordlund 2001; Samadi et al. 2003). In acoustic glories surrounding active regions, local helioseismic imaging reveals very compact bead-like emission in the 5-6 mHz band (Donea et al. 2000), suggesting that at least a component of wave excitation is coming from effectively point-like sources with spatial extent far smaller than the typical wavelengths they generate. It is unclear whether these sources are associated with thin magnetic flux tubes, but such small scale structure does suggest the possibility.

The thin magnetic flux tubes that ubiquitously thread the solar surface are known to be potential acoustic sources (Cally 1986). Essentially transverse slow magneto-acoustic waves travelling down these tubes into the Sun's interior exhibit ever smaller wavelengths as the Alfvén speed decreases with depth (Cally et al. 1994; Bogdan et al. 1996). Matching transverse velocity across the tube boundary therefore results in the generation of acoustic waves in the surrounding non-magnetic atmosphere with very large vertical wave numbers k_z . The horizontal wavenumber k_h , given by the acoustic dispersion relation $k_h^2 = (\omega^2 - \omega_c^2)/c^2 - k_z^2$ (where ω_c is the acoustic cutoff frequency), is therefore necessarily imaginary for given frequency ω and sound speed c such that $k_z^2 > (\omega^2 - \omega_c^2)/c^2$. This manifests as the 'acoustic jacket' (Bogdan & Cally 1995), a horizontally evanescent sheath surrounding the flux tube. The acoustic jacket is distinct from the usual discrete spectrum of f- and p- modes familiar in helioseismology, and mathematically is associated with an additional continuous spectrum.

The acoustic jacket is widely known but difficult to work with, though of course it appears naturally in gridbased simulations. Its mathematics is rather challenging, and not easily implemented in modally-based calculations. Indeed, it has become common practice to artificially truncate the atmosphere at some depth so as to introduce a new unphysical discrete set of modes that can partially mimic the continuum of jacket modes (Barnes & Cally 2000), or even to ignore the acoustic jacket totally (with apologies) deeming it too difficult (e.g., Jain et al. 2009).

Compact sources are easily introduced into simulation codes, and acoustic jackets will appear naturally, though spatial resolution is an issue if they are thin. However, there is some value in understanding them from an analytic point of view to better alert us to their potential consequences. In that vein, the purpose of this paper is to revisit the basic jacket mode theory and show how vertical line sources may be constructed with it. This is then used to construct full 3D cylindrical or 2D cartesian wave fields originating from (specifically) point sources, which naturally exhibit a rich spectrum of high- k_z oscillations. We pay particular attention to the observable f- and p-mode surface power as functions of source depth and frequency. It is found that the continuum acts to 'heal' the surface signature of point sources by 'filling in' their image in the discrete-spectrum surface velocity field.

2. EIGENFUNCTION EXPANSION OF LINEAR WAVES IN A TRUNCATED POLYTROPE

2.1. Discrete and Continuous Spectra

Details of the development of the wave equations in a truncated adiabatic polytropic atmosphere may be found in Bogdan & Cally (1995, Section 2). We summarise them here.

Consider an adiabatic plane polytrope of index $m = 1/(\gamma - 1)$, where γ is the ratio of specific heats, such that the

equilibrium density and pressure vary with depth z according to

$$\rho(z) = \rho_0 \left(\frac{z}{z_0}\right)^m, \qquad p(z) = p_0 \left(\frac{z}{z_0}\right)^{m+1},$$
(1)

where $p_0 = \rho_0 g z_0 / (m+1)$, g is the gravitational acceleration, and z_0 is the truncation depth, *i.e.* $z_0 \leq z < \infty$. A stress-free boundary condition $\nabla \cdot \boldsymbol{\xi} = 0$ is imposed at z_0 , where $\boldsymbol{\xi}$ is the fluid displacement vector, and regularity is enforced at $z = \infty$.

This atmosphere supports both f- and p-modes, but not g-modes as it is adiabatic (the Brunt-Väisälä frequency N = 0). The vorticity therefore vanishes, and hence the displacement is potential, $\boldsymbol{\xi} = z_0^2 \nabla \Phi$ (the factor of z_0^2 has been included to make Φ dimensionless). Adopting the convenient non-dimensionalization $s = z/z_0 \ge 1$, the wave equation takes the form

$$\left(\tilde{\nabla}^2 + \frac{m}{s}\frac{\partial}{\partial s} + \frac{\nu^2}{s}\right)\Phi(\mathbf{x}_\perp, s) = 0$$
⁽²⁾

where $\tilde{\nabla} = z_0 \nabla$ and $\nu = \omega \sqrt{mz_0/g}$ is dimensionless frequency. The velocity potential Φ may also be understood as a simple multiple of the Eulerian pressure perturbation,

$$p' = \gamma p_0 \nu^2 s^m \Phi \,. \tag{3}$$

The boundary conditions are

$$\left(\frac{\partial}{\partial s} + \frac{\nu^2}{m}\right)\Phi = 0, \quad \text{as } s \to 1^+, \tag{4}$$

$$\Phi \to 0, \quad \text{as } s \to +\infty.$$
 (5)

Equation (2) with boundary conditions (4-5) may be analysed using separation of variables. The vertical behaviour is found to satisfy the ordinary differential eigenvalue equation

$$\left(\frac{\mathrm{d}^2}{\mathrm{d}s^2} + \frac{m}{s}\frac{\mathrm{d}}{\mathrm{d}s} + \frac{\nu^2}{s} + \lambda\right)\Phi_{\parallel} = 0 \tag{6}$$

where a monochromatic potential

$$\Phi(x, s, t) = \Phi_{\parallel}(s) \exp[i(kx - \omega t)] \tag{7}$$

is assumed, with x being horizontal distance and t time and $\lambda = -k^2 z_0^2$. For simplicity we have assumed a twodimensional (x-z) scenario; cylindrical 3D is easily addressed using Bessel functions in horizontal distance rather than a complex exponential. More general time dependence may be recovered by Fourier superposition.

Equation (6) with the stated boundary conditions may be solved in terms of Whittaker functions (DLMF 2012, Ch. 13). Specifically, we define

$$\phi(s;\lambda) = s^{-1/2-\mu} \left[2\mu M_{\kappa,-\mu-1}(\zeta) M_{\kappa,\mu}(s\zeta) + \frac{(1/2+\mu)^2 - \kappa^2}{2(1+\mu)(1+2\mu)^2} M_{\kappa,\mu+1}(\zeta) M_{\kappa,-\mu}(s\zeta) \right],\tag{8}$$

$$\psi(s;\lambda) = s^{-1/2-\mu} W_{\kappa,\mu}(s\zeta),\tag{9}$$

where $\mu = (m-1)/2$, $\kappa = i \nu^2/2\sqrt{\lambda}$, and $\zeta = -2i\sqrt{\lambda}$. In numerical examples, we shall use $\mu = 1/4$ throughout, corresponding to m = 3/2, *i.e.* $\gamma = 5/3$. It is assumed that κ and ζ are defined on $0 \leq \arg \lambda < 2\pi$, so that both $\arg \kappa$ and $\arg \zeta$ lie in $[-\pi/2, \pi/2)$. (Computationally, it is convenient to express these as $\zeta = 2/\sqrt{-1/\lambda}$ and $\kappa = \nu^2/\zeta$ where the square root applies the usual cut along the negative real axis.) These two solutions of Equation (6) satisfy the boundary conditions at s = 1 and ∞ respectively. Their Wronskian

$$\mathcal{W}_{\lambda}[\phi,\psi](s) = 2i\mu s^{-1-2\mu} \left(\sqrt{\lambda} - \sqrt{\lambda_0}\right) W_{\kappa,\mu+1}(\zeta) \tag{10}$$

possesses simple zeros at $\sqrt{\lambda_0} \equiv i \nu^2/(1+2\mu)$, corresponding to the *f*-mode $\omega^2 = kg$, and an infinite sequence λ_n (n = 1, 2, 3, ...) of *p*-modes such that $\lambda_0 < \lambda_1 < \lambda_2 < \cdots < 0$. These become simple poles in the Green's function, and form the familiar discrete spectrum.

Bogdan & Cally (1995) go on to show that the f- and p-modes are not complete. One must also include a continuous spectrum, representing the jacket modes. Specifically, a suitably integrable arbitrary function f(s) may be expanded thus:

$$f(s) = \sum_{n=0}^{\infty} F_n \,\psi_n(s) + \int_0^{\infty} \mathcal{F}_\lambda \,\phi(s;\lambda) \,d\lambda \tag{11}$$

where $\psi_n(s) = \psi(s; \lambda_n)$ and

$$F_n = A_n \int_1^\infty r^{1+2\mu} \psi_n(r) f(r) \, dr, \quad (n = 0, 1, 2, \ldots),$$
(12)

$$\mathcal{F}_{\lambda} = \mathcal{A}_{\lambda} \int_{1}^{\infty} r^{1+2\mu} \phi(r;\lambda) f(r) \, dr.$$
(13)

Here

$$A_0 = -2i\sqrt{\lambda_0} \frac{M_{\kappa_0,-\mu-1}(\zeta_0)}{W_{\kappa_0,\mu+1}(\zeta_0)}$$
(14)

$$A_n = -\frac{i}{\sqrt{\lambda_n} - \sqrt{\lambda_0}} \frac{\Gamma(1/2 - \mu - \kappa_n)}{\Gamma(-2\mu)} \frac{M_{\kappa_n, -\mu - 1}(\zeta_n)}{\partial/\partial\lambda[W_{\kappa, \mu + 1}(\zeta)]|_{\lambda = \lambda_n}}, \quad (n = 1, 2, \ldots)$$
(15)

$$\mathcal{A}_{\lambda} = \frac{\sqrt{\lambda} \exp[\nu^2 \pi / 2\sqrt{\lambda}]}{4\pi \mu^2 (\lambda - \lambda_0)} |W_{\kappa,\mu+1}(\zeta)|^{-2}, \tag{16}$$

with κ_n and ζ_n being the values at $\lambda = \lambda_n$. To put our dimensionless units in a solar context, we adopt the numbers quoted by Bogdan & Cally (1995) for the $m = \frac{3}{2}$ polytrope with $\rho_0 = 1.96 \times 10^{-4}$ kg m⁻³, $p_0 = 6.20$ kPa, and g = 277.5 km s⁻²: viz. $z_0 = 285$ km, from which a frequency of 1 mHz corresponds to $\nu = 0.247$ and 5 mHz to $\nu = 1.23$. Dimensionless frequency $\nu = 1$ corresponds to $\nu = 0.247$ and 5 mHz to $\nu = 1.23$. dimensional frequency 4.05 mHz. Frequencies $\nu \approx 1$ are therefore seismically interesting, and sources placed at s = 2are only 285 km below the surface. For comparison, the detector resolution per pixel of the Helioseismic and Magnetic Imager (HMI) aboard the Solar Dynamics Observatory (SDO) is around 360 km.

2.2. Special Cases: Orthogonality

The expected orthogonality is easily confirmed. Specifically, with $f(s) = \psi_n(s)$ we find that $F_j = \delta_{jn}$ and $\mathcal{F}_{\lambda} = 0$. Similarly, for $f(s) = \phi(s; \Lambda)$ it follows that $F_n = 0$ for all n and $\mathcal{F}_{\lambda} = \delta(\lambda - \Lambda)$ (see Hindman & Jain 2012, Appendix A).

2.3. Special Case: Delta Function

Unlike the familiar case of an oscillating string of finite length, arbitrarily fine spatial scales are not attained by the discrete spectrum of waves in a polytrope. This is because, as n increases, the eigenfunctions push deeper rather than becoming more oscillatory (per unit length). This is illustrated in Figure 1. It is therefore impossible to construct an arbitrary structure from the f- and p-modes alone, particularly a structure of small extent.

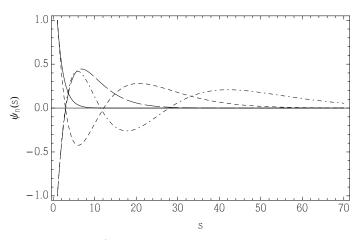


Figure 1. The f- (full curve) and first three p-modes (respectively long dashed, short dashed, and dot-dashed) as functions of dimensionless depth for the case $\mu = \frac{1}{4}$, $\nu = 1$. Higher order modes extend ever deeper rather than displaying finer structure. The modes have been normalized to $(-1)^n$ at the surface.

The most extreme example is the Dirac delta function. With $f(s) = \delta(s - \sigma)$, $(\sigma > 1)$, Equation (11) yields

$$\delta(s-\sigma) = \sigma^{1+2\mu} \left(\sum_{n=0}^{\infty} A_n \psi_n(s) \psi_n(\sigma) + \int_0^{\infty} \mathcal{A}_\lambda \phi(s;\lambda) \phi(\sigma;\lambda) \, d\lambda \right).$$
(17)

P.S. Cally

It is interesting to see how the continuous spectrum does this mathematically. Clearly the δ -function requires indefinitely large wave numbers to synthesise its sharp peak. This implicates the large λ behaviour of $\mathcal{A}_{\lambda}\phi(s;\lambda)\phi(\sigma;\lambda)$. It is easily shown that

$$\phi(s;\lambda) = \left(2\mu s^{-1/2-\mu} + \mathcal{O}\left(\frac{1}{\sqrt{\lambda}}\right)\right) \cos\left[\sqrt{\lambda}(s-1) + \mathcal{O}\left(\frac{1}{\sqrt{\lambda}}\right)\right] + \mathcal{O}\left(\frac{1}{\sqrt{\lambda}}\right) \sin\left[\sqrt{\lambda}(s-1) + \mathcal{O}\left(\frac{1}{\sqrt{\lambda}}\right)\right]$$
(18)

as $\lambda \to \infty$ (using formulae from DLMF 2012, Section 13.19). In the same limit, $\mathcal{A}_{\lambda} \sim 1/(4\pi\mu^2\sqrt{\lambda})$, so the dominant contribution to $\sigma^{1+2\mu}\mathcal{A}_{\lambda}\phi(s;\lambda)\phi(\sigma;\lambda)$ is

$$a_{\lambda}(s,\sigma) = \frac{1}{\pi\sqrt{\lambda}} \left(\frac{\sigma}{s}\right)^{1/2+\mu} \cos\sqrt{\lambda}(s-1)\cos\sqrt{\lambda}(\sigma-1).$$
(19)

This is readily integrated using a simple change of variables and the standard result $\int_0^\infty \cos kx \cos k\xi \, dk = \frac{\pi}{2} \delta(x-\xi)$ to yield

$$\int_0^\infty a_\lambda(s,\sigma) \, d\lambda = \delta(s-\sigma). \tag{20}$$

Hence

$$\int_0^\infty \left[\mathcal{A}_\lambda \phi(s;\lambda) \phi(\sigma;\lambda) - \sigma^{-1-2\mu} a_\lambda(s,\sigma) \right] d\lambda + \sum_{n=0}^\infty \mathcal{A}_n \psi_n(s) \psi_n(\sigma) = 0.$$
(21)

This makes explicit how the continuous spectrum forms a δ -function whilst also cancelling out the f- and p-modes.

Although the integral on the left hand side is computationally problematic, Equation (21) is confirmed numerically to several significant figures. To avoid extreme round-off error and consequent catastrophic loss of precision it is best to integrate the two terms in square brackets separately. The integrals may be truncated, $\lambda < \lambda_{\text{max}}$, at sufficiently large λ_{max} since the two terms are barely distinguishable there. $\lambda_{\text{max}} = 5000$ is generally adequate. The discrete sum can also be very slowly converging in practice, but is easily accelerated using repeated Shanks transformation (Bender & Orszag 1978). In practice, using $n = 0, \dots, 20$ with ten Shanks transforms works as well as retaining 120 or more terms without transformation, and is much quicker to evaluate.

2.4. Special Case: Gaussian

We next consider a Gaussian $g(s) = \exp[-20(s-2)^2]$. This is numerically simpler than the δ -function case, as the integral in Equation (11) converges in the normal sense. Figure 2 displays the reconstructed Gaussian, as well as the discrete and continuum contributions. Once again, as for the δ -function case, the sharp peak is contributed by the continuous spectrum. There is no hint of it in the discrete sum of f- and p-modes.

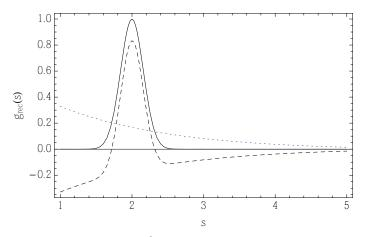


Figure 2. The reconstructed Gaussian $g(s) = \exp[-20(s-2)^2]$ (full curve, indistinguishable from the original function) together with the discrete (dotted, dominated by the *f*-mode) and continuum (dashed) contributions (see Equation (11)).

3. CONSTRUCTING A WAVE FIELD WITH A FORCING TERM

3.1. Forced Wave Equation and Solutions

The above mathematical development may be used to construct the full wave field $\Phi(\mathbf{x}_{\perp}, s)$ in multiple dimensions. Let x denote the horizontal coordinate in a 2D cartesian setting, and r the usual radial coordinate in an axially symmetric scenario. Both are assumed to have already been scaled by z_0 , and are therefore dimensionless. Consider a forcing term at x = 0 or r = 0 on the right hand side of the wave equation (assuming an $e^{-i\nu\tau}$ time dependence as usual, where $\tau = t\sqrt{g/mz_0}$ is dimensionless time),

$$\left(\tilde{\nabla}^2 + \frac{m}{s}\frac{\partial}{\partial s} + \frac{\nu^2}{s}\right)\Phi(\mathbf{x}_{\perp}, s) = f(s)\delta(\mathbf{x}_{\perp}) = \begin{cases} f(s)\delta(x) & (\text{2D cartesian})\\ \pi^{-1}r^{-1}f(s)\delta(r) & (\text{cylindrical}) \end{cases}.$$
(22)

Only axisymmetric drivers are considered in the cylindrical case. The forced solutions may be written in terms of the discrete and continuous spectra:

$$\Phi_{\rm f}(x,s,\tau) = -\frac{1}{2} e^{-i\nu\tau} \left[\sum_{n=0}^{\infty} \frac{i}{\sqrt{-\lambda_n}} e^{i\sqrt{-\lambda_n} |x|} F_n \psi_n(s) + \int_0^\infty \frac{1}{\sqrt{\lambda}} e^{-\sqrt{\lambda} |x|} \mathcal{F}_\lambda \phi(s;\lambda) \, d\lambda \right] \tag{23}$$

or

$$\Phi_{\rm f}(r,s,\tau) = -e^{-i\nu\tau} \left[\frac{i}{4} \sum_{n=0}^{\infty} H_0^{(1)} \left(\sqrt{-\lambda_n} \, r \right) F_n \, \psi_n(s) + \frac{1}{2\pi} \int_0^\infty K_0 \left(\sqrt{\lambda} \, r \right) \mathcal{F}_\lambda \, \phi(s;\lambda) \, d\lambda \right],\tag{24}$$

where $H_0^{(1)} = J_0 + iY_0$ is the Hankel function of the first kind of order 0 (representing an outward travelling wave) and K_0 is the modified Bessel function of the second kind (representing the jacket). Both are logarithmically singular on r = 0. (The factors multiplying the sum and integral in Equation (24) may be derived by integrating Equation (22) over a disk of arbitrary radius and applying the divergence theorem and several Bessel function identities.) The coefficients F_n and \mathcal{F}_{λ} are as given by Equations (12–13). Written in these forms, the continuum contribution is real and the discrete contribution is complex. For the axisymmetric case there is a logarithmic singularity at r = 0 in both the continuum term and the real part of the discrete term. The imaginary part of the discrete term is not singular.

An alternate construction, where Φ or $\partial \Phi/\partial s$ is prescribed directly on the axis, is discussed briefly in Appendix A. We now restrict attention to the axisymmetric point source, $f(s) = \delta(s - \sigma)$, $\sigma > 1$. The δ -function case is rather tricky numerically. It is again best to extract the large- λ behaviour from the integrand and sum it exactly in the sense of generalized functions. To that end we rewrite the continuum integral (with $\mathcal{F}_{\lambda} = \sigma^{1+2\mu} \mathcal{A}_{\lambda} \phi(\sigma; \lambda)$) in the form

$$\int_{0}^{\infty} K_{0}(\sqrt{\lambda} r) \mathcal{F}_{\lambda} \phi(s;\lambda) d\lambda = \frac{1}{2} \left(\frac{1}{\sqrt{r^{2} + (s + \sigma - 2)^{2}}} + \frac{1}{\sqrt{r^{2} + (s - \sigma)^{2}}} \right) \left(\frac{\sigma}{s} \right)^{\mu + \frac{1}{2}} + \lim_{\lambda_{\max} \to \infty} \left[\sigma^{1+2\mu} \int_{0}^{\lambda_{\max}} K_{0}(\sqrt{\lambda} r) \mathcal{A}_{\lambda} \phi(\sigma;\lambda) \phi(s;\lambda) d\lambda - \int_{0}^{\lambda_{\max}} K_{0}(\sqrt{\lambda} r) a_{\lambda}(s,\sigma) d\lambda \right], \quad r \neq 0,$$
(25)

where the first term on the right hand side is the exact limit of the second integral in square brackets. It's form indicates that the dominant high-wavenumber contribution to the continuum integral is simply radial inverse-distance falloff from the source at $(0, \sigma)$ and its image at $(0, 2 - \sigma)$. As before, a_{λ} is given by Equation (19). Then both the first and second integrals need only be integrated numerically over $0 < \lambda < \lambda_{\max}$ for sufficiently large but in practice moderate λ_{\max} ($(10/r)^2$ is typically more than adequate), since their integrands nearly cancel at large λ . This device significantly reduces numerical noise at small r, but is unnecessary at large r where the decaying Bessel- K_0 accelerates convergence.

Figure 3 and accompanying animations illustrate the generation of f- and p_1 modes by axisymmetric δ -function sources of two depths (and frequencies; the second panel corresponds to a higher frequency so as to make the p_1 mode shallower for graphical purposes).

3.2. Surface Velocity

From a seismic perspective, we may be most interested in the observed vertical component of velocity at the surface, $v_z = -i \nu \partial \Phi / \partial s$ (where a dimensional scaling $\sqrt{g z_0 / m}$ has been removed). Since $\partial \Phi / \partial s = -(\nu^2 / m) \Phi$ at the surface by boundary condition (4), we may identify v_z with Φ there, apart from a normalization.

The contour plots in Figure 3 and accompanying animations suggest that the *f*-mode is preferentially excited by shallow sources, and the *p*-modes by deeper excitation, presumably because the *f*-mode eigenfunction is dominant near the surface, with the *p*-modes residing considerably deeper (see Figure 1). This poses the question of which modes precisely are excited by a frequency ν point source at depth σ . At sufficiently large radius (beyond the jacket) the surface velocity power is dominated by the discrete spectrum and the Hankel functions become essentially complex

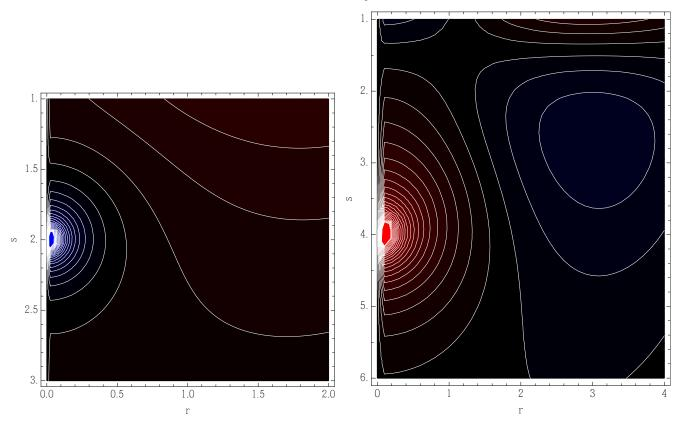


Figure 3. Animations (contour plots of $\Phi_{\rm f}$) for the axisymmetric point source with $\nu = 1$, $\sigma = 2$ (left) and $\nu = 2$, $\sigma = 4$ (right), illustrating the generation of respectively the *f*-mode by a shallow source and the p_1 mode by a deeper source. Blue and red shading indicates different signs of Φ . The colour maps and contour sequences are clipped near the source. Run with 'Loop' set. Files: Deltad_1_2.mp4 and Deltad_2_4.mp4.

exponentials (with an $r^{-1/2}$ amplitude factor), so we have the usual Fourier orthogonality in the horizontal plane, allowing us to write velocity power as¹

$$P(r) \propto \frac{1}{r} \sum_{n=0}^{\infty} \frac{1}{\sqrt{-\lambda_n}} \left| F_n \psi_n(1) \right|^2 \,. \tag{26}$$

This may be summed, and the fractions in each of the modes n, with n = 0 corresponding to the f-mode and n > 0 to p_n , may be calculated for various frequencies and source depths. The results are summarised in Figure 4.

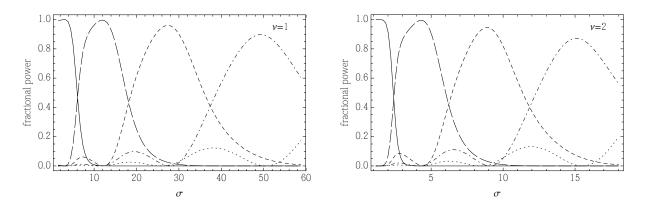


Figure 4. Fractional surface power in the f (full curve), p_1 (long dash), p_2 (short dash), p_3 (dot-dashed), and p_4 (dotted) modes excited by a harmonic axisymmetric δ -function source of frequency ν placed at depth σ . Left: $\nu = 1$; right: $\nu = 2$. In each graph, the σ is arbitrarily chosen to range down to the p_4 Lamb depth, $s_L = -\nu^2/\lambda_4$. We see that fractional power is almost exclusively dependent on nand σ/s_L alone.

 1 The $|H_0^{(1)}(k_n\,r)|^2$ term decays with radius as $2\,\pi^{-1}k_n^{-1}r^{-1}$ for sufficiently large r .

The dependence on frequency may be understood by recourse to the complete polytrope, which extends all the way up to z = 0 and is a pure power law with no length scale. Its discrete eigenvalues are exactly $\omega^2 = gk(1 + 2n/m)$. The depth dependence of its eigenfunctions therefore scales exactly with k^{-1} and hence with ω^{-2} . Consequently, *p*-mode excitation as a function of point source depth can depend only on depth through kz or equivalently $\omega^2 z$. For the truncated polytrope this is only approximately true. Nevertheless, Figure 4 indicates that it is a good approximation.

Figure 5 depicts surface v_z as a function of radius for four source depths of frequency $\nu = 1$. It is clear that the acoustic jacket at the surface extends ever farther as the source moves deeper. In each case there is of course a very compact logarithmic singularity in both the discrete and continuum velocities, but these cancel exactly in the full solution, since the current case is equivalent to specifying $2\pi\Phi(0, s, \tau)/\ln r \to f(s) e^{-i\nu\tau}$ as $r \to 0$ (see Appendix A), which vanishes at the surface for $f(s) = \delta(s - \sigma)$. This does not mean that Φ vanishes at r = 0, s = 1, only that the singular part does. That leaves only nonsingular components. We refer to this as 'healing' the logarithmic singularity, though the $\sigma = 1.2$ case in Figure 5 illustrates that the healing can still leave a sharp velocity peak at r = 0 if the source is too shallow, as one might expect. The removal of the logarithmic singularity still leaves a broader continuum jacket as is apparent from the grey curve in the figure. Apart from the very shallow source case, it is interesting that even this 'outer' jacket seems to largely counteract a similar feature in the real part of the discrete solution, further hiding the source from view. In the 2D cartesian case (Equation (23)), where there is no singularity, only this regular part of the jacket exists.

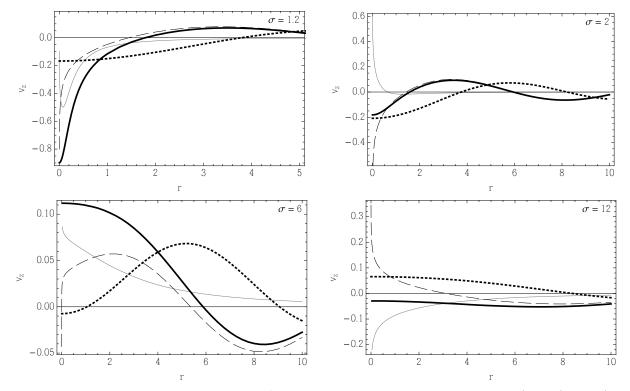


Figure 5. Surface vertical velocity v_z against radius r for δ -function sources at four different depths: $\sigma = 1.2$ (top left); $\sigma = 2$ (top right); $\sigma = 6$ (bottom left); and $\sigma = 12$ (bottom right). Note that the $\sigma = 1.2$ case is depicted over a reduced radius to better display its behaviour near the origin. In each case the thick black full and dotted curves represent real and imaginary parts of the full solution. The grey curve represents the continuum velocity (which is purely real). The dashed curve is the real part of the discrete component (the imaginary part is again the thick dotted curve).

The dependence of surface signature on frequency is illustrated in Figure 6 for a shallow point source at $\sigma = 1.2$, *i.e.* only some 57 km below the surface. At high frequency $\nu = 2$ (8.1 mHz) the discrete spectrum dominates since the jacket is extremely narrow (grey curve), and merely cancels the singularity in the discrete solution (dashed). On the other hand, small-r surface velocities are progressively dominated by the continuous spectrum as ν diminishes. Since the dominant behaviour a_{λ} of that contribution is independent of ν (see Equation (19)), we expect only weak dependence on frequency of v_z at small r as $\nu \to 0$. This is illustrated by the $\nu = 0.5$ (2 mHz) and 0.25 (1 mHz) cases in Figure 6 being very similar. In both instances, there is a prominent and compact surface velocity feature immediately above the source. It is produced by the continuum (grey curve), suggesting that shallow low frequency jackets are potentially visible. The near-field is made more apparent at low frequencies because of the very low amplitude of the far-field. As the source is moved deeper, the ability of the continuum to heal and hide comes to the fore, and the surface 'bump' becomes much less prominent.

Despite the acoustic jacket being composed of a continuum of horizontal wavenumbers, its effect at the surface is to heal the logarithmic singularity and make further relatively minor changes to v_z within a small radius about the source

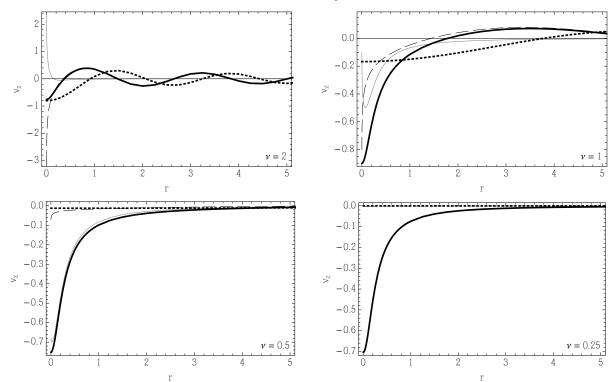


Figure 6. As for the $\sigma = 1.2$ case of Figure 5, but with frequencies $\nu = 2$ (top left), $\nu = 1$ (top right), $\nu = 0.5$ (bottom left) and $\nu = 0.25$ (bottom right). In each case the thick black full and dotted curves represent real and imaginary parts of the full solution respectively. The grey curve represents the continuum velocity. The dashed curve is the real part of the discrete component.

axis. Nevertheless, there may still be some measure of continuum power observable that shows up in the seismic power maps. To look for this we run a 'slit' across the disk through the axis of the source, and compute the vertical velocity power spectrum for two source depths (Figure 7). Using HMI-like per pixel spatial resolution $\Delta r = 1.27$, there is no sign of any significant inter-ridge power in either case. The sources have very effectively hidden themselves.

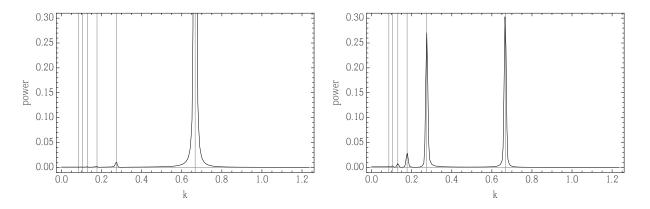


Figure 7. Surface velocity power spectra of $\sqrt[4]{r^2 + 1}v_z$ along a slit through the source axes for $\nu = 1$ sources at $\sigma = 2$ (left) and $\sigma = 6$ (right). The factor $\sqrt[4]{r^2 + 1}$ removes the $1/\sqrt{r}$ geometric amplitude attenuation without killing off the signal at r = 0. We use a spatial grid of 1024 points of spacing $\Delta r = 1.27$ (comparable to HMI resolution) and apply Hann windowing to suppress spurious side lobes. The vertical grey lines represent the eigen-wavenumbers of the f- and first five p-modes (right to left). As we saw earlier, the shallow source overwhelmingly excites the f-mode (peak power around 2.4 at this resolution), whereas the deeper source excites substantial f and p_1 power, and even noticeable $p_2, \dots p_4$. No significant background power is apparent. The f-mode peak is cut off for graphical purposes in the left panel, but extends up to about 2.4 at this resolution. The normalization of the two sources is the same.

4. CONCLUSIONS

The acoustic continuum is an intrinsic component of the Sun's interior wave field, particularly for small scale sources not resolvable by summation over the discrete modes. We have summarized the theory of Bogdan & Cally (1995) and

9

applied it to constructing compact sources, in particular point sources. This has allowed us to visualise the role of the near-field in generating f- and p-modes, and to quantify the relative proportions of surface velocity power going into each of the discrete modes from monochromatic point sources of varying frequency and depth. As expected, shallow sources preferentially excite the f-mode, with subsequent p-modes taking precedence as the source is moved deeper or the frequency increased.

The significance of the continuum 'acoustic jacket' for observationally accessible surface velocities is explored in Section 3.2. Within a small radius determined by source depth, the continuum plays a significant role. It heals the coordinate singularity at r = 0, but does so with (of course) a continuum of wavenumbers. (In the real Sun, compact acoustic sources will have some non-zero spatial extent, possibly hundreds of km or more, making the logarithmic singularity irrelevant, but the 'outer' jacket will persist.) The resulting surface v_z displays a simple sinusoidal behaviour that is basically unremarkable, except if the source is very shallow indeed (see the $\sigma = 1.2$ case in Figure 5 and the low frequency cases of Figure 6). The effects of the continuous spectrum for buried point sources do not contribute substantially to background power in the surface doppler power spectrum for the cases considered.

The fact that the wave field close to the source beneath the surface is dominated by the jacket modes must surely place limits on how well reconstructive techniques such as Acoustic Holography (Lindsev & Braun 2000) can image them. We have not attempted this, but the optical assumptions underlying the method clearly break down within the jacket, irrespective of any further finite wavelength effects.

APPENDIX

WAVE FIELD MATCHING TO A PRESCRIBED SAUSAGE OR KINK OSCILLATION

An alternate scenario relevant to a thin vertical magnetic flux tube at r = 0 is to directly prescribe the pressure perturbation Φ (the axisymmetric sausage mode) or the radial displacement $\partial \Phi / \partial r$ (the kink wave, with an $e^{\pm i\theta}$ azimuthal dependence) on the axis. For the kink, with $2\pi r^2 \partial \Phi / \partial r \to f(s) e^{i(\pm \theta - \nu \tau)}$ as $r \to 0$,

$$\Phi_{\mathbf{k}}(r,\theta,s,\tau) = -e^{i(\pm\theta-\nu\tau)} \left[\frac{i}{4} \sum_{n=0}^{\infty} \sqrt{-\lambda_n} H_1^{(1)} \left(\sqrt{-\lambda_n} r \right) F_n \psi_n(s) + \frac{1}{2\pi} \int_0^\infty \sqrt{\lambda} K_1 \left(\sqrt{\lambda} r \right) \mathcal{F}_\lambda \phi(s;\lambda) d\lambda \right], \quad (A1)$$

where we have used $H_{-1}^{(1)}(z) = -H_1^{(1)}(z)$ and $K_{-1}(z) = K_1(z)$. For the sausage mode with $2\pi\Phi(0,s,\tau)/\ln r \rightarrow 0$ $f(s) e^{-i\nu\tau}$ as $r \to 0$,

$$\Phi_{s}(r,s,\tau) = -e^{-i\nu\tau} \left[\frac{i}{4} \sum_{n=0}^{\infty} H_{0}^{(1)} \left(\sqrt{-\lambda_{n}} r \right) F_{n} \psi_{n}(s) + \frac{1}{2\pi} \int_{0}^{\infty} K_{0} \left(\sqrt{\lambda} r \right) \mathcal{F}_{\lambda} \phi(s;\lambda) d\lambda \right]$$

$$= \Phi_{f}(r,s,\tau) .$$
(A2)

We see that the axisymmetric forced case and the sausage case are equivalent. We will not pursue the kink case here, except to note that the added factor of $\sqrt{\lambda}$ in the integrand emphasises higher wavenumbers, meaning that the kink jacket is more tightly bound to the source.

The author thanks Sergey Zharkov for asking the question.

REFERENCES

Barnes, G. & Cally, P. S. 2000, Sol. Phys., 193, 373 Bender, C. M. & Orszag, S. A. 1978, Advanced Mathematical Methods for Scientists and Engineers (McGraw-Hill, New York (now Bender, C. M. & Orszag, S. A. 1978, Advanced Mathematical Methods for Scientists and Engineers (McGraw-Hill, New York (now published by Springer))
Bogdan, T. J., & Cally, P. S. 1995, ApJ, 453, 919
Bogdan, T. J., Hindman, B. W., Cally, P. S., & Charbonneau, P. 1996, ApJ, 465, 406
Cally, P. S. 1986, Sol. Phys., 103, 277
Cally, P. S., Bogdan, T. J., & Zweibel, E. G. 1994, ApJ, 437, 505
DLMF. 2012, NIST Digital Library of Mathematical Functions, http://dlmf.nist.gov/, Release 1.0.5 of 2012-10-01, online companion to

- Olver et al. (2010)

- Olver et al. (2010) Donea, A., Lindsey, C., & Braun, D. C. 2000, Sol. Phys., 192, 321 Goldreich, P., Murray, N., & Kumar, P. 1994, Astrophys. J., 424, 466 Hindman, B. W. & Jain, R. 2012, ApJ, 746, 66 Jain, R., Hindman, B. W., Braun, D. C., & Birch, A. C. 2009, ApJ, 695, 325 Lindsey, C. & Braun, D. C. 2000, Sol. Phys., 192, 261 Olver, F. W. J., Lozier, D. W., Boisvert, R. F., & Clark, C. W., eds. 2010, NIST Handbook of Mathematical Functions (New York, NY: Constitute Heinemitte Brand) write conversion of DLME (2012) Cambridge University Press), print companion to DLMF (2012)
- Samadi, R., Nordlund, Å., Stein, R., Goupil, M., & Roxburgh, I. 2003, Astron. Astrophys., 403, 303
- Stein, R. & Nordlund, Å. 2001, Astrophys. J., 546, 585