# Transverse oscillations in solar spicules induced by propagating Alfvénic pulses

H. Ebadi<sup>1</sup> • M. Hosseinpour • Z. Fazel

**Abstract** The excitation of Alfvénic waves in the solar spicules due to the localized Alfvénic pulse is investigated. A set of incompressible MHD equations in two dimensional x - z plane with steady flows and sheared magnetic fields is solved. Stratification due to gravity and transition region between chromosphere and corona are taken into account. An initially localized Alfvénic pulse launched below the transition region can penetrate from transition region into the corona. We show that the period of transversal oscillations is in agreement with those observed in spicules. Moreover, it is found that the excited Alfvénic waves spread during propagation along the spicule length, and suffer efficient damping of the oscillations amplitude. The damping time of transverse oscillations elongated with decrease in  $k_b$  values.

Keywords Sun: spicules · Alfvénic pulses

## 1 Introduction

Spicules are one of the most fundamental components of the solar chromosphere. They are seen in chromospheric spectral lines at the solar limb at speeds of about 20 - 25 km s<sup>-1</sup> propagating from the chromosphere into the solar corona (Zaqarashvili & Erdélyi 2009). Their diameter and length varies from spicule to spicule having the values from 400 km to 1500 km and from 5000 km to 9000 km, respectively. The typical lifetime of them is 5-15 min. The typical electron density at heights where the spicules are observed is approximately  $3.5 \times 10^{16} - 2 \times 10^{17} \text{ m}^{-3}$ , and their temperatures are estimated as 5000 - 8000 K (Beckers 1968; Sterling 2000). Kukhianidze et al. (2006); Zaqarashvili et al. (2007) by analyzing the height series of  $H\alpha$  spectra in solar limb spicules observed their transverse oscillations with the estimated period of 20-55 and 75-110s. More recently, Ebadi et al. (2012a) based on Hinode/SOT observations estimated the oscillation period of spicule axis around 180 s.

Despite the large body of theoretical and observational works devoted to the spicules, their ejection mechanism is not clear yet. In other words, observations with high spatial resolutions are needed to distinguish their origin. The Alfvén waves are usual candidates for energy transport from the lower layers of the solar atmosphere to the corona (De Pontieu et al. 2007; Tsiklauri et al. 2002). Hollweg (1982) showed that the Alfvén waves may be nonlinearly coupled to fast magnetoacoustic shocks, which may lead to spicule formation. Cargill et al. (1997) performed the numerical simulations of the propagation of Alfvénic pulses in two dimensional magnetic field geometries. They concluded that for an Alfvénic pulse the time at which different parts of the pulse emerge into the corona depends on the plasma density and magnetic field properties. Moreover, they discussed that this mechanism can interpret spicule ejection forced through the transition region. Kudoh & Shibata (1999) used the random nonlinear Alfvénic pulses and concluded that the transition region lifted up to more than  $\sim 5000$  km (i.e. the spicule produced). Del Zanna et al. (2005) studied the

H. Ebadi

Astrophysics Department, Physics Faculty, University of Tabriz, Tabriz, Iran

e-mail: hosseinebadi@tabrizu.ac.ir

M. Hosseinpour

Plasma Physics Department, Physics Faculty, University of Tabriz, Tabriz, Iran

Z. Fazel

Astrophysics Department, Physics Faculty, University of Tabriz, Tabriz, Iran

<sup>&</sup>lt;sup>1</sup>Research Institute for Astronomy and Astrophysics of Maragha, Maragha 55134-441, Iran.

propagation and evolution of Alfvénic pulses through coronal arcades. Their results showed a strong spreading of the initially localized pulses due to variations of Alfvén speed with height and efficient damping of oscillations. In addition, they concluded that the background density and Alfvén speed should be considered as key ingredients in models. Murawski & Zaqarashvili (2010) studied the upward propagation of a velocity pulse launched initially below the transition region. The pulse quickly steepens to a shock which may form the spicules. They concluded that such a model may explain speed, width, and heights of classical spicules. Rae & Roberts (1982) illustrated that impulsive motions may propagate along an intense tube. Information (in the form of a wave front) propagates at the subsonic and subAlfvénic tube speed. As the wave front of an impulsively generated disturbance propagates along the tube, it trails behind it a wake, which oscillates at cut-off frequency. The significance of cutoff frequency depends upon what are the circumstances creating the motions. If disturbances are impulsively generated, then wave propagation occurs and the existence of cut-off frequency is manifest in the creation of an oscillatory wake. Hasan & Kalkofen (1999) examined the generation of waves in vertical flux tubes in the magnetic network through the impulsive excitation by granules. The buffering action of a granule on a flux tube at a certain level excites a pulse that travels away from the source region with tube speed. After the passage of the pulse, the atmosphere oscillates at the cut-off period of the mode, with amplitude that slowly decays in time. Zaqarashvili & Skhirtladze (2008) concluded that photospheric granulation may excite transverse pulses in anchored vertical magnetic flux tubes. The pulses propagate upward along the tubes while oscillating wake is formed behind the wave front in a stratified atmosphere. The pulses carry almost all the energy of initial perturbations, while the energy in wake oscillations is much smaller.

In the present work we perform two-dimensional simulations of MHD equations and show that the Alfvénic pulse which is launched below the transition region can excite Alfvén waves and reach the height where spicules are observed. Section 2 gives the basic equations and theoretical model. In section 3 numerical results are presented and discussed, and a brief summary is followed in section 4.

# 2 Theoretical modeling

We keep effects of stratification due to gravity in 2D x-z plane in the presence of steady flow and shear field.

Since the excitation of incompressible Alfvén waves due to Alfvénic pulses is the main goal of this work, so the continuity and energy equations are not considered. The ideal MHD equations used are as follows:

$$\rho(\frac{\partial \mathbf{v}}{\partial t} + \mathbf{v} \cdot \nabla \mathbf{v}) = -\nabla p + \rho \mathbf{g} + \frac{1}{\mu} (\nabla \times \mathbf{B}) \times \mathbf{B}, \qquad (1)$$

$$\frac{\partial \mathbf{B}}{\partial t} = \nabla \times (\mathbf{v} \times \mathbf{B}),\tag{2}$$

$$p = \frac{\rho RT}{\mu}.$$
(3)

Here,  $\rho$  is the plasma density; T is the plasma temperature in Kelvin; R is the universal gas constant, and  $\mu$  is the mean molecular weight. We assume that the spicules are highly dynamic with speeds that are significant fractions of the Alfvén speed. Perturbations are assumed independent of y, i.e.:

$$\mathbf{v} = v_0 \hat{k} + v_y(x, z, t) \hat{j} 
\mathbf{B} = B_{0x}(x, z) \hat{i} + B_{0z}(x, z) \hat{k} + b_y(x, z, t) \hat{j},$$
(4)

and the equilibrium sheared magnetic field is twodimensional and divergence-free as (Del Zanna et al. 2005; Murawski & Zaqarashvili 2010):

$$B_{0x}(x,z) = B_0 e^{-k_b z} \cos[k_b(x-a)]$$
  

$$B_{0z}(x,z) = -B_0 e^{-k_b z} \sin[k_b(x-a)],$$
(5)

with a as the spicule radius. Since the equilibrium magnetic field is force-free, therefore the pressure gradient is balanced by the gravity force, which is assumed to be  $\mathbf{g}=-\mathbf{g} \hat{k}$  via this equation:

$$-\nabla p_0(z) + \rho_0(z)\mathbf{g} = 0, \tag{6}$$

and the pressure in an equilibrium state is:

$$p_0(z) = p_0 \exp\left(-\int_{z_r}^z \frac{dz'}{\Lambda(z')}\right).$$
(7)

The density profile is in the form of:

$$\rho_0(z) = \frac{\rho_0 T_0}{T_0(z)} \exp\left(-\int_{z_r}^z \frac{dz'}{\Lambda(z')}\right),\tag{8}$$

with

$$\Lambda(z) = \frac{RT_0(z)}{\mu g},\tag{9}$$

where the temperature profile is taken here as a smoothed step function, i.e.:

$$T_0(z) = \frac{1}{2} T_c \left[ 1 + d_t + (1 - d_t) \tanh(\frac{z - z_t}{z_\omega}) \right], \qquad (10)$$

here  $d_t = T_{ch}/T_c$  with  $T_{ch}$  denoting the chromosphere temperature at its lower part. The symbol  $T_c$  corresponds to the temperature of the solar corona that is separated from the chromosphere by the transition region, which has the width of  $z_w = 200 \ km$ , and is located at the  $z_t = 2000 \ km$  above the solar surface. We put  $T_{ch} = 15 \times 10^3 \ K$  and  $T_c = 3 \times 10^6 \ K$ .

Figure 1 shows the equilibrium density and magnetic field with respect to x, and z (all quantities in these plots are non-dimensional).

The linearized dimensionless MHD equations with these assumptions are:

$$\frac{\partial v_y}{\partial t} + v_0 \frac{\partial v_y}{\partial z} = \frac{1}{\rho_0(z)} \left[ B_{0x}(x,z) \frac{\partial b_y}{\partial x} + B_{0z}(x,z) \frac{\partial b_y}{\partial z} \right],$$
(11)

$$\frac{\partial b_y}{\partial t} + v_0 \frac{\partial b_y}{\partial z} = B_{0x}(x, z) \frac{\partial v_y}{\partial x} + B_{0z}(x, z) \frac{\partial v_y}{\partial z}, \qquad (12)$$

where the densities, velocities, the magnetic field, time and space coordinates are normalized to  $\rho_0$  (the plasma density at dimensionless z = 6),  $V_{A0} \equiv B_0/\sqrt{\mu_0\rho_0}$ ,  $B_0$ ,  $\tau$  (the time scale of transit Alfvén time defined as  $\tau = a/V_{A0}$ ), a (spicule radios), respectively. Also the gravity acceleration is normalized to  $a/\tau^2$ . Eqs. 11, and 12 should be solved under following initial conditions:

$$v_y(x, z, t = 0) = A_v \exp\left[-\frac{(x - x_0)^2 + (z - z_0)^2}{w^2}\right]$$
  
$$b_y(x, z, t = 0) = A_b \sin(\pi x) \sin(\pi z), \quad (13)$$

where the initial magnetic perturbation amplitude is set to be  $A_b = 10^{-7}$ , and  $(x_0, z_0)$  determine the center of an initial pulse where it has the maximum speed.

#### 3 Numerical results and discussion

To solve the coupled Eqs. 11, and 12 numerically, the finite difference and the Fourth-Order Runge-Kutta methods are used to take the space and time derivatives, respectively. We set the number of mesh-grid points as  $256 \times 256$ . In addition, the time step is chosen as 0.001, and the system length in the x and z dimensions (simulation box sizes) are set to be (0,2) and

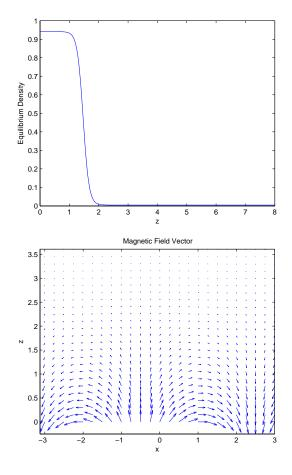


Fig. 1 (Color online) Dimensionless equilibrium density and total magnetic field plots with respect to dimensionless x, and z space coordinates ( $k_b = \pi/3$ ).

(0,8). The parameters in spicule environment are as follows: a (spicule radios)=1000 km,  $\omega = 0.3a = 300 km$  (the width of Gaussian packet), L=8000 km (Spicule length),  $v_0 = 25 km/s$ ,  $n_e = 11.5 \times 10^{16} m^{-3}$ ,  $B_0 = 1.2 \times 10^{-3} Tesla$ ,  $T_0 = 14 \ 000 \ K$ ,  $g = 272 \ ms^{-2}$ ,  $R = 8300 \ m^2 s^{-1} k^{-1}$  (universal gas constant),  $V_{A0} = 77.5 \ km/s$ ,  $\mu = 0.6$ ,  $\tau = 13 \ s$ ,  $\rho_0 = 1.9 \times 10^{-10} \ kgm^{-3}$ ,  $p_0 = 3.7 \times 10^{-2} \ Nm^{-2}$ ,  $\mu_0 = 4\pi \times 10^{-7} \ TmA^{-1}$ ,  $z_r = 6000 \ km$  (reference height),  $z_w = 200 \ km$ ,  $z_t = 2000 \ km$ ,  $A_v = 7.75 \ km/s$ ,  $x_0 = 1$ ,  $z_0 = 0.5$  (Ebadi et al. 2012b; Ebadi & Hosseinpour 2013).

Figure 2 shows 3D plots of the perturbed velocity with respect to x, z at t = 13s, t = 130s, and t = 185sfor  $k_b = \pi/3$ . The initial pulse amplitude is 7.75 km/s and is located in x = 1000 km, and z = 500 km. It shows that the initially localized Alfvénic pulse, which is launched below the transition region, propagates upward. We prefer to show the 3D plots of the perturbed velocity in the case of  $k_b = \pi/3$ . Putting  $k_b = \pi/3$  in the equilibrium magnetic field leads to a pulse which propagates slowly regarding the total propagation distance. So that, analyzing the temporal behavior of the pulse becomes easy. As seen, the initially localized pulse during propagation suffers significant spreading along the spicule length due to the variations of Alfvén speed with height. This leads to an efficient damping of the oscillations amplitude (phase mixing).

Similar to figure 2, in figure 3 the same plots of the perturbed velocity with respect to x, z at t = 26s, t = 78s, and t = 130s for  $k_b = \pi/3$  are presented, but the initial pulse is now located at x = 2500 km, and z = 500 km. Obviously, the similar pattern of upward propagation of the initially localized Alfvénic pulses repeated here.

Figure 4 illustrates variations of transversal component of the perturbed velocity with time in x = 1900km, and z = 2500 km for different values of  $k_b$ . The initial pulse may excite the wake in stratified atmosphere which oscillates at cut-off frequency. In the top-left panel  $(k_b = \pi/3)$  of figure 4, the oscillatory wake behind the initial pulse is presented. The period of the oscillatory wake corresponds to the period of transverse oscillations of spicules observed by Zagarashvili et al. (2007). The same pattern is appeared in other panels but with different periodicity values. An another interesting result, which can be seen in different panels of figure 4 is that the damping time of oscillations is elongated towards the smaller  $k_b$  values. The phase mixing and stratification due to gravity are the responsible mechanisms in damping of the oscillations, and their efficiency reduce in small  $k_b$  values (Ebadi et al. 2012b; Ebadi & Hosseinpour 2013). We have not found any observational signature of this result in the literature (thanks to De Pontieu, B. for his useful comment

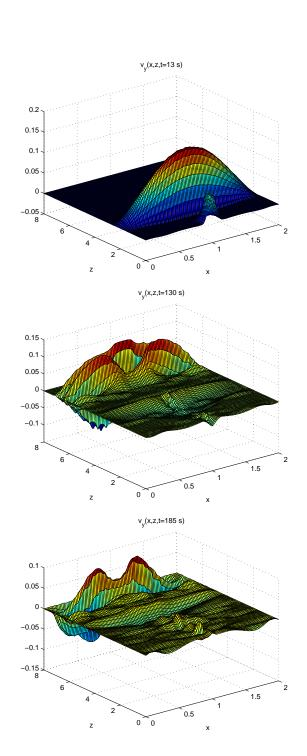


Fig. 2 (Color online) The 3D plots of the transversal component of the perturbed velocity with respect to x, z in t = 13s, t = 130s, and t = 185s for  $k_b = \pi/3$ .

about this point). It is, in fact, a very difficult measurement.

### 4 Conclusion

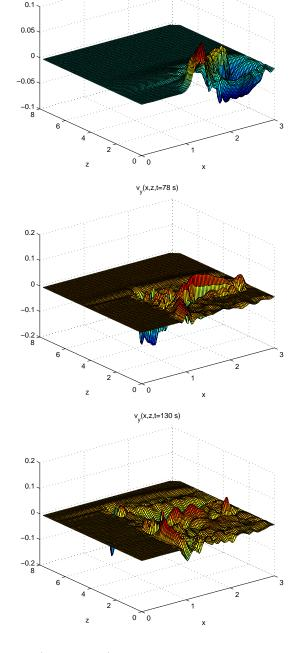
The initially localized Alfvénic pulse propagation in a medium with steady flows and sheared magnetic field is investigated. We take into account the stratification due to gravity and the transition region between chromosphere and corona. An initially localized pulse can excite the Alfvénic waves in the medium. It is shown that these waves can penetrate from the transition region into the corona. The period of transverse oscillations (wake) that are induced in the medium due to the propagation of the Alfvénic waves are in agreement with those observed in spicules. Moreover, It is discussed that the excited Alfvénic waves during propagation along the spicule length suffer efficient damping of the oscillations amplitude. This can be related to the variations of Alfvén speed with height (phase mixing) and gravitational stratification. It is interesting that the damping time of oscillations is elongated with the smaller  $k_b$  values. In other words, the phase mixing and stratification efficiency reduce in small  $k_b$  values.

Acknowledgements This work has been supported financially by the Research Institute for Astronomy and Astrophysics of Maragha (RIAAM) under research project No. 1/2782-38, Maragha, Iran.

## References

- Beckers, J.M.: Sol. Phys. 3, 367 (1968)
- Cargill, P. J., Spicer, D. S., Zalesak, S. T.: Astrophys. J. 488, 854 (1997)
- Del Zanna, L., Schaekens, E., Velli, M.: Astron. Astrophys. 431, 1095 (2005)
- De Pontieu, B., McIntosh, S.W., Carlsson, M., et al.: Science **318**, 1574 (2007)
- Ebadi, H., Hosseinpour, M.: Astrophys. Space Sci. **343**, 11(2013)
- Ebadi, H., Hosseinpour, M., Altafi-Mehrabani, H.: Astrophys. Space Sci. 340, 9 (2012)
- Ebadi, H., Zaqarashvili, T.V., Zhelyazkov, I.: Astrophys. Space Sci. **337**, 33 (2012)
- Hasan, S.S., Kalkofen, W.: Astrophys. J. **519**, 899 (1999)
- Hollweg, J.V.: Astrophys. J. **257**, 345 (1982)
- Kudoh, T., Shibata, K.: Astrophys. J. 514, 493 (1999)
- Kukhianidze, V., Zaqarashvili, T. V., Khutsishvili, E.: Astron. Astrophys. 449, 35 (2006)
- Murawski, K., Zaqarashvili, T.V.: Astron. Astrophys. **519**, A8 (2010)
- Rae, I.C., Roberts, B.: Astrophys. J. 256, 761 (1982)

Fig. 3 (Color online) The 3D plots of the transversal component of the perturbed velocity with respect to x, z in t = 26s, t = 78s, and t = 130s for  $k_b = \pi/3$ .



v, (x,z,t=26 s)

- Sterling, A.C. 2000, Sol. Phys. 196, 79 (2000)
- Tsiklauri, D., Nakariakov, V. M., Arber, T. D.: Astron. Astrophys. **395**, 285 (2002)
- Zaqarashvili, T.V., Erdélyi, R.: Space Sci. Rev. **149**, 335 (2009)
- Zaqarashvili, T. V., Khutsishvili, E., Kukhianidze, V., Ramishvili, G.: Astron. Astrophys. **474**, 627 (2007)
- Zaqarashvili, T.V., Skhirtladze, N.: Astrophys. J. **683**, 91 (2008)

This manuscript was prepared with the AAS  ${\rm IAT}_{\rm E}\!{\rm X}$  macros v5.2.

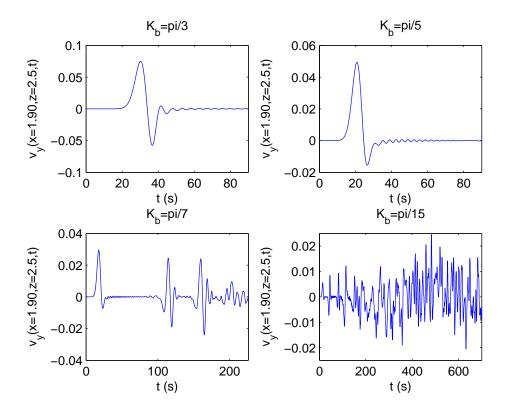


Fig. 4 (Color online) The time variations of transversal component of perturbed velocity in detection point (x = 1900 km, and z = 2500 km) for different values of  $k_b$ .