THE POST-MERGER MAGNETIZED EVOLUTION OF WHITE DWARF BINARIES: THE DOUBLE-DEGENERATE CHANNEL OF SUB-CHANDRASEKHAR TYPE IA SUPERNOVAE AND THE FORMATION OF MAGNETIZED WHITE DWARFS

Suoqing Ji,¹ Robert T. Fisher,¹ Enrique García-Berro,^{2,3} Petros Tzeferacos,^{4,5} George Jordan,^{4,5} Dongwook Lee,^{4,5} Pablo Lorén-Aguilar,⁶ Pascal Cremer,⁷ Jan Behrends ⁸

Accepted in ApJ

ABSTRACT

Type Ia supernovae (SNe Ia) play a crucial role as standardizable cosmological candles, though the nature of their progenitors is a subject of active investigation. Recent observational and theoretical work has pointed to merging white dwarf binaries, referred to as the double-degenerate channel, as the possible progenitor systems for some SNe Ia. Additionally, recent theoretical work suggests that mergers which fail to detonate may produce magnetized, rapidly-rotating white dwarfs. In this paper, we present the first multidimensional simulations of the post-merger evolution of white dwarf binaries to include the effect of the magnetic field. In these systems, the two white dwarfs complete a final merger on a dynamical timescale, and are tidally disrupted, producing a rapidly-rotating white dwarf merger surrounded by a hot corona and a thick, differentially-rotating disk. The disk is strongly susceptible to the magnetorotational instability (MRI), and we demonstrate that this leads to the rapid growth of an initially dynamically weak magnetic field in the disk, the spin-down of the white dwarf merger, and to the subsequent central ignition of the white dwarf merger. Additionally, these magnetized models exhibit new features not present in prior hydrodynamic studies of white dwarf mergers, including the development of MRI turbulence in the hot disk, magnetized outflows carrying a significant fraction of the disk mass, and the magnetization of the white dwarf merger to field strengths $\sim 2 \times 10^8$ G. We discuss the impact of our findings on the origins, circumstellar media, and observed properties of SNe Ia and magnetized white dwarfs.

Subject headings: supernovae: general — supernovae: individual (2011fe) — magnetohydrodynamics — white dwarfs — ISM: supernova remnants

1. INTRODUCTION

Type Ia supernovae (SNe Ia) are among the most energetic explosions in the known universe, releasing 10^{51} erg of kinetic energy and synthesizing $0.7 M_{\odot}$ of radioactive ⁵⁶Ni in the ejecta of a typical brightness explosion. The discovery of the Phillips relation (Phillips 1993) enabled the use of Type Ia supernova (SN Ia) as standardizable cosmological candles, and has ushered in a new era of astronomy leading to the discovery of the acceleration of the universe (Riess et al. 1998; Perlmutter et al. 1999).

The nature of the Type Ia progenitors, as well as their precise explosion mechanism, remains a subject of active investigation, both observationally as well as theoretically. Observational progress to determine the nature of the SNe Ia progenitors, as well as their underlying explosion mechanism, has accelerated in recent years,

- ¹ University of Massachusetts Dartmouth, Department of Physics, 285 Old Westport Road, North Dartmouth, 02740.
- ² Departament de Física Aplicada, Universitat Politècnica de Catalunya, c/Esteve Terrades, 5, 08860 Castelldefels, Spain.
- ³ Institut d'Estudis Espacials de Catalunya, Ed. Nexus-201, c/Gran Capità 2-4, 08034 Barcelona, Spain.
- 4 Center for Astrophysical Thermonuclear Flashes, The University of Chicago, Chicago, IL 60637.
- ⁵ Department of Astronomy and Astrophysics, The University of Chicago, Chicago, IL 60637.
 ⁶ School of Physics, University of Exeter, Stocker Road, Ex-
- eter EX4 4QL.
- ⁷ Bethe Center for Theoretical Physics, Universität Bonn, Nussallee 12, 53115 Bonn, Germany.
- ⁸ Fachbereich Physik, Freie Universität Berlin, Arnimallee 14, 14195 Berlin, Germany.

with a series of projects, including the Palomar Transient Factory (PTF), Large Synoptic Survey Telescope, Pan-STARRS, and the Dark Energy Survey, all coming online. This progress culminated in the discovery of 2011fe in M101 by PTF on August 24, 2011 (Nugent et al. 2011). At a distance of 6.4 Mpc, 2011fe is the nearest SNe Ia detected in the last 25 years, and has proven to be the kind of SNe Ia exemplar system that SN 1987A has been for SNe II. PTF captured 2011fe within 11 hours of the explosion, making it the earliest SN Ia ever detected, and opening the gates to prompt multi-waveband followup observations in the radio, optical, UV, and X-ray bands. The first weeks of multi-wavelength follow-up observations have directly confirmed for the first time that the primary object is a carbon-oxygen white dwarf, and have placed tight constraints on the progenitor system to 2011fe, ruling out red giant as well as Roche-lobe overflowing main sequence companions (Nugent et al. 2011; Brown et al. 2012; Horesh et al. 2012; Li et al. 2011; Bloom et al. 2012).

Additionally, determinations of the SNe Ia delay time distribution (DTD) generally follow a t^{-1} power-law, consistent with expectations for double-degenerate (DD) systems (Gal-Yam & Maoz 2004; Totani et al. 2008; Maoz & Badenes 2010; Maoz et al. 2010). A related, but independent model of the supernovae rate based upon a two-component model accounting for both a prompt and delayed component also supports the existence of a delayed, DD channel (Scannapieco & Bildsten 2005; Raskin et al. 2009a). Moreover, the search for both point sources in pre-explosion archival data

and "ex-companions" in SNe Ia remnants have so far yielded no definitive candidates, with the possible contested example of Tycho's remnant (Maoz & Mannucci 2008; González Hernández et al. 2012; Schaefer & Pagnotta 2012; Edwards et al. 2012; Kerzendorf et al. 2012). Lastly, the search for hydrogen in the nebular spectra of remnants places fairly tight constraints on the amount of hydrogen ($\lesssim 10^{-2} M_{\odot}$) than can be stripped from a companion (Leonard 2007). It may be possible to understand both the absence of ex-companions and nebular hydrogen in the context of the single-degenerate channel as due to the time delay of the spin-down of the white dwarf after accretion from its companion ceases (Di Stefano & Kilic 2012). However, the weight of the observational evidence strongly suggests the viability of the DD channel model as the progenitors for some, if not the majority, of SNe Ia events.

The key conceptual challenge faced by the DD channel for SNe Ia is to explain how these models yield a thermonuclear runaway, as opposed to an accretion-induced collapse (AIC) to a neutron star. Early sphericallysymmetric models, based on Eddington accretion rates onto the white dwarf merger, suggested that double degenerate mergers will ignite a carbon-burning deflagration wave which propagates inward to the core of a $1.0 M_{\odot} 50/50$ carbon-oxygen white dwarf in $\sim 2 \times 10^4$ yr, comparable to the thermal timescale of the white dwarf merger, resulting in a AIC (Saio & Nomoto 1985, 1998, 2004). An AIC may be avoided, however, if the actual evolution within the rotating merger and fully multidimensional, magnetized accretion disk differs significantly from the one-dimensional models, and can ignite a detonation on a timescale much shorter than the inward carbon deflagration timescale (Nomoto & Iben 1985). An additional crucial difference highlighted by more recent numerical simulations deals with the thermal structure of the white dwarf merger itself (Mochkovitch & Livio 1989, 1990; Rasio & Shapiro 1995; Segretain et al. 1997; Guerrero et al. 2004; D'Souza et al. 2006; Yoon et al. 2007; Motl et al. 2007; Pakmor et al. 2010; Dan et al. 2011; Zhu et al. 2011). These simulations demonstrate that the compressional work produced during the final tidal disruption of the white dwarf binary results in a hot (~ 10^8 K) rotating white dwarf merger, quite unlike the cold (10^7 K) isothermal white dwarfs typically taken as a starting point in earlier one-dimensional studies.

Furthermore, recent work suggests that the outcome of white dwarf mergers may not always be either a SNe Ia or an AIC, but could also result in a high-field magnetic white dwarf (HFMWDs). HFMWDs have magnetic fields in excess of 10^6 G and up to 10^9 G. Very few of these white dwarfs belong to a non-interacting binary system, and moreover they are more massive than average see, for instance, Kawka et al. (2007). All these characteristics point towards a binary origin of these white dwarfs. Although long-suspected (Wickramasinghe & Ferrario 2000), it has only recently been shown that if the white dwarf merger fails either to detonate into an SNe Ia or collapse down into an AIC, it will result in a magnetized, rapidly-rotating white dwarf (García-Berro et al. 2012). Whether the magnetic white dwarf rotates rapidly or not depends on the relative orientation of the magnetic and rotational axes, as well as on the efficiency

of the various braking mechanisms.

The evolution of the white dwarf merger subsequent to the coalescence of the initial binary system remains a subject of active investigation. Numerical models have begun to relax assumptions of earlier work by modeling the accretion of the hot thick accretion disk onto the white dwarf, either by including a prescription for the accretion process and the spin-down of the merger (Yoon et al. 2007), or by employing a Shakura-Sunyaev turbulent viscosity (Shen et al. 2012; Schwab et al. 2012). Other researchers have investigated the violent mergers of super-Chandrasekhar mass white dwarf systems (Pakmor et al. 2010, 2011) and collisions (Raskin et al. 2009b). While violent mergers and collisions of white dwarfs are found by some groups to lead to detonations, these detonations may be sensitive to the initial conditions of the white dwarf merger (Motl et al. 2007; Dan et al. 2011). Because the detonations are not fully-resolved in largescale multidimensional simulations, detonations must be initiated by the choice of a suitable criterion, which is an additional issue in determining whether these systems robustly detonate – e.g. Seitenzahl et al. (2009).

In contrast, sub-Chandrasekhar mergers are more prevalent than super-Chandrasekhar mergers in nature. Recently, van Kerjwijk and colleagues have reinvigorated the examination of whether the accretion of the disk may give rise to a detonation, even for sub-Chandrasekhar mergers (van Kerkwijk et al. 2010; Zhu et al. 2011; van Kerkwijk 2012). Specifically, beginning with a near-equal mass binary with two $0.6 M_{\odot}$ carbonoxygen white dwarfs, which both subsequently tidally disrupt and merge, van Kerkwijk et al suggest that the accretion of the thick, turbulent disk surrounding the white dwarf merger results in the compressional heating of the degenerate material in the white dwarf over a viscous timescale, which in turn leads to a detonation. The model explains how a realistic multidimensional DD merger might produce a SNe Ia instead of an AIC. Equally interesting is the possibility that sub-Chandrasekhar DD mergers may help to bring observed and predicted SNe rates in closer agreement (Ruiter et al. 2009; Badenes & Maoz 2012). Furthermore, detonations of sub-Chandrasekhar progenitors naturally produce nucleosynthetic yields and luminosities closely in line with observation, and thereby sidestep the longstanding problem of pre-expansion required during the deflagration phase of near-Chandrasekhar mass white dwarf progenitors encountered in the single-degenerate channel (Sim et al. 2010).

Despite these advances, all previous numerical simulations to-date on double-degenerates have treated the influence of magnetic field only approximately through the use of a Shukura-Sunyaev α prescription, or neglected its contribution entirely. Furthermore, apart from recent work by Romanova et al. (2011, 2012) and Siegel et al. (2013), which focused upon the inner accretion disk surrounding a non-burning star, and a hypermassive neutron star, respectively, all work done on the magnetorotational instability (MRI) to date have generally lacked a central stellar object. Consequently, fundamental questions involving the influence of the magnetic field upon the outcome of the WD merger and its connection to SNe Ia remain unresolved. These questions include: What is the structure of the magnetic field in the white dwarf merger, disk, and corona — ordered or disordered? If ordered magnetic fields are present, are they capable of collimating outflows? Are significant amounts of mass outfluxed from the binary system? How does the magnetic field influence the spin of the merger? What is the influence of the field upon nuclear burning? Under what conditions may we generally expect mergers to produce stable HFMWDs, SNe Ia, or accretion-induced collapses? In this paper, we present the first set of numerical simulations of the post-merger evolution of double-degenerates to include the effect of the magnetic field, and in so doing, to begin to address the role of the magnetic field upon each of these fundamental questions.

2. SIMULATIONS OF THE DOUBLE-DEGENERATE MODEL

2.1. Simulation Setup

The astrophysical fluid framework code FLASH has previously been used to simulate single-degenerate models of SNe Ia in both 2D cylindrical and 3D Cartesian geometry in a wide range of studies (Townsley et al. 2007; Jordan et al. 2008; Meakin et al. 2009; Falta et al. 2011; Jordan et al. 2012a,b). Here we build upon and extend this body of work to simulate the double-degenerate channel. Our double-degenerate models take as an initial condition the endpoint of a $0.6 M_{\odot} + 0.6 M_{\odot} 40/60$ carbon-oxygen white dwarf merger from the 3D SPH simulations of Lorén-Aguilar et al. (2009). The stars are modeled using 4×10^5 particles. The initial condition corresponds to non-sychronously rotating white dwarfs on a circular orbit with an orbital separation of $\simeq 0.03 R_{\odot}$, which immediately leads to an unstable mass transfer episode lasting for ~ 500 s. The final configuration of the merger corresponds to a solidly-rotating central compact object ($\Omega \simeq 0.3 \text{ s}^{-1}$) surrounded by a thick accretion disk extending up to a distance of $\simeq 0.07 R_{\odot}$. No noticeable nuclear processing was found during the merger process.

Unlike unequal-mass and synchronously-rotating merger events, the remnant of the irrotational $0.6 + 0.6 M_{\odot}$ case presents a temperature peak ($\simeq 6 \times 10^8$ K) at the center of the central compact object, with a rapid drop towards the outer parts of the disk. Whether or not the initial white dwarf binary is synchronously-rotating depends upon the efficiency of tidal dissipation, which remains an open question. Segretain et al. (1997) argue that the timescale for gravitational wave emission is much longer than the orbital timescale for dynamically-unstable systems, leading to non-synchronous rotation of the white Later work by some groups find resonant dwarfs. tidal dissipation in the final merger process to be highly-efficient, thereby producing synchronous binaries (Burkart et al. 2012), while other groups find that a degree of asynchronicity persists even to short periods (Fuller & Lai 2013). Asynchronously-rotating systems generally lead to more violent mergers and hotter initial conditions – e.g., Pakmor et al. (2010) and Zhu et al. (2011), while synchronously-rotating systems result in less violent mergers with lower temperatures – e.g. Dan et al. (2011). Because the initial temperature profile plays a crucial role in determining the nuclear burning within the white dwarf merger, the possible influence of initial synchronous rotation and tidal heating of the white dwarf binary are important assumptions of our

models which must be borne in mind. In particular, we expect the majority of our conclusions regarding the development of the magnetic field to be robust, though these tidal effects will influence the temperature profile of the white dwarf merger, and may impact our conclusions with regard to nuclear ignition.

We utilize the SPH smoothing kernel to interpolate the Lagrangian SPH data onto a 2D axisymmetric cylindrical coordinate (r, z) Eulerian mesh, averaging over azimuthal angle ϕ , while retaining all three velocity components (v_r, v_{ϕ}, v_z) — see appendix for details. Both the interpolation and the azimuthal angle-averaging are not guaranteed to conserve energy; however, we have confirmed that the initial total energy on the mesh is preserved to within 1% or better of the SPH value for all models presented here. We then advance this initial Eulerian initial condition in time using the adaptive mesh refinement (AMR) FLASH application framework (Dubey et al. 2009; Fryxell et al. 2000) using an initiallyweak poloidal magnetic field to seed the growth of the MRI.

We solve the fundamental governing equations of selfgravitating, inviscid ideal magnetohydrodynamics, which can be expressed as:

$$\frac{\partial \rho}{\partial t} + \boldsymbol{\nabla} \cdot (\rho \boldsymbol{v}) = 0 \tag{1}$$

$$\frac{\partial \rho \boldsymbol{v}}{\partial t} + \boldsymbol{\nabla} \cdot (\rho \boldsymbol{v} \boldsymbol{v} - \boldsymbol{B} \boldsymbol{B}) + \boldsymbol{\nabla} p_* = \rho \boldsymbol{g}$$
(2)

$$\frac{\partial \rho E}{\partial t} + \boldsymbol{\nabla} \cdot [\boldsymbol{v}(\rho E + p_*) - \boldsymbol{B}(\boldsymbol{v} \cdot \boldsymbol{B})] = \rho \boldsymbol{g} \cdot \boldsymbol{v} \quad (3)$$

$$\frac{\partial \boldsymbol{B}}{\partial t} + \boldsymbol{\nabla} \cdot (\boldsymbol{v}\boldsymbol{B} - \boldsymbol{B}\boldsymbol{v}) = 0 \tag{4}$$

Here, ρ is mass density, \boldsymbol{v} is the fluid velocity, \boldsymbol{B} is the magnetic field, and \boldsymbol{g} is the gravitational acceleration. $p_* = p + B^2/(8\pi)$ is the total pressure, including both gas pressure p and magnetic pressure $B^2/(8\pi)$. ρE is the total energy density, $E = 1/2\rho v^2 + \rho \epsilon + B^2/(8\pi)$. The inclusion of Poisson's equation for self-gravity:

$$\boldsymbol{\nabla}^2 \boldsymbol{\phi} = 4\pi G \boldsymbol{\rho},\tag{5}$$

where $\boldsymbol{g} = -\boldsymbol{\nabla}\phi$, as well as an equation of state close the system. Equation (4), the induction equation, preserves $\boldsymbol{\nabla} \cdot \boldsymbol{B} = 0$ if this is imposed as an initial condition.

The poloidal magnetic field is efficiently initialized in a divergence-free form by defining the toroidal component of the vector potential A:

$$A_{\phi}(r) = \begin{cases} B_0(\rho - \rho_0)f(r) & \text{if } \rho > \rho_0\\ 0 & \text{if } \rho \le \rho_0. \end{cases}$$
(6)

This form is motivated by previous MRI studies (Hawley 2000), with the inclusion of a filter function $f(r) = \Delta \tanh \left[(r - r_0) / \Delta \right]^{\alpha}$, chosen to localize the initial poloidal field to the disk, and to avoid initially strongly magnetizing the merger, the axial region near the z-axis, as well as low-density regions outside the disk. Here we have chosen $r_0 = 10 \text{ km}$, $\Delta = 1.5 \times 10^4 \text{ km}$, $\rho_0 = 2 \text{ g/cm}^3$, $\alpha = 9$, and B_0 is an overall field strength factor chosen

TABLE 1SIMULATION PROPERTIES

Run	N^2 a	$\Delta x (\mathrm{km})^{\mathrm{b}}$	β ^c	$E_{\rm mag}~({\rm erg})^{\rm d}$	$\langle \langle \alpha_m \rangle \rangle$	$H/\Delta x$ f	$\max (\lambda_c / \Delta x) \ ^{\rm g}$	$t_{\rm run}$ (s) ^h	$M_{\rm out}~(M_\odot)$ i	max (T) (K) $^{\rm j}$
S-bh	512^{2}	256	2000	2.79×10^{46}	0.020	18.7	76.3	$2 imes 10^4$	0.0312	7.29×10^8
H-bh	1024^{2}	128	2000	2.79×10^{46}	0.023	37.4	158.2	5×10^3	0.0389	7.79×10^8
L-bh	256^{2}	512	2000	$2.79 imes 10^{46}$	0.033	9.4	38.3	5×10^3	0.0308	6.83×10^8
S-bm	512^{2}	256	1000	5.58×10^{46}	0.036	18.7	107.9	10^{4}	0.058	8.00×10^{8}
S-bl	512^{2}	256	500	1.12×10^{47}	0.033	18.7	152.6	$1.5 imes 10^4$	0.027	$8.60 imes 10^8$

^a Number of grid cells per domain.

^b Linear spatial resolution.

^c Initial global average of β , the dimensionless ratio of gas pressure to magnetic pressure, over the entire spatial domain.

^d Initial total magnetic energy on the problem domain.

^e Spatially and time-averaged magnetic stress parameter α_m .

^f Ratio of isothermal disk scale height H to Δx , evaluated near middle of disk.

 $^{\rm g}$ Initial maximum ratio of the effective resolution $\lambda_c/\Delta x.$

^h Maximum duration of run.

ⁱ Total mass outfluxed from the domain, including both bound and unbound mass.

^j Maximum temperature reached over the duration of the run.

to ensure the magnetic pressure is everywhere weak compared to the gas pressure initially. The magnetic field is then straightforwardly defined at cell edges by finitedifferencing the vector potential using $\boldsymbol{B} = \boldsymbol{\nabla} \times \boldsymbol{A}$, and advanced using the unsplit ideal MHD solver in angularmomentum conserving form (Lee & Deane 2009; Tzeferacos et al. 2012; Lee 2012). The Roe Riemann solver is employed, with piecewise parabolic (PPM) spatial reconstruction and a minmod slope limiter. The divergencefree prolongation of the magnetic field is done using an adapted implementation of the method of Li & Li (2004).

Our simulations employ an equation of state that includes contributions from blackbody radiation, ions, and electrons of an arbitrary degree of degeneracy (Timmes & Swesty 2000), along with an axisymmetric multipole treatment of gravity, with the series truncated after ten moments ($\ell = 10$). Nuclear burning is incorporated through the use of a simplified 13-species alpha-chain network, which includes the effect of neutrino cooling (Timmes 1999).

We performed a series of simulations from the previously-described initial condition, varying both our choice of the initially-weak magnetic field as well as the spatial resolution. The full set of completed runs is shown in table 1. All runs are performed on a domain $r < 1.31 \times 10^{10}$ cm in the radial direction, and -6.55×10^9 cm < $z < 6.55 \times 10^9$ cm in the vertical, with diode boundary conditions, which strictly guarantee that no inflow occurs at the outer boundary. The white dwarf merger has a radius $\simeq 1.5 \times 10^4$ km, which is resolved with 60 cells in our standard model. The isothermal disk scale height $H = \sqrt{2}c_s/\Omega \simeq 4.8 \times 10^8$ cm at a temperature of 5×10^7 K near the midpoint of the disk, where $\Omega \simeq 0.05 \text{ s}^{-1}$. At an inner disk radius of 2×10^9 cm, the Keplerian period around a $1.0 M_{\odot}$ white dwarf merger is 51 s. The viscous accretion time, based upon a simple constant Shakura-Sunyaev $\alpha = 0.01$, is roughly 7×10^3 s. Our standard model (designated "Sbh") has a resolution of 256 km and an initial value of the global ratio of gas pressure to magnetic pressure, defined to be the dimensionless ratio $\beta = 8\pi \langle \hat{P} \rangle / \langle B \rangle^2 = 2000$, where angle bracket quantities represent averages over space over the entire domain. While the local ratio of

gas to magnetic pressure varies throughout the spatial domain, the magnetic pressure is initially significantly less than the initial total gas pressure in all models; its initial minimum value is 16.5 in model S-bh. We note that while our seed magnetic field is initially dynamically weak everywhere, and its initial magnitude in the white dwarf merger $(2.8 \times 10^5 \text{ G})$ is typical of field white dwarfs ($< 10^6$ G), its value in the disk is astrophysically large by this same comparison. Our choice is motivated by the requirement to accurately capture the dynamics of the MRI by well-resolving the fastest-growing MRI mode $\lambda_c \simeq 6.49 \ v_A / \Omega$, where v_A is the local Alfvén speed, and Ω the local rotational velocity (Hawley et al. 1995), on a computationally-tractable mesh size. MRI simulations which do not initially resolve λ_c also become unstable and reach magnetic field saturation, but take much longer to do so, since only a narrow band of all unstable modes, not including the fastest-growing mode, are captured on the mesh (Suzuki & Inutsuka 2009). In reality, because the fastest-growing mode of the MRI always grows on a dynamical timescale $\sim \Omega^{-1}$, we expect that even an astrophysically-realistic magnetic field strength will reach saturation on a relatively short timescale in comparison to the viscous timescale.

Our additional models vary both the spatial resolution and the initial magnetic field strength, in order to test spatial convergence, as well as sensitivity to the resolution of λ_c . Our standard model S-bh maximally resolves λ_c with approximately 76 cells per wavelength, and the disk scale height H (evaluated near the midpoint of the disk) with roughly 19 cells. The vertical resolution of our standard model is therefore somewhat less than 3D convergence studies of stratified shearing-box MRI simulations, which demonstrate that between 32 and 64 cells per scale height are required for convergence (Davis et al. 2010). Moreover, because both the disk scale height in a global disk geometry and the initial seed magnetic field vary, we do not necessarily resolve either the scale height or the fastest-growing mode uniformly throughout the domain. To address this issue, we examine our convergence of the peak magnetic field and magnetic stresses by varying our resolution explicitly, increasing and decreasing our standard model resolutions in runs H-bh and L-

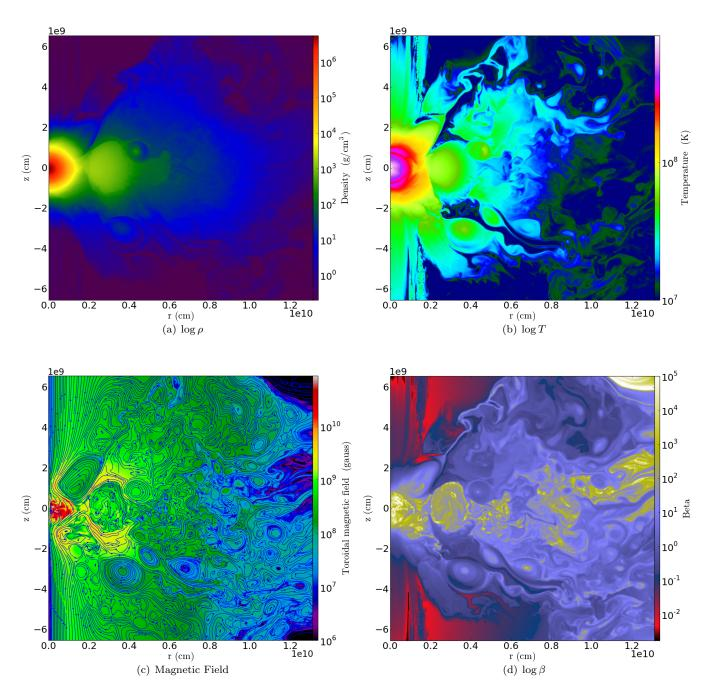


FIG. 1.— Four frames in the *r*-*z* plane consisting of a) $\log \rho$, b) $\log T$, c) magnetic field, with lines of poloidal magnetic field in the *r*-*z* plane superposed against a color raster plot of the toroidal field B_{ϕ} , and d) the ratio of gas pressure to magnetic pressure β value. All four frames are taken at the midpoint of the model S-bh simulation at $t = 10^4$ s.

bh, respectively. Additionally, we also vary our initial magnetic field strength, increasing it in both models Sbm and S-bl, which have initial β values of 1000 and 500, respectively. Because λ_c depends on the initial field strength, these model variations also vary the effective resolution (see table 1, column f).

Our standard model S-bh has been advanced to 2×10^4 s, while other models run for varying durations. Our standard model duration is equivalent to 390 inner rotational periods, and several viscous accretion timescales. We output the state of the system in 10 s intervals. This

extensive time series is sufficiently long to permit accurate time-averages over turbulent quantities. We experimented with both relaxed and "cold-start" initial conditions. In general, due to small differences in numerical schemes, the initial conditions mapped from SPH lead to a mapped initial condition on the Eulerian mesh with small spurious radial oscillations in the disk and merger (Zingale et al. 2002). In the relaxed cases, a damping term in the momentum equation drove the system to a hydrodynamic equilibrium state, eliminating the radial oscillations over a few dynamical times, prior to the introduction of the seed magnetic field. In contrast, cold starts simply allowed the system to evolve from t = 0with the seed magnetic field. Due to the rapid growth of the MRI, there were relatively small changes in the outcome between these initialization procedures. The results presented here are all cold starts.

2.2. Simulation Results

2.2.1. Magnetic Structure of White Dwarf Merger and Disk

A snapshot depicting the logarithm of the density taken from the midpoint of our standard model, at $t = 10^4$ s, is shown in figure 1(a), whereas the distribution of temperatures is shown in figure 1(b). The rotating, hot white dwarf merger is surrounded by a differentially-rotating, thick accretion disk. On the bottom panels, figures 1(c) and 1(d), we reveal the magnetic structure of the merger and the disk. This is done plotting the poloidal magnetic field lines in the r-z plane superimposed on the background toroidal magnetic field B_{ϕ} (left-hand panel), and the ratio of the gas to magnetic pressure β (right-hand panel). Regions of high β are dominated by gas pressure, while those with low low β are supported by magnetic pressure. The merger and accretion disk themselves remain relatively weaklymagnetized ($\beta \gg 1$), whereas the disk corona and biconical jets are strongly-magnetized ($\beta \leq 1$), as previous MRI studies have found (Miller & Stone 2000).

The magnetic field structure in the disk is highlyturbulent and disordered. Loops of low-density, heated magnetic flux rise buoyantly above the accretion disk into the corona (Machida et al. 2000), where some reconnect through numerical resistivity, thereby heating the coronal region. Some poloidal loops of flux — which actually are toroidal in shape in an axisymmetric geometry — are long-lived in our simulation, persisting for many local dynamical times. While it is known that these poloidal flux tori are subject to a wide variety of instabilities in 3D, including the kink and interchange instabilities, both the toroidal field and the differential shear in the disk (Spruit et al. 1995) may help stabilize these even in full 3D.

In contrast, biconical axial outflows carry open field lines away from the merger. The biconical region is strongly magnetized and heated to $T \sim 10^8$ K, as is clearly seen in figures 1(b) and 1(d). A strong outflow is driven at the interface of this region with the magnetized corona, similar to previous MRI studies of black hole accretion disks (De Villiers et al. 2005). However, we find that this interface region, which is Kelvin-Helmholtz unstable, varies significantly in location and shape over the duration of the simulation. Moreover, although there is a net outflux of both mass and magnetic flux from the simulation domain, there are also thin returning flows, driven by reconnection, which infall onto the disk and merger, similar to that seen in previous work (Igumenshchev et al. 2003).

Throughout this paper, we will have the need to separate the domain into the white dwarf merger, rotationally-supported disk, and magnetized corona in order to determine the properties of each of these regions individually — see figure 2. We characterize each of these regions based upon a physical criterion: specifically, we define our magnetized coronal region to be dominated by magnetic pressure ($\beta < 1$), with the remainder of the weakly-magnetized gas ($\beta \geq 1$) divided into both the white dwarf merger and the disk. The white dwarf merger is defined to consist of the region primarily supported by pressure, and not rotation $(P > \frac{1}{2}\rho v_{\phi}^2)$, while the disk is rotationally-supported $(\frac{1}{2}\rho v_{\phi}^2 \geq P)$. Furthermore, our definition does not separate out the biconical jets and outflows into distinct additional components; the coronal region includes both the biconical jets and outflows.

2.2.2. Growth of the Magnetic Field and Magnetic Stress

We expect the disk to be strongly unstable to the magnetorotational instability, and indeed, we confirm this to be the case. In figure 3(a), we show the development of the magnetic energy, for each run. For higher resolutions, we achieve a higher peak magnetic energy, though the runs exhibit a trend towards convergence in the peak magnetic energy with increased resolution. Specifically, the difference in the peak magnetic energy of run H-bh ($E_{\rm mag}^{\rm peak} = 1.44 \times 10^{48}$ erg) and S-bh ($E_{\rm mag}^{\rm peak} = 1.38 \times 10^{48}$ erg) is 0.46 that of the difference between the next two lowest-resolution models, S-bh and L-bh ($E_{\rm mag}^{\rm peak} = 1.25 \times 10^{48}$ erg).

Next, we explore the role of stresses within our model. The $r-\phi$ component of the stress tensor,

$$T_{R\phi} = \rho \delta v_R \delta v_\phi - \frac{B_R B_\phi}{4\pi},\tag{7}$$

governs the transfer of angular momentum in the disk. The first term of the stress tensor is the Reynolds stress, and the second, the Maxwell stress. Here δv_R and δv_{ϕ} are the fluctuations of the radial and azimuthal velocity components. Analytically, during the linear growth phase of the MRI in a near-equilibrium disk, these fluctuations are the departures of the local fluid velocity from a circular orbit — specifically, $\delta v_R = v_R$ and $\delta v_{\phi} = v_{\phi} - R\Omega(R)$, where $\Omega(R)$ is the disk angular velocity at radius R. However, it is well-known that due to the large turbulent fluctuations in fully-developed MRI turbulence, defining the mean disk velocity is problematic, even in a timeaveraged sense, and consequently there is no unique prescription for specifying the Reynolds stress in a global disk simulation — see for instance, Hawley & Krolik (2001). Here, we focus upon the Maxwell stress as a proxy for the total stress, since 3D simulations of the MRI typically find the Maxwell stress dominates the Reynolds stress by factors of 3–6 — see, for instance, Davis et al. (2010). In figure 3(b), we plot the ratio of the spatial average of the Maxwell stress to the gas pressure, which defines an effective magnetic Shakura-Sunyaev parameter $\langle \alpha_m \rangle = \langle -\frac{1}{4\pi} B_R B_\phi \rangle / \langle P_{\text{gas}} \rangle$, as a function of time, for each run. Here, brackets indicate spatially-averaged quantities over the disk and coronal regions, excluding the white dwarf merger itself.

We find overall good agreement in the Maxwell stresses in all models computed, with all models apart from Sbm converging towards a value of $\langle \alpha_m \rangle \sim 0.01$. Moreover, our standard model, which has been evolved for the longest runtime, has a relatively steady $\langle \alpha_m \rangle \sim 0.01$, indicative of sustained accretion and angular momentum transport.

The magnetized stress reflects the turbulent dynamics of the MRI in the disk, and like many properties

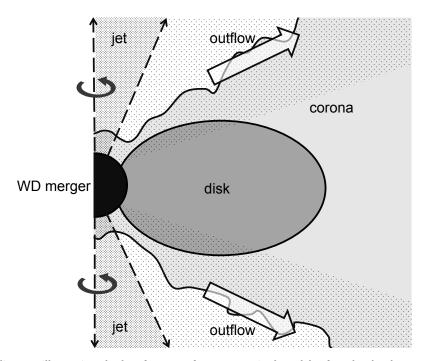


FIG. 2.— A schematic diagram illustrating the key features of our magnetized model, after the development of the MRI. A weaklymagnetized Keplerian disk surrounds the uniformly-rotating white dwarf merger. The development of the MRI within the disk gives rise to strongly-magnetized biconical jets and a magnetized corona. Additionally, strong outflows are driven at the interface of the jet and the corona.

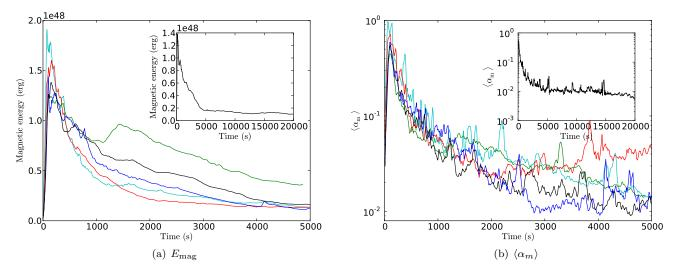


FIG. 3.— a) The evolution of the global magnetic energy for all models (S-bh black, H-bh blue, L-bh green, S-bl cyan, S-bm red). The left panel inset shows the evolution of the magnetic energy for our standard model over the entire duration of the simulation. b) The effective Shakura-Sunyaev magnetic alpha coefficient $\langle \alpha_m \rangle$ (see text for definition) for all runs, with the same color notation as the panel a. The right panel inset shows the evolution of $\langle \alpha_m \rangle$ over the entire simulation for our standard model.

of turbulent systems, is best understood in terms of a stochastic behavior with large departures from mean values. To better quantify this behavior, we have computed the time- and spatially-averaged α_m , which we define as

$$\langle \langle \alpha_m \rangle \rangle = \frac{1}{T} \int_{t_0}^{t_0 + T} \langle \alpha_m(t) \rangle dt \tag{8}$$

Here double angle-brackets indicate both spatial and

time-averaging over an interval of T, beginning with $t = t_0$. We time-average the late-time evolution of figure 3(b), taking $t_0 = 1000$ s and T = 5000 s. We find a trend towards convergence in $\langle \langle \alpha_m \rangle \rangle$ for our high β model with increased resolution – with values ranging from 0.033 (L-bh) through 0.020 (S-bh) to .023 (H-bh), but with some sensitivity at fixed resolution to the initial choice of β . In particular, we find $\langle \langle \alpha_m \rangle \rangle = 0.058$ and 0.027 for $\beta = 1000$ and $\beta = 500$, respectively.

The white dwarf merger, which is initially weakly magnetized with a mean, purely poloidal magnetic field of 2.8×10^5 G, becomes rapidly magnetized over several inner rotational periods, as the MRI develops in the disk and magnetic flux is advected into the merger — see figure 4(a). The field strength is time-variable, particularly at early times, which is expected given the turbulent nonsteady nature of the MRI in the disk — just as the mass accretion is highly variable, so too must be the advection of magnetic flux into the merger. At late times, the total mean magnetic field strength within the merger is $\sim~2\times10^8$ G, typical of HMFWDs. The ratio of the mean toroidal field strength to the mean poloidal field strength is shown in figure 4(b). The final field is predominantly toroidal, with a mean value of $B_t/B_p \sim 1.5$. Both the field strength and the geometry, as traced by the toroidal to poloidal field strength ratio, are highly time-variable, indicative of a disordered interior magnetic field. Given our limited resolution within the white dwarf merger of roughly 60 cells in our standard model S-bh, our final field strengths are very likely limited by numerical resistivity. Our results do, however, demonstrate that HMFWD field strengths may be achieved through the double-degenerate channel.

The global magnetic energy $E_{\rm mag}$ exhibits a slow decay at late times. About 7×10^{47} erg, or roughly half of the total drop in magnetic energy is actually due to the outflow of magnetic flux from the problem domain in our model S-bh. At late times, more magnetic flux is outfluxed than the net magnetic energy generated within the domain by the MRI, as the MRI saturates and slowly winds down, and turbulent magnetic energy is dissipated through reconnection. The net result is a net decrease in magnetic field energy on the problem domain.

We note that while the simulations presented here correspond to a relatively special case of an equal-mass white dwarf merger, which results in a central peak temperature. In the more general case of an unequal mass merger, the peak temperature will occur in the nearly spherically-symmetric, hot, convective region surrounding the primary white dwarf, in which the MRI is also expected to grow rapidly (García-Berro et al. 2012). However, the key point is that the MRI is expected to be the generic outcome of a merger, and the calculations presented here demonstrate this concretely for this specific model.

Moreover, we can estimate the lifetime of the magnetic field, assuming that there is no further dynamo action present, and that the magnetized, accreted disk material is spread into a spherical shell surrounding the white dwarf (Nordhaus et al. 2011). In this case, the timescale against Ohmic decay via Spitzer resistivity is ~ 200 Myr for a 10^8 K, 0.2 M_{\odot} disk. Thus we expect the surface fields to be strong enough to be visible as a HMFWD for some time beyond merger. Consequently, mergers may account for the newly-discovered class of hot DQ white dwarfs, of which roughly 70% are strongly-magnetized, a level far exceeding that of the field (Dunlap et al. 2010; Dufour et al. 2011; Lawrie et al. 2013; Williams et al. 2013).

2.2.3. Mass Accretion and Mass Outflow

The stresses developed by the MRI drive mass accretion through the disk. Additionally, previous studies have demonstrated that the turbulence produced within the disk can develop coronal mass outflows (Machida et al. 2000; Miller & Stone 2000; Suzuki & Inutsuka 2009; Flock et al. 2011). The implications of significant mass outflow are particularly profound for early-time optical, X-ray, and radio observations of SNe Ia, which are sensitive probes of the circumstellar environments surrounding the progenitor systems.

A key topic of observational interest is the recent discovery of narrow ($\sim 10 \text{ km/s}$) Na I doublet absorption lines in the light curves of some normal SNe Ia, originating from the circumstellar medium (CSM) surrounding the SNe Ia progenitor (Patat et al. 2007; Foley et al. 2012). Originally, these lines were interpreted as likely supporting a symbiotic progenitor channel for the SNe Ia, with the implicit assumption that other progenitor channels were likely to have a very sparse or nonexistent CSM. However, recent work by several groups have questioned this assumption by demonstrating that a CSM with properties similar to the observed narrow NaID lines can be formed during the late snowplow phase of radiative, fast outflows from a variety of other models. The surface escape speed of a white dwarf is typically \sim several $\times 10^3$ km/s, which is much greater than CSM velocities implied by the narrow NaID. However, provided that the SNe event is significantly delayed after the emergence of the outflows – by hundreds to tens of thousands of years depending on the initial outflow speed and the assumed density of the interstellar medium surrounding the progenitor – a number of various progenitor channels may also give rise to a CSM with properties quite similar to the observed NaID lines, through the basic physics of the momentum-conserving snowplow phase of the outflow. For instance, Shen et al. (2013) demonstrate that multiple shells can be formed during the mass transfer between a He+C/O double white dwarf binary preceding a sub-Chandrasekhar double-detonation event, and Soker et al. (2013) demonstrate that multiple shells may also arise in a core-degenerate scenario of the merger of a white dwarf with the core of an asymptotic giant branch phase star. Additionally, subsequent to the initial submission of this paper, Raskin & Kasen (2013) have found that a tidal tail of ~ several $\times 10^{-3} M_{\odot}$ of mass is unbound during the final white dwarf binary merger itself, very similar to the amount in the original SPH simulations upon which our results here are based (Lorén-Aguilar et al. 2009).

We characterize the initial mass of the white dwarf merger, disk, and magnetized corona by analyzing each of these at an early point in the simulation (t < 500 s), where the MRI is fully-developed, but prior to significant post-merger mass changes. At these early times, the white dwarf merger mass is $0.96 M_{\odot}$ by our specified criteria; the disk and the corona account for $0.20 M_{\odot}$ and $0.04 M_{\odot}$, respectively.

In addition to the mass accretion from the disk onto the white dwarf merger, a significant fraction of the total mass of the disk is lost, primarily through accretion as well as an outflow driven near the interface of the corona with the biconical jet with a small fraction exceeding the escape speed. Over the duration of our standard model, we determine that the disk has lost nearly 90% of its initial mass over the duration of the simulation, through a combination of accretion and outflow. Of

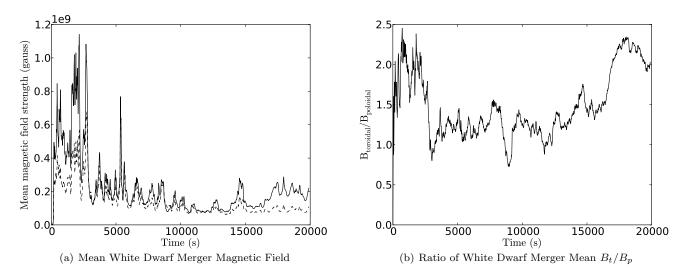


FIG. 4.— a) The evolution of the mean magnetic field within the white dwarf merger versus time, shown for both the mean toroidal (solid) and mean poloidal (dashed) lines for model S-bh. b) The ratio of mean toroidal to mean poloidal magnetic field within the merger, versus time, again for model S-bh.

this amount, just over 82%, or 0.16 M_{\odot} , is accreted onto the white dwarf merger, with the remainder either transferred into the corona or outfluxed and lost from the domain. In total, nearly 0.06 M_{\odot} is outfluxed from the domain and subsequently lost to the simulation. However, the vast majority of this mass remains gravitationallybound in our simulation (see table 1), and is likely to be re-accreted. Only about $10^{-3}M_{\odot}$ of the outflow is gravitationally-unbound over a 2×10^4 s duration, and will be completely lost from the system. The mean ejection velocity is 2600 km/s, which is much in excess of the escape speed at the top and bottom edges of the domain of ~ 1600 km/s.

In order to quantify the angular distribution of the mass outflow, we have computed the angle of the outflow of each unbound cell, relative to the vertical axis. While matter is ejected in both the radial and vertical directions, the magnetically-driven outflow is preferentially-driven along a 50° angle relative to the vertical direction, which is the mean of the mass density outflux angular distribution – see figure 7. We note that the total mass outfluxed, including both bound and unbound mass, from the domain over the duration of the simulation varies by a factor of roughly 2, from 0.027 M_{\odot} for model S-bl to 0.058 M_{\odot} for model S-bm, as shown in table 1.

The total momentum of ejected material in the tidal tail is quite similar to the momentum ejected in our wide, magnetically-driven outflow, though the tidal tail material is preferentially ejected in the plane of the merger with a slightly lower characteristic velocity. For a significant delay of $\sim 10^4$ yr between the merger and a possible SNe event, Raskin & Kasen (2013) demonstrate that these tidally-driven outflows may produce distinct observational signatures in narrow NaID lines. For such a delay subsequent to the initial merger, we expect that magnetically-driven winds will act in concert with tidal tails, with both the tidal tails and the magnetically-driven outflows sweeping up the interstellar medium to produce multiple shocked, asymmetric shells in narrow

NaID lines. These predicted shells are perhaps similar to existing observations of asymmetric NaID shells (Förster et al. 2012), or of multiple NaID shells in the PTF11kx system (Dilday et al. 2012), depending on the viewing angle between the SNe event and the observer.

2.2.4. Spin-Down of White Dwarf Merger

A further key question is the possible influence of the magnetic field upon the spin of the white dwarf merger. Previous studies of core-collapse supernovae have suggested that the outward transport of angular momentum results in a spin-down of the protoneutron star and its surroundings — see for instance, Thompson et al. (2005). In the context of the double-degenerate model of SNe Ia, a loss of rotational support of the central white dwarf merger may yield additional or perhaps even dominant compression beyond that provided by accretion from the disk.

We find the central white dwarf merger is spun down significantly on a very rapid timescale, due primarily to the development of Maxwell stresses at the boundary of the white dwarf merger. In particular, we find that the merger, whose initial angular momentum is 2.6×10^{50} g cm³ s⁻¹, spins down significantly to 8.0×10^{49} g cm³ s⁻¹ by the end of the standard model simulation. This amounts to a braking timescale of $J/|\dot{J}| \simeq$ several $\times 10^4$ s. In figure 6(a), we plot the verticallyaveraged angular velocity Ω as a function of cylindrical radius r. The white dwarf merger is seen to be in solidbody rotation at $r < 10^9$ cm, with the outer portion of the domain is in Keplerian rotation. We note the tapering of the angular velocity plot at radii $r > 6 \times 10^9$ cm at t = 0 s is an artifact of the initial SPH particle distribution, which lacked any particles in this region. Additionally we note that the shear in the innermost portion of the disk, near $r = 2 \times 10^9$ cm, flattens out as the free energy available in the shear is tapped to drive the MRI. As time evolves, the merger is seen to spin-down significantly, from $\Omega \sim 0.3 \text{ s}^{-1}$ initially to almost half of that

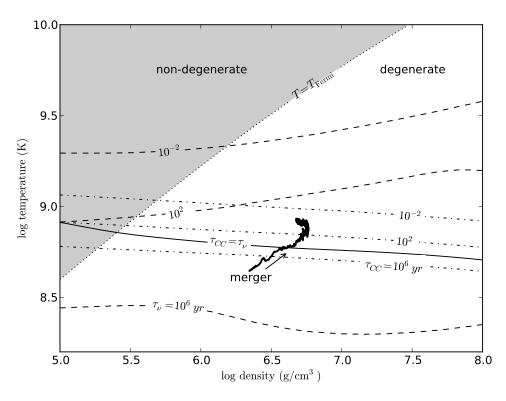


FIG. 5.— A phase plane of the central conditions of the simulated white dwarf merger for model S-bh. See text for description.

value, $\Omega \sim 0.17 \text{ s}^{-1}$, finally, at the end of the run.

In order to verify that the simulated spin-down of the merger is indeed physically accurate, and not the consequence of numerical errors, we have computed the spindown expected from the conservation of angular momentum and compared this to the measured spin-down. In particular, in axisymmetry, the inviscid angular momentum evolution equation can be written as

$$\frac{\partial}{\partial t}(\rho R v_{\phi}) + \boldsymbol{\nabla} \cdot R \left[\rho v_{\phi} \boldsymbol{v} - \frac{B_{\phi}}{4\pi} \boldsymbol{B}_{p}\right] = 0 \qquad (9)$$

Here, B_p is the poloidal magnetic field. The second term represents the divergence of the angular momentum flux,

$$\boldsymbol{F}_{\phi} = R \left[\rho v_{\phi} \boldsymbol{v} - \frac{B_{\phi}}{4\pi} \boldsymbol{B}_{p} \right]$$
(10)

In post-processing, we integrate the divergence of the angular momentum flux F_{ϕ} inside the merger, and compare it with the actual angular momentum evolution of the merger as obtained by the full simulation. For the purposes of this computation we define the merger as the fixed region with a distance less than 1.5×10^4 km from the domain center, which is consistent with our previous definition based upon pressure support. The result is shown in figure 6(b). The cumulative effect of the magnetic and hydrodynamic stresses are integrated over volume and time to produce a net change in angular momentum, shown in the dash-dotted curve. The Maxwell stresses are roughly three times more significant than the Reynolds stress, similar to previous MRI studies, e.g., Flock et al. (2011) and Davis et al. (2010).

The sum of these predicted net changes in angular momenta are plotted, and added to the initial angular momentum, as the dashed curve, which compares with the actual simulated angular momentum, as shown in the solid curve. The results agree to within 10%, which establishes that the spin-down is physically driven by MRI-generated Maxwell stresses, and is not the result of numerical or artificial viscosity. Furthermore, by subsampling the output interval, we have determined the dominant error in the calculation to be the finite output cadence of 10 s. Thus, while our calculation places the upper-bound of the numerical errors at ~ 10%, the true numerical error is very likely to be much smaller.

2.2.5. Nuclear Burning

The question of whether the merger will initiate a detonation, and possibly result in a SNe Ia, hinges crucially upon the peak nuclear burning rate. Because the equalmass merger case produces a central peak in temperature, the burning rate achieves its highest value at the merger center. In figure 5, we plot the central conditions for the white dwarf merger in the $\log T - \log \rho$ plane, as a thick solid line. Also shown are equicontours of both the carbon-burning (dot-dashed) and neutrino timescales (dashed), at values of 10^6 yr, 10^2 yr, and 10^{-2} yr. The critical condition for thermal runaway, at which the timescale for carbon burning is equal to that of neutrino cooling, is shown as a thin solid line. The degeneracy boundary in the temperature-density plane is demarcated by the dotted where the temperature equals the Fermi temperature: $T = T_{\rm F}$. The central conditions of the merger remain partially, though not fully,

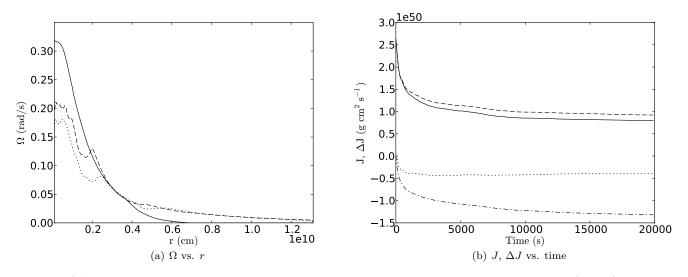


FIG. 6.— a) A plot of the angular velocity Ω versus cylindrical radius r, shown at various times — solid curve (t = 0 s), dashed curve $(t = 10^4 \text{ s})$, and dotted curve $(t = 2 \times 10^4 \text{ s})$ for model S-bh. b) A plot of the angular momentum and computed changes in angular momentum of the white dwarf merger vs. time for model S-bh. The solid line represents the actual simulated spin, whereas the dashed line is the computed spin based upon the combined effects of the Maxwell and Reynolds stresses, whose cumulative effect is shown in the dash-dotted and dotted curves, respectively.

degenerate throughout the evolution. At the beginning of the simulation, at t = 0 s immediately after the initial merger, the neutrino cooling time is shorter than the carbon-burning time at the center of the merger. As the white dwarf spins down and accretes mass from the disk, the central region compresses further, and the central conditions become thermally unstable, with the timescale for carbon burning shorter than neutrino cooling at around $t_{\rm CC} = 10^4$ yr. At this point, the central region of the white dwarf has ignited.

After ignition, the central temperature of the merger continues to rise, reaching a peak temperature T \sim 10^9 K. The burning timescale at this temperature is roughly 1 yr, which is much longer that what we can feasibly follow in this set of simulations. Additionally, the maximum temperature is not converged, and shows a systematic increase of roughly 20% both as the resolution increases, or as β decreases. This behavior is consistent with the maximum temperature for a sharplypeaked temperature profile, which becomes coarsened at lower resolution. Further, since decreasing the initial β parameter is equivalent to an increase in the effective resolution of the MRI critical wavelength λ_c , both trends may be understood on the basis of the effective resolution of the simulation. We return to this issue below in the conclusions.

3. COMPARISON WITH PREVIOUS RESULTS

While there is a large body of work on the final stages of the merger of white dwarf binaries (Mochkovitch & Livio 1989, 1990; Rasio & Shapiro 1995; Segretain et al. 1997; Guerrero et al. 2004; D'Souza et al. 2006; Yoon et al. 2007; Motl et al. 2007; Pakmor et al. 2010; Dan et al. 2011; Zhu et al. 2011) there are relatively few indepth studies of the post-merger phase of evolution. Several classic spherical studies of Saio & Nomoto (1985), Saio & Nomoto (1998), and Saio & Nomoto (2004), follow the evolution of a spherical remnant accreting near the Eddington limit, and concluded that the offcentered ignition would lead to an accretion-induced collapse. Later, Yoon et al. (2007) followed six white dwarf mergers using SPH, varying both the mass ratio and the number of particles. Their most-advanced model consisted of a super-Chandrasekhar SPH simulation of $0.6 M_{\odot} + 0.9 M_{\odot}$ white dwarf binary, which was followed through merger and a short time (300 s) after merger using inviscid hydrodynamics. Additionally, Shen et al. (2012) and Schwab et al. (2012) follow the post-merger evolution of a range of super-Chandrasekhar mass white dwarf binaries in 1D spherical and 2D spherical geometry, respectively, using a Shakura-Sunyaev viscosity prescription for the transport of angular momentum. The comparison of our work to these previous models is complicated by our focus upon an equal-mass sub-Chandrasekhar case, whereas most prior models in these studies focus upon unequal mass, super-Chandrasekhar models. We are, however, able to compare the broadest features and underlying physics of all models.

The morphology of the mergers studied by both Yoon et al. (2007) and Schwab et al. (2012), which consist of a rotating white dwarf core, a hot envelope, and an accretion disk is in broad agreement with the structure of our initial SPH conditions, with the crucial difference that their unequal mass models have temperatures which peak off-center, as other studies have also shown — e.g. Lorén-Aguilar et al. (2009) and Zhu et al. (2011). We do note that our initial central peak temperatures are somewhat higher than those found by Zhu et al. (2011) for similar sub-Chandrasekhar mergers, and that this is likely due to differences in the SPH modeling. Additionally, Zhu et al. (2011) find that peak central temperatures are achieved only for non-synchronously rotating white dwarfs, as ours are.

Yoon et al. (2007) parameterize the end state of their SPH models by mass, and advance a range of models in a 1D hydrodynamic code incorporating a description

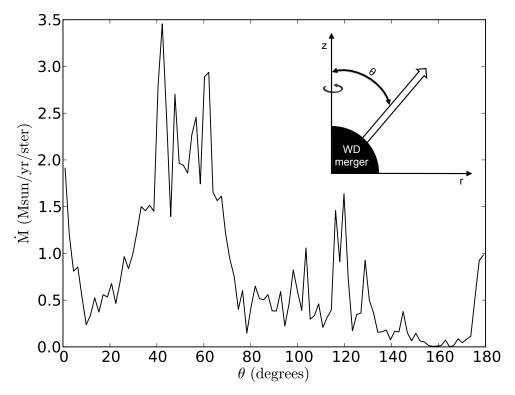


FIG. 7.— The distribution of the outflow angle for matter ejected by the magnetized outflow, in units of M_{\odot} yr⁻¹ ster⁻¹, plotted versus spherical angle θ . The inset shows the geometry of the outflow angle.

of angular momentum transport via hydrodynamic instabilities with an imposed timescale of $10^4 - 10^5$ yr. Our models, which include self-consistent angular momentum transport through the magnetorotational instability, as well as the models of Schwab et al. (2012) using an α model, find that the timescale for accretion of the disk is consistent with the turbulent viscous accretion timescale, and many orders of magnitude shorter than model assumptions of Yoon et al. (2007). Our findings are, however, consistent with the timescale of turbulent disk accretion suggested by van Kerkwijk et al. (2010). Our findings are also consistent with recent experiments which find that hydrodynamic turbulence is inefficient at transporting angular momentum (Ji et al. 2006). They are generally inconsistent with accretion at the Eddington rate (Saio & Nomoto 1985, 1998, 2004).

Furthermore, Shen et al. (2012) and Schwab et al. (2012) find that the influence of a spatially-dependent turbulent viscosity ($\alpha \sim 0.03$) drives their mergers to spin down completely over a timescale of $\sim 3 \times 10^4$ s, quite similar to our finding with the full MRI that the white dwarf merger is magnetically braked on a comparable timescale. Moreover, they further find that as turbulent viscosity dissipates rotational energy into heat, a thermally-supported outer region develops, also broadly similar to our heated corona. Additionally, Schwab et al. (2012) find evidence for sustained carbon burning, as we do in our models.

However, there is a subtle but important distinction in the physics of the angular momentum transport and heating mechanisms at work here. The Shakura-Sunyaev prescription posits that shear energy is *locally* dissipated as heat energy over a viscous timescale. In contrast, in a magnetized system, the conversion of shear energy in the disk does not directly lead to heating. Instead, under the action of the MRI, shear energy is converted into magnetic energy, which is subsequently buoyantly displaced into the corona. The corona is ultimately heated through the *non-local* dissipation of magnetic energy into heat energy. In our models, this is accomplished through numerical resistivity, though in reality the magnetic dissipation will occur through both physical resistivity and rapid reconnection. Similarly, the inner white dwarf merger is heated under compressional work from both accretion and spin-down. The end result in our case is a highly intermittent and non-uniform thermal structure — see figure 1(b). Indeed, about 7×10^{47} erg, or roughly half of our peak magnetic energy, is outfluxed entirely from our problem domain. In contrast, Schwab et al. (2012) find their outer envelope is smoothly heated through the action of turbulent viscosity, which is the direct result of the conversion of local shear energy into heat. Further magnetized models will be able to determine the precise extent to which the thermal structure of the hydrodynamic and magnetic models differ, and identify possible implications for nuclear burning and detonation.

The most significant difference, however, between Schwab et al. (2012) and the models presented here relate to mass outfluxes. Schwab et al. (2012) find that mass outflows are limited to less than $10^{-5}M_{\odot}$ in their standard $0.6 M_{\odot} + 0.9 M_{\odot}$ model. In contrast, our sub-Chandrasekhar model drives a vigorous outflow of unbound mass two orders of magnitude greater.⁹ Our results are consistent with global MRI studies, which often find significant outflows — see for instance, De Villiers et al. (2005) and Flock et al. (2011). The outflows generated in magnetized disks are fundamentally driven by the buoyancy of the magnetized corona and its interaction with the strongly-magnetized biconical jet. The Shakura-Sunyaev prescription utilized by Schwab et al. (2012) captures the basic aspects of mass and angular momentum transport by specifying the r- ϕ and θ - ϕ components of the stress tensor, but lacks both magnetic pressure and tension and the Lorentz force, which play a crucial role in driving magnetized outflows.

our Moreover. while models suggest that magnetorotationally-driven outfluxes may influence the immediate circumstellar environment surrounding the white dwarf merger, the precise fate of this outfluxed matter is underdetermined in our simulations, which do not capture the sonic surface $(R_S = 2GM/c_s^2 \simeq 10^{12} \text{ cm})$ for $T \sim 5 \times 10^7$ K gas) of the outflowing material within the simulation domain. There is some evidence based upon visualizations of the density and magnetic field that our result may be more complex than a pure infall or thermal wind outflow, and may consist of a combination of a thermal wind and reconnectiondriven infall (Igumenshchev et al. 2003). The total net mass outflow and infall is, of course, central to the determination of the nuclear energetic yield and corresponding light curves of any possible SNe Ia that originates from a double-degenerate merger - not only of sub-Chandrasekhar mass as studied here, but potentially also of super-Chandrasekhar mass if the merger does not result in a prompt detonation.

Furthermore, the topology of the seed field plays a crucial role in determining whether a large-scale ordered field gives rise to jets (Beckwith et al. 2008). Consequently, our findings with regard to magnetic braking, as well as the jet and outflow, are to some extent dependent upon our initial seed magnetic field, which consists of a single torus of magnetic flux. Further work will need to be done to determine the degree to which these conclusions are robust in the presence of realistic seed magnetic fields generated from the white dwarf merger process itself.

4. CONCLUSIONS

The nuclear burning time at the endpoint of our standard simulation $t_{\rm CC} \sim 1$ yr is much longer than our evolutionary time of 6 hours. Thus, while the central temperature continues to rise even throughout the simulation, the outcome of the nuclear burning is not yet clear. The conditions are, however, favorable to supersonic detonations, as opposed to subsonic deflagrations. At a density $\sim 10^7$ g cm⁻³, the specific energy release in carbon burning exceeds the specific internal energy by about an order of magnitude, which gives rise in an overpressure also about an order of magnitude greater than the background pressure — see, for instance, Nomoto (1982). Thus our results suggest that under appropriate conditions of near-equal mass non-synchronous mergers, a sub-Chakdrasekhar merger may give rise to a central detonation powering a SNe Ia. However, while this scenario is promising, a detonation is not assured, as the detonation initiation condition depends on the temperature profile (Seitenzahl et al. 2009). Consequently, further computational studies will need to be carried out to explore the outcome in greater detail.

Additionally, while the 2D axisymmetric models presented here begin to shed light on the role of the magnetic field in binary white dwarf mergers, both the accretion itself and the development of the Maxwell stresses leading to magnetic braking of the rotating white dwarf are necessarily limited in 2D axisymmetry. Additionally, some of the long-lived magnetic flux tori which we see in 2D may or may not prove to be stable in 3D, which may significantly alter the evolution of the corona. A fuller picture of the evolution of the rotating white dwarf merger will require 3D simulations, and while these will be demanding, we expect that these will should be more favorable to thermonuclear runaway.

An off-centered ignition, possibly leading to an accretion-induced collapse, may still be possible for significantly unequal mass mergers, but we expect that the influence of the magnetic field will alter some conclusions of previous models quantitatively, if not qualitatively. Furthermore, we expect that for unequal mass or significantly lower-mass mergers, the peak temperatures reached even during the post-merger phase may never reach ignition conditions. In these cases, the outcome will not be either a SNe Ia or an accretion-induced collapse, but rather a stable object. Our findings are consistent with theoretical models which have predicted the growth of the white dwarf magnetic field through binary systems (Tout et al. 2008; Nordhaus et al. 2011; García-Berro et al. 2012). Our simulations demonstrate that such an object will be strongly-magnetized, and may account for the existence of HFMWDs in general and hot DQ white dwarfs specifically. Moreover, if both the double-degenerate channel of white dwarf mergers, as conjectured by García-Berro et al. (2012), and a separate channel of white dwarf-low mass companions, as conjectured by Nordhaus et al. (2011), are simultaneously active, we expect the HFMWD distribution to be bimodal in field strength.

HFMWDs and SNe Ia may therefore represent disparate outcomes of the same fundamental astrophysical process of merging white dwarfs. Consequently, the HMWWD magnetic field distribution may help inform our understanding of which double-degenerate systems are failed SNe Ia, yielding stable white dwarfs as opposed to thermonuclear detonations. Further magnetized models of a wide range of white dwarf masses, ranging from ONe white dwarfs to He white dwarfs through low-mass stellar and planetary companions, will help establish the HMFWD birth field distribution, which can then be modeled to compare directly against their observed values in the field (Vanlandingham et al. 2005). Such a study will also help more fully elucidate the conditions for thermonuclear runaway to SNe Ia in the doubledegenerate channel.

As we have demonstrated, the magnetorotationallydriven disk turbulence produces a outflux of $\sim 10^{-3} M_{\odot}$ of unbound mass from the disk. We expect such

⁹ However, in an unpublished $0.75 M_{\odot} + 0.75 M_{\odot}$ run, they do report a thermally-driven expansion of their white dwarf merger, which would amount to $0.1 M_{\odot}$ beyond our domain (private communication), which is similar to the total amount of outflux we see in our lower mass model.

magnetically-driven outfluxes to be a general outcome of the MRI during the post-merger stage of evolution of the double-degenerate system. Therefore, our models suggest that the immediate CSM environment surrounding double degenerate white dwarf mergers may not be as clean as previously believed. This finding has significant ramifications for observational studies of the CSM surrounding SNe Ia using NaID absorption lines in the optical, as well as in the radio and X-ray. In particular, if a delay of $\sim 10^4$ yr follows the initial white dwarf merger, the cooled magnetized outflows may ultimately give rise to NaID lines though the snowplow effect as the outflow interacts with the interstellar medium. However, given the dynamics of the snowplow and the low densities of the ISM, it may be challenging to account for the existence of CSM nearby $\sim 10^{16}$ cm some SNe Ia (Patat et al. 2007) in the context of the double-degenerate channel. Our simulations demonstrate these magnetized outflows to be strongly asymmetric, with an opening angle of $\sim 50^{\circ}$. Furthermore, to date, only upper limits for the X-ray luminosity for both 53 SNe Ia using Swift (Russell & Immler 2012), as well in the X-ray and radio for 2011fe (Horesh et al. 2012; Chomiuk et al. 2012) have been established. Further magnetized models on extended domain sizes, using a range of seed fields, and capturing both the explosion and the sonic point of the outflow material may help elucidate a precise, predictive observational signature of magnetized outflows from the double-degenerate channel of SNe Ia. Such simulations will address the final fate of the outflows — a wind, infall, or a combination thereof. They will also address to what extent if any the outfluxes may have on the light curve and spectra at early times, as the supernova blast wave encounters outfluxed circumstellar matter surrounding the double-degenerate system, or infall back onto the white dwarf merger powers the light curve through accretion energy.

The results presented here are a first step towards a fuller understanding of the post-merger evolution of the coalescence of binary white dwarfs. Clearly, more work in this direction is needed, including full 3D MHD simulations. We expect that just as with many other important astrophysical systems, including both core collapse and single-degenerate models of SNe Ia, 2D simulations will help shape our understanding of the key physical processes involved in double-degenerate mergers. Yet, the limitations of 2D ultimately require us to make the leap to full 3D studies, and work in this direction is already in progress. Dimensionality is a crucial issue, since the development of the magnetic field and turbulence, and possibly the observational properties of the merger remnant may be qualitatively different when simulated in 3D. The current work paves the road towards a fuller understanding of the magnetized merger remnants.

APPENDIX

In this appendix, we detail the azimuthal-averaging procedure used to average the 3D SPH particles onto an axisymmetric Eulerian r-z mesh. A simple method involves averaging the 3D SPH particles onto a 3D cylindrical Eulerian mesh, then angle-averaging this mesh. However, a more elegant and efficient method, which we adopt, is to break up the angle-dependent quantities, which involve only the smoothing kernel, from the particle data. This reduces the angle-averaging procedure to simple quadrature, with the weights written as integrals to be pre-tabulated once. The averaged quantities are then rapidly and efficiently calculated by weighting the particle data at each point on the r-z mesh over lookups of the pre-tabulated weights.

The kernel function is the central mathematical object within the context of SPH which allows continuous fluid quantities to be calculated from discrete particle data. We adopt the form (Monaghan & Lattanzio 1985):

$$W(\mathbf{r},h) = \frac{1}{\pi h^3} \begin{cases} 2\left(\frac{3}{4} - \nu^2\right), & 0 \le \nu \le \frac{1}{2} \\ \left(\frac{3}{2} - \nu\right)^2, & \frac{1}{2} < \nu \le \frac{3}{2} \\ 0, & \nu > \frac{3}{2} \end{cases}$$
(1)

Here ν is the dimensionless distance scaled to the smoothing length — $\nu = |\mathbf{r}|/h$. We further define a rescaled dimensionless kernel function \tilde{W} as

$$\tilde{W}(\nu) = \frac{4}{3} \pi h^3 W(\mathbf{r}, h) = \begin{cases} \frac{8}{3} (\frac{3}{4} - \nu^2), & 0 \le \nu \le \frac{1}{2} \\ \frac{4}{3} (\frac{3}{2} - \nu)^2, & \frac{1}{2} < \nu \le \frac{3}{2} \\ 0, & \nu > \frac{3}{2} \end{cases}$$
(2)

W depends solely on ν . In the "scatter" interpretation of SPH, each quantity A at a specific position **r** is given by

$$A(\mathbf{r}) = \sum_{i=1}^{N} A_i \, \frac{m_i}{\rho_i} \, W(|\mathbf{r} - \mathbf{r_i}|, h_i), \tag{3}$$

with the number of particles N and subscripts denoting quantities for a specific particle. To angle-average this quantity A, we integrate it over the angle φ and divide it by 2π :

$$A(r,z) = \frac{1}{2\pi} \int_0^{2\pi} \mathrm{d}\varphi \, A(r,\varphi,z) \tag{4}$$

Because the quantities m_i , ρ_i and A_i do not depend upon angle, we may interchange the order of integration and

summation, and write A(r, z) as

$$A(r,z) = \sum_{i=1}^{N} A_i \, \frac{m_i}{\rho_i} \, \frac{1}{2\pi} \int_0^{2\pi} \mathrm{d}\varphi \, \frac{1}{\frac{4}{3}\pi h_i^3} \, \tilde{W}(\nu).$$
(5)

Written in this way, we can transparently see that in the scatter interpretation, angle-averaging involves only the smoothing kernel itself. We can further simplify this expression by defining the dimensionless 2D cylindrical distance $\nu_{\rm 2D} = \sqrt{(r-r_i)^2 + (z-z_i)^2}/h_i$ and dimensionless ratio $x = 2rr_i/h_i^2$ to express

$$\nu = \sqrt{\nu_{2D}^2 + x \left[1 - \cos(\varphi - \varphi_i)\right]} \tag{6}$$

Next, we define $W_0(\nu_{2D}, x)$ to be the angle-averaged dimensionless kernel, expressed as a function of ν_{2D} and x:

$$W_0(\nu_{2\rm D}, x) = \frac{3}{8\pi^2} \int_0^{2\pi} \mathrm{d}\varphi \, \tilde{W}(\nu_{2\rm D}, x, \cos(\varphi)) \tag{7}$$

This allows us to efficiently compute the azimuthally-averaged temperature T and the z-velocity v_z at each point as

$$\rho(r,z) = \sum_{i=1}^{N} \frac{m_i}{h_i^3} W_0(\nu_{2\mathrm{D}}, x), \qquad T(r,z) = \sum_{i=1}^{N} T_i \frac{m_i}{\rho_i h_i^3} W_0(\nu_{2\mathrm{D}}, x), \qquad \text{and} \qquad v_z(r,z) = \sum_{i=1}^{N} v_{z,i} \frac{m_i}{\rho_i h_i^3} W_0(\nu_{2\mathrm{D}}, x).$$
(8)

One can similarly show that the r and ϕ velocity components can be expressed as

$$v_r(r,z) = \sum_{i=1}^{N} \left[v_{r,i} \frac{m_i}{\rho_i h_i^3} W_{0,\cos}(\nu_{2\mathrm{D}}, x) + v_{\varphi,i} \frac{m_i}{\rho_i h_i^3} W_{0,\sin}(\nu_{2\mathrm{D}}, x) \right],\tag{9}$$

and

$$v_{\varphi}(r,z) = \sum_{i=1}^{N} \left[v_{\varphi,i} \, \frac{m_i}{\rho_i h_i^3} \, W_{0,\cos}(\nu_{2\mathrm{D}}, x) + v_{r,i} \, \frac{m_i}{\rho_i h_i^3} \, W_{0,\sin}(\nu_{2\mathrm{D}}, x) \right],\tag{10}$$

where we have defined

$$W_{0,\cos}(\nu_{2\mathrm{D}}, x) = \frac{3}{8\pi^2} \int_0^{2\pi} \mathrm{d}\varphi \,\tilde{W}(\nu_{2\mathrm{D}}, x, \varphi) \,\cos\varphi \tag{11}$$

and

$$W_{0,\sin}(\nu_{2\rm D}, x) = \frac{3}{8\pi^2} \int_0^{2\pi} \mathrm{d}\varphi \, \tilde{W}(\nu_{2\rm D}, x, \varphi) \, \sin\varphi \tag{12}$$

analogously to $W_0(\nu_{2D}, x)$. In practice, the functions $W_0(\nu_{2D}, x)$, $W_{0,\cos}(\nu_{2D}, x)$, and $W_{0,\sin}(\nu_{2D}, x)$ can be pretabulated as functions of both ν_{2D} and x. In this way, one can rapidly and efficiently calculate Eulerian grid quantities from azimuthally-averaged SPH data.

This research was partially supported by a grant from the American Astronomical Society. Simulations at UMass Dartmouth were performed on a computer cluster supported by NSF grant CNS-0959382 and AFOSR DURIP grant FA9550-10-1-0354. PT, GJ, and DL acknowledge support at the University of Chicago in part by the U.S Department of Energy (DOE) under Contract B523820 to the ASC Alliances Center for Astrophysical Nuclear Flashes, and in part by the National Science Foundation under Grant No. AST - 0909132 for the "Petascale Computing of Thermonuclear Supernova Explosions." EGB and PLA acknowledge support by MCINN grant AYA2011–23102, by the European Union FEDER funds, by the AGAUR and by the ESF EUROGENESIS project (grant EUI2009-04167). Additional simulations at the University of Chicago Beagle cluster are supported by the NIH through resources provided by the Computation Institute and the Biological Sciences Division of the University of Chicago and Argonne National Laboratory, under grant S10 RR029030-01. This research has made use of NASA's Astrophysics Data System and the yt astrophysics analysis software suite (Turk et al. 2011).

REFERENCES

Badenes, C., & Maoz, D. 2012, ApJ, 749, L11

- Beckwith, K., Hawley, J. F., & Krolik, J. H. 2008, ApJ, 678, 1180
- Bloom, J. S., Kasen, D., Shen, K. J., et al. 2012, ApJ, 744, L17
- Brown, P. J., Dawson, K. S., de Pasquale, M., et al. 2012, ApJ, 753, 22
- Burkart, J., Quataert, E., Arras, P., & Weinberg, N. N. 2012, ArXiv e-prints
- Chomiuk, L., Soderberg, A. M., Moe, M., et al. 2012, ApJ, 750, 164
- Dan, M., Rosswog, S., Guillochon, J., & Ramirez-Ruiz, E. 2011, ApJ, 737, 89
- Davis, S. W., Stone, J. M., & Pessah, M. E. 2010, ApJ, 713, 52
 De Villiers, J.-P., Hawley, J. F., Krolik, J. H., & Hirose, S. 2005, ApJ, 620, 878
- Di Stefano, R., & Kilic, M. 2012, ApJ, 759, 56
- Dilday, B., Howell, D. A., Cenko, S. B., et al. 2012, Science, 337, 942

- D'Souza, M. C. R., Motl, P. M., Tohline, J. E., & Frank, J. 2006, ApJ, 643, 381
- Dubey, A., Antypas, K., Ganapathy, M., et al. 2009, Parallel Computing, 35, 512
- Dufour, P., Béland, S., Fontaine, G., Chayer, P., & Bergeron, P. 2011, ApJ, 733, L19
- Dunlap, B. H., Barlow, B. N., & Clemens, J. C. 2010, ApJ, 720, L159
- Edwards, Z. I., Pagnotta, A., & Schaefer, B. E. 2012, ApJ, 747, L19
- Falta, D., Fisher, R., & Khanna, G. 2011, Physical Review Letters, 106, 201103
- Flock, M., Dzyurkevich, N., Klahr, H., Turner, N. J., & Henning, T. 2011, ApJ, 735, 122
- Foley, R. J., Simon, J. D., Burns, C. R., et al. 2012, ApJ, 752, 101
- Förster, F., González-Gaitán, S., Anderson, J., et al. 2012, ApJ, 754. L21
- Fryxell, B., Olson, K., Ricker, P., et al. 2000, ApJS, 131, 273
- Fuller, J., & Lai, D. 2013, MNRAS, 430, 274
- Gal-Yam, A., & Maoz, D. 2004, MNRAS, 347, 942
- García-Berro, E., Lorén-Aguilar, P., Aznar-Siguán, G., et al. 2012, ApJ, 749, 25
- González Hernández, J. I., Ruiz-Lapuente, P., Tabernero, H. M., et al. 2012, Nature, 489, 533
- Guerrero, J., García-Berro, E., & Isern, J. 2004, A&A, 413, 257
- Hawley, J. F. 2000, ApJ, 528, 462
- Hawley, J. F., Gammie, C. F., & Balbus, S. A. 1995, ApJ, 440, 742
- Hawley, J. F., & Krolik, J. H. 2001, ApJ, 548, 348
- Horesh, A., Kulkarni, S. R., Fox, D. B., et al. 2012, ApJ, 746, 21
- Igumenshchev, I. V., Narayan, R., & Abramowicz, M. A. 2003, ApJ, 592, 1042
- Ji, H., Burin, M., Schartman, E., & Goodman, J. 2006, Nature, 444, 343
- Jordan, IV, G. C., Fisher, R. T., Townsley, D. M., et al. 2008,
- ApJ, 681, 1448 Jordan, IV, G. C., Perets, H. B., Fisher, R. T., & van Rossum, D. R. 2012a, ApJ, 761, L23
- Jordan, IV, G. C., Graziani, C., Fisher, R. T., et al. 2012b, ApJ, 759.53
- Kawka, A., Vennes, S., Schmidt, G. D., Wickramasinghe, D. T.,
- & Koch, R. 2007, ApJ, 654, 499 Kerzendorf, W. E., Yong, D., Schmidt, B. P., et al. 2012, ArXiv e-prints
- Lawrie, K. A., Burleigh, M. R., Dufour, P., & Hodgkin, S. T. 2013, ArXiv e-prints
- Lee, D. 2012, Submitted, Journal of Computational Physics
- Lee, D., & Deane, A. E. 2009, Journal of Computational Physics, 228, 952
- Leonard, D. C. 2007, ApJ, 670, 1275
- Li, S., & Li, H. 2004, Journal of Computational Physics, 199, 1
- Li, W., Bloom, J. S., Podsiadlowski, P., et al. 2011, Nature, 480, 348
- Lorén-Aguilar, P., Isern, J., & García-Berro, E. 2009, A&A, 500, 1193
- Machida, M., Hayashi, M. R., & Matsumoto, R. 2000, ApJ, 532, L67
- Maoz, D., & Badenes, C. 2010, MNRAS, 407, 1314
- Maoz, D., & Mannucci, F. 2008, MNRAS, 388, 421
- Maoz, D., Sharon, K., & Gal-Yam, A. 2010, ApJ, 722, 1879
- Meakin, C. A., Seitenzahl, I., Townsley, D., et al. 2009, ApJ, 693, 1188
- Miller, K. A., & Stone, J. M. 2000, ApJ, 534, 398
- Mochkovitch, R., & Livio, M. 1989, A&A, 209, 111
- -. 1990, A&A, 236, 378
- Monaghan, J. J., & Lattanzio, J. C. 1985, A&A, 149, 135
- Motl, P. M., Frank, J., Tohline, J. E., & D'Souza, M. C. R. 2007, ApJ, 670, 1314
- Nomoto, K. 1982, ApJ, 257, 780
- Nomoto, K., & Iben, Jr., I. 1985, ApJ, 297, 531
- Nordhaus, J., Wellons, S., Spiegel, D. S., Metzger, B. D., &
- Blackman, E. G. 2011, Proceedings of the National Academy of Science, 108, 3135
- Nugent, P. E., Sullivan, M., Cenko, S. B., et al. 2011, Nature, 480, 344

- Pakmor, R., Hachinger, S., Röpke, F. K., & Hillebrandt, W. 2011, A&A, 528, A117
- Pakmor, R., Kromer, M., Röpke, F. K., et al. 2010, Nature, 463, 61
- Patat, F., Chandra, P., Chevalier, R., et al. 2007, Science, 317, 924
- Perlmutter, S., Aldering, G., Goldhaber, G., et al. 1999, ApJ, 517, 565
- Phillips, M. M. 1993, ApJ, 413, L105
- Rasio, F. A., & Shapiro, S. L. 1995, ApJ, 438, 887
- Raskin, C., & Kasen, D. 2013, ArXiv e-prints Raskin, C., Scannapieco, E., Rhoads, J., & Della Valle, M. 2009a, ApJ, 707, 74
- Raskin, C., Timmes, F. X., Scannapieco, E., Diehl, S., & Fryer, C. 2009b, MNRAS, 399, L156
- Riess, A. G., Filippenko, A. V., Challis, P., et al. 1998, AJ, 116, 1009
- Romanova, M. M., Ustyugova, G. V., Koldoba, A. V., &
- Lovelace, R. V. E. 2011, MNRAS, 416, 416
- 2012, MNRAS, 421, 63 Ruiter, A. J., Belczynski, K., & Fryer, C. 2009, ApJ, 699, 2026
- Russell, B. R., & Immler, S. 2012, ApJ, 748, L29
- Saio, H., & Nomoto, K. 1985, A&A, 150, L21
- —. 1998, ApJ, 500, 388
- —. 2004, ApJ, 615, 444
- Scannapieco, E., & Bildsten, L. 2005, ApJ, 629, L85
- Schaefer, B. E., & Pagnotta, A. 2012, Nature, 481, 164
- Schwab, J., Shen, K. J., Quataert, E., Dan, M., & Rosswog, S. 2012, MNRAS, 427, 190
- Segretain, L., Chabrier, G., & Mochkovitch, R. 1997, ApJ, 481, 355
- Seitenzahl, I. R., Meakin, C. A., Townsley, D. M., Lamb, D. Q., & Truran, J. W. 2009, ApJ, 696, 515
- Shen, K. J., Bildsten, L., Kasen, D., & Quataert, E. 2012, ApJ, 748, 35
- Shen, K. J., Guillochon, J., & Foley, R. J. 2013, ArXiv e-prints
- Siegel, D. M., Ciolfi, R., Harte, A. I., & Rezzolla, L. 2013, ArXiv e-prints
- Sim, S. A., Röpke, F. K., Hillebrandt, W., et al. 2010, ApJ, 714, L52
- Soker, N., Kashi, A., García-Berro, E., Torres, S., & Camacho, J. 2013, MNRAS, 431, 1541
- Spruit, H. C., Stehle, R., & Papaloizou, J. C. B. 1995, MNRAS, 275, 1223
- Suzuki, T. K., & Inutsuka, S.-i. 2009, ApJ, 691, L49
- Thompson, T. A., Quataert, E., & Burrows, A. 2005, ApJ, 620, 861
- Timmes, F. X. 1999, ApJS, 124, 241 Timmes, F. X., & Swesty, F. D. 2000, ApJS, 126, 501
- Totani, T., Morokuma, T., Oda, T., Doi, M., & Yasuda, N. 2008, PASJ, 60, 1327
- Tout, C. A., Wickramasinghe, D. T., Liebert, J., Ferrario, L., & Pringle, J. E. 2008, MNRAS, 387, 897
- Townsley, D. M., Calder, A. C., Asida, S. M., et al. 2007, ApJ, 668.1118
- Turk, M. J., Smith, B. D., Oishi, J. S., et al. 2011, ApJS, 192, 9 Tzeferacos, P., Fatenejad, M., Flocke, N., et al. 2012, High
- Energy Density Physics, 8, 322
- van Kerkwijk, M. H. 2012, ArXiv e-prints
- van Kerkwijk, M. H., Chang, P., & Justham, S. 2010, ApJ, 722, L157
- Vanlandingham, K. M., Schmidt, G. D., Eisenstein, D. J., et al. 2005, AJ, 130, 734
- Wickramasinghe, D. T., & Ferrario, L. 2000, PASP, 112, 873
- Williams, K. A., Winget, D. E., Montgomery, M. H., et al. 2013, ArXiv e-prints
- Yoon, S.-C., Podsiadlowski, P., & Rosswog, S. 2007, MNRAS, 380, 933
- Zhu, C., Chang, P., van Kerkwijk, M., & Wadsley, J. 2011, ArXiv e-prints
- Zingale, M., Dursi, L. J., ZuHone, J., et al. 2002, ApJS, 143, 539