Mollow "quintuplets" from coherently-excited quantum dots

Rong-Chun Ge¹, S. Weiler², A. Ulhaq^{2,3}, S. M. Ulrich², M. Jetter², P. Michler², and S. Hughes¹

¹Department of Physics, Engineering Physics and Astronomy, Queen's University, Kingston, Ontario, Canada K7L 3N6

²Institut für Halbleiteroptik und Funktionelle Grenzflächen, Allmandring 3, 70569 Stuttgart, Germany

³Department of Physics School of Science and Engineering, Lahore University of Management Sciences, Sector U, DHA,

Lahore 54792 Pakistan

Compiled August 7, 2018

Charge-neutral excitons in semiconductor quantum dots have a small finite energy separation caused by the anisotropic exchange splitting. Coherent excitation of neutral excitons will generally excite both exciton components, unless the excitation is parallel to one of the dipole axes. We present a polaron master equation model to describe two-exciton pumping using a coherent continuous wave pump field in the presence of a realistic anisotropic exchange splitting. We predict a five-peak incoherent spectrum, thus generalizing the Mollow triplet to become a Mollow quintuplet. We experimentally confirm such spectral quintuplets for In(Ga)As quantum dots and obtain very good agreement with theory. © 2018 Optical Society of America

OCIS codes: 130.5590, 270.0270, 300.0300.

Quantum light-matter interaction in semiconductor nanostructures is a topic of considerable interest. An understanding of the fundamental light-matter interactions is important for future quantum devices, with applications ranging from single photon emitters [1, 2]entanglement-based sources [3,4]. Due to efficient semiconductor growth technology and natural scalability, semiconductor quantum bits (QDs) offer an excellent opportunity to explore rich light-matter interaction in a solid state environment, and they can function as solid state quantum bits (qubits). In the presence of high-field coherent optical pumping, it is well known that the fluorescence spectrum of a driven two-level system develops a symmetric "Mollow triplet" structure [5], where the two outer sidebands are split by the drive's Rabi frequency. While driven QDs, also referred to as "artifial atoms," do show behaviour that is similar to a driven two-level atom [6,7], due to the coupling of the exciton to a phonon reservoir [8–13], both the position and broadening of the Mollow triplets can change significantly [14, 15]. It is also well known that real QDs have many exciton states, and, e.g., charge-neutral excitons are split by a small anisotropic exchange energy.

In this Letter we develop a polaron master equation to include two neutral excitons and model the ensuing incoherent spectrum. We generalize the well known Mollow triplet to a *Mollow quintuplet* regime, which is caused by a sum of two separate Mollow triplets with a similar central resonance. A useful analytical expression for the incoherent spectrum is given and compared to experiments, where we find very good qualitative agreement. Figure 1 shows a schematic of the excitation geometry.

Neglecting QD zero-phonon-line (ZPL) decay mechanisms, and working in a rotating frame with respect to the pump laser frequency ω_L , the two-exciton Hamiltonian is given by $H = \sum_{j\mathbf{q}} \hbar \omega_{j\mathbf{q}} b_{j\mathbf{q}}^{\dagger} b_{j\mathbf{q}} - \sum_{j=1,2} \hbar \Delta_j \sigma_j^{\dagger} \sigma_i^{-} + \sum_j \frac{\hbar \Omega_j}{2} (\sigma_j^{+} + \omega_j) \sigma_j^{\dagger} \sigma_j^{-}$ σ_j^-) + $\sum_{j,\mathbf{q}} \hbar \lambda_{j\mathbf{q}} \sigma_j^+ \sigma_j^- (b_{j\mathbf{q}}^\dagger + b_{j\mathbf{q}})$, where $\Delta_j \equiv \omega_L - \omega_{x_j}$ (j = 1, 2) are the laser-exciton detunings, $b_{j\mathbf{q}}$ are the annihilation operators of the phonon reservoirs, σ_j^+ , $\sigma_j^$ are the Pauli operators of the *j*th exciton, $\lambda_{j\mathbf{q}}$ represent the exciton-phonon coupling strength, and Ω_j are the Rabi frequencies of the continuous wave (cw) pump.

Adopting a polaron transformation $H' = e^S H e^{-S}$, with $S = \sum_{j\mathbf{q}} \sigma_j^+ \sigma_j^- \frac{\lambda_{j\mathbf{q}}}{\omega_{j\mathbf{q}}} (b_{j\mathbf{q}}^\dagger - b_{j\mathbf{q}})$, the excitonphonon coupling can be taken into account nonperturbatively [11, 12]. To second-order in the polaron-transformed exciton-phonon interaction, the polaron master equation can be written as $\frac{\partial \rho(t)}{\partial t} = \frac{-i}{\hbar} [H'_{\text{sys}}, \rho(t)] + \sum_j \frac{\gamma_j}{2} \mathcal{L}[\sigma_j^-] + \sum_j \frac{\gamma'_j}{2} \mathcal{L}[\sigma_j^{11}] - \frac{1}{\hbar^2} \int_0^\infty d\tau ([H_I, H_I(-\tau)\rho(t)] + \text{H.c.}), \text{ where the upper$ $time limit of the time integral, <math>t \to \infty$, since the relaxation time of acoustic phonon bath is very fast (a few ps). The polaron-modified system Hamiltonian, $H'_{\text{sys}} = -\sum_{j=1,2} \hbar (\Delta_j + \Delta_{p_j}) \sigma_j^+ \sigma_j^- + \sum_j \frac{\hbar \Omega'_j}{2} (\sigma_j^+ + \sigma_j^-),$ where the renormalized Rabi frequency is given by $\Omega'_j =$ $\Omega_j \langle B_j \rangle$, with $\langle B_j \rangle = \exp\left[\frac{1}{2} \int_0^\infty d\omega \frac{J(\omega)}{\omega^2} \operatorname{coth}(\frac{\hbar\omega}{2k_bT})\right]$

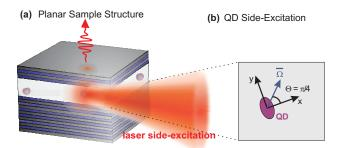


Fig. 1. Schematic of the QD under continuous wave (cw) pumping with a field that is polarized along, e.g., $\theta = \frac{\pi}{4}$ in a weakly coupled planar cavity. This QD can be excited with electric dipole along the x or y axis.

which depends on the temperature of the phonon bath. We chose a phonon spectral function that accounts for exciton-LA interactions from the deformation potential, $J_j(\omega) = \alpha_{p_j} \omega^3 \exp(-\omega^2/2\omega_{b_j}^2)$ [16], where ω_{b_i} is the phonon cutoff frequency and α_{p_i} characterizes the strength of the exciton-phonon interaction. We also include Lindblad scattering terms, $\mathcal{L}[D] = (D\rho D^{\dagger} - D^{\dagger}D\rho) + \text{H.c.}, \text{ which describe}$ ZPL radiative decay and ZPL pure dephasing [17]. For convenience, we will include the polaron shift $\Delta_{jp} = \int_0^\infty d\omega \frac{J_j(\omega)}{\omega} \text{ into } \Delta_j \text{ below.}$ For Rabi fields much less than ω_{b_j} , one can derive an

effective phonon master equation [13, 14],

$$\frac{\partial \rho}{\partial t} = \frac{-i}{\hbar} \left[H'_{\text{sys}}, \rho \right] + \sum_{j} \frac{\gamma_{j}}{2} \mathcal{L}[\sigma_{j}^{-}] + \sum_{j} \frac{\gamma'_{j}}{2} \mathcal{L}[\sigma_{j}^{+}\sigma_{j}^{-}] \\
+ \sum_{j} \frac{\Gamma_{\text{ph}}^{\sigma_{j}^{+}}}{2} \mathcal{L}[\sigma_{j}^{+}] + \sum_{j} \frac{\Gamma_{\text{ph}}^{\sigma_{j}^{-}}}{2} \mathcal{L}[\sigma_{j}^{-}] - \sum_{j} \Gamma_{\text{ph},j}^{\text{cd}} \mathcal{S}, \quad (1)$$

where $S = (\sigma_j^+ \rho \sigma_j^+ + \sigma_j^- \rho \sigma_i^-)$. This model is applicable to two separate QDs or two excitons from the same dot, and we will focus on the later here to model realistic single QDs with driven neutral excitons. The phonon-induced scattering rates are derived as follows [13, 14]: $\Gamma_{\rm ph}^{\sigma_j^{\pm}} = \frac{\Omega'_j^2}{2} \operatorname{Re} \left[\int_0^\infty d\tau e^{\pm i\Delta_j \tau} \left(e^{\phi(\tau)} - 1 \right) \right]$ and $\Gamma_{\rm ph,j}^{\rm cd} = \frac{\Omega'_j^2}{2} \operatorname{Re} \left[\int_0^\infty d\tau \cos(\Delta_j \tau) \left(1 - e^{-\phi(\tau)} \right) \right]$, where $\phi(\tau) = \int_0^\infty d\omega \frac{J(\omega)}{\omega^2} \left[\coth(\frac{\beta\hbar\omega}{2})\cos(\omega\tau) - i\sin(\omega\tau) \right].$ For the one exciton limit, the above model has been used to describe the spectra for driven In(Ga)As QDs [14], where phonon-mediated processes are also found to play a significant role. Consistent with these experiments, we will use $\omega_{b_1} = \omega_{b_2} = 1$ meV and $\alpha_{p_1} = \alpha_{p_2} = 0.15/(2\pi)^2 \text{ ps}^2$.

The emission from the QD is experimentally detected through a planar cavity (which spatially separates the pump field from the emitted spectrum), and the incoherent spectrum of the system is given by [14] $S(\mathbf{r}, \omega) \equiv$ $F(\mathbf{r})S(\omega)$. Here $F(\mathbf{r})$ is a geometrical factor, and $S(\omega)$ can be calculated by the quantum regression theorem. From our two-exciton polaron master equation, the analytical spectrum is calculated to be

$$S(\omega) = \sum_{j} \beta_{j} \left\{ \operatorname{Re} \left[\frac{ih_{i}(0)C_{j}(\omega)D_{j}(\omega) - f_{j}(0)D_{j}(\omega)}{(D_{j}(\omega) + i2\Delta_{j})D_{j}(\omega) - E_{j}(\omega)^{2}} \right] - \operatorname{Re} \left[\frac{E_{j}(\omega)\left[g_{j}(0) + ih_{j}(0)C_{j}(\omega)\right]}{(D_{j}(\omega) + i2\Delta_{j})D_{j}(\omega) - E_{j}(\omega)^{2}} \right] \right\}, \quad (2)$$

where $C_j(\omega) = \Omega'_j / [2(i\delta\omega - \gamma^j_{\text{pop}})], D_j(\omega) = i\delta\omega - \gamma^j_{\text{pol}} - i\Delta_j + {\Omega'_j}^2 / [2(i\delta\omega - \gamma^j_{\text{pop}})], \text{ and } E_j(\omega) = \Gamma^{\text{cd}}_{\text{ph},j} + \Omega'_1 C_j(\omega).$ The steady-state functions are $\begin{array}{l} \int_{j}^{\mathrm{pn},j} = \langle \delta \sigma_{j}^{+} \delta \sigma_{j}^{-} \rangle_{\mathrm{ss}} = \frac{1}{2} \left[1 + \langle \sigma_{j}^{z} \rangle_{\mathrm{ss}} - 2 \langle \sigma_{j}^{-} \rangle_{\mathrm{ss}} \langle \sigma_{j}^{+} \rangle_{\mathrm{ss}} \right], \\ g_{j}(0) \equiv \langle \delta \sigma_{j}^{+} \delta \sigma_{j}^{+} \rangle_{\mathrm{ss}} = - \langle \sigma_{j}^{+} \rangle_{\mathrm{ss}}, \text{ and } h_{j}(0) \equiv \langle \delta \sigma_{j}^{+} \delta \sigma_{j}^{z} \rangle_{\mathrm{ss}} = - \langle \sigma_{j}^{+} \rangle_{\mathrm{ss}} \left[1 + \langle \sigma_{j}^{z} \rangle_{\mathrm{ss}} \right], \\ \text{where the steady-state inversion and polarization are given by } \langle \sigma_{j}^{z} \rangle_{\mathrm{ss}} = - \langle \sigma_{j}^{+} \rangle_{\mathrm{ss}} \left[1 + \langle \sigma_{j}^{z} \rangle_{\mathrm{ss}} \right].$ $-\left(\gamma_{\rm pop}^j - 2\Gamma_{\rm ph}^{\sigma_j^+}\right) / \left[\gamma_{\rm pop} + \frac{\Omega'_j^2(\gamma_{\rm cd} + \gamma_{\rm pol})}{\gamma_{\rm pol}^2 + \Delta_j^2 - \gamma_{\rm cd}^2}\right] \text{ and } \langle \sigma_j^- \rangle_{\rm ss} =$

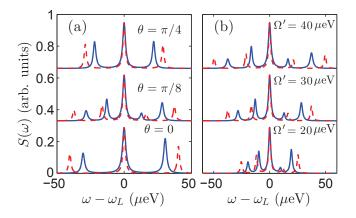


Fig. 2. (Color online) Incoherent spectrum $S(\omega)$ with (blue, solid) and without (red, dashed) phonon scattering. The Rabi frequencies are $\Omega'_1 = \Omega' \cos \theta$ and $\Omega'_2 = \Omega' \sin \theta$, and $\gamma_{1,2} = \gamma'_{1,2} = 1 \ \mu eV$, $\delta_{12} = -12 \ \mu eV$, and $\alpha_{1,2} = 1$. (a) $\Omega' = 30 \ \mu eV$, with different θ . (b) $\theta = \pi/8$, with different Ω' .

 $\frac{i\Omega'_j(\gamma_{\rm pol}+i\Delta_j+\gamma_{\rm cd})}{2(\gamma_{\rm pol}^2+\Delta_j^2-\gamma_{\rm cd}^2)}\langle\sigma_j^z\rangle_{\rm ss}$. The polarization and population decay rates are defined through $2\gamma_{\rm pol}^{j}$ $\gamma_j + \gamma'_j + \Gamma^{\sigma_j^+}_{ph} + \Gamma^{\sigma_j^-}_{ph}$ and $\gamma^j_{pop} = \gamma_j + \Gamma^{\sigma_j^+}_{ph} + \Gamma^{\sigma_j^-}_{ph}$. Finally, α_j are phenomenal scaling terms that adjust the strength of the exciton emission through cavity decay.

Due to Coulomb interactions and orientational inhomogeneities of the QDs, there are two neutral excitons polarized along the x and y axes, respectively [c.f. Fig. 1]. Thus for various pump polarization angles, θ , there will be different Rabi frequencies, $\Omega'_1 = \Omega'_1 \cos \theta$ and $\Omega'_2 = \Omega' \sin \theta$, for the two excitons. Here $\Omega'_i = \langle B \rangle \Omega^0_i$ is the maximum Rabi frequency. For clarify, we will first assume that $\Omega'_1 = \Omega'_2 = \langle B \rangle \Omega^0 \equiv \Omega'$, though in general these will differ because the dipole moments will in general be different. Figure 2(a) shows an example calculation of the incoherent spectrum for various θ , using $\Delta_1 = -\Delta_2 = -6 \ \mu eV$. We assume a phonon bath temperature of T = 6 K, and use parameters for In(Ga)As QDs [18]. The main parameters are given in figure caption. The red dashed lines shown in the same figure are the results obtained without phonon scattering (apart from ZPL decay), which show that phonon scattering plays a qualitatively important role; in particular, we see phonon-mediated spectral broadening and phonon renormalization induced by phonon scattering. For $\theta = 0$, only one exciton is excited, and the spectrum shows the expected Mollow triplet; note that the spectrum is asymmetric since the pump field is off resonance. As θ increases, then the other orthogonal exciton is gradually excited, as can be clearly seen at $\theta = \pi/8$ where the Mollow triplet evolves into a Mollow quintu*plet.* At $\theta = \pi/4$, the quintuplets merge into a triplet again if the two excitons share symmetric parameters. Figure 2(b) shows the spectrum at $\theta = \frac{\pi}{8}$ for various Rabi fields ($\Omega'_0 = 20, 30, 40 \ \mu \text{eV}$ from bottom to top),

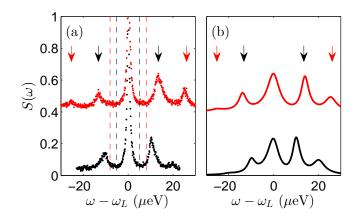


Fig. 3. (Color online) Experimental data for a driven In(Ga)As QD and corresponding theoretical simulations, both as a phonon bath temperature of 6 K. (a) Experimental results with pump powers 50 μ W (dark, lower) and 100 μ W (red, upper). (b) Theoretical fits, with the following parameters: $\gamma_1 = 0.55 \ \mu$ eV, $\gamma_2 = 0.85 \ \mu$ eV, $\gamma'_1 = 5.93 \ \mu$ eV, $\gamma'_2 = 7.13 \ \mu$ eV, $\delta_{12} = 10 \ \mu$ eV. The Rabi frequencies are $\Omega'_1 = 13.66/\sqrt{2} \ \mu$ eV, $\Omega'_2 = 21.96/\sqrt{2} \ \mu$ eV (dark, lower), and $\Omega'_1 = 13.66 \ \mu$ eV, $\Omega'_2 = 21.96 \ \mu$ eV (red, upper); we also choose $\alpha_1 = 1$ and $\alpha_2 = 0.4$.

which show how the spectral quintuplets evolves with pump strength. From the analytical spectrum, it can be found that there will be six peaks for the incoherent spectrum in general. However the central peak (for both excitons) will always lie at the laser pump frequency and show one peak, so there are actually five peaks.

Next we turn our attention to experiments. The planar sample under investigation is grown by metal-organic vapor epitaxy. Self-assembled In(Ga)As QDs are embedded in a GaAs λ -cavity, sandwiched between 29 (4) periods of λ /4-thick AlAs/GaAs layers as the bottom (top) distributed Bragg reflectors. For the investigations, the sample is kept in a Helium flow cryostat providing high temperature stability $T = 6 \pm 0.5$ K. Laser stray-light suppression is achieved by use of an orthogonal geometry between QD excitation and detection in combination with polarization suppression and spatial filtering via a pinhole. Resonant QD excitation is achieved by a narrowband (≈ 500 kHz) continuous-wave (cw) Ti:Sapphire ring laser. For high-resolution spectroscopy (HRPL) of micro-photoluminescence (μ -PL) we employ a scanning Fabry-Pérot interferometer with $\Delta E_{\rm res}^{\rm HRPL} < 1\,\mu {\rm eV}$ as described earlier [14, 18].

Figures 3(a)-(b) show the experimental results and theoretical simulations, respectively, for two different pump fields. Due to the fact the experimental central peak includes contributions from both coherent and incoherent, we focus on reproducing the experimental data around the Mollow sidebands. Figure 3(a) is the experimental results under pump strength 50 μ W (dark, lower) and 100 μ W (red, upper). The dark (inner) arrows and red (outer) arrows show the inner sideband and outer sideband of the quintuplet, respectively. Figure 3(b) shows the theoretical simulations with fitting parameters given in the caption, which are consistent with earlier experiments [14, 18]. We obtain a very good qualitative agreement. Moreover, we have observed these spectral quintuplets from many of our In(Ga)As QDs.

In summary, we have introduced a theory to describe resonance fluorescence of coherently excited QD neutral excitons and predict the emergence of a spectral quintuplet. The theory uses a polaron master equation from which an analytical spectrum is derived and presented. Using data for In(Ga)As QDs, we obtain excellent agreement between theory and experiment.

This work was supported by the National Sciences and Engineering Research Council of Canada, the Carl-Zeiss-Stiftung, and the DFG (contract No. 500/23-1 MI.)

References

- P. Michler, A. Kiraz, C. Becher, W. V. Schoenfeld, P. M. Petroff, Lidong Zhang, E. Hu, A. Imamoğlu, Science 290, 2282 (2000).
- E. Moreau, I. Robert, J. M. Gérard, I. Abram, L. Manin, and V. Thierry-Mieg, Appl. Phys. Lett. 79, 2865 (2001).
- N. Akopian, N. H. Lindner, E. Poem, Y. Berlatzky, J. Avron, and D. Gershoni, Phys. Rev. Lett. 96, 130501 (2006).
- R. M. Stevenson, R. J. Young, P. Atkinson, K. Cooper, D. A. Ritchie and A. J. Shields, Nature 439, 179 (2006).
- 5. B. R. Mollow, Phys. Rev. 188, 1969 (1969).
- E. B. Flagg, A. Muller, J. W. Robertson, S. Founta, D. G. Deppe, M. Xiao, W. Ma, G. J. Salamo, and C. K. Shih, Nat. Phys. 5 203 (2009).
- A. Nick Vamivakas, Yong Zhao, Chao-Yang Lu, and Mete Atatüre, Nat. Physics 5, 198 (2009).
- A. Vagov, V. M. Axt, and T. Kuhn, Phys. Rev. B 66, 165312 (2002).
- C. Förstner, C. Weber, J. Danckwerts, and A. Knorr, Phys. Rev. Lett. **91**, 127401 (2003).
- 10. A. Nazir, Phys. Rev. B 78, 153309, (2008).
- I. Wilson-Rae, and A. Imamoğlu, Phys. Rev. B 65, 235311 (2002).
- D. P. S. McCutcheon, and A. Nazir, New J. Phys. 12, 113042 (2010).
- 13. C. Roy, and S. Hughes, Phys. Rev. X 1, 021009 (2011).
- A. Ulhaq, S. Weiler, C. Roy, S. M. Ulrich, M. Jetter, S. Hughes, and P. Michler, Opt. Express, in press.
- C. Roy and S. Hughes, Phys. Rev. Lett. 106, 247403 (2011).
- A. Ulhaq, S. Ates, S. Weiler, S. M. Ulrich, S. Reitzenstein, A. Föffler, S. Höfling, L. Worschech, A. Forchel, and P. Michler, Phys. Rev. B 82, 045307 (2010).
- P. Borri, W. Langbein, S. Schneider, U. Woggon, R. L. Sellin, D. Ouyang, and D. Bimberg, Phys. Rev. Lett. 87, 157401 (2001).
- S. Weiler, A. Ulhaq, S. M. Ulrich, D. Richter, M. Jetter, P. Michler, C. Roy, and S. Hughes, Phys. Rev. B 86, 241304(R) (2012).