Boundary Behaviors for General Off-shell Amplitudes in Yang-Mills Theory

Yun Zhang^{*} and Gang Chen[†]

Department of Physics, Nanjing University 22 Hankou Road, Nanjing 210093, China

(Dated: August 13, 2018)

Abstract

In this article, we analyze the boundary behaviors of pure Yang-Mills amplitudes under adjacent and non adjacent BCFW shifts in Feynman gauge. We introduce reduced vertexes for Yang-Mills fields, prove that these reduced vertexes are equivalent to the original vertexes as for the study of boundary behaviors, which greatly simplifies our analysis of boundary behaviors. Boundary behaviors for adjacent shifts are readily obtained using reduced vertexes. Then we prove a theorem on permutation sum and use it to prove the improved boundary behaviors for non-adjacent shifts. Based on the boundary behaviors, we find that it is possible to generalize BCFW recursion relation to calculate general tree level off shell amplitudes.

PACS numbers: 11.15.Bt, 12.38.Bx, 11.25.Tq

^{*} zyzhangyun2003@gmail.com

[†] corresponding author: gang.chern@gmail.com

I. INTRODUCTION

Recent years, BCFW recursion relation [7–9] has been widely used in various quantum field theories. At tree level, the amplitudes in pure Yang-Mills theory are rational functions of external momenta and external polarization vectors in spinor form [1–6]. According to this, BCFW recursion relation was proposed and developed in [7–9], and then proved in [10] using the pole structures of the tree level on shell amplitudes. Besides the progresses on on-shell amplitudes, off-shell amplitudes are also studied using BCFW or other methods [2, 12–16]. Although off-shell amplitudes are gauge dependent and usually complicated, they are of great importance in the phenomenological calculations. Moreover, off-shell amplitudes emerge in the construction of on-shell loop level amplitudes. Hence it is also valuable to get recursion relations for general off-shell amplitudes.

BCFW recursion relation works very well when the amplitudes vanish at large BCFW shift limit. Hence the boundary behaviors of the amplitudes are very important for building up BCFW recursion relation. Furthermore, improved boundary behaviors also imply new amplitude relations like BCJ relations [11, 17, 18]. At tree and loop level Yang-Mills amplitudes, the boundary behaviors were analyzed in [18, 19] in AHK gauge for both adjacent and non-adjacent BCFW shifts. Hence a natural question is whether it is possible to analyze the boundary behaviors in usual Feynman gauge, and why essentially nonadjacent BCFW shifts. Furthermore, according to the boundary behaviors, can we build up the recursion relation correspondingly for general off-shell amplitudes?

In this article, we first describe the procedure to obtain general off-shell amplitudes recursively in **Section II** using BCFW technique and the technique in [14]. The procedure bases on the boundary behaviors of amplitudes in Feynman gauge, which are proved in the following sections. In **Section III** we prove that the boundary behaviors of amplitudes can be analyzed using reduced vertexes, which are defined in the section. Using the conclusion of this section, we directly obtain the boundary behaviors for adjacent shifts. In **Section IV** we analyze the behaviors of the amplitudes for non-adjacent shifts. We find that permutation sum greatly improves the boundary behaviors for non-adjacent shifts.

II. RECURSION RELATION FOR GENERAL OFF-SHELL AMPLITUDES

Throughout this paper, we will use k_l and k_r for the pair of momenta to be shifted, with indices μ and ν . The momenta shift is

$$\hat{k}_l = k_l + z\eta \qquad \hat{k}_r = k_r - z\eta,\tag{1}$$

with

$$\eta^2 = k_l \cdot \eta = k_r \cdot \eta = 0. \tag{2}$$

Since we need to shift two off-shell lines for general off-shell amplitudes in Yang-Mills theory, we do not require the momenta of the two shifted lines, i.e. k_l and k_r , to be on-shell. Other un-shifted lines are also in general off shell. Let two arbitrary vectors $\epsilon_{l \ \mu}$ and $\epsilon_{r \ \nu}$ couple to the two shifted lines, the amplitude is $\mathcal{M}^{\mu\nu}\epsilon_{l \ \mu}\epsilon_{r \ \nu}$. The indices of other external lines are suppressed.

To get all the components of $\mathcal{M}^{\mu\nu}$, we need to know the amplitudes $\mathcal{M}^{\mu\nu}\epsilon_{l\ \mu}\epsilon_{r\ \nu}$ for 4×4 independent pairs of $\epsilon_{l\ \mu}$ and $\epsilon_{r\ \nu}$ in four dimensional field theory. According to [15, 16], when one of the shifted lines contracts with its momentum, there is a natural recursion relation according to the cancellation details of Ward identity in Feynman gauge. For example with color ordered amplitude $A(k_1, k_2, \dots, k_{N+1})^{\mu_1\mu_2\dots\mu_{N+1}}$, we derive:

$$k_{\mu_{N+1}}\mathcal{M}(k_{1},k_{2},\cdots,k_{N+1})^{\mu_{1}\mu_{2}\cdots\mu_{N+1}}$$

$$= -\frac{1}{\sqrt{2}}\frac{k_{1}^{2}}{(k_{1}+k_{N+1})^{2}}\delta_{\rho}^{\mu_{1}}\mathcal{M}(k_{2},k_{3},\cdots,k_{N},k_{1}+k_{N+1})^{\mu_{2}\mu_{3}\cdots\mu_{N}\rho}$$

$$+\frac{1}{\sqrt{2}}\frac{k_{N}^{2}}{(k_{N}+k_{N+1})^{2}}\delta_{\rho}^{\mu_{N}}\mathcal{M}(k_{1},k_{2},\cdots,k_{N-1},k_{1}+k_{N})^{\mu_{1}\mu_{2}\cdots\mu_{N-1}\rho}$$

$$+\sum_{j=1}^{N-1}\frac{iK_{1,j}\ \rho\mathcal{M}(k_{1},k_{2},\cdots,k_{j},K_{1,j})^{\mu_{1}\mu_{2}\cdots\mu_{j}\rho}k_{N+1}\ \sigma\mathcal{M}(k_{j+1},k_{j+2},\cdots,k_{N},K_{j+1,N})^{\mu_{j+1}\mu_{j+2}\cdots\mu_{N}\sigma} }{\sqrt{2}K_{1,j}^{2}K_{j+1,N}^{2}}$$

$$-\sum_{j=1}^{N-1}\frac{ik_{N+1}\ \rho\mathcal{M}(k_{1},k_{2},\cdots,k_{j},K_{1,j})^{\mu_{1}\mu_{2}\cdots\mu_{j}\rho}K_{j+1,N}\ \sigma\mathcal{M}(k_{j+1},k_{j+2},\cdots,k_{N},K_{j+1,N})^{\mu_{j+1}\mu_{j+2}\cdots\mu_{N}\sigma} }{\sqrt{2}K_{1,j}^{2}K_{j+1,N}^{2}}$$

In the above we have reduced $k_{\mu_{N+1}}\mathcal{M}(k_1, k_2, \cdots, k_{N+1})^{\mu_1\mu_2\cdots\mu_{N+1}}$ to less point amplitudes. $K_{1,j} = k_1 + k_2 + \cdots + k_j$ and $K_{j+1,N} = k_{j+1} + \cdots + k_N$. The indices for the amplitudes are in the same order as the momenta in the brackets of the amplitudes. In the first two lines, δ is Kronecker delta. In the last two lines, when j = 1 or j = N - 1, we define $\mathcal{M}(k_1, k_1)^{\mu_1\rho} = ik_1^2 g^{\mu_1\rho}$ and $\mathcal{M}(k_N, k_N)^{\mu_N\sigma} = ik_N^2 g^{\mu_N\sigma}$.

Hence to build up BCFW recursion relation for general off-shell amplitudes, we only need to consider other three components of the external vectors coupling to the shifted lines. For convenience, the momenta can be written in spinor form:

$$k = \begin{cases} \lambda \tilde{\lambda} + \beta \tilde{\beta} & \text{if } k \text{ is time-like} \\ \lambda \tilde{\lambda} - \beta \tilde{\beta} & \text{if } k \text{ is space-like}, \\ \lambda \tilde{\lambda} & \text{if } k \text{ is light-like} \end{cases}$$
(4)

where the spinors with tilde are the complex conjugates of those without tilde for real momenta. Here we exemplify the cases with time-like or light-like k_l and k_r , and the case with either space-like k_l or k_r is similar.

We first consider the case with both k_l and k_r off shell. We write k_l as $k_l = \lambda_l \tilde{\lambda}_l + \beta_l \tilde{\beta}_l$ [20]. As analyzed in [14], since there is U(2) freedom for choosing the spinors of k_l , we can choose them such that $(\lambda_l \tilde{\beta}_l) \cdot k_r = (\beta_l \tilde{\lambda}_l) \cdot k_r = 0$. At the same time we can set the spinors for k_r to be either $k_r = \lambda_l \tilde{\lambda}_r + \beta_r \tilde{\beta}_l$ or $k_r = \lambda'_r \tilde{\lambda}_l + \beta_l \tilde{\beta}'_r$. Hence we have two choices for the shifting momentum η as $\eta = \lambda_l \tilde{\beta}_l$ or $\eta' = \beta_l \tilde{\lambda}_l$, which satisfy the condition (2).

First for $\eta = \lambda_l \tilde{\beta}_l$, the external vectors are written as

$$\epsilon_{l} \in \begin{pmatrix} \epsilon_{l}^{-} = \lambda_{l}\tilde{\beta}_{l} \\ \epsilon_{l}^{+} = \beta_{l}\tilde{\lambda}_{l} \\ \epsilon_{l}^{\perp} = \lambda_{l}\tilde{\lambda}_{l} - \beta_{l}\tilde{\beta}_{l}, \end{pmatrix} \qquad \epsilon_{r} \in \begin{pmatrix} \epsilon_{r}^{-} = \lambda_{l}\tilde{\beta}_{l} \\ \epsilon_{r}^{+} = \beta_{r}\tilde{\lambda}_{r} \\ \epsilon_{r}^{\perp} = \lambda_{l}\tilde{\lambda}_{r} - \beta_{r}\tilde{\beta}_{l} - z\lambda_{l}\tilde{\beta}_{l} \end{pmatrix}.$$
(5)

Under the momenta shift (1), we have

$$\tilde{\lambda}_{l} \rightarrow \hat{\tilde{\lambda}}_{l} = \tilde{\lambda}_{l} + z \tilde{\beta}_{l}$$

$$\beta_{r} \rightarrow \hat{\beta}_{r} = \beta_{r} - z \lambda_{l}.$$
(6)

In ϵ_r^{\perp} , we add the term $-z\lambda_l\tilde{\beta}_l$, such that after the momenta shift (6), $\hat{\epsilon}_r^{\perp}$ is independent of z and still $\hat{k}_r \cdot \hat{\epsilon}_r^{\perp} = 0$.

Then for $\eta' = \beta_l \tilde{\lambda}_l$, we just replace ϵ_r with ϵ'_r which is defined as following:

$$\epsilon'_{r} \in \begin{pmatrix} \epsilon'_{r}^{-} = \lambda'_{r}\tilde{\beta}'_{r} \\ \epsilon'_{r}^{+} = \beta_{l}\tilde{\lambda}_{l} \\ \epsilon'_{r}^{\perp} = \lambda'_{r}\tilde{\lambda}_{l} - \beta_{l}\tilde{\beta}'_{r} - z\beta_{l}\tilde{\lambda}_{l} \end{pmatrix}.$$
(7)

Under the momenta shift, we have

$$\lambda_l \to \hat{\lambda}_l = \lambda_l + z\beta_l$$
$$\tilde{\beta}'_r \to \hat{\tilde{\beta}}'_r = \tilde{\beta}'_r - z\tilde{\lambda}_l.$$
(8)

If one of the lines is on shell and another is off-shell, without loss of generality, we set l-line to be on-shell and r-line to be off-shell. Writing k_l as $\lambda_l \tilde{\lambda}_l$ and using the little

group transformation of k_r , the momentum of *r*-line can be written as $k_r = \lambda_l \tilde{\lambda}_r + \beta_r \tilde{\beta}'_r = \lambda'_r \tilde{\lambda}_l + \beta''_r \tilde{\beta}'''_r$. Correspondingly, one of the shifting momentum is $\eta = \lambda_l \tilde{\beta}'_r$ and the other is $\eta' = \beta''_r \tilde{\lambda}_l$. When the shifting momentum is η , the external vectors are written as

$$\epsilon_{l} \in \begin{pmatrix} \epsilon_{l}^{-} = \frac{\lambda_{l}\tilde{\beta}_{r}'}{[\tilde{\lambda}_{l},\tilde{\beta}_{r}']} \\ \epsilon_{l}^{+} = \frac{\beta_{l}\lambda_{l}}{\langle\beta_{l},\lambda_{l}\rangle} \end{pmatrix} \qquad \epsilon_{r} \in \begin{pmatrix} \epsilon_{r}^{-} = \lambda_{l}\tilde{\beta}_{r}' \\ \epsilon_{r}^{+} = \beta_{r}\tilde{\lambda}_{r} \\ \epsilon_{r}^{+} = \lambda_{l}\tilde{\lambda}_{r} - \beta_{r}\tilde{\beta}_{r}' - z\lambda_{l}\tilde{\beta}_{r}' \end{pmatrix}.$$
(9)

Under the momenta shift, the spinors transform as

$$\tilde{\lambda}_{l} \rightarrow \hat{\tilde{\lambda}}_{l} = \tilde{\lambda}_{l} + z\tilde{\beta}'_{r}
\beta_{r} \rightarrow \hat{\beta}_{r} = \beta_{r} - z\lambda_{l}.$$
(10)

When the shifting momentum is η' , then the external vectors can be written as

$$\epsilon_{l} \in \begin{pmatrix} \epsilon_{l}^{-} = \frac{\lambda_{l}\tilde{\beta}'_{r}}{[\tilde{\lambda}_{l},\tilde{\beta}'_{r}]} \\ \epsilon_{l}^{+} = \frac{\beta''_{r}\lambda_{l}}{\langle\beta''_{r},\lambda_{l}\rangle} \end{pmatrix} \qquad \epsilon'_{r} \in \begin{pmatrix} \epsilon'_{r}^{-} = \lambda'_{r}\tilde{\beta}'''_{r} \\ \epsilon'_{r}^{+} = \beta''_{r}\tilde{\lambda}_{l} \\ \epsilon'_{r}^{\perp} = \beta''_{r}\tilde{\lambda}_{l} \\ \epsilon'_{r}^{\perp} = \lambda'_{r}\tilde{\lambda}_{l} - \beta''_{r}\tilde{\beta}'''_{r} - z\beta''_{r}\tilde{\lambda}_{l} \end{pmatrix}.$$
(11)

Correspondingly, the spinors transform as

$$\lambda_l \to \hat{\lambda}_l = \lambda_l + z \beta_r''$$
$$\tilde{\beta}_r''' \to \hat{\tilde{\beta}}_r''' = \tilde{\beta}_r''' - z \tilde{\lambda}_l.$$
(12)

The case with both shifted lines on-shell is discussed in [18].

To use BCFW recursion relation for the full amplitudes, we need to analyze the boundary behaviors for the amplitudes with shifted momenta. We can find for all the cases discussed above, the following conditions hold

$$\hat{k}_l \cdot \hat{\epsilon}_l = \hat{k}_r \cdot \hat{\epsilon}_r = 0. \tag{13}$$

As will be proved in the following sections, under the conditions (2) and (13), we have

$$\hat{\mathcal{M}}^{\mu\nu} = \begin{cases} zA_1g^{\mu\nu} + A_0g^{\mu\nu} + B^{\mu\nu} + \mathcal{O}(\frac{1}{z}) & \text{for adjacent shift} \\ A'_0g^{\mu\nu} + \mathcal{O}(\frac{1}{z}) & \text{for non-adjacent shift} \end{cases}$$
(14)

In (14), all the un-shifted and shifted external lines can be off-shell.

According to (14), we can get the large z scaling behaviors for general off-shell amplitudes $\mathcal{M}^{\mu\nu}\epsilon_{l\ \mu}\epsilon_{r\ \nu}$ for all the BCFW shifts above: • Both k_l and k_r off-shell with shifting momentum: $\eta = \lambda_l \tilde{\beta}_l$

	ϵ_r^-	ϵ_r^+	ϵ_r^\perp		_	ϵ_r^-	ϵ_r^+	ϵ_r^\perp	
ϵ_l^-	z^{-1}	z^2	z^0		ϵ_l^-	z^{-1}	z	z^{-1}	
ϵ_l^+	z^2	z^3	z^2		ϵ_l^+	z	z^2	z	
ϵ_l^\perp	z	z^3	z^2		ϵ_l^\perp	z^0	z^2	z	
	Adjacent				Non-adjacent				

• Both k_l and k_r off-shell with shifting momentum $\eta' = \beta_l \tilde{\lambda}_l$

• k_l on-shell and k_r off-shell with shifting momentum $\eta = \lambda_l \tilde{\beta}'_r$

$$\frac{\epsilon_{r}^{-}}{\epsilon_{l}^{-}} \frac{\epsilon_{r}^{+}}{z^{-1}} \frac{\epsilon_{r}^{\perp}}{z^{2}} \frac{\epsilon_{r}^{-}}{z^{-1}} \frac{\epsilon_{r}^{+}}{z^{2}} \frac{\epsilon_{r}^{-}}{z^{-1}} \frac{\epsilon_{r}^{+}}{z} \frac{\epsilon_{r}^{-}}{z^{-1}} \frac{\epsilon_{r}^{-}}{z} \frac{z^{-1}}{z}}{\epsilon_{l}^{+}} \frac{z}{z} \frac{z^{-1}}{z} \frac{z^{-1}}{z}}{z}$$
Adjacent Non-adjacent (17)

• k_l on-shell and k_r off-shell with shifting momentum $\eta' = \beta_r'' \tilde{\lambda}_l$

$$\frac{\left|\begin{array}{c} \epsilon_{r}^{-} & \epsilon_{r}^{+} & \epsilon_{r}^{\perp} \\ \hline \epsilon_{l}^{-} & z^{3} & z^{2} & z^{2} \\ \hline \epsilon_{l}^{+} & z^{2} & z^{-1} & z^{0} \end{array} \qquad \qquad \frac{\left|\begin{array}{c} \epsilon_{r}^{-} & \epsilon_{r}^{+} & \epsilon_{r}^{\perp} \\ \hline \epsilon_{l}^{-} & z^{2} & z & z \\ \hline \epsilon_{l}^{+} & z & z^{-1} & z^{-1} \end{array}}{\operatorname{Adjacent}} \qquad \qquad \operatorname{Non-adjacent} \qquad \qquad (18)$$

According to the little group property and the analysis in [14], and using essentially the same procedures therein, we can construct the BCFW recursion relation for off shell amplitudes. We exemplify the procedure in the case that all external legs are off shell and show how it is reduced to less point amplitudes.

We choose a specific r-line, and two non adjacent l-lines, i.e. l_1 and l_2 . Then we can do two shifts: l_1 and r lines, or l_2 and r lines. When we shift l_1 and r lines, we shift them as in table 15, and we choose the vectors coupling to l_1 as $\epsilon_{l_1}^- = \eta_1 = \lambda_{l_1} \tilde{\beta}_{l_1}$. At the same time we couple to l_2 a vector $\epsilon_{l_2}^- = \eta_2 = \lambda_{l_2} \tilde{\beta}_{l_2}$. For choices of $\epsilon_{r(1)}^-$ and $\epsilon_{r(1)}^\perp$ on r line, the two amplitudes:

$$\mathcal{M}_{\mu_{r}\mu_{l_{1}}\mu_{l_{2}}}\epsilon_{l_{1}}^{-\mu_{l_{1}}}\epsilon_{l_{2}}^{-\mu_{l_{2}}}\epsilon_{r(1)}^{-\mu_{r}} \text{ and } \mathcal{M}_{\mu_{r}\mu_{l_{1}}\mu_{l_{2}}}\epsilon_{l_{1}}^{-\mu_{l_{1}}}\epsilon_{l_{2}}^{-\mu_{l_{2}}}\epsilon_{r(1)}^{\perp\mu_{r}}$$
(19)

are of $\mathcal{O}(z^{-1})$, and can be reduced to less point amplitudes using BCFW technique. The subscript (1) in $\epsilon_{r(1)}^-$ or $\epsilon_{r(1)}^\perp$ means that it is for $l_1 - r$ shifting. For the same reason when we shift l_2 and r-lines, we also obtain two amplitudes:

$$\mathcal{M}_{\mu_r \mu_{l_1} \mu_{l_2}} \epsilon_{l_1}^{-\mu_{l_1}} \epsilon_{l_2}^{-\mu_{l_2}} \epsilon_{r(2)}^{-\mu_r} \quad \text{and} \quad \mathcal{M}_{\mu_r \mu_{l_1} \mu_{l_2}} \epsilon_{l_1}^{-\mu_{l_1}} \epsilon_{l_2}^{-\mu_{l_2}} \epsilon_{r(2)}^{\perp \mu_r} \tag{20}$$

that are of $\mathcal{O}(z^{-1})$, and can be reduced to less point amplitudes using BCFW technique. In the four amplitudes of (19) and (20), the vectors ϵ_r coupling to r-line are correlated with the vectors coupling to l_1 or l_2 , thus we cannot act on l_1 or l_2 with their little group generators to obtain other components of the amplitudes. However, from the four amplitudes we can solve out $\mathcal{M}_{\mu_r\mu_{l_1}\mu_{l_2}}\epsilon_{l_1}^{-\mu_{l_1}}\epsilon_{l_2}^{-\mu_{l_2}}$, such that we can couple ϵ_r to r-line independent of the vectors ϵ_{l_1} and ϵ_{l_2} in four dimensional spacetime. Then we can act on $\mathcal{M}_{\mu_r\mu_{l_1}\mu_{l_2}}\epsilon_{l_1}^{-\mu_{l_1}}\epsilon_{l_2}^{-\mu_{l_2}}$ with the little group generators for l_1 and l_2 lines, and get all of $\mathcal{M}_{\mu_r\mu_{l_1}\mu_{l_2}}\epsilon_{l_1}^{i\mu_{l_1}}\epsilon_{l_2}^{j\mu_{l_2}}$ with $i, j \in \{-, \bot, +\}$. Together with the longitudinal components which have been reduced to less point amplitudes in (3), we have set up a BCFW recursion relation for general off shell amplitudes.

Several supplements for the above procedure. First, if for some special cases, (19) and (20) cannot determine $\mathcal{M}_{\mu_r\mu_l_1\mu_l_2}\epsilon_{l_1}^{-\mu_{l_1}}\epsilon_{l_2}^{-\mu_{l_2}}$, we can replace either $l_1 - r$ shift or $l_2 - r$ shift as in Table 16. Second, when one of the shifted lines is on shell, we can get the $\epsilon^$ and ϵ^+ components on this on shell line using the above procedure, and the momentum component from (3). These components are sufficient for an on shell line. Third, in the above procedure, we required l_1 and l_2 both non-adjacent to r line. Actually for the procedure to work, we only need three amplitudes which can be reduced by BCFW technique, with the fourth amplitude from (3). From Table 15 or 16, we can see that a non-adjacent shift plus an adjacent shift is already enough for the procedure to work, which means that our procedure works from 4 point level.

In conclusion, with the proper boundary behaviors to be discussed in the following sections, and using the little group techniques in [14], BCFW recursion relation can be generalized to calculate general tree level amplitudes with any number of off shell lines.

III. AMPLITUDES WITH REDUCED VERTEXES

In this section we are going to introduce some reduced vertexes for the ordinary color ordered Yang-Mills vertexes, and prove that amplitudes constructed from the reduced vertexes have the same boundary behaviors as those constructed from ordinary vertexes.

We first clarify some conventions for the rest of this article. If we draw the complex

momentum line from left to right, other external legs besides the shifted pair would be either above or below this complex line. For a given shift, the set of external legs above (or below) the complex line is fixed together with their order, however the legs above the complex line and those below it can have all possible relative positions. To further specify the vertexes, we sort the vertexes as in Figure 1.

$$\frac{\sigma_{i}}{\mu} \frac{\mu}{\nu} \frac{\mu}{\sigma_{i}} \frac{\nu}{i} \frac{i}{\sigma_{i}} \frac{\rho_{i}}{\rho_{i}} \frac{j}{\nu} \frac{\mu}{i} \frac{\nu}{\rho_{i}} \frac{\sigma_{i}}{\rho_{i}} \frac{\mu}{\rho_{i}} \frac{\mu}{\rho_{i}} \frac{\nu}{\rho_{i}} \frac{\sigma_{i}}{\rho_{i}} \frac{\mu}{\rho_{i}} \frac{\sigma_{i}}{\rho_{i}} \frac{\sigma_{i}$$

FIG. 1: A classification of the vertexes. The horizontal line is the complex line and the photon lines are external legs besides the shifted pair. i and j are the numbering of the external states, and μ , ν , σ , ρ are the indices.

For a three-point vertex with line 1, 2 and 3 in anti-clockwise order, we write it in the following form:

$$V_{\mu_1\mu_2\mu_3} \equiv S_{\mu_1\mu_2\mu_3} + R_{\mu_1\mu_2\mu_3} + M_{\mu_1\mu_2\mu_3}, \qquad (21)$$

where

$$S_{\mu_{1}\mu_{2}\mu_{3}} = \frac{i}{\sqrt{2}} \left(g_{\mu_{1}\mu_{2}}(k_{1} - k_{2})_{\mu_{3}} \right)$$

$$R_{\mu_{1}\mu_{2}\mu_{3}} = \frac{i}{\sqrt{2}} \left(-2g_{\mu_{2}\mu_{3}}(k_{3})_{\mu_{1}} + 2g_{\mu_{3}\mu_{1}}(k_{3})_{\mu_{2}} \right)$$

$$M_{\mu_{1}\mu_{2}\mu_{3}} = \frac{i}{\sqrt{2}} \left(-g_{\mu_{2}\mu_{3}}(k_{1})_{\mu_{1}} + g_{\mu_{3}\mu_{1}}(k_{2})_{\mu_{2}} \right).$$
(22)

In this manner, k_3 is in a special role and we will choose the appropriate one as k_3 in specific situations. When the lines 1 and 2 are on the complex line and 3 is an external leg, we further divide the M term into M^L and M^R as represented in Figure 2.

Contracting a three point vertex $V_{\mu_1\mu_2\mu_3}$ with $k_3^{\mu_3}$, we get:

$$k_3^{\mu_3} \cdot V_{\mu_1 \mu_2 \mu_3} = \frac{i}{\sqrt{2}} g_{\mu_1 \mu_2} k_2^2 - \frac{i}{\sqrt{2}} g_{\mu_1 \mu_2} k_1^2 - \frac{i}{\sqrt{2}} k_2 \mu_2 k_2 \mu_1 + \frac{i}{\sqrt{2}} k_1 \mu_1 k_1 \mu_2, \qquad (23)$$

and we represent these terms by the symbols in Figure 3.

In the following of this paper, the method of induction is assumed. For example, when we discuss the $\mathcal{O}(z^1)$, $\mathcal{O}(z^0)$ and $\mathcal{O}(z^{-1})$ behaviors of N point amplitudes, we only need to

$$\frac{1}{3} : M_d^R = \frac{i}{\sqrt{2}} g_{\mu_3\mu_1}(k_2)_{\mu_2} \qquad \frac{1}{3} : M_d^L = -\frac{i}{\sqrt{2}} g_{\mu_3\mu_2}(k_1)_{\mu_1}$$

$$\frac{3}{2} : M_u^R = -\frac{i}{\sqrt{2}} g_{\mu_3\mu_2}(k_1)_{\mu_1} \qquad \frac{3}{2} : M_u^L = \frac{i}{\sqrt{2}} g_{\mu_3\mu_1}(k_2)_{\mu_2}$$

FIG. 2: The symbols and meanings of $M_{u/d}^{L/R}$.

FIG. 3: Notations for (23).

consider the diagrams with all the external legs attaching the complex line. When some of these external legs form vertexes outside the complex line, it is not changed whether the shift is adjacent or non-adjacent, and the conclusions for less external leg amplitudes apply to these diagrams when we do not require the external legs to be on shell.

A. Reduced Vertexes

The central conclusion of this subsection is that the boundary behaviors for BCFW momenta shift (1) under the conditions in (2) and (13) can be obtained by using the reduced vertexes as following:

$$\bar{V}_{u/d} = S_{u/d} + R_{u/d},
\bar{V}_{u_i u_j} = \frac{i}{2} (2g^{\nu\sigma} g^{\mu\rho} - 2g^{\mu\sigma} g^{\nu\rho} - g^{\sigma\rho} g^{\mu\nu}),
\bar{V}_{d_i d_j} = \frac{i}{2} (2g^{\nu\sigma} g^{\mu\rho} - 2g^{\mu\sigma} g^{\nu\rho} - g^{\sigma\rho} g^{\mu\nu}),
\bar{V}_{u_i d_j} = ig^{\sigma\rho} g^{\mu\nu}.$$
(24)

The meanings of the vertex names, the external legs and their indices refer to Figure 1, and the meanings of S term and R term in the first line refer to (22) with the external leg playing the role of Line 3.

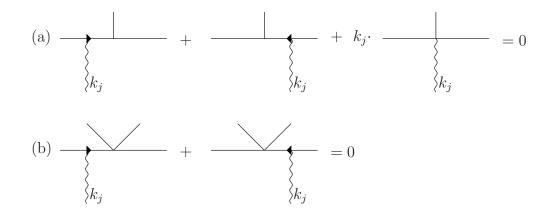


FIG. 4: Groups of terms that cancel. These terms cancel solely due to the vertex, without any on shell conditions on the legs. Only the k_j line as in **Lemma 1** are specially represented by photon line. This Figure is from [16].

We first prove some useful lemmas. First, for a tree level tensor current $\mathcal{M}_{12\cdots N}^{\mu_1\mu_2\cdots\mu_N}$, we shift k_i and k_j : $\hat{k}_i \to k_i + z\eta$ and $\hat{k}_j \to k_j - z\eta$ with $\eta^2 = 0$ and $k_i \cdot \eta = 0$. We couple $\hat{\epsilon}_i$ to the \hat{k}_i line with $\hat{k}_i \cdot \hat{\epsilon}_i = 0$. If $\hat{\epsilon}_i \sim \mathcal{O}(z^{n_i})$, naive power counting gives $\hat{k}_j \mu_j \hat{\mathcal{M}}_{12\cdots N}^{\mu_1\mu_2\cdots\mu_N} \hat{\epsilon}_i \mu_i \sim \mathcal{O}(z^{2+n_i})$. However, we have:

Lemma 1 Generalized Ward Identity 1 $\hat{k}_{j \ \mu_j} \hat{\mathcal{M}}_{12\cdots N}^{\mu_1\mu_2\cdots\mu_N} \hat{\epsilon}_{i \ \mu_i} \sim \mathcal{O}(z^{n_i}), \text{ for } \hat{k}_i \rightarrow k_i + z\eta \text{ and } \hat{k}_j \rightarrow k_j - z\eta \text{ with } \eta^2 = 0, \ k_i \cdot \eta = 0$ and $\hat{k}_i \cdot \hat{\epsilon}_i = 0.$

Proof: The proof can be done by induction, similar to the proof of actual tree-level Ward identity in our other papers [15, 16]. For three point tensor currents this Lemma can be verified directly. Assume it holds for no more than N point tensor currents. We construct an (N+1) point tensor current by inserting k_j into an N-point one. Those diagrams with some external legs not attaching the complex line directly need not be considered since they apply the results for no more than N point tensor currents.

When k_j is inserted on a propagator or external leg to form a three vertex V_j , we use the notations in Figure 3 to decompose $k_j \cdot V_j$. Among the four terms, the first line two terms, i.e. solid triangle terms, plus the terms from k_j inserted to a three point vertex in the N point diagram cancel as in Figure 4.

Then the remaining terms are the second line double hollow triangle terms in Figure 3 when k_j is inserted to a propagator or external leg in the original N point diagram.

Then by direct power counting or the use of the induction assumption, it is seen that the order of z are decreased by at least 2. Thus, we have proven that for N+1 point amplitude, the order of z for $\hat{k}_{j \mu_j} \hat{\mathbf{M}}_{12\cdots N}^{\mu_1\mu_2\cdots\mu_N} \hat{\epsilon}_{i \mu_i}$ are decreased by at least 2 from naive power counting, finishing the proof for **Lemma 1**.

Lemma 2 Generalized Ward Identity 2 $\hat{k}_{j\ \mu_j}\hat{k}_{i\ \mu_i}\mathcal{M}^{\mu_1\mu_2\cdots\mu_N}_{12\cdots N} \sim \mathcal{O}(z^1)$, for a shift: $\hat{k}_i \to k_i + z\eta$ and $\hat{k}_j \to k_j - z\eta$ with $\eta^2 = 0$.

In this Lemma, no on shell condition is placed on leg i or j. $\hat{k}_{j \mu_j} \hat{k}_{i \mu_i} \mathcal{M}_{12\cdots N}^{\mu_1 \mu_2 \cdots \mu_N} \sim \mathcal{O}(z^3)$ by naive power counting, yet decreased by 2 orders of z. This Lemma can also be proved by induction with the same procedure as the proof for the above Lemma.

With the above two Lemmas, we are ready to prove our central conclusion **Theorem 1** of this subsection.

For each diagram the vertexes in it are $\{V_{u_i}, V_{d_j}, V_{u_iu_{i+1}}, V_{d_jd_{j+1}}, V_{u_id_j}\}$, determined by the different orderings of the external legs. We denote this diagram as $\mathcal{M}^{\mu\nu}(\{u_i, d_j, u_iu_{i+1}, d_jd_{j+1}, u_id_j\})$. In the rest of the article, and also for (14), when we talk about $\hat{\mathcal{M}}^{\mu\nu}(\{u_i, d_j, u_iu_{i+1}, d_jd_{j+1}, u_id_j\})$ with μ and ν indices not contracted with other tensors, we will always assume it contracted with $\hat{\epsilon}^{\mu}_l \sim \mathcal{O}(z^{n_l})$ and $\hat{\epsilon}^{\nu}_r \sim \mathcal{O}(z^{n_r})$, which satisfy $\hat{k}_l \cdot \hat{\epsilon}_l = 0$ and $\hat{k}_r \cdot \hat{\epsilon}_r = 0$, and we will not write $\hat{\epsilon}^{\mu}_l$ and $\hat{\epsilon}^{\nu}_r$, and suppress $n_l + n_r$ in the order z analysis of the amplitudes.

Theorem 1 For the shift of a pair of momenta $\hat{k}_l^{\mu} = k_l^{\mu} + z\eta^{\mu}$ and $\hat{k}_r^{\nu} = k_r^{\nu} - z\eta^{\nu}$, the amplitude at large z has the property:

$$\hat{\mathcal{M}}^{\mu\nu}(\{u_i, d_j, u_i u_{i+1}, d_j d_{j+1}, u_i d_j\}) = \hat{\mathcal{M}}^{\mu\nu}(\{\overline{u_i}, \overline{d_j}, \overline{u_i u_{i+1}}, \overline{d_j d_{j+1}}, \overline{u_i d_j}\}) + \mathcal{O}(z^{-1}).$$
(25)

 $(\{\overline{u_i}, \overline{d_j}, \overline{u_i u_{i+1}}, \overline{d_j d_{j+1}}, \overline{u_i d_j}\})$ means that the vertexes are the reduced vertexes $(\{\overline{V}_{u_i}, \overline{V}_{d_j}, \overline{V}_{u_i u_{i+1}}, \overline{V}_{d_j d_{j+1}}, \overline{V}_{u_i d_j}\})$ respectively. The highest possible scaling behavior for $\hat{\mathcal{M}}^{\mu\nu}(\{u_i, d_j, u_i u_{i+1}, d_j d_{j+1}, u_i d_j\})$ is $\mathcal{O}(z^1)$, and this theorem says that the first two orders are determined by the reduced vertexes. The reduced vertexes refer to (24).

Proof: Step 1. We notate a diagram by the positions of the vertexes from left to right on the complex line. Using $V_{u/d} = \bar{V}_{u/d} + M_{u/d}^L + M_{u/d}^R$, we have:

$$\bar{V}_{(u/d)_1}\bar{V}_{(u/d)_2}\cdots\bar{V}_{(u/d)_n}$$

$$= (V_{(u/d)_1} - M_{(u/d)_1}^L - M_{(u/d)_1}^R)(V_{(u/d)_2} - M_{(u/d)_2}^L - M_{(u/d)_2}^R)\cdots(V_{(u/d)_n} - M_{(u/d)_n}^L - M_{(u/d)_n}^R)$$
(26)

and by expanding it we get:

$$V_{(u/d)_1}V_{(u/d)_2}\cdots V_{(u/d)_n}$$

$$= \bar{V}_{(u/d)_1}\bar{V}_{(u/d)_2}\cdots \bar{V}_{(u/d)_n}$$

$$+ \sum_i (-1)^{i-1} (i \text{ vertexes are replaced with their M term components}). (27)$$

For diagrams containing four point vertexes, we only re-express the three point vertexes therein without any change to four point vertexes at this step, and then do the similar expansion as in (27).

Step 2. In this step, we prove that for each term in (27), in order to contribute at $\mathcal{O}(z^1)$ and $\mathcal{O}(z^0)$, the last M factor in the term should be $M_{u/d}^L$, and for the same reason the first M factor should be $M_{u/d}^R$. This is clearly shown in (a) in Figure 5.

Step 3. From step 2 we know that for contributions at $\mathcal{O}(z^1)$ and $\mathcal{O}(z^0)$, for all the terms containing at least one M factor in (27), we only need to consider the terms where the last M factor is $M_{u/d}^L$ and the first M factor is $M_{u/d}^R$. For such terms, there clearly exists a pair of M factors $M_{u/d}^R$ and $M_{u/d}^L$, where $M_{u/d}^R$ is on the left of $M_{u/d}^L$ and there are no other M factors between them. This is represented in (b) of Figure 5. Due to Lemma 2 these terms do not contribute to $\mathcal{O}(z^1)$ and $\mathcal{O}(z^0)$, except the special terms represented in (c) of Figure 5, where the $M_{u/d}^R$ and $M_{u/d}^L$ are next to each other. For the terms in (c), since the product of the two M terms decrease the order of z by 1, there can be no other four point vertexes at the two sides of the two M terms, in order to contribute to $\mathcal{O}(z^1)$ and $\mathcal{O}(z^1)$ and $\mathcal{O}(z^1)$.

$$\bar{V}_{(u/d)_1}\bar{V}_{(u/d)_2}\cdots\bar{V}_{(u/d)_i}M^R_{(u/d)_{i+1}}M^L_{(u/d)_{i+2}}\bar{V}_{(u/d)_{i+3}}\cdots\bar{V}_{(u/d)_n},$$
(28)

which means that on the two sides of the two M terms all the vertexes are the reduced three point vertexes (24).

Step 4. In the first 3 steps, we have analyzed the terms in (27) with at least one M factor, which are reduced to the terms in (c) of Figure 5. The other terms in (27) are either all comprised of reduced three point vertexes, or of reduced three point vertexes plus one and only one four point vertex. The latter case is given in (d) of Figure 5. (c) and (d) sum up to replace the four point vertex with the reduced one. Thus, we have shown that at $\mathcal{O}(z^1)$ and $\mathcal{O}(z^0)$, all the terms in (27) are reduced either to a product of reduced three point vertexes, or a product of reduced three point vertexes and one reduced four point vertex.

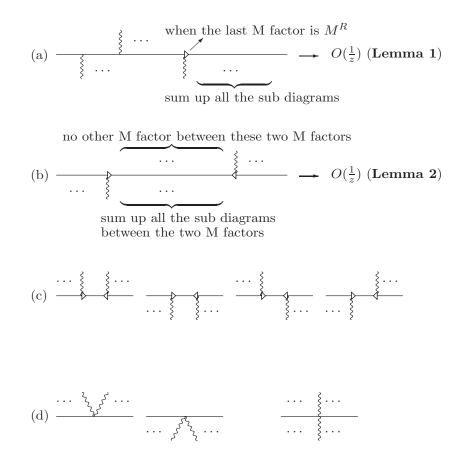


FIG. 5: In (a), naive power counting tells us that any diagram is $\mathcal{O}(z^1)$, yet the sum turns out to be $\mathcal{O}(z^{-1})$ since **Lemma 1** tells us that for this sum the actual z dependence is at least lowered by 2 orders compared to naive power counting. The same manner works for the case when the last M factor is M_u^R instead of M_d^R , and also works for the analysis of the first M factor in the terms of (27). In (b) **Lemma 2** works when and only when there are some vertexes between the two M factors. When the two

M factors are next to each other, the contributions are shown in (c), which escape **Lemma 2** and may contribute to $\mathcal{O}(z^0)$. The vertexes besides these two M terms are summed up to be reduced three point vertexes as explained in **Step 3**. (d) gives the corresponding terms which add up with (c) to replace the four point vertexes with the reduced ones.

B. Application

As a simple application of **Theorem 1**, we can directly obtain the large-z scaling behaviors for amplitudes with adjacent BCFW shifts.

For $\mathcal{M}^{\mu\nu}(\{u_i, d_j, u_i u_{i+1}, d_j d_{j+1}, u_i d_j\})$, we denote the product of all the vertexes in it as

 $\mathcal{N}^{\mu\nu}(\{u_i, d_j, u_i u_{i+1}, d_j d_{j+1}, u_i d_j\})$, and the product of all the propagators in the complex line in it as $\mathcal{C}(\{u_i, d_j, u_i u_{i+1}, d_j d_{j+1}, u_i d_j\})$. Here and following, we usually suppress $(\{u_i, d_j, u_i u_{i+1}, d_j d_{j+1}, u_i d_j\})$ for convenience. Then the amplitude is written as

$$\mathcal{M}^{\mu\nu} = \sum_{\mathcal{D}} \frac{\mathcal{N}^{\mu\nu}}{\mathcal{C}},\tag{29}$$

where the sum is over all the Feynman diagrams.

The amplitude can be expanded as $\mathcal{M}^{\mu\nu} = \mathcal{M}_{1}^{\mu\nu}z + \mathcal{M}_{0}^{\mu\nu} + \mathcal{M}_{-1}^{\mu\nu}\frac{1}{z} + \mathcal{O}(\frac{1}{z^{2}})$ in the large z limit. We need to discuss the large-z scaling behaviors for some types of Feynman diagrams. For convenience we denote the types of Feynman diagrams as following: \mathcal{D}_{I} denotes the diagrams where all vertexes in the complex line are reduced three point vertexes. \mathcal{D}_{II} denotes the diagrams where the complex line contains only one reduced four point vertex which is not $\bar{V}_{u_{i}d_{j}}$ and other vertexes are reduced three point vertexes, while in \mathcal{D}'_{II} the four point vertex is $\bar{V}_{u_{i}d_{j}}$. In \mathcal{D}_{III} , there are two reduced four point vertexes, while in \mathcal{D}'_{III} at least one of the four point vertexes is $\bar{V}_{u_{i}d_{j}}$. For $\mathcal{M}_{1}^{\mu\nu}$ and $\mathcal{M}_{0}^{\mu\nu}$, we only need to take \mathcal{D}_{I} , \mathcal{D}_{II} and \mathcal{D}'_{II} into consideration.

The contribution to the amplitudes from each kind of Feynman diagrams can be expanded respectively as:

$$\frac{\mathcal{N}_{h_{I}}^{\mu\nu} z^{h_{I}} + \mathcal{N}_{h_{I}-1}^{\mu\nu} z^{h_{I}-1} + \mathcal{N}_{h_{I}-2}^{\mu\nu} z^{h_{I}-2} \cdots}{\mathcal{C}_{h_{I}-1} z^{h_{I}-1} + \mathcal{C}_{h_{I}-2} z^{h_{I}-2} + \mathcal{C}_{h_{I}-3} z^{h_{I}-3} \cdots} \qquad \text{for } \mathcal{D}_{I}$$
(30)

$$\frac{\mathcal{N}_{h_{II}}^{\mu\nu} z^{h_{II}} + \mathcal{N}_{h_{II}-1}^{\mu\nu} z^{h_{II}-1} + \mathcal{N}_{h_{II}-2}^{\mu\nu} z^{h_{II}-2} \cdots}{\mathcal{C}_{h_{II}} z^{h_{II}} + \mathcal{C}_{h_{II}-1} z^{h_{II}-1} + \mathcal{C}_{h_{II}-2} z^{h_{II}-2} \cdots} \qquad \text{for } \mathcal{D}_{II}$$
(31)

$$\frac{\mathcal{N}_{h_{II'}}^{\mu\nu} z^{h_{II'}} + \mathcal{N}_{h_{II'}-1}^{\mu\nu} z^{h_{II'}-1} + \mathcal{N}_{h_{II'}-2}^{\mu\nu} z^{h_{II'}-2} \cdots}{\mathcal{C}_{h_{II'}} z^{h_{II'}} + \mathcal{C}_{h_{II'}-1} z^{h_{II'}-1} + \mathcal{C}_{h_{II'}-2} z^{h_{II'}-2} \cdots} \qquad \text{for } \mathcal{D}_{II'}$$
(32)

$$\frac{\mathcal{N}_{h_{III}}^{\mu\nu} z^{h_{III}} + \mathcal{N}_{h_{III}-1}^{\mu\nu} z^{h_{III}-1} + \mathcal{N}_{h_{III}-2}^{\mu\nu} z^{h_{III}-2} \cdots}{\mathcal{C}_{h_{III}+1} z^{h_{III}+1} + \mathcal{C}_{h_{III}} z^{h_{III}} + \mathcal{C}_{h_{III}-1} z^{h_{III}-1} \cdots} \qquad \text{for } \mathcal{D}_{III}$$
(33)

$$\frac{\mathcal{N}_{h_{III'}}^{\mu\nu} z^{h_{III'}} + \mathcal{N}_{h_{III'}-1}^{\mu\nu} z^{h_{III'}-1} + \mathcal{N}_{h_{III'}-2}^{\mu\nu} z^{h_{III'}-2} \cdots}{\mathcal{C}_{h_{III'}+1} z^{h_{III'}+1} + \mathcal{C}_{h_{III'}} z^{h_{III'}} + \mathcal{C}_{h_{III'}-1} z^{h_{III'}-1} \cdots} \qquad \text{for } \mathcal{D}_{III'}$$
(34)

where we use $\mathcal{N}_{h_I}^{\mu\nu}$ et al. to denote the highest z-order term of $\mathcal{N}^{\mu\nu}$ for each Feynman diagram.

Then we can write

$$\mathcal{M}_{1}^{\mu\nu} = \bar{\mathcal{M}}_{1}^{\mu\nu}
\mathcal{M}_{0}^{\mu\nu} = \bar{\mathcal{M}}_{0}^{\mu\nu} + \sum_{\mathcal{D}_{II'}} \frac{\mathcal{N}_{h_{II'}}^{\mu\nu}}{\mathcal{C}_{h_{II'}}} - \sum_{\mathcal{D}_{I}} \frac{\mathcal{C}_{h_{I}-2}\mathcal{N}_{h_{I}}^{\mu\nu}}{\mathcal{C}_{h_{I}-1}^{2}}
\mathcal{M}_{-1}^{\mu\nu} = \bar{\mathcal{M}}_{-1}^{\mu\nu} - \sum_{\mathcal{D}_{1}} \frac{\mathcal{C}_{h_{I}-2}\mathcal{N}_{h_{I}-1}^{\mu\nu}}{\mathcal{C}_{h_{I}-1}^{2}} + \sum_{\mathcal{D}_{I}} \frac{(\mathcal{C}_{h_{I}-2}^{2} - \mathcal{C}_{h_{I}-1}\mathcal{C}_{h_{I}-3})\mathcal{N}_{h_{I}}^{\mu\nu}}{\mathcal{C}_{h_{I}-1}^{3}} - \sum_{\mathcal{D}_{II}} \frac{\mathcal{C}_{h_{II}-1}\mathcal{N}_{h_{II}}^{\mu\nu}}{\mathcal{C}_{h_{II}}^{2}}
- \sum_{\mathcal{D}_{II'}} \frac{\mathcal{C}_{h_{II'}-1}\mathcal{N}_{h_{II'}}^{\mu\nu}}{\mathcal{C}_{h_{II'}}^{2}} + \sum_{\mathcal{D}_{II'}} \frac{\mathcal{N}_{h_{II'}-1}^{\mu\nu}}{\mathcal{C}_{h_{II'}}} + \sum_{\mathcal{D}_{III'}} \frac{\mathcal{N}_{h_{II'}+1}^{\mu\nu}}{\mathcal{C}_{h_{II'}+1}} + \mathcal{M}_{-1(M)}^{\mu\nu},$$
(35)

with

$$\bar{\mathcal{M}}_{1}^{\mu\nu} = \sum_{\mathcal{D}_{I}} \frac{\mathcal{N}_{h_{I}}^{\mu\nu}}{\mathcal{C}_{h_{I}-1}}
\bar{\mathcal{M}}_{0}^{\mu\nu} = \sum_{\mathcal{D}_{I}} \frac{\mathcal{N}_{h_{I}-1}^{\mu\nu}}{\mathcal{C}_{h_{I}-1}} + \sum_{\mathcal{D}_{II}} \frac{\mathcal{N}_{h_{II}}^{\mu\nu}}{\mathcal{C}_{h_{II}}}
\bar{\mathcal{M}}_{-1}^{\mu\nu} = \sum_{\mathcal{D}_{I}} \frac{\mathcal{N}_{h_{I}-2}^{\mu\nu}}{\mathcal{C}_{h_{I}-1}} + \sum_{\mathcal{D}_{II}} \frac{\mathcal{N}_{h_{II}-1}^{\mu\nu}}{\mathcal{C}_{h_{II}}} + \sum_{\mathcal{D}_{III}} \frac{\mathcal{N}_{h_{III}}^{\mu\nu}}{\mathcal{C}_{h_{III}+1}}.$$
(36)

In (35) the last term for $\mathcal{M}_{-1}^{\mu\nu}$, ie $\mathcal{M}_{-1(M)}^{\mu\nu}$, is the contribution from M terms of the three point vertexes, which is represented by the diagrams (a) and (b) in Figure 5. This term will be discussed in **Section IV B 3**. In (35) and (36), the summations are over ordered product $OP\{\alpha_{u_N} \bigcup \alpha_{d_M}\}$ [18], where α_{u_N} is the ordered subsets of N up-legs $\{u_1, u_2, \cdots, u_N\}$ and α_{d_M} is the ordered subsets of M down-legs $\{d_1, d_2, \cdots, d_M\}$. The ordered product is the set of all permutations which leave the order of α_{u_N} and α_{d_M} invariant. For example, we have

$$\sum_{\mathcal{D}_{I}} \frac{\mathcal{N}_{h_{I}}^{\mu\nu}}{\mathcal{C}_{h_{I}-1}} \equiv \sum_{OP\{\alpha_{u_{N}} \bigcup \alpha_{d_{M}}\}} \frac{\mathcal{N}_{h_{I}}^{\mu\nu}}{\mathcal{C}_{h_{I}-1}}.$$
(37)

Using **Theorem 1**, we can classify the terms that contribute to $\mathcal{M}_1^{\mu\nu}$ and $\mathcal{M}_0^{\mu\nu}$ into the following groups:

- 1. \mathcal{D}_I with all the reduced three point vertexes taking their S term components.
- 2. \mathcal{D}_I with only one of the reduced three point vertex taking its R term part.
- 3. \mathcal{D}_{II} with all the reduced three point vertexes taking their S term components.
- 4. $\mathcal{D}_{II'}$ with all the reduced three point vertexes taking their S term components.

For the meaning of R and S terms in the reduced three point vertexes, refer to (22) and (24), with the external legs playing the role of Line 3 therein.

Case 1 is manifestly proportional to $g^{\mu\nu}$ and contributes to $\mathcal{N}_{h_I}^{\mu\nu}$ and $\mathcal{N}_{h_I-1}^{\mu\nu}$ in (35) and (36); Case 2 and Case 3 contribute to $\mathcal{N}_{h_I-1}^{\mu\nu}$ and $\mathcal{N}_{h_{II}}^{\mu\nu}$ respectively, and are manifestly antisymmetric in μ ad ν ; Case 4, which contributes to $\mathcal{N}_{h_{II'}}^{\mu\nu}$, is manifestly proportional to $g^{\mu\nu}$. Thus according to (35), an immediate conclusion is made that, for adjacent or non-adjacent BCFW shifts, $\mathcal{M}_1^{\mu\nu}$ is proportional to $g^{\mu\nu}$, and $\mathcal{M}_0^{\mu\nu}$ is in the form of $Ag^{\mu\nu} + B^{\mu\nu}$ with $B^{\mu\nu}$ antisymmetric in μ and ν . In the next section, we will see how non-adjacent shifts imply improved boundary behaviors compared with adjacent shifts.

IV. AMPLITUDES FOR NON-ADJACENT BCFW SHIFTS

We first show a property which is special for non-adjacent BCFW shifts. Such property is very useful in analyzing each summation in the right hand side of (36). Furthermore, it is this property that results in better boundary behaviors for amplitudes under non adjacent shifts.

A. Permutation Sums

In this subsection, we discuss $\sum_{\mathcal{D}_I} \frac{\mathcal{N}_{h_I}^{\mu_I}}{\mathcal{C}_{h_I-1}}$ in detail. The conclusions also hold for other summations in (36). We use k_{l,u_i} to denote for $k_l + k_{u_1} + k_{u_{u_1}} + \cdots + k_{u_i}$ and k_{d_j,u_i} for $k_{d_j} + k_{d_{j-1}} + \cdots + k_{d_1} + k_l + k_{u_1} + k_{u_2} + \cdots + k_{u_j}$. As a warm-up exercise, we investigate an example with N legs above and 1 leg below the complex line, see Figure 6. We first investigate the highest z order terms of the products of the propagators for the three diagrams as in (b) of Figure 6. For convenience, we will omit the -ifactors in the propagators in the following. Since there is only one leg "d" below the complex line, this "d" can be viewed as " d_1 ". For the three diagrams of (b) in Figure 6, $\mathcal{C}_{h_I-1}(\{u_i, d_j, u_i u_{i+1}, d_j d_{j+1}, u_i d_j\})$ are:

$$=\frac{1}{2zk_{l,u_{1}}\cdot\eta}\frac{1}{2zk_{l,u_{2}}\cdot\eta}\cdots\frac{1}{2zk_{l,u_{i-2}}\cdot\eta}\frac{1}{2zk_{d,u_{i-2}}\cdot\eta}\frac{1}{2zk_{d,u_{i-1}}\cdot\eta}\cdots\frac{1}{2zk_{d,u_{N-1}}\cdot\eta}$$
(38)
$$=\frac{1}{2zk_{d}\cdot\eta}\frac{1}{2zk_{l,u_{1}}\cdot\eta}\cdots\frac{1}{2zk_{l,u_{i-3}}\cdot\eta}(\frac{1}{2zk_{l,u_{i-2}}\cdot\eta}-\frac{1}{2zk_{d,u_{i-2}}\cdot\eta})\frac{1}{2zk_{d,u_{i-1}}\cdot\eta}\cdots\frac{1}{2zk_{d,u_{N-1}}\cdot\eta}$$

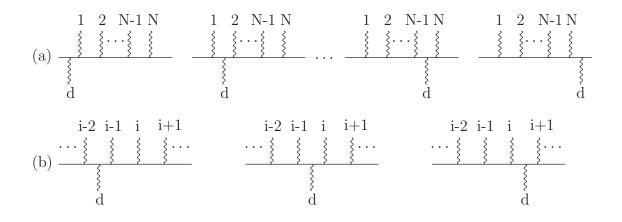


FIG. 6: When there are N legs above and 1 leg below the complex line, (a) shows all the diagrams with all external legs attaching the complex line and contributing to $\mathcal{O}(z^1)$. (b) contains three diagrams out of (a) for analysis.

$$=\frac{1}{2zk_{l,u_{1}}\cdot\eta}\frac{1}{2zk_{l,u_{2}}\cdot\eta}\cdots\frac{1}{2zk_{l,u_{i-1}}\cdot\eta}\frac{1}{2zk_{d,u_{i-1}}\cdot\eta}\frac{1}{2zk_{d,u_{i}}\cdot\eta}\cdots\frac{1}{2zk_{d,u_{N-1}}\cdot\eta}$$
(39)
$$=\frac{1}{2}\frac{1}{2zk_{d,u_{N-1}}\cdot\eta}\frac{1}{2zk_{d,u_{N-1}}\cdot\eta}\frac{1}{2zk_{d,u_{N-1}}\cdot\eta}\frac{1}{2zk_{d,u_{N-1}}\cdot\eta}\frac{1}{2zk_{d,u_{N-1}}\cdot\eta}$$
(39)

$$= \frac{1}{2zk_d \cdot \eta} \frac{1}{2zk_{l,u_1} \cdot \eta} \cdots \frac{1}{2zk_{l,u_{i-2}} \cdot \eta} (\frac{1}{2zk_{l,u_{i-1}} \cdot \eta} - \frac{1}{2zk_{d,u_{i-1}} \cdot \eta}) \frac{1}{2zk_{d,u_i} \cdot \eta} \cdots \frac{1}{2zk_{d,u_{N-1}} \cdot \eta}$$

$$\frac{\frac{1}{2zk_{l,u_1}\cdot\eta}\frac{1}{2zk_{l,u_2}\cdot\eta}\cdots\frac{1}{2zk_{l,u_i}\cdot\eta}\frac{1}{2zk_{d,u_i}\cdot\eta}\frac{1}{2zk_{d,u_i+1}\cdot\eta}\cdots\frac{1}{2zk_{d,u_{N-1}}\cdot\eta}}{\frac{1}{1}}$$
(40)

$$= \frac{1}{2zk_{\underline{d}} \cdot \eta} \frac{1}{2zk_{\underline{l},u_{1}} \cdot \eta} \cdots \frac{1}{2zk_{\underline{l},u_{i-1}} \cdot \eta} \frac{1}{2zk_{\underline{l},u_{i}} \cdot \eta} - \frac{1}{2zk_{\underline{d},u_{i}} \cdot \eta} \frac{1}{2zk_{\underline{d},u_{i+1}} \cdot \eta} \cdots \frac{1}{2zk_{\underline{d},u_{N-1}} \cdot \eta} \cdot \frac{1}{2zk_{\underline{d},u$$

It is observed that the first term in (39) cancels the second term in (40) and the first term in (38) cancels the second term in (39). This manner of cancellation happens for each two successive diagrams in (a) of Figure 6, and it is found that the sum of all diagrams in (a) of Figure 6 turns out to be 0, for $\overline{\mathcal{M}}_{1}^{\mu\nu}$ calculations. When including the numerator, ie. the product of the vertexes $\mathcal{N}_{h_{I}}^{\mu\nu}$, the summation of equations such as (38), (39) and (40) for all the diagrams in (a) of Figure 6 is just

$$\sum_{\mathcal{D}_{I}} \frac{\mathcal{N}_{h_{I}}^{\mu\nu}}{\mathcal{C}_{h_{I}-1}} \equiv \sum_{OP\{\alpha_{u_{N}} \bigcup d\}} \frac{\mathcal{N}_{h_{I}}^{\mu\nu}}{\mathcal{C}_{h_{I}-1}} = \sum_{i=1}^{N} \frac{1}{2zk_{l,u_{1}} \cdot \eta} \frac{1}{2zk_{l,u_{2}} \cdot \eta} \cdots \frac{1}{2zk_{l,u_{i-1}} \cdot \eta} \frac{1}{2zk_{d} \cdot \eta} \frac{1}{2zk_{d,u_{i}} \cdot \eta} \cdots \frac{1}{2zk_{d,u_{N}} \cdot \eta} \times (\mathcal{N}_{h_{I}}^{\mu\nu}(\cdots d, u_{i}, \cdots) - \mathcal{N}_{h_{I}}^{\mu\nu}(\cdots u_{i}, d, \cdots))).$$
(41)

For general non-adjacent BCFW shifts with N up-legs and M down-legs. We can prove that the summation in (36) can be recombined into the summation of terms like (41).

Theorem 2

$$\sum_{\mathcal{D}_{I}} \frac{\mathcal{N}_{h_{I}}^{\mu\nu}(\{u_{i},d_{j}\})}{\mathcal{C}_{h_{I}-1}(\{u_{i},d_{j}\})} \equiv \sum_{OP\{\alpha_{u_{N}} \bigcup \alpha_{d_{M}}\}} \frac{\mathcal{N}_{h_{I}}^{\mu\nu}(\{u_{i},d_{j}\})}{\mathcal{C}_{h_{I}-1}(\{u_{i},d_{j}\})}$$

$$= \sum_{j,i=1}^{M,N} \sum_{OP\{\alpha_{u_{i-1}} \ OP\{\alpha_{(u_{i+1},u_{M})} \\ \cup \alpha_{d_{j-1}}\}} \sum_{\substack{OP\{\alpha_{(u_{i+1},u_{M})} \\ \alpha_{(d_{j+1},d_{M})}\}}} \frac{1}{2zk_{l,u_{1}} \cdot \eta} \frac{1}{2zk_{d_{1},u_{1}} \cdot \eta} \cdots \frac{1}{2zk_{d_{j-1},u_{i-1}} \cdot \eta} \frac{1}{2z(k_{d_{1}} + \dots + k_{d_{M}}) \cdot \eta} \frac{1}{2zk_{d_{j},u_{i}} \cdot \eta} \cdots \frac{1}{2zk_{d_{M-1},u_{N}} \cdot \eta}}$$

$$\times (\mathcal{N}_{h_{I}}^{\mu\nu}(\cdots, d_{j}, u_{i}, \cdots) - \mathcal{N}_{h_{I}}^{\mu\nu}(\cdots, u_{i}, d_{j}, \cdots)).$$

$$(42)$$

In the last line of (42), only the order of nearby up-line and down-line pair, i.e. u_i and d_j is inter-changed. In the original form in large z limit only one of the propagators in $\mathcal{M}^{\mu\nu}(\cdots, d_j, u_i, \cdots)$ and $\mathcal{M}^{\mu\nu}(\cdots, u_i, d_j, \cdots)$ is different which is the propagator between u_i and d_j . In the recombined summation, this different propagator is replaced with $\frac{1}{2z(k_{d_1}+\cdots+k_{d_M})\cdot\eta}$ with other propagators not changed. Similar equations hold for the other summations in (36). For example, for $\sum_{\mathcal{D}_{II}} \frac{\mathcal{N}_{h_{I-1}}^{\mu\nu}}{C_{h_{I-1}}}$, we just replace the $\mathcal{N}_{h_{I}}^{\mu\nu}$ in (42) with $\mathcal{N}_{h_{I-1}}^{\mu\nu}$. Then say the four point vertex in \mathcal{D}_{II} is $\overline{V}_{d_jd_j+1}$, we define $d'_i = d_i$ for i < j, $d'_i = d_jd_{j+1}$ for i = j, $d'_i = d_{i+1}$ for i > j, $k_{d'_i} = k_{d_i}$ for i < j, $k_{d'_i} = k_{d_j} + k_{d_j+1}$ for i = j, $k_{d'_i} = k_{d_{i+1}}$ for i > j, and replace the $\{d_i\}$ in (42) with $\{d'_i\}$. We do not repeat for other summations in (36).

Proof: To prove this, we only need to prove that each term of a fixed order of up and down type legs in the left hand side of (42) is equal to the sum of terms in the right hand side with the same order in $\mathcal{N}_{h_I}^{\mu\nu}$. This can be done recursively. First we assume that, for each ordering of legs in $\mathcal{N}_{h_I}^{\mu\nu}$, the summation of the right hand side of (42) with N-1up-lines and M-1 down-lines is

$$\frac{\mathcal{N}_{h_I}^{\mu\nu}(\cdots u_{N-1})}{\bar{\mathcal{C}}_{h_I-1}(\cdots u_{N-1})} \tag{43}$$

when the most right side leg is u_{N-1} , with

$$\frac{1}{\bar{\mathcal{C}}_{h_I-1}(\cdots u_{N-1})} = \frac{1}{\mathcal{C}_{h_I-1}(\cdots u_{N-1})} = \frac{1}{2zk_{u_1} \cdot \eta} \frac{1}{2z(k_{u_1} + k_{d_1}) \cdot \eta} \cdots \frac{1}{2zk_{d_{M-1}u_{N-2}} \cdot \eta}$$

Similarly for the case with the most right side leg being d_{M-1} , the summation is

$$\frac{\mathcal{N}^{\mu\nu}(\cdots d_{M-1})}{\overline{\mathcal{C}}_{h_I-1}(\cdots d_{M-1})} \tag{44}$$

with
$$\frac{1}{\mathcal{C}_{h_{I}-1}(\cdots d_{M-1})} = \frac{1}{\mathcal{C}_{h_{I}-1}(\cdots d_{M-1})} \frac{-2z(k_{u_{1}}+\cdots+k_{u_{N-1}})\cdot\eta}{2z(k_{d_{1}}+\cdots+k_{d_{M-1}})\cdot\eta}$$
 and
$$\frac{1}{\mathcal{C}_{h_{I}-1}(\cdots d_{M-1})} = \frac{1}{2zk_{u_{1}}\cdot\eta} \frac{1}{2z(k_{u_{1}}+k_{d_{1}})\cdot\eta} \cdots \cdots \frac{1}{2zk_{d_{M-2}u_{N-1}}\cdot\eta}.$$

Then if we attach leg u_N to the complex line following the sequence $(\cdots u_{N-1})$, we can get

$$\bar{\mathcal{C}}_{h_I-1}(\cdots u_{N-1}u_N) = \mathcal{C}_{h_I-1}(\cdots u_{N-1}u_N).$$
(45)

If we attach u_N to the complex line following the sequence $(\cdots d_{M-1})$, we can obtain

$$\bar{\mathcal{C}}_{h_{I}-1}(\cdots d_{M-1}u_{N}) = \bar{\mathcal{C}}_{h_{I}-1}(\cdots d_{M-1})\frac{1}{2z(k_{u_{N-1}}+\cdots+k_{d_{M-1}})\cdot\eta} \\
+ \mathcal{C}_{h_{I}-1}(\cdots d_{M-1})\frac{1}{2z(k_{d_{1}}+\cdots+k_{d_{M-1}})\cdot\eta} \\
= \mathcal{C}_{h_{I}-1}(\cdots d_{M-1}u_{N}).$$
(46)

Here there is one additional contribution from changing the order of d_{M-1} and u_N in the right hand side of (42).

Similarly, if we attach the leg d_M to the complex line following the sequence $(\cdots d_{M-1})$, we can get

$$\frac{1}{\bar{\mathcal{C}}_{h_{I}-1}(\cdots d_{M-1}d_{M})} = \frac{1}{\bar{\mathcal{C}}_{h_{I}-1}(\cdots d_{M-1})} \frac{1}{2z(k_{u_{N-1}} + \cdots + k_{d_{M-1}}) \cdot \eta} \times \frac{2z(k_{d_{1}} + \cdots + k_{d_{M-1}}) \cdot \eta}{2z(k_{d_{1}} + \cdots + k_{d_{M}}) \cdot \eta} \\
= \frac{1}{\mathcal{C}_{h_{I}-1}(\cdots d_{M-1}d_{M})} \frac{-2z(k_{u_{1}} + \cdots + k_{u_{N-1}}) \cdot \eta}{2z(k_{d_{1}} + \cdots + k_{d_{M}}) \cdot \eta}.$$
(47)

And if attaching the line d_M to the complex line following the sequence $(\cdots u_{N-1})$, we can get

$$\frac{1}{\overline{C}_{h_{I}-1}(\cdots u_{N-1}d_{M})} = \frac{1}{\overline{C}_{h_{I}-1}(\cdots u_{N-1})} \frac{2z(k_{d_{1}}+\cdots + k_{d_{M-1}})\cdot\eta}{2z(k_{d_{1}}+\cdots + k_{d_{M}})\cdot\eta} \frac{1}{2z(k_{u_{N-1}}+\cdots + k_{d_{M-1}})\cdot\eta}
+ \frac{1}{\overline{C}_{h_{I}-1}(\cdots u_{N-1})} \frac{-1}{2z(k_{d_{1}}+\cdots + k_{d_{M}})\cdot\eta}
= \frac{1}{\overline{C}_{h_{I}-1}(\cdots u_{N-1}d_{M})} \frac{-2z(k_{u_{1}}+\cdots + k_{u_{N-1}})\cdot\eta}{2z(k_{d_{1}}+\cdots + k_{d_{M}})\cdot\eta}.$$
(48)

Thus for N up legs and M down legs, we get:

$$\frac{\bar{\mathcal{C}}_{h_I-1}(\cdots u_N)}{\bar{\mathcal{C}}_{h_I-1}(\cdots d_M)} = \frac{1}{\mathcal{C}_{h_I-1}(\cdots d_M)} \frac{-2z(k_{u_1}+\cdots+k_{u_N})\cdot\eta}{2z(k_{d_1}+\cdots+k_{d_M})\cdot\eta}.$$
(49)

With momenta conservation and the shift condition (2) it is easy to see

$$\frac{-2z(k_{u_1} + \dots + k_{u_N}) \cdot \eta}{2z(k_{d_1} + \dots + k_{d_M}) \cdot \eta} = 1.$$
(50)

By induction, the equation (42), i.e. **Theorem 2**, has been proved.

Corollary 1 When the $\mathcal{N}_{h_I}^{\mu\nu}(\{u_i, d_j\})$ are independent of the relative orders of the external legs, we have

$$\sum_{\mathcal{D}_I} \frac{1}{\mathcal{C}_{h_I - 1}} = 0. \tag{51}$$

Such equations hold also for the other cases in (36). For example, $\sum_{\mathcal{D}_{II}} \frac{1}{\mathcal{C}_{h_{II}}} = 0$ and $\sum_{\mathcal{D}_{III}} \frac{1}{\mathcal{C}_{h_{II}+1}} = 0.$

B. Amplitudes in the Large z Limit under Non-adjacent BCFW Shifts

1. $\mathcal{O}(z^1)$ Behavior of the Amplitudes

To obtain the $\mathcal{O}(z^1)$ behavior of the amplitude $\mathcal{M}^{\mu\nu}$, we only need the case 1 in **Section III B**, that is \mathcal{D}_I with all the reduced three point vertexes taking their S term components. Furthermore we only need to keep the terms with highest order of z in all the vertexes and propagators, ie. $\mathcal{N}_{h_I}^{\mu\nu}$ and \mathcal{C}^{h_I-1} . The z order of some S term $S_{u/d}$ does not depend on its position on the the complex line. As a result, $\mathcal{N}_{h_I}^{\mu\nu} \propto g^{\mu\nu}$ are the same for all diagrams of type \mathcal{D}_I and we obtain:

$$\mathcal{M}_{1}^{\mu\nu} = \sum_{\mathcal{D}_{I}} \frac{\mathcal{N}_{h_{I}}^{\mu\nu}}{\mathcal{C}^{h_{I}-1}} = \mathcal{N}_{h_{I}}^{\mu\nu} \sum_{\mathcal{D}_{I}} \frac{1}{\mathcal{C}^{h_{I}-1}} = 0.$$
(52)

The second equation is from **Corollary 1**. The external lines can be either off-shell or on-shell. In conclusion, $\mathcal{O}(z^1)$ of $\mathcal{M}^{\mu\nu}$ for non-adjacent shifts vanish.

2. $\mathcal{O}(z^0)$ Behavior of the Amplitudes

In this subsection, we are going to show that: for non-adjacent shifts,

$$\mathcal{M}_0^{\mu\nu} \propto g^{\mu\nu}.\tag{53}$$

Using (35) and (36), we can classify the terms that contribute to $\mathcal{M}_0^{\mu\nu}$ into the following groups:

- $\sum_{\mathcal{D}_I} \frac{c_{h_I} 2\mathcal{N}_{h_I}^{\mu\nu}}{c_{h_I}^2 1} \propto g^{\mu\nu}$, since $\mathcal{N}_{h_I}^{\mu\nu}$ is proportional to $g^{\mu\nu}$ in diagrams \mathcal{D}_I .
- $\sum_{\mathcal{D}_{II'}} \frac{\mathcal{N}_{h_{II'}}^{\mu\nu}}{c_{h_{II'}}} \propto g^{\mu\nu}$. In $\mathcal{D}_{II'}$, there is one reduced four point vertex $\bar{V}_{u_i d_j}$ in the complex line. And all the others are reduced three point vertexes with only their S term components. According to the forms of $\bar{V}_{u_i d_j}$ and S term, it is easy to see $\mathcal{N}_{h_{II'}}^{\mu\nu} \propto g^{\mu\nu}$.
- $\sum_{\mathcal{D}_{II}} \frac{(\mathcal{N}_{II})_{h_{II}}^{\mu\nu}}{(c_{II})_{h_{II}}} = 0$, using **Corollary 1**, essentially the same as in (52).
- $\sum_{\mathcal{D}_I} \frac{\mathcal{N}_{h_I-1}^{\mu\nu}}{c_{h_I-1}} \propto g^{\mu\nu}$. \mathcal{D}_I are the diagrams comprised all of reduced three point vertexes. There are two contributions to this summation. One contribution is when only one of the reduced three point vertexes takes its R term part and other vertexes take their S components. Without loss of generality, we assume the vertex with the leg u_i takes its R part. All these diagrams have the same \mathcal{N}_{h_I-1} . According to **Corollary 1**, the sum of all these diagrams contribute 0 to $\sum_{\mathcal{D}_I} \frac{\mathcal{N}_{h_I-1}^{\mu\nu}}{c_{h_I-1}}$. The other contribution is when all the reduced three point vertexes take their S term components. This contribution is obviously proportional to $g^{\mu\nu}$.

Thus we have proven that for non-adjacent shifts, $\mathcal{M}_0^{\mu\nu}$ is proportional to $g^{\mu\nu}$.

3. $\mathcal{O}(z^{-1})$ Behavior of the Amplitudes

The previous two sub sections do not depend on whether the external legs are on-shell or off-shell. In this sub section, we discuss $\mathcal{M}_{-1}^{\mu\nu}$ in the two cases when the external lines are all on-shell and when some of them are off-shell.

When all external lines are on shell, the "generalized Ward identities" in **Lemma 1** and **Lemma 2** become the real Ward identities where the expressions are exactly zero. Thus the last term for $\mathcal{M}_{-1}^{\mu\nu}$ in (35), ie. $\mathcal{M}_{-1(M)}^{\mu\nu}$, is 0. By the similar arguments as in the last sub section, it is easy to see that each other term except $\bar{\mathcal{M}}_{-1}^{\mu\nu}$ in the third equation of (35) is in the form of $Ag^{\mu\nu} + B^{\mu\nu}$ with $B^{\mu\nu}$ antisymmetric in μ and ν . We are going to concentrate on terms that contribute to $\bar{\mathcal{M}}_{-1}^{\mu\nu}$ in (36):

• $\sum_{\mathcal{D}_I} \frac{\mathcal{N}_{h_I-2}^{\mu\nu}}{c_{h_I-1}} \propto Ag^{\mu\nu} + B^{\mu\nu}$. In \mathcal{D}_I , all the vertexes in the complex line are the three point vertexes $\bar{V}_{u/d}$. We can classify them into the following groups:

(a) When $V_{u/d}$ all take their S-term components or only one of them takes its R term part, such contributions are obviously of form $Ag^{\mu\nu} + B^{\mu\nu}$.

(b) When the two vertexes with R parts are all above (or below) the complex line, for example R_{u_i} and R_{u_j} , and others taking S terms, $\mathcal{N}_{h_I-2}^{\mu\nu}$ are the same for all these diagrams. Thus, same to (52), using **Corollary 1**, these terms contribute 0 to $\bar{\mathcal{M}}_{-1}^{\mu\nu}$.

© When the two vertexes with R parts are R_{u_i} and R_{d_j} , with indices μ_{u_i} and μ_{d_j} , other vertexes are all taking S components. Furthermore since each R term decreases order of z by 1 compared to S term, to contribute to the next to next order of the product of the vertexes ie. \mathcal{N}_{h_I-2} , each S term of other vertexes contributes the same to \mathcal{N}_{h_I-2} regardless of its position on the complex line. R_{u_i} and R_{d_j} are also independent of their positions on the complex line. Thus as for the calculation of \mathcal{N}_{h_I-2} , we can regard $S_{u'_i}$ and $S_{d'_j}$ as commuting, $S_{u'_i}$ and R_{d_j} commuting. Applying **Theorem 2**, we can see that the only non-vanishing terms are from:

$$\mathcal{N}_{h_{I}-2}^{\mu\nu}(\cdots,d_{j},u_{i},\cdots) - \mathcal{N}_{h_{I}-2}^{\mu\nu}(\cdots,u_{i},d_{j},\cdots) \propto (R_{d_{j}})^{\mu}{}_{\rho}{}^{\mu_{d_{j}}}(R_{u_{i}})^{\nu\rho\mu_{u_{i}}} - (R_{u_{i}})^{\rho\mu\mu_{u_{i}}}(R_{d_{j}}){}_{\rho}{}^{\nu\mu_{d_{j}}}$$

which is antisymmetric in μ and ν , invoking that R term is antisymmetric in its first two indices, referring to (22).

• $\sum_{\mathcal{D}_{II}} \frac{\mathcal{N}_{h_{II}-1}^{\mu\nu}}{c_{h_{II}}} \propto Ag^{\mu\nu} + B^{\mu\nu}$. In $\sum_{\mathcal{D}_{II}}$, the diagrams are comprised of one reduced four point vertex, which is not $\bar{V}_{u_i d_j}$, and the rest vertexes are reduced three point vertexes, one of which takes its R term part. In the definition of the reduced vertexes (24), we call the last term of $\bar{V}_{u_i u_j}$ or $\bar{V}_{d_i d_j}$ as symmetric term and the first two terms as antisymmetric term. The discussion is parallel to the case above:

(a) Only one or none of the reduced four point vertex and the R term takes its anti-symmetric part. The contribution is of form $Ag^{\mu\nu} + B^{\mu\nu}$.

(b) The vertex with R term and the four point vertex are both above (or below) the complex line. It contributes 0 to $\sum_{\mathcal{D}_{II}} \frac{\mathcal{N}_{h_{II}-1}^{\mu\nu}}{c_{h_{II}}}$.

ⓒ The vertex with R term and the four point vertex are on the opposite sides of the complex line. The contribution is antisymmetric in μ and ν .

• $\sum_{\mathcal{D}_{III}} \frac{\mathcal{N}_{h_{III}}^{\mu\nu}}{c_{h_{III}+1}} \propto Ag^{\mu\nu} + B^{\mu\nu}$. In \mathcal{D}_{III} , the diagrams are comprised of two reduced four point vertexes, neither of which is $\bar{V}_{u_i d_j}$, and the other reduced three point vertexes all take their S term parts. The discussion is again parallel to the cases above:

(a) Only one or none of the reduced four point vertexes takes its anti-symmetric part. The contribution is of form $Ag^{\mu\nu} + B^{\mu\nu}$.

(b) The two reduced four point vertexes both take their anti-symmetric parts and are both above (or below) the complex line. It contributes 0 to $\sum_{\mathcal{D}_{III}} \frac{\mathcal{N}_{h_{III}}^{\mu\nu}}{c_{h_{III}+1}}$. (c) The two reduced four point vertexes take their antisymmetric parts and are on the opposite sides of the complex line. The contribution is antisymmetric in μ and ν .

Above all, when all the external legs are on shell, for non-adjacent shifts, $\mathcal{O}(z^{-1})$ of $\mathcal{M}^{\mu\nu}$, ie. $\mathcal{M}^{\mu\nu}_{-1}$, is in form of a metric term plus a term antisymmetric in μ and ν .

Now we discuss the case when some external lines are off-shell. The additional contribution is from the last term $\mathcal{M}_{-1(M)}^{\mu\nu}$ in (35), which is from the diagrams (a) and (b) of Figure 5. We analyze how the diagrams contribute to $\mathcal{M}_{-1}^{\mu\nu}$. Take the diagram (a) for example, with the last M^R factor to be $M_{d_i}^R$ (same analysis for $M_{u_i}^R$). Assume the next vertex is V_{u_j} (same analysis for V_{d_j}). Then $M_{d_i}^R V_{u_j}$ can be decomposed according to (23) and Figure 3, see Figure 7.

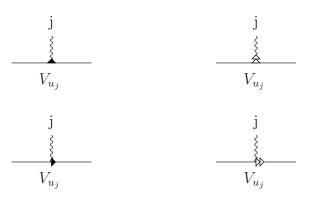


FIG. 7: Decomposition of $M_{d_i}^R V_{u_j}$ in the notations of Figure 3. The horizontal line is the complex line, and photon line represents external leg.

Among the four terms in Figure 7, the first line two terms combined is in the form

$$k_j^2 g^{\mu_j \delta} - k_j^{\mu_j} k_j^{\delta}, \tag{54}$$

where δ is some index we do not care here. The first term in the second line of Figure 7 need not be considered since they will cancel in group in the manner of Figure 4. In this cancellation, diagrams with some vertexes outside the complex line is involved, but it does not affect the property of our conclusion, once we apply less point results to these diagrams. The second term in the second line of Figure 7 acts on the next vertex on the complex line, and can be analyzed in the same steps as in this paragraph. Only when the vertex being acted on is the last vertex on the complex line, the second line two terms of

Figure 7 should be retained, which sum up to equal $k_r^2 g^{\nu\delta} - k_r^{\nu} k_r^{\delta}$, also in the form of (54). (b) of Figure 5 is similarly analyzed, and results in terms in the form of (54). (54) is 0 when k_j is on shell and only receives contributions from off shell external legs. Thus we can make the conclusion that the additional contribution to $\mathcal{M}_{-1}^{\mu\nu}$ from off shell external legs is:

$$\sum_{\text{ff shell } j} \left(k_j^2 g^{\mu_j \delta} - k_j^{\mu_j} k_j^\delta\right) \cdots,$$
(55)

where the sum is over each off shell external leg.

Direct calculation shows that (55) is antisymmetric in μ and ν when there is only 1 leg above and 1 leg below the complex line, and not antisymmetric for 5 point amplitudes, unlike to be antisymmetric for more point amplitudes.

In conclusion, for non adjacent BCFW shifts of on shell tree amplitudes, $\mathcal{O}(z^{-1})$ of $\mathcal{M}^{\mu\nu}$ is in form of a metric term plus a term antisymmetric in μ and ν ; for amplitudes with off shell legs, $\mathcal{O}(z^{-1})$ has additional contributions from the off shell legs in the form of (55), which manifestly vanishes when the legs become on shell. We guess that for on shell loop level amplitudes, terms in (55) may cancel the contribution from ghost loops, which deserves further investigation.

V. CONCLUSION

In this article, we have carefully analyzed the boundary behaviors of pure Yang-Mills amplitudes under adjacent and non adjacent BCFW shifts in Feynman gauge. We introduced reduced vertexes for Yang-Mills fields, proved that these reduced vertexes are equivalent to the original vertexes, as for the study of boundary behaviors, which greatly simplifies our analysis of boundary behaviors. Boundary behaviors for adjacent shifts are readily obtained using reduced vertexes. Then we find that the boundary behaviors for non-adjacent shifts are much better than those of adjacent shifts. Comparing to adjacent shifts, non adjacent shifts allow us to permute the external legs while retaining color ordering. We proved a theorem about permutation sum, which plays key roles in our analysis of non-adjacent boundary behaviors besides the use of reduced vertexes, and the theorem is the essential reason for the improvement of boundary behaviors for non adjacent shifts compared to adjacent shifts. The conclusions are, $\mathcal{O}(z^1)$ of $\mathcal{M}^{\mu\nu}$ is proportional to metric $q^{\mu\nu}$ for adjacent shifts, and vanishes for non adjacent shifts; $\mathcal{O}(z^0)$ of $\mathcal{M}^{\mu\nu}$ is metric term plus antisymmetric term for adjacent shifts, and is proportional to $g^{\mu\nu}$ for non adjacent shifts. Based on the boundary behaviors, we find that it is possible to generalize BCFW recursion relation to calculate general tree level off shell amplitudes, with the aid of our previous papers [14–16]. The procedure is described in the second section, before we discuss boundary behaviors.

We proved that boundary behaviors at $\mathcal{O}(z^1)$ and $\mathcal{O}(z^0)$ do not depend on whether the external legs are on shell or not. We also analyzed the $\mathcal{O}(z^{-1})$ behavior for non adjacent shifts. When all the external legs are on shell, $\mathcal{O}(z^{-1})$ of $\mathcal{M}^{\mu\nu}$ is metric term plus antisymmetric term. When some external legs are off shell, we also give the general form of the contribution to $\mathcal{O}(z^{-1})$ from each off shell leg, which manifestly vanishes when the leg becomes on shell. For on shell loop level amplitudes, the loop lines can be dealt with as off shell legs here and has the contribution to $\mathcal{O}(z^{-1})$ in the form we have obtained, which seems very likely to cancel the ghost loop contributions, resulting in some good $\mathcal{O}(z^{-1})$ behaviors for loop level non adjacently shifted on shell amplitudes. This deserves our further investigation.

Our conclusions on boundary behaviors in Feynman gauge are consistent with those in AHK gauge in [18, 19]. Our work has two major advantages. First, the necessary conditions are given explicitly in our discussion on the boundary behaviors. According to this, we can present a procedure to calculate general tree level off shell amplitudes using BCFW technique and the technique in [14]. And the second is related to our permutation sum theorem, i.e. **Theorem 2**. This theorem tells us why the amplitudes with non-adjacent BCFW shifts have improved boundary behaviors. Actually, in [18] there are several important assumptions about the relationship between the improved boundary behaviors and the general permutation sums. Hopefully, some generalization of our theorem here will be helpful for the proof of these assumptions. This will be left for further work.

Acknowledgement We thank Yijian Du for helpful discussions. This work is funded by the Priority Academic Program Development of Jiangsu Higher Education Institutions (PAPD), NSFC grant No. 10775067, Research Links Programme of Swedish Research Council under contract No. 348-2008-6049, the Chinese Central Government's 985 Project grants for Nanjing University, the China Science Postdoc grant no. 020400383. the postdoc grants of Nanjing University 0201003020

- [1] Z. Xu, D. H. Zhang and L. Chang, Nucl. Phys. B 291, 392 (1987).
- [2] F. A. Berends and W. T. Giele, Nucl. Phys. B 306, 759 (1988).
- [3] D. A. Kosower, Nucl. Phys. B **335**, 23 (1990).
- [4] L. J. Dixon, In *Boulder 1995, QCD and beyond* 539-582 [hep-ph/9601359].

- [5] S. J. Parke and T. R. Taylor, Phys. Rev. Lett. 56, 2459 (1986).
- [6] E. Witten, Commun. Math. Phys. **252**, 189 (2004) [hep-th/0312171].
- [7] R. Britto, F. Cachazo and B. Feng, Phys. Rev. D 71, 025012 (2005) [arXiv:hep-th/0410179].
- [8] R. Britto, F. Cachazo and B. Feng, Nucl. Phys. B 725, 275-305 (2005), [arXiv:hep-th/0412103].
- [9] R. Britto, F. Cachazo and B. Feng, Nucl. Phys. B 715, 499-522 (2005), [arXiv:hep-th/0412308].
- [10] R. Britto, F. Cachazo, B. Feng and E. Witten, Phys. Rev. Lett. 94, 181602 (2005), [arXiv:hep-th/0501052].
- [11] Z. Bern, J. J. M. Carrasco and H. Johansson, Phys. Rev. D 78, 085011 (2008)
 [arXiv:0805.3993 [hep-ph]].
- [12] B. Feng and Z. Zhang, JHEP **1112**, 057 (2011) [arXiv:1109.1887 [hep-th]].
- [13] R. Britto and A. Ochirov, JHEP **1301**, 002 (2013) [arXiv:1210.1755 [hep-th]].
- [14] G. Chen, Phys. Rev. D 83, 125005 (2011) [arXiv:1103.2518 [hep-th]].
- [15] G. Chen, Phys. Rev. D 86, 027701 (2012) [arXiv:1203.6281 [hep-th]].
- [16] G. Chen and Y. Zhang, arXiv:1207.3473 [hep-th].
- [17] B. Feng, R. Huang and Y. Jia, Phys. Lett. B 695, 350 (2011) [arXiv:1004.3417 [hep-th]].
- [18] R. H. Boels and R. S. Isermann, JHEP **1203**, 051 (2012) [arXiv:1110.4462 [hep-th]].
- [19] N. Arkani-Hamed and J. Kaplan, JHEP 0804, 076 (2008) [arXiv:0801.2385 [hep-th]].
- [20] G. Chalmers and W. Siegel, Phys. Rev. D 59, 045013 (1999) [hep-ph/9801220].