## Wigner time-delay distribution in chaotic cavities and freezing transition

Christophe Texier<sup>1,2</sup> and Satya N. Majumdar<sup>1</sup>

<sup>1</sup>Université Paris Sud, CNRS, LPTMS, UMR 8626, Bât. 100, Orsay F-91405, France

<sup>2</sup>Université Paris Sud, CNRS, LPS, UMR 8502, Bât. 510, Orsay F-91405, France

(Dated: March 12, 2014)

Using the joint distribution for proper time-delays of a chaotic cavity derived by Brouwer, Frahm & Beenakker [Phys. Rev. Lett. **78**, 4737 (1997)], we obtain, in the limit of large number of channels N, the large deviation function for the distribution of the Wigner time-delay (the sum of proper times) by a Coulomb gas method. We show that the existence of a power law tail originates from narrow resonance contributions, related to a (second order) freezing transition in the Coulomb gas.

PACS numbers: 05.60.Gg; 03.65.Nk; 05.45.Mt

The study of scattering theory in chaotic or disordered quantum systems within the random matrix theory (RMT) has been a subject of intense research for many years. Though originated in nuclear physics (see the review [1]), it has major implications in condensed matter theory where it can be used to model electronic transport in mesoscopic (coherent) conductors [2, 3]. The dynamics of an electron of energy E is described through the  $N \times N$  on-shell scattering matrix S(E), where N is the number of scattering channels. A useful concept that characterises the temporal aspects of the scattering process is time-delay [4, 5] undergone by an incident wave packet. This is captured by the Wigner-Smith time-delay matrix [6],  $Q(E) \stackrel{\text{def}}{=} -i S(E)^{\dagger} \frac{\partial S(E)}{\partial E}$  (with  $\hbar = 1$ ), whose eigenvalues are the proper time-delays  $\tau_1, \dots, \tau_N$ .

If the system is characterised by some complex dynamics, due to the presence of disorder or chaos, the statistical properties of time-delays exhibit interesting universal characteristics : the universality of the time-delay distribution for 1D-disordered quantum mechanics was demonstrated in [7] (see also [8–12], and [13] for 2D & 3D cases). The situation where the dynamics is chaotic has been extensively studied within RMT: the marginal law of partial time-delays [14],  $\tilde{p}_N(\tau) = \frac{1}{N} \sum_a \langle \delta(\tau - \tilde{\tau}_a) \rangle$ , was obtained for Gaussian unitary ensemble (GUE) of RMT indexed by  $\beta = 2$  [15, 16]. In [17], the timedelay distribution was derived in the N = 1 case with  $\beta \in \{1, 2, 4\}$ , corresponding to orthogonal, unitary and symplectic symmetry classes. Using the "alternative RMT" introduced in [18], Brouwer and coworkers succeeded in finding the joint distribution of the inverse proper time-delays  $\gamma_k \equiv 1/\tau_k$  (in the absence of tunable barriers at the contacts) [19, 20]:

$$P(\gamma_1, \cdots, \gamma_N) \propto \prod_{i < j} |\gamma_i - \gamma_j|^{\beta} \prod_k \gamma_k^{\beta N/2} e^{-\frac{\beta}{2}\gamma_k} \qquad (1)$$

(the times are measured in units of the Heisenberg time  $\tau_{\rm H} = 2\pi\hbar/\Delta$ , where  $\Delta$  is the mean level spacing). This measure, known as the Laguerre ensemble of random matrices, also corresponds to the distribution of the (positive) eigenvalues of Wishart matrices  $X^{\dagger}X$ , where the

matrix X has size  $N \times (2N - 1 + 2/\beta)$  with i.i.d. Gaussian matrix elements.

In this article we are interested in the Wigner time delay, defined as the sum of proper (or partial) [14] time delays  $\tau_{\rm W} \stackrel{\text{def}}{=} \frac{1}{N} \operatorname{Tr} \{Q\} = \frac{1}{N} \sum_{a=1}^{N} \tau_a$ . This quantity is of great interest due to its close relation to the density of states (DoS) of the *open system*, through the Krein-Friedel relation [21] :  $\nu(E) = \frac{1}{2\pi} \operatorname{Tr} \{Q(E)\} = \frac{1}{2\pi} N \tau_{\rm W}$ . The Wigner time delay (or related quantities such as injectance or emittance) is a central concept for studying charging effects, e.g. for mesoscopic capacitances [17, 22].

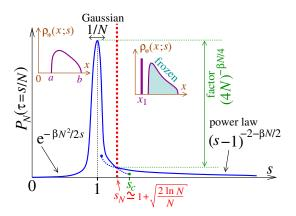


FIG. 1: (color online). Sketch of the distribution of  $s = N\tau_W$ . The dashed line at  $s = s_N \simeq 1 + (2 \ln N/N)^{1/2}$  separates the two phases of the Coulomb gas with densities represented in the small figures on the left and the right respectively.

We denote by  $P_N(\tau) \stackrel{\text{def}}{=} \langle \delta(\tau - \frac{1}{N} \sum_a \tau_a) \rangle$  the Wigner time-delay distribution. Despite the fact that the joint distribution of proper times is known already for 15 years, little is known about the distribution of  $\tau_W$  for general N: it has been computed explicitly only for N = 1,  $P_1(\tau) = \frac{(\beta/2)^{\beta/2}}{\Gamma(\beta/2)} \tau^{-2-\frac{\beta}{2}} e^{-\frac{\beta}{2\tau}}$  [17] and N = 2,  $P_2(\tau) = \frac{\beta^{3\beta+2}\Gamma(3(\beta+1)/2)}{\Gamma(\beta+1)\Gamma(3\beta+2)} \tau^{-3(\beta+1)} U\left(\frac{\beta+1}{2}, 2(\beta+1); \beta/\tau\right) e^{-\beta/\tau}$ 

[24], where U(a, b; z) is the confluent hypergeometric function. The distribution was conjectured to have a power law tail for large  $\tau$ ,  $P_N(\tau) \sim \tau^{-2-\frac{\beta}{2}N}$  in [16] (for  $\beta = 2$ ) by using the resonance picture allowing to identify the tails of  $P_N(\tau)$  and  $\tilde{p}_N(\tau)$  (for a heuristic argument using the relation to resonance width, cf. the review [25]). More recently, the first three cumulants of  $\tau_W$  were derived by a generating function method [26]. However a full understanding of its distribution for general N is still missing so far.

In this Letter, by analysing an underlying Coulomb gas we provide a complete description of  $P_N(\tau)$  for large Nand show that it has a rather rich behaviour including an interesting nonanalytic point which is a consequence of a freezing transition in the Coulomb gas. Limiting behaviours of  $P_N(\tau)$  may be summarised as follows ( $\tau_W$ is measured in unit of  $\tau_H$ ):

$$P_N(\tau) \sim \tau^{-\frac{3}{4}N^2\beta} e^{-\frac{N\beta}{2\tau}} \qquad \text{for } \tau \ll \frac{1}{N} \quad (2)$$

$$\sim \exp{-\frac{N^4\beta}{8}\left(\tau - \frac{1}{N}\right)^2}$$
 for  $\tau \sim \frac{1}{N}$  (3)

$$\sim \tau^{-2-\frac{\beta N}{2}}$$
 for  $\tau \gg \frac{1}{N}$ , (4)

A sketch of the distribution is given in Fig. 1. The Gaussian form around  $\tau \sim 1/N$  in (3) allows one to extract the mean time-delay and its variance. Reinstating  $\tau_{\rm H}$ , we obtain  $\langle \tau_{\rm W} \rangle = \frac{\tau_{\rm H}}{N}$ . Consequently, the mean DoS reads  $\langle \nu(E) \rangle = N \langle \tau_{\rm W} \rangle / (2\pi) = 1/\Delta$  as expected. Similarly, the variance can be read off (3)

$$\operatorname{Var}(\tau_{\mathrm{W}}) \simeq \frac{4\tau_{\mathrm{H}}^2}{\beta N^4}$$
 i.e.  $\operatorname{Var}(\nu(E)) \simeq \frac{4}{\beta N^2 \Delta^2}$ . (5)

Eq. (5) was first obtained in [27] for  $\beta = 1$ . It agrees with the leading order of the result obtained in Ref. [26]  $\operatorname{Var}(\tau_{\mathrm{W}}) = \frac{4\tau_{\mathrm{H}}^2}{(N+1)(N\beta-2)N^2}$ . Note also that (4) coincides with the power law tail conjectured by Fyodorov and Sommers [16],  $P_N(\tau) \sim \tau^{-2-\frac{\beta}{2}N}$ .

Coulomb gas.- To derive our main results (2,3,??,4), we use the Coulomb gas method, originally introduced by Dyson [28]. Recently, this method has been suitably adopted and successfully used in a number of different contexts : e.g. the distribution of the conductance of chaotic cavities [29-31], or the quantum entanglement in a random bipartite state [32-34]. Our starting point is to rewrite the joint distribution (1) of the rescaled rates  $x_i = \gamma_i/N$  as a Gibbs measure,  $P(\gamma_1, \dots, \gamma_N) \propto \exp\{-\frac{1}{2}\beta N^2 \mathcal{E}[\rho]\}$ , with the "energy"  $\mathcal{E}[\rho]$  expressed as a functional of the density of the rescaled rates  $\rho(x) = \frac{1}{N} \sum_{i=1}^{N} \delta(x-x_i)$ . The energy reads

$$\mathcal{E}[\rho] = \int_0^\infty \mathrm{d}x \left(x - \ln x\right) \rho(x) - \int_0^\infty \mathrm{d}x \mathrm{d}x' \,\rho(x) \,\rho(x') \,\ln|x - x'| \tag{6}$$

The rescaled time-delay is  $s = N\tau_{\rm W} = \sum_i \gamma_i^{-1}$  (i.e. the DoS of the cavity in appropriate units  $s = \nu(E)\Delta$ ). In

the limit  $N \to \infty$ , the density  $\rho(x)$  may be treated as continuous and the distribution  $P_N(\tau = s/N)$  can be derived via a saddle point method. The optimal (saddle point) distribution minimizes (6) with two constraints: normalisation  $\int dx \,\rho(x) = 1$  and  $\int \frac{dx}{x} \,\rho(x) = s$ . This requires to minimize the "free energy"  $\mathcal{F}[\rho] = \mathcal{E}[\rho] + \mu_0 (\int dx \,\rho(x) - 1) + \mu_1 (\int \frac{dx}{x} \,\rho(x) - s)$ , where  $\mu_0$  and  $\mu_1$  are two Lagrange multipliers that enforce the two constraints (we neglect the subdominant contribution of entropy [35]). Setting the functional derivative  $\frac{\delta \mathcal{F}}{\delta \rho(x_0)} = 0$  gives

$$\mu_0 + x_0 - \ln x_0 + \frac{\mu_1}{x_0} - 2 \int_a^b \mathrm{d}x \,\rho(x) \,\ln|x - x_0| = 0 \,. \tag{7}$$

where we assume that the optimal density has support over the interval  $x_0 \in [a, b]$ . Deriving once more with respect to  $x_0$  gives

$$\frac{1}{2}\left(1 - \frac{1}{x_0} - \frac{\mu_1}{x_0^2}\right) = \int_a^b \mathrm{d}x \, \frac{\rho(x)}{x_0 - x} \,, \tag{8}$$

where  $\oint$  represents the principal part. This equation expresses the force balance at equilibrium, for any charge at  $x_0 \in [a, b]$ , between the confining force  $-V'_{\text{eff}}(x)$  coming from the effective potential  $V_{\text{eff}}(x) = x - \ln x + \frac{\mu_1}{x}$  and the Coulomb repulsion force from other charges. We denote by  $\rho_*(x; s)$  the solution of (8). The time-delay distribution then takes the scaling form

$$P_N(\tau) \underset{N \to \infty}{\sim} \exp\left\{-\frac{1}{2}\beta N^2 \Phi_-(N\tau)\right\},$$
 (9)

where the large deviation function is  $\Phi_{-}(s) = \mathcal{E}[\rho_{*}(x;s)] - \mathcal{E}[\rho_{*}(x;1)]$  (note that when the two constraints are fulfilled,  $\mathcal{F}[\rho_{*}] = \mathcal{E}[\rho_{*}]$ ). The term  $\mathcal{E}[\rho_{*}(x;1)]$  emerges from the normalisation of (1), obtained by solving the same equation in the absence of the second constraint, i.e. for  $\mu_{1} = 0$ , which we will show to coincide with s = 1. Using (7), we may rewrite the energy of the optimal distribution as

$$\mathcal{E}[\rho_*(x;s)] = \frac{\mu_1}{2} \left(\frac{1}{x_0} - s\right) + \int_a^b \mathrm{d}x \,\rho_*(x;s) \tag{10}$$
$$\times \left[\frac{x - \ln x + x_0 - \ln x_0}{2} - \ln |x - x_0|\right].$$

*Optimal distribution.*– The integral equation (8) may be solved thanks to a theorem due to Tricomi [36]. We find the optimal distribution

$$\rho_*(x;s) = \frac{1}{2\pi} \frac{x+c}{x^2} \sqrt{(x-a)(b-x)} , \qquad (11)$$

where the three parameters a, b and  $c = \mu_1/\sqrt{ab}$  can be found by solving the three algebraic equations obtained by imposing the vanishing of the density at the two boundaries and the condition  $\int_a^b \frac{dx}{x} \rho_*(x;s) = s$ . These equations are conveniently written in terms of the variables  $v = \sqrt{ab}$  and  $u = \sqrt{a/b}$ . A few steps of algebra shows that u solves

$$s = \sigma(u) \stackrel{\text{\tiny def}}{=} (1-u)^2 \frac{(-u^4 + 16u^3 + 2u^2 + 16u - 1)}{16u^2(3u^2 - 2u + 3)}.$$
 (12)

Then v,  $\mu_1$  and c are given by  $v = 2u \frac{3u^2 - 2u + 3}{(1 - u^2)^2}$ ,  $\mu_1 = -4u^2 \frac{(u^2 - 6u + 1)(3u^2 - 2u + 3)}{(1 - u^2)^4}$  and  $c = \frac{\mu_1}{v} = -2u \frac{(u^2 - 6u + 1)}{(1 - u^2)^2}$ .

Most probable values.– We first analyse the distribution  $P_N(\tau)$  in the vicinity of its maximum.  $\mathcal{E}[\rho_*(x;s)]$  is minimised, i.e.  $P_N(\tau)$  is maximized, by removing the constraint  $\int_a^b \frac{dx}{x} \rho(x) = s$ , i.e. by setting  $\mu_1 = 0$ . For convenience we introduce the roots  $x_{\pm} = 3 \pm 2\sqrt{2}$  of the polynomial  $u^2 - 6u + 1$ . For  $\mu_1 = 0$ , Eq. (12) has solution  $u = \sqrt{x_-/x_+} = x_-$  with v = 1 and s = 1 and consequently  $a = x_- = 0.171...$  and  $b = x_+ = 5.828...$  In this case we recover the Marčenko-Pastur (MP) law [37]

$$\rho_*(x;1) = \frac{1}{2\pi x} \sqrt{(x-x_-)(x_+-x)}$$
(13)

Expansion of Eq. (12) around the MP point leads to  $s - 1 \simeq -\frac{x_+}{\sqrt{2}}(u-x_-)$ , hence  $v \simeq 1 + \frac{3x_+}{2\sqrt{2}}(u-x_-) \simeq 1 - \frac{3}{2}(s-1)$  and  $c \simeq \mu_1 \simeq -\frac{1}{2}(s-1)$ . The corresponding energy (10) may be conveniently obtained by choosing  $x_0 = 1$ : we see that the first term is quadratic  $\frac{1}{4}(s-1)^2$ ; we check numerically that the remaining integral term is constant, equal to  $\mathcal{E}[\rho_*(x;1)] = 3 - 2\ln 2$ , up to higher order corrections [numerical fit gives a correction  $\frac{1}{4}(s-1)^2$ , i.e. Eq. (3) (the parabolic behaviour is compared to the numerical calculation of the integral (10) in Fig. 3).

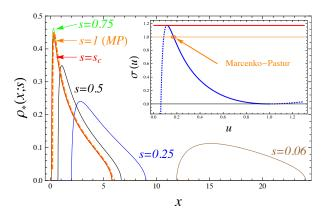


FIG. 2: (color online) The optimal density of eigenvalues for different values of s; when s increases, the density eventually freezes to the MP law (dashed line).

Large deviations for  $s \to 0$ . – Expansion of (12) for  $s \to 0$ gives  $u = 1 - \sqrt{2s} + s + \mathcal{O}(s^{3/2})$ , hence  $v = \frac{1}{s} + \mathcal{O}(s^0)$ . The support of the distribution is given by  $a = \frac{1}{s} \left[ 1 - \sqrt{2s} + \mathcal{O}(s) \right]$  and  $b = \frac{1}{s} \left[ 1 + \sqrt{2s} + \mathcal{O}(s) \right]$  (the Lagrange multiplier is  $\mu_1 = \frac{1}{s^2} + \mathcal{O}(s^{-1})$ ). The optimal distribution ressembles the semi-circle law centered around 1/s:

$$\rho_*(x;s) \simeq_{s \to 0} \frac{1}{\pi} \sqrt{2s - (sx - 1)^2}.$$
(14)

This was expected : when  $s \to 0$ , the eigenvalues  $\{x_i\}$  of the Wishart matrix are constrained to be very large and they do not feel the spectrum boundary at x = 0. Hence, their distribution coincides with the Wigner semi-circle law for the usual Gaussian ensembles of random matrices. The energy may be conveniently calculated by choosing  $x_0 = 1/s$ ; this makes the first term of (10) vanish. The leading order of the integral term is straightforwardly calculated from (14) : we deduce  $\Phi_{-}(s) \underset{s \to 0}{\simeq} \frac{1}{s} + \frac{3}{2} \ln s - \frac{5}{2}(1 - \ln 2)$ , thus proving (2). The factor  $\exp - \frac{N\beta}{2\tau}$  is in perfect agreement with the exact results for N = 1 & 2 mentioned earlier.

Large deviations for  $s \ge 1$  – Freezing transition.– As s increases, it eventually reaches a finite value corresponding to the maximum of the function  $\sigma(u)$  (inset of Fig. 2), at  $u_c = \frac{1}{3} \left[ 1 + 2(2^{1/3} - 2^{2/3}) \right] = 0.115...$  giving  $s_c = \sigma(u_c) = \frac{10+6 \times 2^{1/3} - 11 \times 2^{2/3}}{3(6-6 \times 2^{1/3} + 2^{2/3})} = 1.1738...$  Then a = -c, which leads to a somewhat unusual form

$$\rho_*(x;s_c) = \frac{1}{2\pi x^2} (x-a)^{3/2} (b-x)^{1/2} .$$
(15)

For  $s > s_c$ , (12) has no longer physical (real) solutions. In this case, the saddle point turns out to have a different solution where a single isolated charge, say at  $x_1$ , splits off the main body of the density and carries a macroscopic weight (see Fig. 1). A similar scenario occurs in the study of quantum entanglement in random bipartite state [32–34]. We decompose the density as  $\rho(x) = \frac{1}{N}\delta(x-x_1) + \tilde{\rho}(x)$  where  $\tilde{\rho}(x) = \frac{1}{N}\sum_{i>1}\delta(x-x_i)$ is still treated as a continuous density. The energy

$$\mathcal{E}[\rho] = \mathcal{E}[\tilde{\rho}] + \frac{x_1 - \ln x_1}{N} - \frac{2}{N} \int \mathrm{d}x \,\tilde{\rho}(x) \,\ln(x - x_1) \quad (16)$$

must be minimized under the two constraints  $\int dx \,\tilde{\rho}(x) = 1 - \frac{1}{N}$  and  $\int dx \frac{\tilde{\rho}(x)}{x} = s - \frac{1}{Nx_1}$ . This leads to the two equilibrium conditions

$$\frac{1}{2} \left( 1 - \frac{1}{x_0} - \frac{\mu_1}{x_0^2} \right) - \frac{1}{N} \frac{1}{x_0 - x_1} = \int_a^b dx' \frac{\tilde{\rho}(x')}{x_0 - x'}$$
(17)  
$$\frac{1}{2} \left( 1 - \frac{1}{x_1} - \frac{\mu_1}{x_1^2} \right) = \int_a^b dx' \frac{\tilde{\rho}(x')}{x_1 - x'}$$
(18)

 $\forall x_0 \in [a, b]$  and  $x_1 < a$ . We show that a consistent picture is the freezing of the density  $\tilde{\rho}(x)$  while the isolated charge goes to zero  $x_1 \to 0$ . When  $N \to \infty$ , the r.h.s. of (18) reaches a constant value as  $x_1 \to 0$ ; so does the l.h.s. iff  $\mu_1 \simeq -x_1 \to 0^-$ . Hence the solution of (17) is the MP law :  $\tilde{\rho}_*(x;s) = \rho_*(x;1) + \mathcal{O}(N^{-1})$ . The rescaled time delay splits into the contribution of the isolated charge and

of  $\tilde{\rho}$  as  $s = \frac{1}{Nx_1} + 1$ , i.e.  $x_1 = 1/[N(s-1)]$ . In fact this analysis holds for any s > 1 (and not only  $s \ge s_c$ ) : the energy (16) of this new phase coincides with the energy of the MP solution, up to 1/N corrections. Therefore for  $1 < s \le s_c$  we have found another phase with a lower energy, which shows that the branch obtained previously (with compact solution (11) over [a, b] for  $s < s_c$  as well as (15) for  $s = s_c$ ) is actually metastable (Fig. 3). In the (thermodynamic) limit  $N \to \infty$ , the energy of the gas vanishes for all s > 1, while for s < 1, it behaves as  $\frac{1}{4}(1-s)^2$  as mentioned earlier (Fig. 3). This then results in a second order phase transition at s = 1. We call this a freezing transition, because for s > 1, energy freezes to the value 0 in the thermodynamic limit and also the bulk density freezes to the MP distribution.

One can analyse more precisely this new *frozen* phase by computing the 1/N corrections to the energy. For large enough s, Eq. (16) is dominated by the logarithmic term  $-\frac{1}{N}\ln x_1$ , i.e.  $\mathcal{E}[\rho_*(x;s)] \simeq (\cdots) + \frac{1}{N}\ln [N(s-1)].$ We get the power law tail  $P_N(\tau) \sim (s-1)^{-\tilde{\theta} - \frac{\beta}{2}N}$ , where  $\tilde{\theta}$  is some exponent of order  $N^0$  introduced in order to account for  $N^{-2}$  corrections to  $\mathcal{E}[\rho]$ . This exponent may be determined as follows : when  $\tau_{\rm W} > 1/N$ , most of the proper times are described by the frozen density (the MP law), i.e.  $\tau_i \in [x_-/N, x_+/N]$  for i > 1 with  $\sum_{i>1} 1/\tau_i =$ 1, while one proper time becomes much larger and carries a "macroscopic" contribution,  $\tau_1 = s - 1 = N \tau_W - 1$ . In the scattering problem, this is interpreted as the large contribution of a narrow resonance. Writing  $P_N(\tau) =$  $\int d\gamma_1 \cdots d\gamma_N \,\delta(N\tau - 1/\gamma_1 - 1) \, P(\gamma_1, \cdots, \gamma_N)$  and using (1) leads to  $\tilde{\theta} = 2$ , hence Eq. (4).

A more precise analysis of Eqs. (17,18) leads to introduce the large deviation function  $\Phi_+(s) = N\left(\mathcal{E}[\rho_*(x;s)] - \mathcal{E}[\rho_*(x;1)]\right) - \ln N$  giving the scaling form

$$P_N(\tau) \sim N^{-\frac{\beta N}{2}} \exp\left\{-\frac{\beta N}{2}\Phi_+(N\tau)\right\} \quad \text{for } \tau > \frac{s_N}{N}$$
(19)

One obtains that [40]  $\Phi_+(s) = \ln(s-1) - 1 - 2\ln 2$ (c.f. inset of Fig. 3). The logarithmic behaviour to the power law tail (4). For finite N, the energy functions characterising the two phases cross for  $s = s_N$ such that  $\Phi_-(s_N) = \frac{1}{N} [\Phi_+(s_N) + \ln N]$ . Using the limiting behaviours for  $s \to 1$ , we obtain the finite N correction to the position of the phase transition :  $s_N \simeq 1 + (2\ln N/N)^{1/2}$ .

Conclusion.– In summary, by using a Coulomb gas approach, we have analysed the large deviation functions controlling the Wigner time-delay distribution in the limit of large number of conducting channels. We have shown that the distribution exhibits a rich structure. In particular, its power law tail is related to a freezing transition in the Coulomb gas, corresponding to large contributions to  $\tau_{\rm W}$  of resonant states in the original scattering problem. We have also performed a Monte-Carlo simulation of the Coulomb gas up to 1600 charges and found

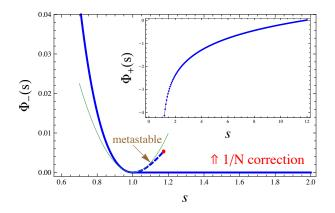


FIG. 3: (color online). Large deviation function  $\Phi_{-}(s)$  (i.e. rescaled energy of the gas). The freezing transition takes place at  $s_{\infty} = 1$ . The metastable branch terminates at  $s_{c} = 1.1738...$  Inset : Large deviation function  $\Phi_{+}(s)$  [i.e. 1/N correction to the rescaled energy].

good agreement with our analytical results (details will be published elsewhere).

Several questions remain open : (i) a more precise treatment of 1/N corrections would be desirable. (ii) The role of tunneling couplings at the contacts and the crossover between GOE and GUE symmetries were studied in [38] for the marginal law  $\tilde{p}_N(\tau)$ . Similar questions naturally arise for the Wigner time delay distribution and might be relevant for experimental purposes. (iii) The starting point of our calculation, Eq. (1), describes the usual random matrix ensembles ; the distribution of  $\tau_W$ was also obtained in [39] for a chiral-GUE ensemble when N = 1. Extension of our analysis to such cases would be certainly interesting, in particular with the growing interest in the study of new symmetry classes of disordered systems.

Acknowledgments. – C.T. acknowledges stimulating discussions with D. Savin, N. Simm & D. Villamaina. S.N.M acknowledges ANR grant 2011-BS04-013-01 WALKMAT and support from the Indo-French Centre for the Promotion of Advanced Research under Project 4604-3.

Note added after publication : the large deviation function  $\Phi_+(s)$  has been corrected thanks to a remark of Aurélien Grabsch. Details will be published elsewhere [40].

- T. Guhr, A. Müller-Groeling, and H. A. Weidenmüller, Random-matrix theories in quantum physics: common concepts, Phys. Rep. 299(4/6), 189–425 (1998).
- [2] C. W. J. Beenakker, Random-Matrix theory of quantum transport, Rev. Mod. Phys. 69(3), 731–808 (1997).
- [3] P. A. Mello and N. Kumar, Quantum transport in mesoscopic systems – Complexity and statistical fluctuations, Oxford University Press, 2004.

- [4] L. Eisenbud, PhD thesis, Princeton, 1948.
- [5] E. P. Wigner, Lower limit for the energy derivative of the scattering phase shift, Phys. Rev. 98(1), 145–147 (1955).
- [6] F. T. Smith, Lifetime matrix in collision theory, Phys. Rev. 118(1), 349–356 (1960).
- [7] C. Texier and A. Comtet, Universality of the Wigner time delay distribution for one-dimensional random potentials, Phys. Rev. Lett. 82(21), 4220–4223 (1999).
- [8] A. M. Jayannavar, G. V. Vijayagovindan, and N. Kumar, Energy dispersive backscattering of electrons from surface resonances of a disordered medium and 1/f noise, Z. Phys. B – Condens. Matter 75, 77–79 (1989).
- J. Heinrichs, Invariant embedding treatment of phase randomization and electrical noise at disordered surfaces, J. Phys. Cond. Matter 2, 1559–1568 (1990).
- [10] W. G. Faris and W. J. Tsay, Time delay in random scattering, SIAM J. Appl. Math. 54(2), 443–455 (1994).
- [11] A. Comtet and C. Texier, On the distribution of the Wigner time delay in one-dimensional disordered systems, J. Phys. A: Math. Gen. **30**, 8017–8025 (1997).
- [12] A. Ossipov, T. Kottos, and T. Geisel, Statistical properties of phases and delay times of the one-dimensional Anderson model with one open channel, Phys. Rev. B 61, 11411–11415 (2000).
- [13] A. Ossipov and Y. V. Fyodorov, Statistics of delay times in mesoscopic systems as a manifestation of eigenfunction fluctuations, Phys. Rev. B 71(12), 125133 (2005).
- [14] The partial time delays  $\tilde{\tau}_a$  are defined as derivatives of the phase shifts [phases of the eigenvalues of  $\mathcal{S}(E)$ ].  $\tilde{\tau}_a$  measures the time spent in the scattering region by a wave packet in scattering channel a with narrow dispersion in energy around E. Because derivation and diagonalisation do not commute, partial times  $\tilde{\tau}_a$  differ from proper times  $\tau_a$ ; they however satisfy the sum rule  $\sum_a \tilde{\tau}_a = \sum_a \tau_a$ .
- [15] Y. V. Fyodorov and H.-J. Sommers, Parametric correlations of scattering phase shifts and fluctuations of delay times in few-channel chaotic scattering, Phys. Rev. Lett. 76(25), 4709 (1996).
- [16] Y. V. Fyodorov and H.-J. Sommers, Statistics of resonance poles, phase shift and time delays in quantum chaotic scattering: Random matrix approach for systems with broken time-reversal invariance, J. Math. Phys. 38(4), 1918–1981 (1997).
- [17] V. A. Gopar, P. A. Mello, and M. Büttiker, Mesoscopic capacitors: a statistical analysis, Phys. Rev. Lett. 77(14), 3005 (1996).
- [18] P. W. Brouwer and M. Büttiker, Charge-relaxation and dwell time in the fluctuating admittance of a chaotic cavity, Europhys. Lett. **37**(7), 441–446 (1997).
- [19] P. W. Brouwer, K. M. Frahm, and C. W. Beenakker, Quantum mechanical time-delay matrix in chaotic scattering, Phys. Rev. Lett. 78(25), 4737 (1997).
- [20] P. W. Brouwer, K. M. Frahm, and C. W. Beenakker, Distribution of the quantum mechanical time-delay matrix for a chaotic cavity, Waves Random Media 9, 91–104 (1999).
- [21] Precisely,  $\nu(E)$  is defined as the local DoS integrated inside the scattering region. As pointed out in several papers of Büttiker (cf. [22] for instance)  $\nu(E)$  should be rather obtained by considering the derivative of the scattering matrix with respect to a uniform internal potential, instead of a derivative with respect to the energy. However the difference decays with the energy as 1/E, i.e. faster than the DoS in any dimension (see Eq. (53)

of [23]).

- [22] M. Büttiker and M. L. Polianski, Charge fluctuation in open chaotic cavities, J. Phys. A: Math. Theor. 38, 10559–10585 (2005).
- [23] C. Texier and M. Büttiker, Local Friedel sum rule in graphs, Phys. Rev. B 67(24), 245410 (2003).
- [24] D. V. Savin, Y. V. Fyodorov, and H.-J. Sommers, Reducing nonideal to ideal coupling in random matrix description of chaotic scattering: Application to the time-delay problem, Phys. Rev. E 63, 035202 (2001).
- [25] T. Kottos, Statistics of resonances and delay times in random media: beyond random matrix theory, J. Phys. A: Math. Theor. 38, 10761–10786 (2005).
- [26] F. Mezzadri and N. J. Simm,  $\tau$ -Function Theory of Quantum Chaotic Transport with  $\beta = 1, 2, 4$ , Commun. Math. Phys. **324**, 465–513 (2013).
- [27] N. Lehmann, D. V. Savin, V. V. Sokolov and H.-J. Sommers, Time delay correlations in chaotic scattering: random matrix approach, Physica D 86, 575–585 (1995).
- [28] F. J. Dyson, Statistical Theory of the Energy Levels of Complex Systems, J. Math. Phys. 3(1), 140–156 (1962); *ibid* 3(1), 157–165 (1962); *ibid* 3(1), 166–175 (1962).
- [29] P. Vivo, S. N. Majumdar, and O. Bohigas, Distributions of Conductance and Shot Noise and Associated Phase Transitions, Phys. Rev. Lett. **101**(21), 216809 (2008).
- [30] P. Vivo, S. N. Majumdar, and O. Bohigas, Probability distributions of linear statistics in chaotic cavities and associated phase transitions, Phys. Rev. B 81, 104202 (2010).
- [31] K. Damle, S. N. Majumdar, V. Tripathi, and P. Vivo, Phase Transitions in the Distribution of the Andreev Conductance of Superconductor-Metal Junctions with Multiple Transverse Modes, Phys. Rev. Lett. **107**, 177206 (2011).
- [32] P. Facchi, U. Marzolino, G. Parisi, S. Pascazio, and A. Scardicchio, Phase Transitions of Bipartite Entanglement, Phys. Rev. Lett. **101**, 050502 (2008).
- [33] C. Nadal, S. N. Majumdar, and M. Vergassola, Phase Transitions in the Distribution of Bipartite Entanglement of a Random Pure State, Phys. Rev. Lett. 104, 110501 (2010).
- [34] C. Nadal, S. N. Majumdar, and M. Vergassola, Statistical distribution of quantum entanglement for a random bipartite state, J. Stat. Phys. 142(2), 403–438 (2011).
- [35] D. S. Dean and S. N. Majumdar, Extreme value statistics of eigenvalues of Gaussian random matrices, Phys. Rev. E 77, 041108 (2008).
- [36] F. G. Tricomi, *Integral equations*, Interscience, London, 1957, Pure Appl. Math. V.
- [37] V. A. Marčenko and L. A. Pastur, Distribution of eigenvalues for some sets of random matrices, Matem. Sbornik 72(114), 507–536 (1967).
- [38] Y. V. Fyodorov, D. V. Savin and H.-J. Sommers, Parametric correlations of phase shifts and statistics of time delays in quantum chaotic scattering: Crossover between unitary and orthogonal symmetries, Phys. Rev. E 55, R4857–R4860 (1997).
- [39] Y. V. Fyodorov and A. Ossipov, Distribution of the Local Density of States, Reflection Coefficient, and Wigner Delay Time in Absorbing Ergodic Systems at the Point of Chiral Symmetry, Phys. Rev. Lett. **92**, 084103 (2004).
- [40] A. Grabsch, S. Majumdar and C. Texier, unpublished (2014).