Nucleation rate of color superconducting droplets in protoneutron stars

T. A. S. do Carmo

Universidade Federal do ABC, Rua Santa Adélia, 166, 09210-170, Santo André, Brazil.

G. Lugones

Universidade Federal do ABC, Rua Santa Adélia, 166, 09210-170, Santo André, Brazil.

E-mail: german.lugones@ufabc.edu.br

A. G. Grunfeld

Department of Physics, Sultan Qaboos University, P.O.Box: 36 Al-Khode 123 Muscat, Sultanate of Oman. CONICET, Rivadavia 1917, (1033) Buenos Aires, Argentina. Departamento de Física, Comisión Nacional de Energía Atómica, (1429) Buenos Aires, Argentina.

Abstract. We analyse the nucleation of quark matter droplets under protoneutron star conditions. We adopt a two-phase framework in which the hadronic phase is described through a non-linear Walecka model and the just deconfined matter by the MIT bag model including color superconductivity. Surface tension and curvature energy are calculated self-consistently within the MRE formalism. We impose flavour conservation during the transition, which means that the just deconfined quark droplet is transiently out of equilibrium with respect to weak interactions. Our results show that trapped neutrinos slightly increase the critical density for deconfinement and that color superconductivity significantly decreases such density at low temperatures. We also show that the nucleation rate is negligible for droplets larger than 100 - 200 fm and is huge for smaller droplets provided that the temperature is low enough. We compare our results with previous calculations using the Nambu-Jona-Lasinio model with color superconductivity and the MIT bag model without color superconductivity. We conclude that the deconfinement transition should be triggered instantaneously when a density slightly larger than the bulk transition density is reached at some layer of a protoneutron star. Since color superconductivity lowers the transition density at low temperatures, the transition is likely to occur after significant cooling in a massive enough protoneutron star.

PACS numbers: 12.39.Fe, 25.75.Nq, 26.60.Kp

1. Introduction

Understanding the behaviour of the strong interacting matter for moderate temperatures and high baryonic density is one of the main tasks in astrophysics for describing the interior of neutron stars and regions close to the core of collapsing stars. In the interior of that objects, at high densities, the deconfinement transition from hadronic to quark matter might occur. This transition, in astrophysical compact and dense objects, is basically studied in two scenarios: in protoneutron stars (PNS) and neutron stars (NS). The PNS are compact objects remaining after the gravitational collapse and supernovae explosion of a massive star. Initially the temperature is about few tens of MeV and the neutrinos are temporarily trapped in the interior of the PNS. After a few seconds of evolution, the neutrinos are radiated, and the PNS cools down turning into a NS. The interior of these objects can reach a density well above the nuclear saturation density (ρ_0) , and in this scenario the hadronic matter can suffer a deconfinement transition into quark matter [1, 2, 3, 4, 5]. The phase transition should begin with the nucleation of a small (~ 10^{-14} m) quark-matter droplet near the center of the star [3, 6, 7, 8, 9, 10, 11] that may later grow through a combustion process converting a macroscopic portion of the star into quark matter [12].

Even though hadrons are a bound state of quarks, we can not describe with a single model the thermodynamics of the transition from hadronic to quark matter. Then, we need to adopt different models to describe each phase. In the present paper we analyse the deconfinement transition in protoneutron star conditions employing the MIT bag model in the description of quark matter. For the hadronic phase we use a model based on a relativistic Lagrangian of hadrons interacting via the exchange of σ , ρ , and ω mesons. The nucleation is treated as a first order phase transition and the finite size effects of creating a droplet of deconfined quark matter in the hadronic environment are described using the multiple reflection expansion (MRE) framework [13, 14, 15, 16, 17]. Two important features we consider in our work are: (a) quark flavor is conserved during the deconfinement transition because it is driven by strong interactions [6, 7, 8, 9, 10, 11] \ddagger and (b) when color superconductivity is included together with flavor conservation, the most likely configuration of the just deconfined phase is two-flavor color superconductor (2SC) provided the pairing gap is large enough [7, 13].

The article is organized as follows. In Sec. 2 we present the main aspects of the non-linear Walecka model describing the hadronic phase. In Sec. 3 we present the generalities of the model we use for the quark phase and the MRE formalism. In Sec. 4 we study the deconfinement transition at finite temperature for different neutrino trapping conditions. In Sec. 5 we present our results followed by a summary and conclusions in Sec. 6.

[‡] Works that deal with the structure of hybrid proto-neutron stars [18], consider the hadron-quark interphase as being in equilibrium under weak interactions. This condition is appropriate for such studies but it isn't for the present analysis of the deconfinement of quark droplets.

2. Hadronic matter

We use a non-linear Walecka model for describing the hadronic phase (see e.g. [3] and references therein) composed by the baryon octet $(n, p, \Lambda, \Sigma^+, \Sigma^0, \Sigma^-, \Xi^-, \Xi^0)$, electrons e^- , electron neutrinos ν_e and the corresponding antiparticles. The Lagrangian for this model is the following [19]

$$\mathcal{L} = \mathcal{L}_{B} + \mathcal{L}_{M} + \mathcal{L}_{L}$$

$$= \sum_{B=n,p,\Lambda,\Sigma^{+,0,-},\Xi^{-,0}} \bar{\psi}_{B} \Big[\gamma^{\mu} (i\partial_{\mu} - x_{\omega B} \ g_{\omega}\omega_{\mu} - x_{\rho B} \ g_{\rho} \ \vec{\tau} \cdot \vec{\rho}_{\mu}) \\ - (m_{B} - x_{\sigma B} \ g_{\sigma}\sigma) \Big] \psi_{B} + \frac{1}{2} (\partial_{\mu}\sigma\partial^{\mu}\sigma - m_{\sigma}^{2}\sigma^{2}) - \frac{b}{3}m_{N}(g_{\sigma}\sigma)^{3} - \frac{c}{4}(g_{\sigma}\sigma)^{4} \\ - \frac{1}{4}\omega_{\mu\nu}\omega^{\mu\nu} + \frac{1}{2}m_{\omega}^{2}\omega_{\mu} \ \omega^{\mu} - \frac{1}{4}\vec{\rho}_{\mu\nu} \cdot \vec{\rho}^{\mu\nu} + \frac{1}{2}\ m_{\rho}^{2} \ \vec{\rho}_{\mu} \cdot \vec{\rho}^{\mu} \\ + \sum_{L=e,\nu_{e}} \bar{\psi}_{L} [i\gamma_{\mu}\partial^{\mu} - m_{L}]\psi_{L}, \qquad (1)$$

where B, M and L refer to baryons, mesons and leptons respectively. Baryons interact through the exchange of mesons σ , ω and ρ . The constants $x_{\sigma B} = g_{\sigma B}/g_{\sigma}$, $x_{\omega B} = g_{\omega B}/g_{\omega}$ and $x_{\rho B} = g_{\rho B}/g_{\rho}$ are the ratios of the coupling constants of the hyperons to the coupling constants of the nucleons. The EoS is obtained from the above Lagrangian by means of a relativistic mean field model treatment (see [3] and references therein for more details). In order to adapt the equation of state (EoS) to the actual conditions prevailing in protoneutron stars, the lepton term includes the contribution of electron neutrinos.

The thermodynamic potential for this model is:

$$\Omega_{H} = -\sum_{B,L} \Omega_{i} - \frac{1}{2} \left(\frac{g_{\omega}}{m_{\omega}} \right)^{2} \rho_{B}^{'2} + \frac{1}{2} \left(\frac{g_{\sigma}}{m_{\sigma}} \right)^{2} (g_{\sigma}\sigma)^{2} + \frac{1}{3} b m_{n} (g_{\sigma}\sigma)^{3} + \frac{1}{4} c (g_{\sigma}\sigma)^{4} - \frac{1}{2} \left(\frac{g_{\rho}}{m_{\rho}} \right)^{2} \rho_{I_{3}}^{'2}.$$
(2)

The weighted isospin density ρ'_{I_3} and the weighted baryon density ρ'_B are given by:

$$\rho'_{I_3} = \sum_{i=B} x_{\rho i} I_{3i} n_i, \tag{3}$$

$$\rho'_B = \sum_{i=B} x_{\omega i} n_i, \tag{4}$$

where I_{3i} is the third component of the isospin of each baryon and n_i is the particle number density of each baryon:

$$n_{i} = \frac{\gamma_{i}}{(2\pi)^{3}} \int d^{3}p \ (f_{i}(T) - \bar{f}_{i}(T)), \tag{5}$$

being γ_i the degeneracy factor.

The mean field $g_{\sigma}\sigma$ satisfies the equation:

$$\left(\frac{g_{\sigma}}{m_{\sigma}}\right)^{-2}(g_{\sigma}\sigma) + bm_n(g_{\sigma}\sigma)^2 + c(g_{\sigma}\sigma)^3 = \sum_{i=B} x_{\sigma i} n_i^s,\tag{6}$$

where n_i^s is the scalar density:

$$n_i^s = \frac{\gamma_i}{(2\pi)^3} \int d^3p \; \frac{m_i^*}{(p^2 + m_i^{*2})^{1/2}} \; (f_i(T) + \bar{f}_i(T)). \tag{7}$$

From the thermodynamic potential we obtain the total pressure P and the mass energy density ρ :

$$P^{H} = \sum_{i=B,L} P_{i} + \frac{1}{2} \left(\frac{g_{\omega}}{m_{\omega}}\right)^{2} \rho_{B}^{'2} - \frac{1}{2} \left(\frac{g_{\sigma}}{m_{\sigma}}\right)^{-2} (g_{\sigma}\sigma)^{2} - \frac{1}{3} b m_{n} (g_{\sigma}\sigma)^{3} - \frac{1}{4} c (g_{\sigma}\sigma)^{4} + \frac{1}{2} \left(\frac{g_{\rho}}{m_{\rho}}\right)^{2} \rho_{I_{3}}^{'2},$$
(8)

$$\rho^{H} = \sum_{i=B,L} \rho_{i} + \frac{1}{2} \left(\frac{g_{\omega}}{m_{\omega}}\right)^{2} \rho_{B}^{'2} + \frac{1}{2} \left(\frac{g_{\sigma}}{m_{\sigma}}\right)^{-2} (g_{\sigma}\sigma)^{2} + \frac{1}{3} b m_{n} (g_{\sigma}\sigma)^{3} + \frac{1}{4} c (g_{\sigma}\sigma)^{4} + \frac{1}{2} \left(\frac{g_{\rho}}{m_{\rho}}\right)^{2} \rho_{I_{3}}^{'2}.$$
(9)

Here P_i and ρ_i are the expressions for a Fermi gas of relativistic, non-interacting particles:

$$P_i = \frac{1}{3} \frac{\gamma_i}{(2\pi)^3} \int d^3p \; \frac{p^2}{(p^2 + m_i^{*2})^{1/2}} \; (f_i(T) + \bar{f}_i(T)), \tag{10}$$

$$\rho_i = \frac{\gamma_i}{(2\pi)^3} \int d^3p \; (p^2 + m_i^{*2})^{1/2} \; (f_i(T) + \bar{f}_i(T)), \tag{11}$$

where $f_i(T)$ and $\bar{f}_i(T)$ are the Fermi–Dirac distribution functions for particles and antiparticles respectively:

$$f_i(T) = (\exp([(p^2 + m_i^{*2})^{1/2} - \mu_i^{*}]/T) + 1)^{-1},$$
(12)

$$\bar{f}_i(T) = (\exp([(p^2 + m_i^{*2})^{1/2} + \mu_i^*]/T) + 1)^{-1}.$$
(13)

Note that for baryons we use, instead of masses m_i and chemical potentials μ_i , "effective" masses m_i^* and chemical potentials μ_i^* given by:

$$m_i^* = m_i - x_{\sigma i}(g_\sigma \sigma), \tag{14}$$

$$\mu_{i}^{*} = \mu_{i} - x_{\omega i} \left(\frac{g_{\omega}}{m_{\omega}}\right)^{2} \rho_{B}^{'} - x_{\rho i} I_{3i} \left(\frac{g_{\rho}}{m_{\rho}}\right)^{2} \rho_{I_{3}}^{'}.$$
(15)

The hadronic phase is assumed to be charge neutral and in chemical equilibrium under weak interactions. Electric charge neutrality states:

$$n_p + n_{\Sigma^+} - n_{\Sigma^-} - n_{\Xi^-} - n_e = 0.$$
⁽¹⁶⁾

Chemical weak equilibrium in the presence of trapped electron neutrinos implies that the chemical potential μ_i of each baryon in the hadronic phase is given by:

$$\mu_i = q_B \mu_n - q_e (\mu_e - \mu_{\nu_e}), \tag{17}$$

where q_B is its baryon charge and q_e is its electric charge. For simplicity we are assuming that muon and tau neutrinos are not present in the system, and their chemical potentials are set to zero.

The values of the five constants of the model are determined by the properties of nuclear matter. Three of them determine the nucleon couplings to the scalar, vector and vector-isovector mesons g_{σ}/m_{σ} , g_{ω}/m_{ω} , g_{ρ}/m_{ρ} , and the other two determine the scalar self interactions b and c. Moreover, we consider that all hyperons in the octet have the same coupling as the Λ , and that the coupling of the Λ is 90 % of that of the nucleons. Therefore, we have that $x_{\sigma B}$, $x_{\omega B}$ and $x_{\rho B}$ are equal to 1 for the nucleons and 0.9 for hyperons. In this paper we use the parametrization labelled as GM4 in [13] with the following values: $(g_{\sigma}/m_{\sigma})^2 = 11.79 \text{ fm}^2$, $(g_{\omega}/m_{\omega})^2 = 7.149 \text{ fm}^2$, $(g_{\rho}/m_{\rho})^2 = 4.411 \text{ fm}^2$, b = 0.002947, c = -0.001070. With this parametrization the EoS is stiff and gives a maximum mass of 2.0 M_{\odot} for compact stars.

All the above equations can be solved numerically by specifying three thermodynamic quantities, e.g. the temperature T, the mass-energy density ρ^H and the chemical potential of electron neutrinos in the hadronic phase $\mu^H_{\nu_e}$.

3. Quark matter

3.1. Formalism for quark matter in bulk

The quark phase is composed by u, d, and s quarks, electrons, electron neutrinos and the corresponding antiparticles. We describe this phase using the MIT bag model at finite temperature with zero strong coupling constant, $m_{u,d} = 0$ and strange quark mass $m_s = 150$ MeV. The total thermodynamic potential for the quark matter phase can be written as

$$\Omega_Q = \sum_{c,f} \Omega_{cf} + \sum_L \Omega_L + B, \tag{18}$$

where f = u, d, s is the flavor index, c = r, g, b is the color index and L stands for the leptons. The contribution for free unpaired quarks is given by

$$\Omega_{cf} = -\frac{\gamma T}{2\pi^2} \int_0^\infty k^2 \ln\left[1 + e^{-\left(\frac{E_{cf} - \mu_{cf}}{T}\right)}\right] dk,$$
(19)

being $E_{cf} = \sqrt{k^2 + m_{cf}^2}$ the particle energy, and μ_{cf} the chemical potential. In the case of paired quarks we consider [20]

$$\Omega_{cf} = -\frac{\gamma T}{2\pi^2} \int_0^\infty k^2 \ln\left[1 + e^{-\frac{\varepsilon_{cf}}{T}}\right] dk,$$
(20)

where $\varepsilon_{cf} = \pm \sqrt{(E_{cf} - \mu_{cf})^2 + \Delta^2}$ is the single-particle energy dispersion relation when it acquires an energy gap Δ . Note that, for particles, we can obtain Eq. (19) from Eq. (20) in the limit $\Delta = 0$, by taking the minus sign in the dispersion relation for $E_{cf} < \mu_{cf}$ and the plus sign when $E_{cf} > \mu_{cf}$ (see e.g. [20]).

The gap equations for a color-superconducting condensate with total spin J = 0 have been derived perturbatively in dense QCD [21]. To leading order in weak coupling, the temperature dependence of the condensate is identical to that in BCS-like theories

[21]. Then, we consider the following temperature dependence for the gap parameter in Eq. (20)

$$\Delta(T) = \Delta_0 \sqrt{1 - \left(\frac{T}{T_c}\right)^2},\tag{21}$$

where the critical temperature is $T_c = 0.57\Delta_0$ [21].

Each lepton species contributes with a term of the form

$$\Omega_L = -\frac{\gamma T}{2\pi^2} \int_0^\infty k^2 \ln\left[1 + e^{-\left(\frac{E_L - \mu_L}{T}\right)}\right] dk,$$
(22)

with $L = e^-, e^+, \nu_e, \bar{\nu}_e$ and $E_L = \sqrt{k^2 + m_L^2}$. The degeneracy factor is $\gamma = 2, 2, 1$ for quarks, electrons and neutrinos, respectively. In all cases, the antiparticles contribution is obtained considering $\bar{\mu} = -\mu$.

In the present model, the quantities B, m_s and Δ_0 are free parameters. According to their values, the energy per baryon of three flavor deconfined matter (composed of quarks u, d and s) at zero pressure and temperature can be higher or lower than the mass of the neutron m_n . This condition defines the so called stability windows [22, 23], which are the regions in the $m_s - B$ parameter space where quark matter is self-bound, i.e. it is the true ground state of strongly interacting matter. In this paper we use $B = 100 \text{ MeV} / \text{fm}^3$ corresponding to absolutely stable quark matter and $B[\text{MeV/fm}^3] = 160,353$ corresponding to quark matter allowed only at high pressures. The case $B = 353 \text{ MeV/fm}^3$ leads to an equation of state rather similar to set 1 of the NJL model used in Refs. [3, 13].

The here-considered just deconfined phase is out of chemical equilibrium with respect to weak interactions. As we will see in the next section, the chemical potentials μ_{cf} , μ_e and μ_{ν_e} are related among each other through flavour conservation, color neutrality and pairing conditions.

3.2. Finite size effects

In order to study the formation of finite size droplets of quark matter we use the multiple reflection expansion (MRE) formalism [13, 14, 15, 16, 17]. For a finite spherical droplet, the modified density of states is given by

$$\rho_{MRE}(k, m_f, R) = 1 + \frac{6\pi^2}{kR} f_S + \frac{12\pi^2}{(kR)^2} f_C$$
(23)

with

$$f_S = -\frac{1}{8\pi} \left[1 - \frac{2}{\pi} \arctan\left(\frac{k}{m_f}\right) \right],\tag{24}$$

$$f_C = \frac{1}{12\pi^2} \left[1 - \frac{3k}{2m_f} \left(\frac{\pi}{2} - \arctan\left(\frac{k}{m_f}\right) \right) \right]. \tag{25}$$

The f_S and f_C terms correspond to the contributions of surface and curvature, respectively, and the drop radius is given by R. As in [13], we use the Madsen ansatz [15] to take into account the finite quark mass contributions.

Nucleation rate of color superconducting droplets in protoneutron stars

The MRE formalism is included in the equation of state by means of the following replacement in the thermodynamic integrals

$$\int_0^\infty d^3k \to \int_{\Lambda_{IR}}^\infty d^3k \quad \rho_{MRE}.$$
(26)

According to Ref. [16, 17], the density of states for massive quarks is reduced if compared with the bulk density, leading to a negative density of states for a range of small momentum. In order to avoid this nonphysical effect one can introduce an infrared cutoff Λ_{IR} in momentum space k [16, 17]. For calculating the value of Λ_{IR} , we need to solve the equation $\rho_{MRE} = 0$ with respect to the momentum k and take the larger root as the IR cutoff. Then, this cutoff depends as well on the radius of the spherical drop and the quark mass.

Performing the above replacement into Eq. (19), the thermodynamic potential for the quark matter phase reads

$$\Omega_Q^{MRE} = -P^Q V^Q + \sigma A + \zeta C \tag{27}$$

Here, $A = 4\pi R^2$ is the spherical drop area, $C = 8\pi R$ the curvature and $V^Q = \frac{4}{3}\pi R^3$ the volume. The pressure P^Q is given by

$$P^{Q} \equiv -\frac{\partial \Omega_{Q}^{MRE}}{\partial V^{Q}}\Big|_{T,\mu,A,C} , \qquad (28)$$

the surface tension is

$$\sigma \equiv \frac{\partial \Omega_Q^{MRE}}{\partial A} \Big|_{T,\mu,V^Q,C}$$
(29)

and the curvature energy density is obtained as follows

$$\zeta \equiv \frac{\partial \Omega_Q^{MRE}}{\partial C} \Big|_{T,\mu,A,V^Q} \,. \tag{30}$$

4. Nucleation of quark droplets in hadronic matter

To calculate the conditions for the transition we assume thermal, chemical and mechanical equilibrium between the quark droplet and its hadronic environment. Thermal and chemical equilibrium means that the temperature T and the Gibbs free energy per baryon g are equal in both the hadronic (H) and the quark matter (Q) phases:

$$T^H = T^Q \equiv T, \tag{31}$$

$$g^{H}(T,\rho^{H},\mu_{\nu_{e}}^{H}) = g^{Q}(T,\{\mu_{fc}\},\mu_{e}^{Q},\mu_{\nu_{e}}^{Q}).$$
(32)

To obtain the condition for mechanical equilibrium we write the total thermodynamic potential for the combination of a just nucleated quark matter drop immersed in a homogeneous hadronic environment: $\Omega = \Omega_H + \Omega_Q^{MRE}$, where $\Omega_H = -P^H V^H$ for the hadronic phase. The condition for mechanical equilibrium is obtained from $\partial\Omega/\partial R = 0$

Nucleation rate of color superconducting droplets in protoneutron stars

and reads [13, 24]:

$$P^{Q}(T, \{\mu_{fc}\}, \mu_{e}^{Q}, \mu_{\nu_{e}}^{Q}) - P^{H}(T, \rho^{H}, \mu_{\nu_{e}}^{H}) = \frac{2}{R}\sigma(T, \{\mu_{fc}\}, \mu_{e}^{Q}, \mu_{\nu_{e}}^{Q}) + \frac{2}{R^{2}}\zeta(T, \{\mu_{fc}\}, \mu_{e}^{Q}, \mu_{\nu_{e}}^{Q}).$$
(33)

On the other hand, deconfinement is driven by strong interactions and therefore quark and lepton flavours must be conserved during the deconfinement transition [6, 7, 8, 9, 10, 11]. When a small quark-matter drop is nucleated at the core of a compact star, the abundances of all particle species inside it must be *initially* the same as in the hadronic matter from which it has been originated. Thus we have

$$Y_f^H(T, \rho^H, \mu_{\nu_e}^H) = Y_f^Q(T, \{\mu_{fc}\}, \mu_e^Q, \mu_{\nu_e}^Q),$$
(34)

with $f = u, d, s, e, \nu_e$, being $Y_f^H \equiv n_f^H/n_B^H$ and $Y_f^Q \equiv n_f^Q/n_B^Q$ the abundances of each particle species in the hadronic and quark phase respectively. Notice that, since the hadronic phase is assumed to be electrically neutral, flavor conservation ensures automatically the charge neutrality of the just deconfined quark phase. As a consequence of Eq. (34), in the present work, the just deconfined phase is out of β equilibrium.

Additionally, the deconfined phase must be locally colorless, i.e. it must be composed by an equal number or *red*, *green* and *blue* quarks:

$$n_r(T, \{\mu_{fr}\}) = n_g(T, \{\mu_{fg}\}), \tag{35}$$

$$n_r(T, \{\mu_{fr}\}) = n_b(T, \{\mu_{fb}\}).$$
(36)

Finally, it has been shown that when color superconductivity is included together with flavor conservation and color neutrality, the most likely configuration of the just deconfined phase is 2SC provided the pairing gap is large enough [7]. Thus, in order to allow for pairing between quarks d_r with u_g and between quarks u_r with d_g we impose that:

$$n_{ur}(T,\mu_{ur}) = n_{dg}(T,\mu_{dg}),$$
(37)

$$n_{dr}(T,\mu_{dr}) = n_{ug}(T,\mu_{ug}).$$
 (38)

Equations (31-38) together with the assumption that $\mu_{sr} = \mu_{sg} = \mu_{sb}$ allow to determine the transition density for given values of the droplet radius, the temperature and the chemical potential of the neutrinos in the hadronic phase.

The theory of homogeneous nucleation predicts a rate of nucleation of a droplet of radius R as given by [15, 24]

$$\Gamma \approx T^4 e^{-\Delta\Omega/T},\tag{39}$$

where $\Delta\Omega$, the free energy involved in the formation of the droplet, is given by

$$\Delta\Omega = -\frac{4}{3}\pi R^3 (P^Q - P^H) + 4\pi R^2 \sigma + 8\pi R\zeta.$$
(40)

The prefactor T^4 is included in Eq. (39) on dimensional grounds because the nucleation rate is largely dominated by the exponential [9, 13, 25, 26], i.e. we always have $\log_{10} \Gamma \approx \log_{10}(\text{prefactor}) - \Delta \Omega / [T \ln(10)]$ with the second term much larger than

the first. A more elaborate statistical prefactor has been developed in the literature [27]. However, the determination of such prefactor involves the specification of transport coefficients such as the thermal conductivity, and the shear and bulk viscosities, which are not well known for ultradense matter (see Refs. [1, 27] for more details). We have checked that the prefactor given in Ref. [1] is in fact very different from the T^4 factor, but it is not dominant with respect to the exponential for the conditions encountered in our calculations. Thus, our results are not significantly affected by the choice in Eq. (39). The nucleation time τ is the typical time needed to nucleate a droplet of radius R and is given by $\tau = (\frac{4}{3}\pi R^3 \Gamma)^{-1}$.

5. Results

In Fig. 1 we show the mass-energy density and the temperature at which the conversion of a portion of hadronic matter into a quark droplet is energetically favourable. By comparing left and right panels, we can see that curves with $\mu_{\nu_e}^H = 200$ MeV are displaced to the right with respect to the same curves for $\mu_{\nu_e}^H = 0$ MeV. In other words, the trapped neutrinos push the transition density to higher values, i.e. the trapped neutrinos tend to inhibit the transition, although the effect is not very large. This behaviour is also reported in Ref. [8]. Another interesting feature of the curves shown in Fig. 1 is that for $T < T_c \approx 57$ MeV there is a significant decrease of the transition density, which is associated with the appearance of color superconductivity below T_c . This results are in agreement with similar calculations that employ the Nambu-Jona-Lasinio model for quark matter [13]. As expected, we found that the transition density increases when the drop radius decreases, as a consequence of the larger contribution of the surface and curvature terms in Eq. (33).

The behaviour of the transition density with the gap parameter Δ_0 is shown in Fig. 2 for different values of $\mu_{\nu_e}^H$, T and B. Notice that the transition density is a decreasing function of the gap parameter Δ_0 . The effect is strong, e.g. the transition density for $\Delta_0 \sim 100$ MeV is much smaller than for $\Delta_0 = 0$ MeV. For sufficiently small Δ_0 the transition density has constant values. This is because this part of the curve corresponds to temperatures that are larger than the critical temperature $T_c = 0.57\Delta_0$, and therefore the pairing gap $\Delta(T)$ is zero.

As can be seen in Fig. 3, we obtain $\sigma \leq 18 \text{ MeV fm}^{-2}$ and $\zeta \sim 4 - 12 \text{ MeV fm}^{-1}$ which are ordinarily an order of magnitude smaller than the values obtained within the Nambu-Jona-Lasinio model [13]. Our values for σ are also smaller than the constant value $\sigma = 30 \text{ MeV fm}^{-2}$ assumed in Ref. [1].

In Figs. 4 and 5 we present the results for the nucleation rate given by Eq. (39). From Fig. 4 we see that there are large variations in the value of $\log_{10}(\Gamma[\text{cm}^{-3}\text{s}^{-1}])$ for different values of B, but the qualitative behaviour is nearly the same in all cases: (i) the nucleation rate increases hugely when the temperature falls from 61 MeV to 1 MeV, and (ii) the nucleation of droplets larger than some value R^* are strongly suppressed (typically $R^* \sim 100 - 200$ fm). On the contrary, droplets with $R \leq R^*$ have a huge

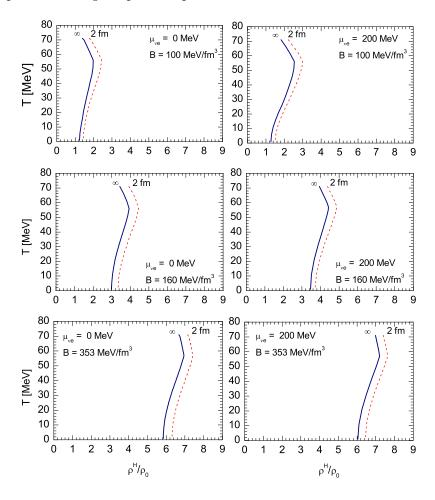


Figure 1. Mass-energy density and temperature of hadronic matter at which deconfinement is energetically favoured for $R = \infty$ and R = 2 fm. The deconfinement density for finite size drops is larger than for the bulk case due to surface tension and curvature energy. We have calculated the transition density for several radii and found that for $R \sim 100 - 200$ fm the curves are almost coincident with the case $R = \infty$. The density is given in units of the nuclear saturation density ρ_0 . We use $\Delta_0 = 100$ MeV and B [MeV/fm³] = 100, 160 and 353. We considered different chemical potentials for trapped electron neutrinos in hadron matter but for simplicity we show only the results for $\mu_{\nu_e}^{\mu}$ [MeV] = 0 and 200.

nucleation rate at low enough T, and in practice should nucleate instantaneously when the bulk transition density is attained at the core of a protoneutron star. In Fig. 5 we show that the main conclusions obtained from Fig. 4 are valid for different values of Δ_0 . Specifically, we notice on the right panel that $\log_{10} \Gamma$ is a large negative number for radii above R^* . On the left panel, we see that $\log_{10} \Gamma$ is a large positive number for radii below R^* , with the possible exception of some very small drops with $R \leq 10$ fm.

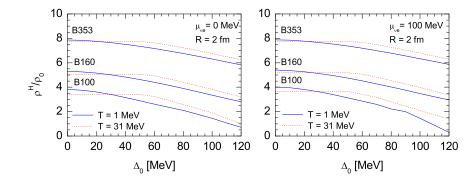


Figure 2. Mass-energy density at which deconfinement is energetically favoured as a function of the parameter Δ_0 . There is a strong decrease of the transition density ρ^H/ρ_0 for large enough Δ_0 .

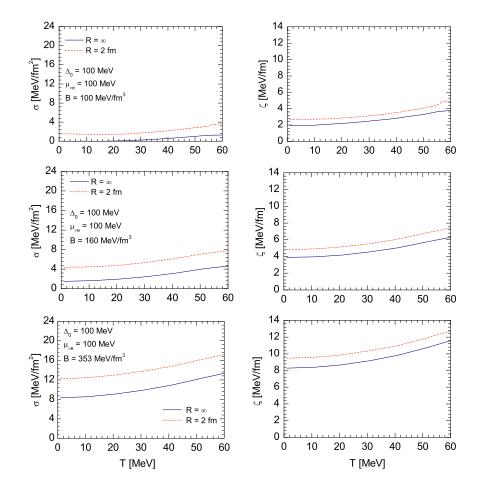


Figure 3. Surface tension σ and curvature energy ζ for droplets with R = 2 fm and $R = \infty$. The curves were calculated using the set of values of the thermodynamic variables that arise from Eqs. (31–38), i.e. the same set of values that led to Fig. 1.

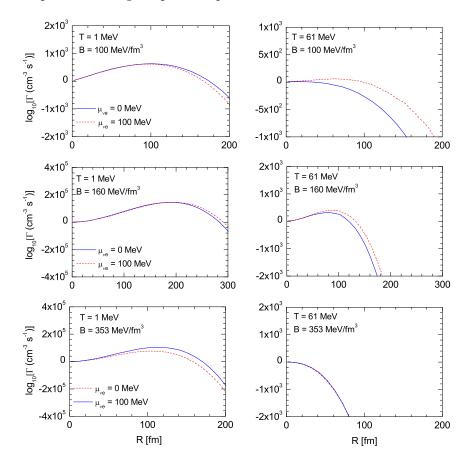


Figure 4. Nucleation rate of droplets as a function of their radii, for $\Delta_0 = 100$ MeV, B [MeV/fm³] = 100, 160, 353, $\mu_{\nu_e}^H$ [MeV] = 0, 100 and T [MeV] = 1, 61.

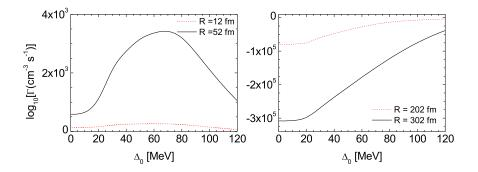


Figure 5. Nucleation rate of droplets as a function of Δ_0 for B [MeV/fm³] = 160, $\mu_{\nu_e}^H$ [MeV] = 100 and T [MeV] = 11.

6. Summary and Conclusions

In the present work we analyse the nucleation of quark droplets inside a protoneutron star focusing our analysis in the color superconductivity, trapped neutrinos, and finite size effects. To describe strongly interacting matter we consider a different model for each phase. For the hadronic phase we use the Walecka model including the baryonic octet, electrons and electron neutrinos in equilibrium under weak interactions. The justdeconfined quark matter is described using the MIT bag model (considering u, d and sflavours, electrons and electron neutrinos). To determine the energy density at which the deconfinement occurs we assume a first order phase transition, we impose flavour conservation during the transition, and we consider the deconfined phase to be in the energetically favoured 2SC state. The effects of finite size of the nucleated droplet are included through the MRE formalism, i.e. the surface tension and the curvature energy are not treated as free parameters but are calculated self-consistently as a function of the thermodynamic state of the system.

Firstly, we determine the transition density for given values of the droplet radius, the gap parameter Δ_0 , the temperature and the chemical potential of the neutrinos in the hadronic phase (see Figs. 1 and 2). Due to the effect of color superconductivity, there is a significant decrease of the transition density at low temperatures. In most cases, our values for the surface tension (see Fig. 3) turn out to be a factor $\sim 2 - 10$ smaller that the constant value assumed in Ref. [1] within the MIT bag model and between one and two orders of magnitude smaller than the value calculated in [13] using the MRE together with the NJL model. Secondly, we calculate the nucleation rate of quark droplets as a function of their radii for different temperatures, pairing gaps Δ_0 , and trapped neutrino abundances (see Figs. 4 and 5). Large droplets have a low transition density because surface and curvature effects tend to be small; but at the same time, their nucleation probability is suppressed because there is a large free energy involved in their formation (due to their large volume). As a consequence, the nucleation rate Γ is negligible for droplets larger than $R^* \sim 100 - 200$ fm. We also show that Γ is huge for most radii below R^* provided that the temperature is low enough.

All these results are in qualitative agreement with previous calculations obtained within the frame of the Nambu-Jona-Lasinio model [13]. Quantitatively, the here obtained nucleation rate is very different to the one obtained within the NJL model; nonetheless, both are negligible above some radius R^* and huge below it. Moreover, in spite of the large differences in σ , ζ and Γ for the MIT and the NJL models, the radius R^* is within the same order of magnitude in both cases (some hundreds of fm). Since the transition density for $R \sim 100 - 200$ fm is almost coincident with the bulk transition density and the nucleation rate of such droplets is huge, the deconfinement transition should be triggered instantaneously when a density slightly larger than the bulk transition density shown in Fig. 1 is reached at some layer of a PNS. Since color superconductivity lowers the transition density at low temperatures, the transition is likely to occur after significant cooling in a massive enough protoneutron star.

Acknowledgements

T. A. S. do Carmo acknowledges the financial support received from CAPES. G. Lugones acknowledges the financial support received from FAPESP.

References

- [1] I. Bombaci, D. Logoteta, P. K. Panda, C. Providencia, I. Vidana, Phys. Lett. B 680, 448 (2009).
- [2] B. W. Mintz, E. S. Fraga, G. Pagliara, J. Schaffner-Bielich, Phys. Rev. D 81, 123012 (2010).
- [3] G. Lugones, T. A. S. do Carmo, A. G. Grunfeld and N. N. Scoccola, Phys. Rev. D, 81, 085012 (2010).
- [4] G. Lugones, A.G. Grunfeld, N. N. Scoccola and C. Villavicencio, Phys. Rev. D 80, 045017 (2009).
- [5] M. Hempel, G. Pagliara, J. Schaffner-Bielich, Phys. Rev. D 80, 125014 (2009).
- [6] K. Iida and K. Sato, Prog. Theor. Phys. 98, 277 (1997).
- [7] G. Lugones and I. Bombaci, Phys. Rev. D 72, 065021 (2005).
- [8] G. Lugones and O. G. Benvenuto, Phys. Rev. D 58, 083001 (1998); O. G. Benvenuto and G. Lugones, MNRAS 304, L25 (1999).
- [9] M. L. Olesen and J. Madsen, Phys. Rev. D 49, 2698 (1994).
- [10] I. Bombaci, I. Parenti and I. Vidaña, Astrophys. J. 614, 314 (2004).
- [11] I. Bombaci, G. Lugones, I. Vidaña, Astron. Astrophys. 462, 1017 (2007).
- [12] G. Lugones, O. G. Benvenuto, and H. Vucetich, Phys. Rev. D 50, 6100 (1994).
- [13] G. Lugones and A. G. Grunfeld, Phys. Rev. D 84, 085003 (2011).
- [14] R. Balian and C. Bloch, Annals of Physics 60, 401 (1970).
- [15] J. Madsen, Phys. Rev. D 50, 3328 (1994).
- [16] O. Kiriyama and A. Hosaka, Phys. Rev. D 67, 085010 (2003).
- [17] O. Kiriyama, Phys. Rev. D 72, 054009 (2005).
- [18] Nicotra O.E. et al., Phys. Rev. D 74, 123001 (2006); Burgio G.F. et al., Phys. Rev. D 77, 085022 (2008); Yasutake N. et al., Phys. Atom. Nucl. 74, 1534 (2011); Chen H. et al., Phys. Rev. D 86, 045006 (2012).
- [19] N. K. Glendenning and S. A. Moszkowski, Phys. Rev. Lett. 67, 2414 (1991).
- [20] A. Schmitt, Dense Matter in Compact Stars: A Pedagogical Introduction, Lect. Notes Phys. 811 (Springer, Berlin Heidelberg 2010).
- [21] R. D. Pisarski and D. H. Rischke, Phys. Rev. D, 61, 074017 (1999).
- [22] E. Farhi and R. L. Jaffe, Phys. Rev. D, **30**, 2379 (1984).
- [23] G. Lugones and J. E. Horvath, Phys. Rev. D 66, 074017 (2002).
- [24] L. D. Landau and E. M. Lifshitz, Statistical Physics (Butterworth-Heinemann, Oxford, 1980), 3rd ed., Vol. 5.
- [25] J.E. Horvath, O.G. Benvenuto, H. Vucetich, Phys. Rev. D 45, 3865 (1992).
- [26] J.E. Horvath, Phys. Rev. D 49, 5590 (1994).
- [27] J. S. Langer, Phys. Rev. Lett. 21, 973 (1968); J. S. Langer, Ann. Phys. (N.Y.) 54, 258 (1969); J. S. Langer, L. A. Turski, Phys. Rev. A 8, 3230 (1973); L. A. Turski, J.S. Langer, Phys. Rev. A 22, 2189 (1980); L. Csernai, J. I. Kapusta, Phys. Rev. D 46, 1379 (1992); R. Venugopalan, A. P. Vischer, Phys. Rev. E 49, 5849 (1994).