Relationship-aware sequential pattern mining

Nabil Stendardo *

Alexandros Kalousis[†]

Abstract

Relationship-aware sequential pattern mining is the problem of mining frequent patterns in sequences in which the events of a sequence are mutually related by one or more concepts from some respective hierarchical taxonomies, based on the type of the events. Additionally events themselves are also described with a certain number of taxonomical concepts. We present RaSP an algorithm that is able to mine relationship-aware patterns over such sequences; RaSP follows a two stage approach. In the first stage it mines for frequent type patterns and *all* their occurrences within the different sequences. In the second stage it performs hierarchical mining where for each frequent type pattern and its occurrences it mines for more specific frequent patterns in the lower levels of the taxonomies. We test RaSP on a real world medical application, that provided the inspiration for its development, in which we mine for frequent patterns of medical behavior in the antibiotic treatment of microbes and show that it has a very good computational performance given the complexity of the relationship-aware sequential pattern mining problem.

Keywords: Sequential pattern mining; relations; taxonomies.

1 Introduction

Frequent pattern mining is one of the most popular paradigms in data mining. One of the most well studied problem is that of frequent itemset mining in which we mine for sets of items that appear often together, [5, 4, 12]. To address the huge number of patterns that these methods generate, different formulations of the itemset mining problem have been proposed such as mining for closed or maximal frequent patterns [13, 9]. Other forms of frequent pattern mining include mining for frequent sequences in which item order is important, mining in the presence of item taxonomies where the items are described in terms of concept hierarchies, e.g. GSP [15, 16]. In this paper we will focus on sequential pattern mining in the presence of taxonomies where in addition the items—events— within a sequence are related. In standard frequent sequence mining with taxonomies there can be a considerable loss of information in the abstract patterns, namely how items relate. For example, a frequent market basket pattern which states that many people buy some product A and then buy a second product B one week later, where A and B are abstract concepts from the same taxonomy node, is not particularly informative. However we know much more if we do know that A == B, i.e. these persons buy the same product again regardless of which product is it in the base level. The type of relationships between events that we will introduce and mine over do not limit to equality/difference relationships but they can be general discrete multi-value relationships, possibly multilevel described also by taxonomies of concepts. We present a novel algorithm RaSP that is able to mine for relationship-aware sequential patterns in the presence of taxonomies describing the events and their relationships. The algorithm has two stages in the first stage we mine for frequent patterns of types and *all* their occurences within each sequence of some database of sequences. In the second stage we refine these type patterns using the taxonomical information of the events and relationships. The rest of the paper is structured as follows: in section 2 we give a description of the relationship-aware sequences over which we will be mining and define the problem of relationship-aware sequential pattern mining; in section 3 we describe our mining algorithm, and discuss its computational complexity in section 4; in section 5 we explore the comportment of our algorithm on a medical problem in which we look for patterns of medical behavior; in section 6 we discuss the related work and we conclude in section 7.

2 Formal Definition

A sequence Σ is an ordered list of Σ_i elements which we denote as $\Sigma = \langle \Sigma_1 \Sigma_2 \dots \Sigma_n \rangle$. An element, Σ_i , can be of two kinds either an *event* e_i or a transaction separator denoted by ";" which denote a passing of time. Thus an example of a Σ sequence would be:

(2.1) $\boldsymbol{\Sigma} = \langle e_1 e_2 \dots e_k; e_{k+2} \dots; \dots e_n \rangle$

By $\Sigma^{(e)}$ we denote the sequence that consists only of the events of Σ , i.e. no transaction separators. The operator $|\Sigma|$ denotes the length of the sequence, i.e. the number of events in Σ plus the number of transaction

^{*}University of Geneva

[†]University of Geneva

operators; the *i*th symbol of the sequence is given by Σ_i . Similarly the operator $|\Sigma^{(e)}|$ gives the number of events of the Σ sequence and we can retrieve its *i*th event by $\Sigma_i^{(e)}$. Additionally we define the function $E(\Sigma, i)$ which returns the index of the *i*th event in the Σ sequence, i.e. $\Sigma_{E(\Sigma,i)} = \Sigma_i^{(e)}$, note that *i* and $E(\Sigma, i)$ in general are not the same due to the presence of transaction separators in the sequence.

An event e has some event type t, t = T(e). Each event type t has an associated array of taxonomies $\mathbf{X}_t = [X_{t_1}, \ldots, X_{t_k}]$ that we call the event type schema. A taxonomy X is a directed tree representing is-arelationships defined over the set of concepts $\mathcal{C}(X)$ that are the nodes of the tree. A directed edge from a concept c_i to a concept c_i denotes that c_i is a generalization of c_i . We say that concept c_i subsumes c_i , denoted by $c_i \models c_i$, if there is a directed path in the tree starting from c_i and arriving at c_j . Additionally for every pair of event types, t_i, t_j , we have a symmetric relationship which has a *relationship type* $\rho_{t_i t_j}$. Similarly to the event types any relationship type is associated with a array of taxonomies $\mathbf{X}_{\rho_{t_i t_j}} = [X_{\rho_{t_i t_j}}, \dots, X_{\rho_{t_i t_j}}]$ that we call the *relationship type schema*. Note that that event type schemas and relationship type schemas can be empty. If the length of the relational type schema is zero for all relationship types we are in the framework of frequent sequential pattern mining in the presence of taxonomies, e.g. GSP, if in addition the event types have a zero length event type schema then we are in the standard frequent sequential pattern mining framework. It is possible to include also n-ary relations however for simplicity we omit that.

An event e of type t has an associated *event*concepts array $\mathbf{c}(e) = [c_1, c_2, \dots c_k]$, of the same length as the taxonomies array of its type, where $c_i \in \mathcal{C}(X_{t_i})$; note here that events of the same type can be associated to concepts that are found on different abstraction levels of the respective ontologies. Similarly for every pair of events, e_k, e_l , in some sequence, with corresponding event types t_i and t_j which define the respective relationship type $\rho_{t_i t_i}$, we have an associated *relationship*concepts array $\mathbf{r}(e_k, e_l) = [r_1, r_2, \dots, r_d]$, of the same length as the relationship type schema of $\rho_{t_i t_i}$, where $r_i \in \mathcal{C}(X_{\rho_{t_i t_i}})$. The subsumption operator is also defined for arrays of concepts provided that these have the same length and their kth elements belong to the same ontology X_k . For any two concept arrays $\mathbf{c}_i, \mathbf{c}_j$, we will say that $\mathbf{c}_i \models \mathbf{c}_j$ if $\forall k, c_{i_k} \models c_{j_k}$. The sequences that we will be considering in this paper will be *relationship*aware sequences that are fully described by the events they contain and the relationships between these events as discussed above.

A *transaction* is the sequence of events betweem

two consecutive transaction separators of a Σ sequence, or the complete sequence from the beggining of Σ to the first transaction separator. Events in a transaction are assumed to be different. They are sorted first by the lexicographical order of their respective types, and then, in case of type equality, by their concept arrays according to the first different concept. The concept order is given by a pre- or post-order depth first traversal of the respective taxonomy. This ensures that two semantically identical transactions have the same transcription. We assume that no empty transactions exist.

We will define a number of sequence representations that will be used by our algorithm. We will construct the type-and-concept-aware representation, Σ_a , of a sequence Σ in a manner that will contain for each of its events, $e_k \in \Sigma$, their type, $T(e_k)$, and event concept arrays, $\mathbf{c}(e_k)$, and for each pair of its events, e_k, e_l , their respective relationship concept arrays, $\mathbf{r}(e_k, e_l)$. Since relationships are symmetric we only need to include one of the two $\mathbf{r}(e_k, e_l)$, $\mathbf{r}(e_k, e_l)$, relationship concept arrays in the concept aware representation. We will include these $\mathbf{r}(e_k, e_l)$ for which l < k, i.e. we will describe the relationships of every event only to its preceding events, and for each k we will order the $\mathbf{r}(e_k, e_l)$ in ascending order from l = 1 to l = k - 1. Thus the representation of each event e_k in a sequence will now be a complex structure of the form

$$\bar{e_k} = [T(e_k), \mathbf{c}(e_k), \mathbf{r}(e_k, e_1), \mathbf{r}(e_k, e_2), \dots, \mathbf{r}(e_k, e_{k-1})]$$

in which the first element gives the type of the event, the second is the concept array of the event, and the remaining ones are the different relationship concept array of this event with all its previous ones in the sequence. The type-and-concept-aware representation of the example sequence given in eq 2.1 will be: $\Sigma_a = \langle \bar{e_1}\bar{e_2}\ldots\bar{e_k};e_{\bar{k}+1}\ldots;\ldots\bar{e_n}\rangle$. In addition to the typeand-concept-aware representation of a sequence we will also define its *type-aware* and *concept-aware* representations. The former will be the sequence that only contains the type information of the events and the latter the sequence constructed from the concatenation of the elements of the events' event-concepts and relationshipconcepts arrays. For the example sequence given in eq 2.1 the type-aware representation will be:

$$\boldsymbol{\Sigma}_{ta} = \langle T(e_1)T(e_2)\dots T(e_k); T(e_{k+1})\dots; \dots T(e_n) \rangle$$

and the concept-aware:

$$\begin{split} \boldsymbol{\Sigma}_{ca} &= \langle \hat{\mathbf{c}}(e_1) \hat{\mathbf{c}}(e_2) \hat{\mathbf{r}}(e_2, e_1) \dots \hat{\mathbf{c}}(e_k) \hat{\mathbf{r}}(e_k, e_1) \dots \hat{\mathbf{r}}(e_k, e_{k-1}) \\ & \hat{\mathbf{c}}(e_{k+1}) \hat{\mathbf{r}}(e_k, e_1) \dots \hat{\mathbf{r}}(e_k, e_k) \\ & \dots \hat{\mathbf{c}}(e_n) \hat{\mathbf{r}}(e_k, e_1) \dots \hat{\mathbf{r}}(e_n, e_{n-1}) \rangle \end{split}$$

where for an array $\mathbf{v} = [v_1, v_2, \dots, v_k]$, $\hat{\mathbf{v}}$ returns the elements of \mathbf{v} in the order in which they appear in \mathbf{v} i.e. $\hat{\mathbf{v}} = v_1 v_2 \dots v_k$.

The projection of a sequence Σ to an array of indeces, \mathbf{v} , is that subsequence whose elements are the elements of the original sequence whose indeces are given by \mathbf{v} . We will denote the projection of Σ onto \mathbf{v} by $\Sigma \perp \mathbf{v}$. Obviously since a projection of a sequence is also a sequence we can have its different representations introduced previously.

A relationship-aware sequential pattern, Π , is defined in the same manner as a relational sequence with the difference that, unlike sequences, it can have identical elements within transactions. Similarly to the sequences notation $|\Pi|$ denotes the length of the pattern, i.e. number of events plus the number of transaction operators, Π_i is the *i*-th element of the pattern, $\Pi^{(e)}$ is the pattern that consists of only the events of Π , i.e. no transaction separators, $\Pi_i^{(e)}$ is its *i*th element, and $|\mathbf{\Pi}^{(e)}|$ is the number of events of the $\mathbf{\Pi}$ pattern. Moreover patterns also have the different types of representations that we presented for sequences, i.e. type-andconcept-aware, type-aware and concept-aware. Some additional comments on notation are also in order. In general we will denote arrays by bold variables, e.g. v. and the *i*th element of an array with a normal typeset, e.g. v_k ; the notation \mathbf{v}_k will be used to index arrays and not their elements. For brievity reasons we will refer to relationship-aware patterns as patterns.

A pattern Π matches to a sequence Σ if and only if there exists an events index vector $\lambda = (\lambda_1, \lambda_2, \dots, \lambda_{|\Pi^e|})$ in $\Sigma^{(e)}$, whose length is equal to the number of events in Π , and $1 \leq \lambda_i \leq |\Sigma^{(e)}|$, such that:

•
$$\forall \Pi_i^{(e)} \Rightarrow T(\Pi_i^{(e)}) == T(\Sigma_{\lambda_i}^{(e)}) \land \mathbf{c}(\Pi_i^{(e)}) \models \mathbf{c}(\Sigma_{\lambda_i}^{(e)})$$

•
$$\forall (\Pi_i^{(e)}, \Pi_j^{(e)}) \land i \neq j \Rightarrow \mathbf{r}(\Pi_i^{(e)}, \Pi_j^{(e)}) \models \mathbf{r}(\Sigma_{\lambda_i}^{(e)}, \Sigma_{\lambda_j}^{(e)})$$

• Any pair of events in $\Sigma^{(e)} \perp \lambda$ which are separated by at least one transaction separator in the Σ sequence must also be so in Π , and vice-versa, i.e. a; b does not match to ab, nor the opposite.

Note that to get the events index vector with respect to the full Σ sequence we just need to apply element-wise the function $E(\Sigma,)$ on the λ vector; we will denote this element-wise application and the resulting index vector by $E(\Sigma, \lambda)$.

Additionally we define a number of constraints on the form of the mined patterns namely a max-gap constraint, mg, and a maximum-projected-length constraint, mpl, by defining constraints on the respective indeces vectors λ . The max-gap constraint is defined as $\lambda_i - \lambda_{i+i} \leq mg$ and the maximum-projected-length constraint as $\lambda_{|\lambda|} - \lambda_1 \leq mpl$.

Given a database of sequences the support of a pattern is the number of sequences it matches. We will call an occurence of a pattern Π_l the couple $O_{l_k} = (\Sigma_{l_k}, \lambda_{l_k})$ where Σ_{l_k} is some sequence and λ_{l_k} is the event index vector of that pattern in $\Sigma_{l_k}^{(e)}$. Each pattern is associated with a set of occurences $\mathbf{O}_l = \{O_{l_k} | k = 1 \dots M\}$. The cardinality, $|\mathbf{O}_l|$, of the set of occurences is the number of occurences of the Π_l pattern. Clearly a given sequence can include multiple repetitions of the same pattern, thus it can be that for different occurences O_{l_i} and O_{l_j} of the Π_l pattern that $\Sigma_{l_i} = \Sigma_{l_j}$ in which case nevertheless the respective vector of indeces λ_{l_i} and λ_{l_j} will be different. The number of occurences of a pattern is trivially larger or equal to its support.

Given a set of relational sequences $\mathbf{S} = \{ \boldsymbol{\Sigma}_1, \boldsymbol{\Sigma}_2, \dots, \boldsymbol{\Sigma}_{|\mathbf{S}|} \}$ we will define as *Relationship-aware Sequential Pattern Mining* the discovery of all relationship-aware patterns, or a well-defined subset of them, with support in \mathbf{S} larger than some threshold θ . In the next section we will describe an algorithm, RaSP, for mining such patterns.

3 Mining for relationship-aware sequential patterns

We address the problem of mining for relationshipaware sequential patterns using a two stage algorithm. In the first stage we will mine for frequent patterns of types, i.e. we will be mining over the type-aware, Σ_{ta} , representations of the sequences. We will call such a resulting pattern a type-pattern and denote it by Π_{ta} ; we use the subscript $_{ta}$ to emphasize that these patterns are in the type-aware representation, like the sequences from which they were produced, since they are type-patterns. For each one of these patterns we will compute its associated set of occurences. Mining over the type-aware representation of the sequences gives us patterns that are defined only over the roots of the event-type and relationship-type taxonomies. To get the final refined¹ frequent patterns of each frequent type-pattern Π_{ta} in the second stage of the algorithm we retrieve for each Π_{ta} and its set of occurences all the associated sequences. Based on the conceptaware representation of these sequences we get the refined patterns by solving one frequent pattern mining problem for each frequent type-pattern. We should note here that given a specific type-pattern the associated concept-aware sequences are all of the same length. A basic difference of our approach from standard frequent

¹The refined patterns will be defined over the different levels of the taxonomies and not just their roots.

pattern mining algorithms is that we need to compute all the occurences of a given frequent type-pattern, standard pattern mining algorithms only look at the presence (typically the first) or absence of a pattern in a sequence. We need the occurences of each frequent typepattern because it is over them that we can compute the different frequent refinements of a given type-pattern. If we were limited only to the first presence of a type-pattern in a sequence we would be computing a distorted and incomplete picture of its refined patterns.

3.1 Mining for type-patterns In this stage of the algorithm we will be mining for frequent type-patterns on the sequence set **S** over the type-aware representation of the sequences. We cannot use a standard off-the-self frequent pattern mining algorithm since as just mentioned these do not discover all occurences within a sequence of a given pattern. In order to discover all of them we need to modify some frequent pattern mining algorithm. We have opted for a modification of the well known GSP algorithm, [16], because it was easier to adapt it to the requirements of our problem compared to more efficient alternatives such as PrefixSpan, [14].

The GSP algorithm is based on the Apriori property which states that if a pattern Π is frequent then all its subpatterns are also frequent. GSP works in an iterative manner it first finds all frequent patterns of length k and then given these patterns it determines all possible candidate patterns of length k+1 according to the Apriori property, *candidate generation* phase, and subsequently checks these patterns against the database to determine their frequency, *candidate checking* phase. To adapt GSP so that it also computes the set of occurences of each pattern we only need to significantly modify the candidate checking phase, the candidate generation hardly changes.

In Algorithm 1 we give a basic algorithm that finds all occurrences of a Π pattern in a Σ sequence with no transaction separators. The main functionality of the algorithm is delivered by the MGSP_SCC function. The basic idea is that given a element match, $\Pi_i = \Sigma_i$, we continue the search with $i \leftarrow i+1$ and $j \leftarrow j+1$, i.e. we account for the specific element match, but also with only j = j + 1 while keeping i unchanged, i.e. we ignore this match. If there is no match, we just increment j and continue. In Algorithm 2 we give the more evolved function, MGSP_GCC, for candidate checking and all occurrences finding for patterns and sequences that contain transaction separators which is follows the same lines as its simpler version MGSP_SCC. The utility function $next(\mathbf{Z},i)$ indicates the next element in the sequence or pattern \mathbf{Z} which is not a transaction separator.

We implemented certain optimizations to speed up the algorithm. For each type-pattern to check, as well as for each sequence in our database, we create a multiset of the elements in the form of a vector. For instance, given types a,b,c and d, the vector $m_{\mathbf{X}}$ (where **X** is a sequence or a pattern) is equal to $[\#a \in \mathbf{X}, \#b \in \mathbf{X}, \#c$ $\in \mathbf{X}, \# \mathbf{d} \in \mathbf{X}$, where " $\# x \in \mathbf{X}$ " is the number of times type x appears in the sequence or pattern \mathbf{X} . When checking type-pattern Π against sequence Σ_{ta} , we first compute the vector $m_d = m_{\Sigma} - m_{\Pi}$, and if any element is negative, we return immediately (no match). We also pass as parameter to the algorithm a local m_L vector which is initialized at the first call to m_d , and which is incremented by 1 in position i any time one advances over t_i in Π , and decremented at position *i* any time one advances over t_i in $\Sigma + ta$. If while advancing over a sequence element, that element becomes negative, we have an impossibility to find a match in the future, and we return immediately. We also store, for each candidate of length k, the sequence identifiers in which all its parent frequent patterns of length k-1 have matched, and test only those sequences.

The max-gap constraint is trivial to implement, it is a simple check and return, and so is the maximumprojected-length constraint. However one needs to be careful in defining constraints so that the Apriori property is respected. Concretely if the occurrence of a pattern of length k passes the test, all possible kcombinations of length k - 1 must also pass the test. An example of invalid constraint is: "We want at least 2 different event types in a pattern" because it cannot be satisfied at level one, but can be satisfied at higher levels.

3.2 From frequent type-patterns to frequent relational patterns At the end of the first stage of the algorithm we have a set $\mathbf{P} = \{\mathbf{\Pi}_{l_{ta}} | l = 1 \dots L\}$ of typepatterns, where each $\mathbf{\Pi}_{l_{ta}}$ type-pattern is associated with a set of occurences $\mathbf{O}_l = \{O_{l_k} = (\boldsymbol{\Sigma}_{l_k}, \boldsymbol{\lambda}_{l_k}) | k = 1 \dots M_l\}$. In the second stage of the algorithm we will define a frequent itemset mining problem for each $\mathbf{\Pi}_{l_{ta}}$ type-pattern on the basis of its associated occurence set, \mathbf{O}_l , thus we will be solving $|\mathbf{P}|$ different frequent itemset mining problems. The patterns that will be computed for each of these itemset mining problems will give rise to the final refined frequent patterns of the original typepattern.

Given an occurence O_{l_k} we define \mathbf{u}_{l_k} to be the projection of the $\Sigma_{l_k}^{(e)}$ event sequence on the events index vector $\boldsymbol{\lambda}_{l_k}$, i.e. $\mathbf{u}_{l_k} = \Sigma_{l_k}^{(e)} \perp \boldsymbol{\lambda}_{l_k}$, which is also equivalent to the $\Sigma_{l_k} \perp E(\Sigma_{l_k}, \boldsymbol{\lambda}_{l_k})$ projection in terms of the full sequence. Since all \mathbf{u}_{l_k} have been produced from the same type-pattern $\mathbf{\Pi}_{l_{t_a}}$ they all

Algorithm 1 Modified GSP Simple Candidate Checking

 $\{\Pi A \text{ pattern}\}\$

- $\{\Sigma \mbox{ The sequence within which we look for the occurence of }\Pi\}$
- $\begin{array}{l} \mathbf{O} = \emptyset \mbox{ [The set of occurences of pattern } \boldsymbol{\Pi} \mbox{ in sequence } \boldsymbol{\Sigma} \mbox{]} \end{array}$

call MGSP_SCC(Σ, Π)

function MGSP_SCC($\Sigma, \Pi, i=1, j=1, \lambda = []$)

{*i* and *j* are indeces in the Π pattern and Σ sequence respectively; λ is the index vector of the Π pattern in the Σ sequence.} if i > | Π | then

 $\mathbf{O} = \mathbf{O} \cup \mathbf{O}\{(\boldsymbol{\Sigma}, \boldsymbol{\lambda})\}$ return end if if $j > |\boldsymbol{\Sigma}|$ then return {No match} end if if $\Pi_i == \Sigma_j$ then MSGP_SCC(\boldsymbol{\Sigma}, \boldsymbol{\Pi}, i+1, j+1, [\boldsymbol{\lambda}, j]) end if MSGP_SCC(\boldsymbol{\Sigma}, \boldsymbol{\Pi}, i, j+1, \boldsymbol{\lambda})

have the same number of elements which is equal to the number of events in $\mathbf{\Pi}_{l_{ta}}$, i.e. $|\mathbf{\Pi}_{l}^{(e)}|$. We will denote with $\mathbf{u}_{l_{kca}}$ the concept-aware representation of \mathbf{u}_{l_k} . Remember that the concept-aware representation contains both the event and relationship concepts. Let c_j be the *j*th element (concept) of $\mathbf{u}_{l_{k_{ca}}}$. Since c_j is a concept it is associated with some ontology X and we denote by $A(c_i, X)$ the set that contains all its ancestors in its taxonomy, including itself if not the root but excluding the root. We denote by $\Gamma_{l_{k_{caj}}} = \{(a, j) | a \in$ $A(c_j, X)$ the set that describes for the projection sequence $\mathbf{u}_{l_{k_{ca}}}$ which are the ancestor concepts of the concept c_i that appears in its *j*th position coupled with their position information j. We define the *concept*position set, $\Gamma_{l_{k_{ca}}}$, of the projected sequence $\mathbf{u}_{l_{k_{ca}}}$ as $\Gamma_{l_{k_{ca}}} = \cup_j \Gamma_{l_{k_{ca}j}}$ that gives which taxonomies concepts appear in which positions of $\mathbf{u}_{l_{k_{ca}}}$. Subsequently we construct the Ω_l set which contains the union of the concept-position sets over all the occurrences of the O_l set, $\Omega_l = \cup_k \Gamma_{l_{k_{ca}}}$, which we index based on some lexicographical order of its items. We can think of the Ω_l set as a vocabulary that is created of all couples of the form (some ancestor concept of $c_i, j | c_i$ $\mathbf{u}_{l_{k_{ca}}}$) gathered from the projections $\mathbf{u}_{l_{k_{ca}}}$ that are produced from all occurences of the $\Pi_{l_{ta}}$ pattern. We will use this vocabulary to describe the different O_{l_k} occurences of the set of occurences \mathbf{O}_l of $\mathbf{\Pi}_{l_{ta}}$ by defining the matrix \mathbf{O}'_l : $M_l \times |\mathbf{\Omega}_l|$ whose kth row corresponds to the O_{l_k} occurrence of \mathbf{O}_l and the columns to the different elements of the Ω_l vocabulary. The (k, h) element of the \mathbf{O}'_l matrix will be one if the O_{l_k} occurence contains in its concept-position set $\Gamma_{l_{k_{ca}}}$ the (some ancestor concept of c_j, j) pair that corresponds to the *h*th element of Ω_l .

It is on the \mathbf{O}'_l matrix representation of the set of occurences \mathbf{O}_l that the frequent itemset mining will take place. We define an itemset **i** on O'_l as a vector of column indeces, i.e. $\mathbf{i} = (i_1, i_2, \dots, i_{\alpha}), \alpha \leq |\mathbf{\Omega}_l|$. It is important to note that an itemset i actually corresponds to a highly redundant refinement of the $\Pi_{l_{ta}}$ typepattern that contains events and relationships concepts from different levels of the associated taxonomies ($\Pi_{l_{ta}}$ contains only event types and implicitly relationship types; highly redundant because it includes all anscestor concepts of a concept that appears in some position j). In fact from these itemsets we will construct the final relationship-aware patterns we are mining for. We can easily get the subset of occurences, $\mathbf{O}_{l_i} \subseteq \mathbf{O}_l$, that contain a given itemset i through a column vector, μ_i , that is created by the pairwise multiplication of the columns of \mathbf{O}_l that are indexed by **i**. If $\mu_{\mathbf{i}_k} = 1$ then the O_{l_k} occurrence contains the **i** itemset. However unlike standard frequent itemset mining we do not measure the support of the *i* itemset on the occurence set Ω_l but on full set of sequences **S** since it is the support in this set that we are interested in. To do so we need one additional matrix $\mathbf{\Phi}$: $M_l \times |\mathbf{S}|$ whose rows correspond again to the occurences in Ω_l and the columns to the different sequences of \mathbf{S} , this matrix simply indicates to which sequence a given occurrence belongs (all elements of a given row are zero except that which corresponds to the sequence to which the occurrence belongs which is set to one, since each occurrence appears in exactly one sequence). So the support of the **i** itemset will be given by the number of columns (i.e. number of sequences) of the Φ matrix that have at least one common non-zero entry with the $\mu_{\rm i}$ column vector. We will call the problem of finding all i itemsets, or a well defined subset of them such as closed or maximal itemsets², whose support in \mathbf{S} is larger than some θ threshold an occurrence/itemset mining problem. It can be solved by simple adaptations of standard frequent itemset mining problems, e.g. Apriori. However frequent itemset mining algorithms that are based on properties which are not valid in our case, such as $sup(S) = sup(S \cup \{a\}) = sup(S \cup \{a\}) \Rightarrow$ $sup(S \cup \{a, b\})$, require more care in their adaptation. We used a simple adaptation of GenMax [8] (we did not

²A maximal itemset is a frequent itemset that has no super set that is frequent, i.e. all its super sets have support lower then θ ; a frequent itemset is closed if there is no super set of it with the same support.

use diffsets), which finds maximal itemsets.

Finally from the *i* itemset we will now construct the corresponding concept-aware representation, $\Pi_{l_{ca}}^{(i)}$, of the $\Pi_{l_{ta}}$ type-pattern. Remember that the itemset is a set of the form $\mathbf{i} = \{(some \ ancestor \ concept$ of $c_j, j) \mid c_j \in \mathbf{u}_{l_{k_{ca}}}, \mathbf{u}_{l_{k_{ca}}}$ derived from some O_{l_k} . The concept in the *j* position of the $\Pi_{l_{ca}}^{(i)}$ representation will be, either the taxonomy root if there exists no element in **i** which contains the j index, or it will be c if $(c, j) \in \mathbf{i}$ and there is no descendant d of c such that $(d, j) \in \mathbf{i}$, i.e. we include the most specific concept its time. Since we cannot have in some given position j two concepts which are unrelated to each other by a descendance relationship, because of the tree structure of the taxonomies and our definition of the occurence/itemset mining problem, the element in the position i will be unique. We can extend our approach to include generalization relationships that are defined over Directed Acyclic Graphs instead of treelike taxonomies in which case we would have multiple elements in the same position. One way to address this is by looking for a common ancestor of these concepts which assumes that we have a rooted DAG, yet another one would be to extend our pattern representation to allow conjunction of concepts.

From the concept-aware representation $\Pi_{l_{ca}}^{(i)}$ and its $\Pi_{l_{ta}}$ type-pattern we can have the final pattern representation $\Pi_l^{(i)}$. So finally for each type-pattern $\Pi_{l_{ta}}$ we will have a set, \mathbf{R}_l , of frequent relationshipaware patterns $\mathbf{R}_l = \{\Pi_{l_{ca}}^{(i)}|sup(\mathbf{i}) \geq \theta\}$, and the complete set, \mathbf{R} , of frequent relationship-aware patterns will be given by the union of these sets, $\mathbf{R} = \bigcup_l \mathbf{R}_l$.

4 Computational Complexity

The computational complexity of the second stage of the algorithm is determined by the GenMax algorithm that we use there and is a multiple of the number of the type-patterns that were discovered in the type-pattern mining stage. The type-pattern mining complexity, assuming we are using the modified GSP described in this paper, however, has an easily-determinable upper bound. In the case of matching a pattern of size k to a sequence of size n > k, there are at most $\binom{n}{k}$ possible occurrences to find, and so the theoretical worst-case complexity is $O\left(\binom{n}{k}k\right)$, which is much larger than the O(n) needed to determine the presence or the absence of a pattern in a sequence. However, with a max-gap constraint of g events, an upper bound on the number of occurrences becomes $(g-1)^{k-1}(n-k)$ so an upper bound in the complexity is $O\left((g-1)^{k-1}(n-k)k\right)$ instead of

Algorithm 2 Modified GSP General Candidate Checking

function MGSP_GCC($\Sigma, \Pi, i=1, j=1, \lambda = [], \lambda$ lastMatchWasTS=True,TS=";") if $i > |\Pi|$ then $\mathbf{O} = \mathbf{O} \cup \mathbf{O}\{(\boldsymbol{\Sigma}, \boldsymbol{\lambda})\}$ return end if if $j \geq |\Sigma|$ then return {No match} end if {Optional: Do check for multiset inclusion} {Optional: Do check for max-gap violation} {Optional: Do check for max-projected-length violation} def previousInSequenceIsTS= $(\Sigma_{j-1} = TS)$ def nextInPatternIsTS= $(\Pi_{i+1} = TS)$ if previousInSequenceIsTS && !lastMatchWasTS then return {Found a TS in sequence which was not in pattern.} end if if $\Pi_i = \Sigma_i$ then if nextInPatternIsTS then nextPos = positionthe item of just after the next TS in Σ if nextPos==NULL then return {No match} end if MSGP_GCC($\Sigma, \Pi, \text{next}(\Pi, i), \text{nextPos}, [\lambda, j], \text{True}$) else MSGP_GCC($\Sigma, \Pi, \text{next}(\Pi, i), \text{next}(\Sigma, j), [\lambda, j], \text{False}$) end if end if $MSGP_GCC(\Sigma,\Pi,i,j+1, \lambda,lastMatchWasTS)$

the presence-only $O(n^2)$ forward-backward described in [16]. If we include a max projected length (in terms of elements) w (n > w > k), an upper bound on the number of occurrences becomes $\begin{pmatrix} w \\ k-1 \end{pmatrix} (n-k)$ and so an upper bound in complexity is $O\left(\begin{pmatrix} w \\ k-1 \end{pmatrix} (n-k)k\right)$. Even if this worst-case computational complexity may seem overwhelming, it only actually happens when the type-pattern Π and the type-aware sequence representation Σ_{ta} are equal to T^k and T^n (where T is a single event type) respectively. However, computational complexity and combinatorial explosion of occurrences can be a problem in some cases. Possible remedies are: adding a max-gap and/or max projected length constraint, either in terms of event count or in terms of time; artificially disregarding type-patterns consisting of k times the same event type in a row (and all of its children); removing outliers in the dataset, such as extraordinarily long sequences, or sequences with more than q events of the same type.

Another problem of our approach can be memory usage. It is true that storing all occurrences in main memory can become prohibitive. A solution to that problem can be to stream the occurrence data of a type-pattern to a file (or similar linear storage), and then release the main memory associated with it. This should be done once all occurrences of a type-pattern are found and has been determined as frequent. In addition to avoid memory saturation while solving an occurrence/itemset problem, a few solutions are available. We can use a sparse representation of occurrence vectors (our μ -values). Alternatively we can keeping only k occurrences per sequence when the total number of occurrences is higher than a value n. This makes the algorithm incomplete, but in the case of a small number of outlying sequences, it does not significantly impact the usefulness of our method, while it significantly improves performance.

5 Experiments

We will test various aspects of the performance of our method on a dataset that is associated to a medical problem. In fact this medical problem was the trigger that led to the development of RaSP. The general problem that we want to address is the extraction of patterns of medical practice in what has to do with the antibiotic treatment of microbes. We have a dataset that contains 6659 episodes of care which have at least one antibiotic treatment which span nine years from 2002 to 2010. The data have been collected from the clinical sites that participate in European project DebugIT [2]. An episode of care is the sequence of events that take place during the stay of some patient in the hospital. Since we are interested in the extraction of antibiotic treatment patterns the types of events that we are interested in are two. The first event type is B which corresponds to the detection—presence— of a microbe at some moment in time during the episode of care, the detection is done through a laboratory test; the same microbe can be detected more than once within the course of a given episode of care and each detection is considered as a different event of the B type. The second event type is T which corresponds to the prescription of a treatment with a given drug at some moment during the episode of care. In addition we define the following relationship types $B \times T$, $B \times B$, and $T \times T$. The first relation corresponds to the notion of an antibiogram. An antibiogram is a laboratory test in which we test the sensitivity of a detected bug on some drug; if it takes place it does so right away after the detection of the bug. The two latter relations are simply identity relations which indicate whether their respective arguments, i.e. events, are the same or different.

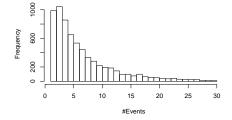
With each event type, B and T, there is one taxonomy associated, i.e. the respective event-type schemata have a length of one. With the events of type microbe the associated taxonomy is NewT from Uniprot, and more precisely that part of it which has to do with the bacteria-microbes, [3]. With the events of type Tthe associated taxonomy is the Anatomical Therapeutic Chemical Classification System, ATC, which is used for the classification of drugs, and more precisely that part of the taxonomy which is related to Antibiotics (antibacterials for systemic use, with associated ATC code starting with J01), [1]. In figure 2 we give a snapshot of the two taxonomies. Some additional statistics on these two taxonomies are given in table 1. The three relationships are also associated with one taxonomy each; here the associated taxonomies are simpler. The taxonomy associated with $B \times T$ is given by the following prefix tree (Any(Tested(Sensitive, Resistant, Intermediate), Not-tested)). This taxonomy describes whether for a given pair of a drug and a detected bug within an episode of care, or detected bug and drug (remember that the relationships are symmetric) there was, or there was not, an antibiogram performed, *Tested* and Not-tested respectively. If there has been a test then the possible values of the relationshipe are Sensitive, Intermediate, Resistant, which denote the measured sensitivity of the bug on the drug. The identity relations for both $B \times B$, and $T \times T$, are described by the simple prefix tree $(Any(=, \neq))$.

Some additional statistics on the available dataset. The total number of different bugs present in the dataset was 180. The total number of antibiotics that

| Taxonomy | Depth Statistics | | | | Num | Num |
|----------|------------------|-----|------|------|--------|-------|
| | Max | Min | Avg. | Std. | leaves | nodes |
| ATC | 4 | 4 | 4.0 | 0 | 216 | 260 |
| NewT | 8 | 2 | 5.27 | 0.94 | 158 | 272 |

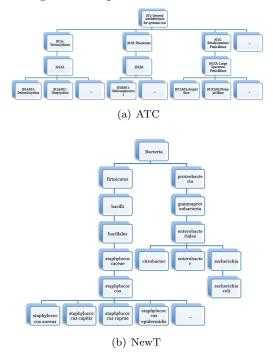
Table 1: Statistics of the two taxonomies that we used

Figure 1: Histogram of # events within episodes of care.



were tested in the different antibiograms was 67. The antibiograms are usually done in batches of 20 to 30 drugs for a given sample (the actual number depends on the microbe that is tested), which result in an antibiogram profile. The average number of treatments and bugs detected per episode of care is 4.5 and 2.5 respectively. In figure 1 we give the histogram of the number of treatments and detected bugs per episode of care.

We investigated the performance of our method with respect to different values of the Minimum Support, MS, Maximum Gap, MG, and Maximum Projected Length, MPL, parameters. For MS we tested the values 300, 600, 1200, 1500, and 1800 which correspond to 4.5%, 9.0%, 18%, 22.52%, and 27.03% of the dataset. For MG we experimented with 1, 2, 3, 4, and 5. For MPL we tested with lengths of 10, 13, 16 and 19. Whenever we were testing one of these parameters the others were set to some given value which for MS was 10% and 18% of the dataset (i.e. two settings), for MG and MPL it was ∞ which actually means that there was no constraint on them. Finally in an effort to study how RaSP scales with different dataset sizes we tested its performance with different subsample sizes, namely from 10%to 100% with a step of 10%, in that experiment the value of MS was fixed to 10% of the subsample size, of MG to three and of MPL to ∞ . The experiments were performed in two scenarios, the *relationship-only* in which we did not use the taxonomies of the events so the patterns that we were mining for where patterns of relationships between the event types, and the *full* scenario in Figure 2: Snapshot of the Taxonomies



which the event taxonomies were also included. For each experiment we present the number of frequent patterns, the total computational time as well as the computational time of the two stages of the algorithm, i.e. typepattern mining and the subsequent step of specification of the type-patterns using the taxonomies (hierarchical mining). In the relationship-only scenario the computational time will be dominated by the type-pattern mining phase since the subsequent mining phase which uses the taxonomies is limited to the small taxonomies of the relationships. In the full scenario the hierarchical mining step will dominate the total computational time. We have used a Quad-Core AMD Opteron(TM) Processor 8356, 2.3Ghz and we have set the maximum heap size to 50 GB, and as such, certain of our experiments (namely those with a small MS - $\leq \sim 10\%$ - and no constraints) have raised an out of memory exception.

5.1 Results We can see that the computational time of RaSP is affected by the value of the MG constraint with low values of it resulting in low execution time, top two rows of figure 3, something that is expected since the search space is considerably smaller for small MG values. For MG values smaller or equal to four the execution time is less than three hours, for MG=5 it is around four hours. On the same time there is a significant increase on the number of discovered patterns which jump from less than 500 for MG=1 on

the thousands for the other values of MG. The number of patterns reduces significantly when we change MS from 10% to 18% for all the different parameters we examined. The increase of the MS parameter value results into a significant decrease of computational time for all the different parameters we experimented with, for example for the MG parameter the decrease in computational time is almost 30-fold, for MPL it is smaller around five-fold. This decrease in computation time is clearly seen in the experiment in which we test for the MS parameter, no constrains on the MPL and MG parameters, fifth row from the top in figure 3. Note here that for the smallest values of the MS parameter, 300 and 600, we got an out of memory error this is why the respective results are not included in the figure. In general the more constraints we add to the description of the mining problem the smaller the search space and the computational complexity (unlike GSP the complexity of which increases with the addition of constraints). However less constrains do not necessarily lead to larger number of patterns, see for example the reduction in the number of patterns with an increasing MPL, fourth row of figure 3. This happens because with a less constrained definition we can get more specific patterns; this can sometimes lead to a decrease of the total number of patterns given that we mine for maximal patterns for each type pattern, because a given specific pattern can be subsumed by many more general ones but we only report the more specific one due to the maximal pattern property,

Examining how the computational complexity scales with the dataset size, last row of figure 3, we can see that the computational time of the type-pattern mining increases roughly linearly with the dataset size while for the hierarchical mining part the behavior is more complex and irregular. The type-pattern mining part will require more time than the hierarchical mining part when the minimum support is set to larger values since there will be much less abstract patterns to specialize. An additional observation is that the discovered patterns are dominated by the abstract patterns, which intuitively makes sense, since the specialization of the abstract patterns will necessarily lead to patterns that have lower support. This is made clear when we compare the number of patterns in the relationship-only scenario to the number of patterns in the full scenario; the number of specialized patterns that are added due to the incorporation of the full event taxonomies are small compared to the total number of discovered patterns. Depending on the parameter setting the percentage of specialized patterns compared to the total number of frequent patterns for the full scenario ranges between 10% and 30%.

| Sup. % | Pattern |
|--------|---|
| 9.20 | $B_1, \mathbf{c}("Any"); T_2, \mathbf{c}("Any"), \mathbf{r}(B_1, T_2, "Resist.")$ |
| 8.05 | $T_1, \mathbf{c}("Any"); T_2, \mathbf{c}("Any"), \mathbf{r}(T_2, T_1, "Any");$ |
| | $B_3, \mathbf{c}("gamma proteobacteria"),$ |
| | $\mathbf{r}(B_3, T_1, "Resist."), \mathbf{r}(B_3, T_2, "Any")$ |

Table 2: Examples of discovered patterns

In table 2 we give a couple of examples of discovered patterns. The first pattern states that we have some detected bug which is followed by some prescribed treatment to which the bug is resistant. In the second pattern we have two subsequent treatments, which can be related in any way, treatments that are followed by a detected bug of the gammaproteobaceria family bug which is resistant to the first treatment and it has any relationship with the second.

6 Related work

To perform the type-pattern mining stage of the algorithm we introduced a modified version of the GSP algorithm which does not rely on the detection of presence of a pattern within a sequence but instead returns all occurences of that pattern inside the sequence. By using occurrence itemset mining instead of relying on a pure Apriori-based approach, as standard GSP does, we avoid the generation of useless candidate patterns. The overhead of finding all occurrences of the type-patterns can often be smaller, depending on the size of the taxonomies that are used, than generating and checking a huge number of candidates, most of which will not be frequent.

Within the data mining community the only work to our knowledge that discusses the issue of relations between the items of a sequence is that of [11]. The authors introduce a framework to handle unary and binary predicates over events, unary predicates describe properties and conditions over a single event, binary predicates describe relations between items, and mine over a single sequence with no taxonomies. However they only provide a sketch of the algorithm that allows for pattern mining over a sequence that contains binary predicates and instead focus on sequences that contain only unary predicates. In the domain of Inductive Logic Programming, ILP, there is a couple of works for frequent sequence mining over relational sequences, MineSeqLog [10], and [7]. In both mining is performed over sequences of predicates, where special predicates are introduced to describe order; both are extensions of Apriori like algorithms in the ILP setting. Since they are ILP approaches in principle both can model

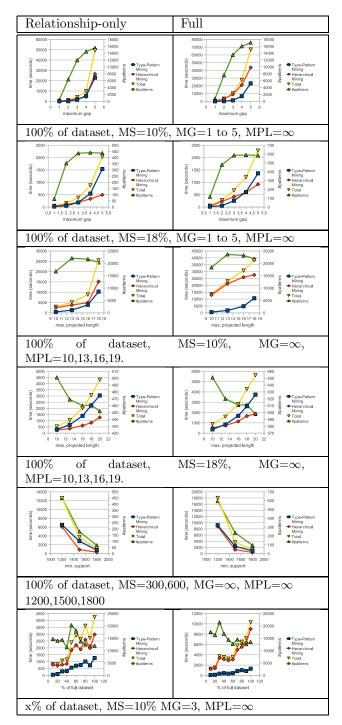


Figure 3: Computational time of RaSP for various parameter settings.

taxonomical background knowledge as chained lists of predicates. However, this, aside from increasing the search space of the candidate generation phase, will also produce frequent patterns that correspond to parts of the taxonomy relations without any reference to events, i.e. useless patterns. In principle this can be addressed by imposing specific constraints that the discovered patterns should fulfill, [7] provide the possibility of defining constraints on the patterns (they do not discuss mining with taxonomies), however this can be quite cumbersome. In RaSP, mining over the taxonomies is naturally integrated in the sequence item mining. It does not lead to the generation of useless patterns because the construction of the patterns is done on the type-patterns which are defined over eventtypes; relationships are refined only in the next stage of the algorithm. MineSeqLog can be seen as an extension of frequent relational pattern mining systems, such as Warmr, [6], for sequences that incorporates meaningfully the ordering operators. Its candidate generation mechanism does not have a bias towards the generation of sequential patterns, as a result it also produces patterns that are not sequential in nature as the example with the taxonomical patterns mentioned previously has already demonstrated. In RaSP this type of bias is inherent since we first mine over type-patterns which are inherently sequential. The system proposed in [7] does not have such a bias either however as already mentioned it provides mechanisms through which one could declare it. In few words both approaches, [10, 7], are more like frequent pattern mining approaches where some of the discovered frequent patterns will be of sequential nature. RaSP's frequent patterns are sequential by construction. Additionally we can also define relationships over the properties of the events (our concepts in the event concept arrays) by extending the relationship concept arrays to include relationships over property pairs and not only over the events. Note here that our relationships, whether between properties or events, are not limited to unification, since we can model any type of explicit symmetric or antisymmetric relationship. For example events difference, or events' properties difference, can be described as a relationship in RaSP but cannot be discovered in logic based approaches since for patterns of the form a(X), a(Y), it does not necessarily hold that $X \neq A$ Y; modelling that in a logic based approach requires the incorporation of additional predicates which would again produce additional meaningless frequent patterns that contain only these predicates.

7 Conclusion and future work

We have presented RaSP an algorithm for mining frequent patterns from relationship-aware sequences in the presence of taxonomies that describe not only the events but also the relationships between them. This is one of the few systems that are able to do this type of mining and unlike its inductive logic programming counterparts which are upgrades of relational frequent pattern miners to sequences it discovers naturally sequential patterns and copes naturally with the taxonomic information. Our approach can be easily generalized to structures other than sequences, e.g. graphs, trees, with hierarchical concepts as atoms. Given an algorithm that within these structures finds frequent patterns and all their occurrences at the root level of the taxonomy, i.e. our type-patterns, we can then derive vectors from each occurrence, and proceed as before to mine the frequent patterns.

References

- ATC, structure and principles.
 http://www.whocc.no/atc/structure_and_principles/, 2010.
- [2] Detecting and eliminating bacteria using information technology. http://www.debugit.eu/, 2010.
- [3] NewT, the bacteria taxonomy. http://www.uniprot.org/taxonomy/2, 2010.
- [4] Rakesh Agrawal, Tomasz Imielinski, and Arun N. Swami. Mining association rules between sets of items in large databases. In Peter Buneman and Sushil Jajodia, editors, *SIGMOD Conference*, pages 207–216. ACM Press, 1993.
- [5] Rakesh Agrawal and Ramakrishnan Srikant. Fast algorithms for mining association rules in large databases. In Jorge B. Bocca, Matthias Jarke, and Carlo Zaniolo, editors, *VLDB*, pages 487–499. Morgan Kaufmann, 1994.
- [6] Luc Dehaspe and Hannu Toivonen. Discovery of frequent datalog patterns. Data Min. Knowl. Discov., 3(1):7–36, 1999.
- [7] Floriana Esposito, Nicola Di Mauro, Teresa Maria Altomare Basile, and Stefano Ferilli. Multi-dimensional relational sequence mining. *Fundam. Inform.*, 89(1):23–43, 2008.
- [8] Karam Gouda and Mohammed Javeed Zaki. Genmax: An efficient algorithm for mining maximal frequent itemsets. *Data Min. Knowl. Discov.*, 11(3):223–242, 2005.
- [9] Roberto J. Bayardo Jr. Efficiently mining long patterns from databases. In Laura M. Haas and Ashutosh Tiwary, editors, *SIGMOD Conference*, pages 85–93. ACM Press, 1998.
- [10] Sau Dan Lee and Luc De Raedt. Constraint based mining of first order sequences in seqlog. In Rosa

Meo, Pier Luca Lanzi, and Mika Klemettinen, editors, Database Support for Data Mining Applications, volume 2682 of Lecture Notes in Computer Science, pages 154–173. Springer, 2004.

- [11] Heikki Mannila and Hannu Toivonen. Discovering generalized episodes using minimal occurrences. In *KDD*, pages 146–151, 1996.
- [12] Heikki Mannila and Hannu Toivonen. Levelwise search and borders of theories in knowledge discovery. *Data Min. Knowl. Discov.*, 1(3):241–258, 1997.
- [13] Nicolas Pasquier, Yves Bastide, Rafik Taouil, and Lotfi Lakhal. Discovering frequent closed itemsets for association rules. In Catriel Beeri and Peter Buneman, editors, *ICDT*, volume 1540 of *Lecture Notes* in Computer Science, pages 398–416. Springer, 1999.
- [14] Jian Pei, Jiawei Han, Behzad Mortazavi-Asl, Helen Pinto, Qiming Chen, Umeshwar Dayal, and Meichun Hsu. Prefixspan: Mining sequential patterns by prefixprojected growth. In *ICDE*, pages 215–224. IEEE Computer Society, 2001.
- [15] Ramakrishnan Srikant and Rakesh Agrawal. Mining generalized association rules. In Umeshwar Dayal, Peter M. D. Gray, and Shojiro Nishio, editors, *VLDB*, pages 407–419. Morgan Kaufmann, 1995.
- [16] Ramakrishnan Srikant and Rakesh Agrawal. Mining sequential patterns: Generalizations and performance improvements. In Peter M. G. Apers, Mokrane Bouzeghoub, and Georges Gardarin, editors, *EDBT*, volume 1057 of *Lecture Notes in Computer Science*, pages 3–17. Springer, 1996.