Core-coupled states and split proton-neutron quasi-particle multiplets in ^{122–126}Ag

S. Lalkovski^{1,2}, A. M. Bruce², A. Jungclaus³, M. Górska⁴, M. Pfützner⁵, L. Cáceres^{4,6*}, F. Naqvi^{4,7}, S. Pietri⁴, Zs. Podolyák⁸, G.S. Simpson⁹, K.Andgren¹⁰, P. Bednarczyk^{4,11}, T. Beck⁴, J. Benlliure¹², G. Benzoni¹³, E. Casarejos¹⁴, B. Cederwall¹⁰, F. C. L. Crespi^{13,15}, J. J. Cuenca-García⁴, I. J. Cullen⁸, A. M. Denis Bacelar², P. Detistov¹⁶, P. Doornenbal^{4,7}, G. F. Farrelly⁸, A. B. Garnsworthy⁸, H. Geissel⁴, W. Gelletly⁸, J. Gerl⁴, J. Grebosz^{4,11}, B. Hadinia¹⁰, M. Hellström¹⁷, C. Hinke¹⁸, R. Hoischen^{17,4}, G. Ilie⁷, G. Jaworski^{19,20}, J. Jolie⁷, A. Khaplanov¹⁰, S. Kisyov¹, M. Kmiecik¹¹, I. Kojouharov⁴, R. Kumar²¹, N. Kurz⁴, A. Maj¹¹, S. Mandal²², V. Modamio^{3†}, F. Montes⁴, S. Myalski¹¹, M. Palacz²⁰, W. Prokopowicz⁴. P. Reiter⁷, P. H. Regan⁸, D. Rudolph¹⁷, H. Schaffner⁴, D. Sohler²³, S.J. Steer⁸, S. Tashenov⁴, J. Walker^{3,6}, P.M. Walker⁸, H. Weick⁴, E. Werner-Malento²⁴, O. Wieland¹³, H. J. Wollersheim⁴, and M. Zhekova¹ ¹Faculty of Physics, University of Sofia "St. Kliment Ohridski", Sofia 1164, Bulgaria ²School of Computing, Engineering and Mathematics, University of Brighton, Brighton BN2 4JG, UK ³Instituto de Estructura de la Materia, CSIC, E-28006 Madrid, Spain ⁴GSI Helmholtzzentrum für Schwerionenforschung, Planckstr 1, D-64291 Darmstadt, Germany ⁵Faculty of Physics, University of Warsaw, PL-00681 Warsaw, Poland ⁶Departamento de Física Teórica, Universidad Autonoma de Madrid, E-28049 Madrid, Spain ⁷Institut für Kernphysik, Universität zu Köln, D-50937 Köln, Germany ⁸Department of Physics, University of Surrey, Guildford GU2 7XH, United Kingdom ⁹LPSC, Université Joseph Fourier Grenoble, CNRS/IN2P3, Institut National Polytechnique de Grenoble, F-38026 Grenoble Cedex, France $^{10}{\it KTH}$ Stockholm, S-10691, Stockholm, Sweden ¹¹H.Niewodniczański Institute of Nuclear Physics, Polish Academy of Sciences, Radzikowskiego 152 Kraków 31-342, Poland ¹²Universidad de Santiago de Compostela, E-175706 Santiago de Compostela, Spain ¹³INFN Sezione di Milano, I-20133 Milano, Italy ¹⁴Universidad de Viao. E-36310 Viao. Spain ¹⁵Universitá degli Studi di Milano, I-20133, Milano, Italy ¹⁶Institut for Nuclear Research and Nuclear Energy, Bulgarian Academy of Science, Sofia, Bulgaria ¹⁷Department of Physics, Lund University, S-22100 Lund, Sweden $^{18}Physik-Department~E12,$ Technische Universität München, D-85748 Garching, Germany ¹⁹Faculty of Physics, Warsaw University of Technology, Koszykowa 75, 00-662 Warszawa, Poland ²⁰ Heavy Ion Laboratory, University of Warsaw, Pasteura 5A, 02-093 Warszawa, Poland ²¹Inter University Accelerator Centre, New Delhi, India ²²University of Delhi, New Delhi, India ²³Institute of Nuclear Research of the Hungarian Academy of Science, H-4001, Debrecen, Hungary ²⁴IEP, Warsaw University, PL-00681 Warsaw, Poland

(Dated: July 1, 2021)

Neutron-rich silver isotopes were populated in the fragmentation of a 136 Xe beam and the relativistic fission of 238 U. The fragments were mass analyzed with the GSI Fragment separator and subsequently implanted into a passive stopper. Isomeric transitions were detected by 105 HPGe detectors. Eight isomeric states were observed in $^{122-126}$ Ag nuclei. The level schemes of 122,123,125 Ag were revised and extended with isomeric transitions being observed for the first time. The excited states in the odd-mass silver isotopes are interpreted as core-coupled states. The isomeric states in the even-mass silver isotopes are discussed in the framework of the proton-neutron split multiplets. The results of shell-model calculations, performed for the most neutron-rich silver nuclei are compared to the experimental data.

PACS numbers: 21.10.-k, 21.10.Hw, 21.10.Re, 21.10.Tg, 23.20.Lv, 23.35.+g, 27.60.+j

I. INTRODUCTION

The Nuclear Shell model [1] was introduced in the mid- 20^{th} century and its major success was the description of the magic numbers. Recently, it was suggested that for extremely neutron-rich nuclei the ordering of the orbits, and hence the magic numbers as we know them from nuclei close to the line of β stability, may change due to diffuseness of the nuclear surface [2, 3]. Further, it was pointed out that an experimental fingerprint of the changing structure may be found in the $R_{4/2}$ ratio systematics for the neutron-rich even-even nuclei, because in the case of weakening of the l^2 term in the shell model potential, the $R_{4/2}$ ratio would strongly depend on the occupation of the $\Delta j = 2$ single-particle orbits [4]. The shell quenching was also suggested to be the origin of the poor theoretical description of the *r*-process abundance in the region below the A = 130 peak [5, 6].

However, recent studies performed at GSI show no need of shell quenching to explain the structure of $^{130}_{48}$ Cd₈₂ [7]. It was pointed out that if a neutron shell erosion is present in the N = 82 isotonic chain, it should take place deep below ¹³²Sn in the $28 \le Z \le 50$ proton shell. Among the candidates for strongly pronounced shell quenching effects are the neutron-rich zirconium nuclei [3]. Of particular interest is ${}^{122}_{40}$ Zr₈₂ which would be a magic nucleus in terms of the "classic" magic numbers. This nucleus is far from being accessible experimentally, but given that the degree of collectivity depends on the number of valence particles, a change in the neutron magic numbers would also affect the structure of the neutron mid-shell zirconium nuclei. To search for deviations from the mid-shell behavior, IBM-1 calculations were performed [8] assuming the persistence of the N=50 and 82 magic numbers. The spectroscopic observables, level energies and transition strengths in ${}^{106}_{40}$ Zr₆₆ were predicted using a Hamiltonian parametrized with respect to nuclei lying close to the line of β -stability. Further, the excited states in 106 Zr were experimentally observed from β -decay studies performed at RIKEN [9]. The experimental level energies are in good agreement with the model predictions suggesting that 106 Zr₆₆ is indeed a mid-shell nucleus. In ¹⁰⁸Zr [9], an isomeric decay

was also experimentally observed, revealing the energy of the first excited state. It was shown, that in the zirconium isotopic chain the 2_1^+ state gradually increases in energy from the mid-shell nucleus towards the next neutron magic number. Even though the evolution of the 2_1^+ states in the neutron-rich zirconium isotopes hints at the preservation of the "classical" magic numbers when departing from the neutron mid-shell 106 Zr nucleus, more experimental data are needed to draw firm conclusions.

A different approach to the problem is the systematic analysis of the states in the odd-mass and odd-odd nuclei and in particular the positioning of the unique-parity states relative to the normal-parity states. These high-jintruder states appear at the upper part of the shells, where low-j normal parity states are present, and are often responsible for the islands of isomerism emerging in the vicinity of the magic numbers. Also, in the oddodd nuclei at the top of the shells, long-lived isomers emerge from the structure of the split proton-neutron multiplets [10]. Thus, the islands of isomerism in specific mass regions are directly related to the existence of the magic numbers and the identification of the opposite parity states in the odd-A and odd-odd nuclei can give a direct measure of whether the shells are quenched or not.

In the region below 132 Sn, the unique-parity orbits are $\pi g_{9/2}$ and $\nu h_{11/2}$ arising from the fourth proton and fifth neutron oscillator shell, respectively, leading to the appearance of positive-parity states in the odd-A (Z=47)silver isotopes and states of opposite parities in the evenmass Ag nuclei. The interplay between these uniqueparity and the normal-parity orbits often gives rise to isomers close to the ground state. A well-known example is $^{129}Ag_{82}$, which has a β -decaying isomer with a half-life of $t_{1/2} = 160$ ms and a 46-ms ground state [11], leading to a $^{129}Ag_{82}$ stellar half-life of the order of 80 ms. Such longlived isomerism can shed light on the observed r-process overabundance in the $A \sim 120$ mass region. Therefore, of particular interest is the search for isomeric states in the most neutron-rich odd-mass and odd-odd nuclei, just below the doubly magic 132 Sn nucleus.

Prior to this study, the shell structure in nuclei around 132 Sn was studied in a number of experiments on isomeric decays. The 125,127,129 Sn nuclei were studied at LOHENGRIN [12] and during the g-RISING campaign [13]. Isomeric decay studies were performed for 128 Sn [14], 127,128,130 Cd [7, 15, 16] and 131 In [17] nuclei in the RISING Stopped beam campaign [18] and for $^{123-130}$ In at LOHENGRIN [19]. The present work extends these studies towards the most neutron-rich silver nuclei.

^{*}Present address: GANIL CAEN France

[†]Present address: Istituto Nazionale di Fisica Nucleare, Laboratori Nazionali di Legnaro, Legnaro I-35020, Italy

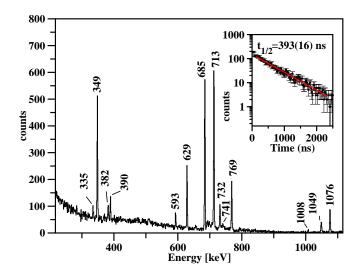


FIG. 1: (color on-line) Gamma-rays observed in delayed coincidence with 123 Ag ions. (inset) A summed time spectrum for the 349, 629, 685, 713, 732 and 769-keV transitions.

II. EXPERIMENTAL SET UP

The neutron-rich Ag nuclei were produced during two experiments performed at GSI, Darmstadt, using the fragmentation of a 136 Xe beam [7, 15–17] and the fission of a ²³⁸U beam [20] at relativistic energies. In these experiments, the beams were accelerated to 750 MeV/Aby the SIS-18 synchrotron and impinged on Be targets of 1 and 4 g/cm^2 thickness, respectively. The cocktail of fragments, produced in the fragmentation or fission, was analyzed with the GSI FRagment Separator (FRS) [21]. The ions were separated by means of their magnetic rigidities, times of flight, energy losses and their positions in the middle and final focal plane of the separator. The nuclei were slowed by an aluminum wedge shaped degrader and implanted into a copper or plastic stopper, placed at the final focal plane. Delayed γ -rays were detected by the RISING multidetector array [22], comprising 105 HPGe detectors, mounted as 15 Cluster detectors. The signals were digitized by Digital Gamma Finder (DGF) modules providing energy and time information.

III. EXPERIMENTAL RESULTS AND DATA ANALYSIS

A. Odd-A nuclei

Prior to the current study, isomer-delayed transitions were observed in neutron-rich ^{123,125}Ag [23]. Although the low-energy transitions directly depopulating the isomeric state were not seen in that work, half-lives of $t_{1/2} = 396(37)$ ns and $t_{1/2} = 473(111)$ ns were deduced from the $\gamma(t)$ distributions of the high-energy transitions de-exciting states below the isomers in ¹²³Ag and ¹²⁵Ag, respectively. An overall deviation of 3 keV in the γ -ray energies reported in [23] with respect to the present values is observed. Alternative level schemes from isomeric decays, were also presented in a PhD thesis [24]. The present work gives revised and extended level schemes of ^{123,125}Ag, available due to the superior efficiency of the RISING multidetector array which enables γ -ray coincidences to be clearly established. Preliminary results on the isomeric decays in ^{123,125}Ag were reported in [25], but a manuscript was not sent for the conference proceedings. During the completion of the present manuscript, a revised level scheme of ¹²⁵Ag was published in [26].

1. ^{123}Ag

The nucleus 123 Ag was produced in both experiments and observed in the FRS setting centered on the transmission of fully stripped 120 Rh (fission) and 126 Cd (fragmentation) ions, respectively.

Fig. 1 shows a γ -ray spectrum observed in coincidence with 123 Ag ions, within a 3.75 μ s wide coincidence window opened 125 ns after the implantation. The most intense transitions, presented in Fig. 1, were previously reported and placed in level schemes [23, 24]. The inset of Fig. 1 shows a summed time spectrum for the strongest transitions in 123 Ag. The half-life of the isomeric state $t_{1/2} = 393(16)$ ns was deduced from the fit to the slope. This value is in good agreement with 396(37) ns measured in [23] and within 2σ with $0.32(3) \mu$ s [24].

Sample coincidence spectra are shown in Fig. 2. Fig. 2(a) shows that the 713-keV transition is in strong coincidence with the 685-keV transition, and in weaker coincidence with the 732-keV, 335-keV and 349-keV transitions. In Fig. 1, the 349-keV peak is strong, while the 335-keV peak is weak, which suggests that the 349-keV transition feeds a level, which subsequently decays via a branch of transitions, some of which are parallel to the 713-keV transition. This interpretation is supported by Fig. 2(b) which shows the 349-keV line in coincidence with the 1049-keV and 1076-keV transitions. The 1049keV and 1076-keV transitions are observed to be in mutual anti-coincidence. The energy spectrum, presented in Fig. 2(c) shows a peak with an energy of 629 keV, which is in coincidence with the 769-keV γ -ray. The 769-keV and 629-keV transitions are not observed to be in coincidence with the 713-keV and 685-keV transitions. In the present work, the weak 732-keV transition is observed in anti-coincidence with the 685-keV transition, which suggests an ordering of the 685-keV and 713-keV transitions opposite to that suggested in [23]. Also, no experimental evidence was found for the 714-717-keV doublet reported in Ref. [23]. A level scheme based on the coincidence studies performed in the present work, is shown in Fig. 3. Table I lists the γ -ray energies and intensities, as observed in the present study.

The delayed coincidence method [27] was used to estimate the half-lives of the 656-keV and 740-keV levels.

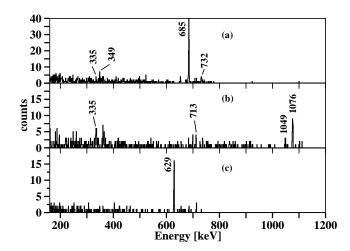


FIG. 2: 123 Ag γ -rays, observed in coincidence with the (a) 713-keV, (b) 349-keV and (c) 769-keV transition, respectively.

TABLE I: Level energies (E_i) , spin/parity (J^{π}) assignments, γ -ray energies (E_{γ}) and relative intensities for transitions observed in coincidence with ¹²³Ag ions.

$E_i \; (\text{keV})$	J^{π}	$E_{\gamma} \; (\text{keV})$	I_{rel} (%)
		$741.2(5)^a$	4.3(7)
		$1008.2(5)^{a}$	1.7(4)
0	$(7/2^+)$. ,	. ,
27	$(9/2^+)$		
656	$(11/2^+)$	629.1(5)	32.7(15)
740	$(13/2^+)$	84(1)	10(5)
		713.2(5)	100
1076	$(9/2^{-}, 11/2^{+})$	335.2(5)	3.6(7)
		1049.3(5)	9.1(9)
		1076.3(5)	19.5(13)
1425	$(13/2^{-})$	348.7(5)	42.8(14)
		684.7(5)	84.5(23)
		768.8(5)	29.5(15)
1473	$(17/2^{-})$	$(48)^{b}$	7.5^{b}
		732.1(5)	15.4(11)
Х			
X + 593		593.3(5)	6.5(8)
X+976		382.4(5)	5.5(7)
X+1365		389.5(5)	8.8(9)

^{*a*}Transition not placed in the level scheme.

^bTransition not observed experimentally but deduced from the intensity balance at the 1425-keV level. The relative intensity is calculated assuming an E2 multipolarity for the 48-keV transition and E1 multipolarity for the de-exciting transitions.

It shows that the half-life of the two excited states is shorter than the DGF time binning, which is 25 ns per channel. Such a short half-life is consistent with a dipole or quadrupole nature for the 629-keV and 713-keV transitions.

Coincidence spectra for the weak 382-keV, 390-keV and 593-keV transitions are shown in Fig. 4. The three γ -rays are in mutual coincidence. A half-life of $t_{1/2} = 202(20)$ ns is obtained from the fit to the summed time

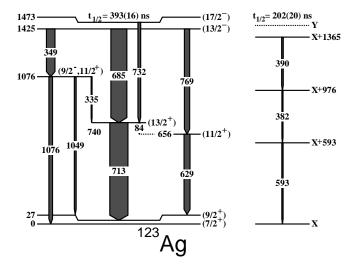


FIG. 3: Partial level scheme of 123 Ag, based on the γ -ray coincidences observed in the present work.

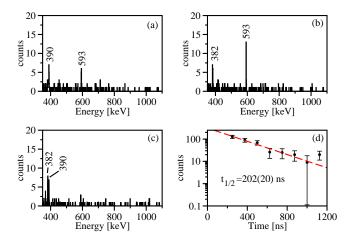


FIG. 4: (color on-line) $^{123}\mathrm{Ag}~\gamma\text{-rays}$, observed in coincidence with the (a) 382-keV, (b) 390-keV, and (c) 593-keV transition, respectively. (d) a summed time spectrum for the three transitions.

distributions for the 382-keV, 390-keV and 593-keV transitions. In the level scheme, this sequence is placed in parallel to the γ -rays de-exciting the 393-ns isomer, given that no experimental evidence was found for coincidences between the two branches.

Two weak transitions with energies of 741 keV and 1008 keV are also observed in coincidence with the ¹²³Ag ions, as shown in Fig. 1. Due to the poor statistics no evidence for coincidences with the strongest gamma transitions was found. However, the two unplaced transitions may be related to a weak and fragmented γ -decay branch de-exciting the 1076-keV level. Such a scenario is supported by the observed intensity dis balance for the 1076-keV level.

The spin and parity assignments to the states in 123 Ag are based on the γ -ray decay pattern, observed in the

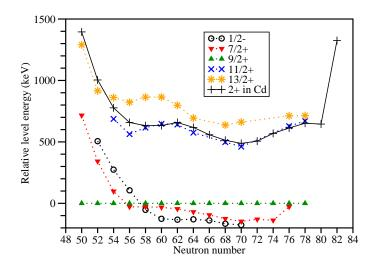


FIG. 5: (color on-line) Systematics of the low-lying states in the odd-mass Ag nuclei. Level energies are plotted relative to the $9/2^+$ level energy.

present work, and on the systematics.

 $7/2^+, 9/2^+$: The systematics in Fig. 5 show that $9/2^+$ is the ground state in the N = 50 - 54 silver nuclei, while $7/2^+$ is the first excited state and $1/2^-$ is the second excited state. $7/2^+$ becomes the ground state in $^{103}_{47}Ag_{56}$ [28] and is the lowest lying positive parity state until $^{121}_{47}$ Ag₇₃ [23]. The ground state for the N = 58 - 70 silver nuclei is $1/2^-$. The $1/2^-$ level energy in the heavier silver isotopes is unknown. Thus, based on the systematics, $1/2^-$, $7/2^+$ and $9/2^+$ are the most probable candidates for the ground state in ¹²³Ag. However, because of the strong β -decay feeding to the 264-keV $(5/2^+, 7/2^+)$ level in ¹²³Cd, the $1/2^-$ and $9/2^+$ assignments to the ground state have been ruled out [29]. Given also that the fission process populates mainly yrast states, $(7/2^+)$ is assigned to the lowest lying state of the strongly populated sequence, de-exciting the 393-ns isomer. Again, based on the systematics, $(9/2^+)$ is adopted for the 27-keV level.

<u>11/2⁺, 13/2⁺</u>: Fig. 5 shows that the 11/2⁺ state appears at approximately 600 keV above the 9/2⁺ state and that it is correlated to the 2⁺ level energies in the eveneven cadmium nuclei. Also, in all silver isotopes with more than two valence neutrons outside the N = 50 shell closure the 11/2⁺ state is lower in energy than the 13/2⁺ state. Therefore, based on the systematics, (11/2⁺) and (13/2⁺) were assigned to the 656-keV and 740-keV levels, respectively. These assignments are also consistent with the dipole or quadrupole nature of the 629-keV and 713-keV transitions, discussed above.

 $13/2^-, 17/2^-$: The 1473-keV level decays via a weak 732-keV transition to the $(13/2^+)$ state, but not to the levels with lower spin. Therefore, $J^{\pi} \ge 17/2^{\pm}$ can be expected for the 1473-keV state. Similarly, the 1425-keV level does not decay directly to the $(9/2^+)$ level. Therefore, a tentative $J^{\pi} \ge 13/2^{\pm}$ assignment can be made for this level. Furthermore, in order for the 1473-keV level

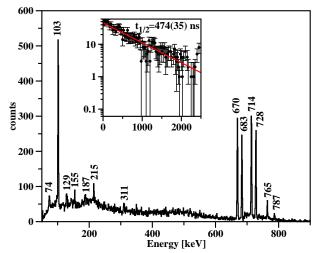


FIG. 6: (color on-line) Gamma-ray energy spectrum, observed in coincidence with the $^{125}{\rm Ag}$ ions. (inset) A summed time spectrum for the 103-keV, 683-keV and 728-keV transitions.

to be an isomeric state, a low-energy transition is expected to compete with the 732-keV transition. Such a transition would be a 48-keV transition linking the 1473-keV level with the 1425-keV state. For a 48-keV transition of E1 or E2 nature the conversion coefficients calculated with BrIcc [30] are $\alpha(48\gamma; E1) = 1.268$ and $\alpha(48\gamma; E2) = 19.9$ and the hindrance factors would be $B(E1) = 1.45 \times 10^{-6}$ and B(E2) = 6.8(8) W.u., respectively. Both values are consistent with the hindrance factor systematics in ref. [31], but for higher multipolarities the 48-keV transition would be enhanced from three to nine orders of magnitude and hence very unlikely. Also, the intensity balance, performed for the 1425-keV level, suggests that the 48-keV γ -ray intensity will be 69% of the intensity of the 713-keV transition in case of E1 multipolarity, and 7.5% if it is an E2 transition. Because, the 48-keV transition is not observed in the present experiment, E2 multipolarity was adopted. Hence, $J^{\pi} = (17/2^{-})$ and $J^{\pi} = (13/2^{-})$ assignments are made to the 1473-keV and 1425-keV states, respectively. Thus, assuming pure E2 and M2 nature of the isomeric transitions in ¹²³Ag, $B(E2; 17/2^- \rightarrow 13/2^-) = 6.8(8)$ W.u. and $B(M2; 17/2^{-} \rightarrow 13/2^{+}) = 1.36(12) \times 10^{-3}$ W.u. A similar isomeric decay has been observed in ¹²³In with $B(E2; 17/2^- \rightarrow 13/2^-) = 3.3(5)$ W.u. [19].

 $9/2^-, 11/2^+$: Given that the 1076-keV level decays to the $(7/2^+)$ ground state and is fed by the 349-keV transition from the $(13/2^-)$ state, a $(9/2^-, 11/2^+)$ assignment to the level was made.

2. ^{125}Ag

In the present work, 125 Ag was observed in the 120 Rh FRS setting from 238 U fission and in the 130 Cd FRS set-

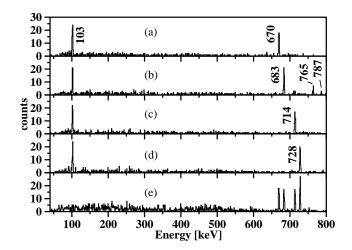


FIG. 7: 125 Ag γ -rays, observed in coincidence with the (a) 728-keV, (b) 714-keV, (c) 683-keV, (d) 670-keV, and (e) 103-keV transitions, respectively.

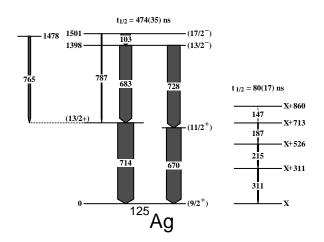


FIG. 8: Partial level scheme of $^{125}\mathrm{Ag},$ based on the observed $\gamma\text{-ray coincidences}.$

ting from the fragmentation of the 136 Xe beam. Fig. 6 shows γ -rays observed in coincidence with the 125 Ag ions within a 3.85 μ s wide time window opened 125 ns after implantation. A group of four intense transitions at energies of approximately 700 keV and a strong 103-keV γ line is observed. Coincidence spectra are shown in Fig. 7. Fig. 7(a) presents coincidences between the 103-keV and the 728-keV transitions.

The 765-keV γ -rays are only in coincidence with the 714-keV γ -rays, as shown in Fig. 7(b). Fig. 7(c) shows coincidences between the 683-keV and 714-keV transitions and Fig. 7(d) – the coincidences between 670-keV and 728-keV transitions. Fig. 7(e) shows that the 103-keV γ -rays are in coincidence with the most intense γ -rays but not in coincidence with the 765-keV and 787-keV transitions.

The level scheme, presented in Fig. 8, is based on the

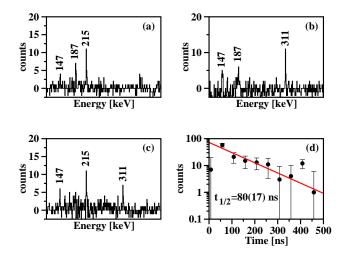


FIG. 9: (color on-line) $^{125}\mathrm{Ag}~\gamma\text{-rays}$, observed in coincidence with the (a) 311-keV, (b) 215-keV and (c) 187-keV transition, respectively. (d) a summed time spectrum for the three transitions.

coincidences observed in the present work. The energy difference between the 1501-keV and 1478-keV levels is 23 keV, and hence impossible to detect with the set up used. Also, because of the poor statistics, no half-life information was obtained from the time distribution of the 765-keV transition, which makes it difficult to determine whether the 1478-keV level is fed by the 1501-keV isomer or it is a different isomeric state.

The four transitions with energies of 670 keV, 683 keV, 714 keV and 728 keV were previously observed and placed in a level scheme [23]. Based on the coincidences between the 787-keV and 714-keV γ -rays, the ordering of the 714-keV and 683-keV sequence is inverted with respect to [23].

The inset of Fig. 6 shows a summed time spectrum for the isomeric state in ¹²⁵Ag and the fit to the slope of the distribution gives a half-life of 474(35) ns for the 1501keV isomeric state. The half-life, obtained in the present work, overlaps with $t_{1/2} = 473(111)$ ns given in [23] and with 0.44(9) μ s from [24] and is consistent with 0.498⁺²¹₋₂₀ μ s in [26].

The delayed coincidence method [27] was used to estimate the half-life of the 714-keV and 670-keV levels. It showed that the half-life of the two excited states is shorter than the DGF time binning. This observation is consistent with a dipole or a quadrupole nature of the 714-keV and 670-keV transitions.

Several weak lines with energies of 74 keV, 129 keV, 155 keV, 187 keV, 215 keV, and 311 keV were observed in coincidence with the 125 Ag ions. The 311-keV, 215-keV and 187-keV lines were observed in mutual coincidence and in a tentative coincidence with a weaker 147-keV transition as shown in Fig. 9(a), (b) and (c). The half-life of 80(17) ns was deduced from the slope of the time spectrum shown in Fig. 9(d). Coincidences between this

TABLE II: Level energies (E_i) , spin/parity (J^{π}) assignments, γ -ray energies (E_{γ}) and relative intensities (I_{rel}) for transitions, observed in coincidence with the ¹²⁵Ag ions.

$E_i \; (\text{keV})$	J^{π}	$E_{\gamma} \; (\text{keV})$	I_{rel} (%)
		$74.2(5)^{\dagger}$	8(1)
		$129.3(10)^{\dagger}$	≤ 1
		$155.0(10)^{\dagger}$	≤ 1
0	$(9/2^+)$		
670	$(11/2^+)$	669.8(5)	90(3)
714	$(13/2^+)$	714.1(5)	100
1398	$(13/2^{-})$	683.4(5)	73(3)
		728.3(5)	80(3)
1478		764.5(5)	13.8(16)
1501	$(17/2^{-})$	102.5(5)	61.6(20)
		787.0(5)	5.5(12)
Х			
X+311		310.6(5)	6.0(12)
X + 526		215.0(5)	8(4)
X+713		187.3(5)	3.9(13)
X+860		147.0(10)	≤ 1

[†]Not placed in the level scheme.

group of transitions and the transitions de-exciting the 474-ns isomer were not observed, which enables the placement of this group of transitions in parallel to the main branch.

The γ -ray energies and intensities are listed in Table II. An intensity imbalance between the 714-keV and 683-keV transitions was reported in [23], with the 683-keV transition being the stronger. The analysis, performed in the present work, shows indeed an imbalance of 17%, but in the opposite direction. However, the 765-keV and 787-keV transitions were also observed in coincidence with the 714-keV transition, helping to balance the intensity for the 714-keV level. The intensity balance for the 1398-keV level suggests that the 103-keV transition is converted with $\alpha = 1.48(8)$, which is close to the theoretical value of 1.3 for an E2 transition calculated with BrIcc [30].

In ¹²⁵Ag, the spin and parity assignments are based on the observed γ -decay pattern, on analogy with ¹²³Ag, and on the systematics presented in Fig. 5. In contrast to the level scheme proposed in [23, 26], $J^{\pi} = 11/2^+$ was assigned to the lower-lying excited state in ¹²⁵Ag. For the 1501-keV level, the $B(E2; 17/2^- \rightarrow 13/2^-)=1.18(11)$ W.u. and $B(M2; 17/2^- \rightarrow 13/2^+) = 3.2(8) \times 10^{-4}$ W.u. values, calculated with $\alpha(103\gamma; E2) = 1.324$ and $\alpha(787\gamma; M2) = 0.0056$ [30], are consistent with the hindrance factor systematics [31].

B. Even-A Ag nuclei

Fig. 10 presents the partial level schemes of 122 Ag, 124 Ag and 126 Ag, obtained in the present work and compared to the odd-odd neighbor 128 In [19].

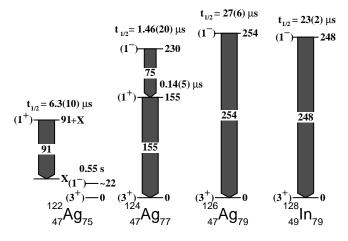


FIG. 10: 122,124,126 Ag level schemes compared to the 128 In level scheme reported in [19]. The (1⁻) level in 122 Ag is from [32].

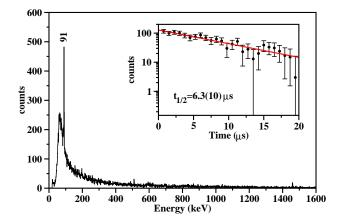


FIG. 11: (color on-line) Gamma-ray energy spectrum observed in coincidence with $^{122}{\rm Ag}$ ions. The inset shows the time distribution of the 91-keV transition.

1. ^{122}Aq

Prior to our study two isomeric states with half-lives of 0.20 s and 0.55 s and $J^{\pi} = (9-)$ and (1-) were observed in ¹²²Ag [11, 32], but no isomeric decay transitions had been seen. The present work reports on a new shorter-lived isomer, observed in the relativistic fission of ²³⁸U and the fragmentation of ¹³⁶Xe. In these experiments the FRS was tuned to transmit ¹²⁰Rh and ¹²⁶Cd respectively.

Fig. 11 shows a γ -ray spectrum observed in delayed coincidence with the 122 Ag ions within a 8.75- μ s wide time window opened 2.75 μ s after implantation. A single γ -ray with an energy of 91 keV is observed. The inset of Fig. 11 shows the time distribution of the 91-keV transition. A half-life of $t_{1/2} = 6.3(10) \ \mu$ s was obtained from the slope, which suggests E1 or E2 multipolarity, given that only $B(E1) = 4.8(8) \times 10^{-8}$ W.u. and B(E2) = 0.133(23) W.u. calculated with $\alpha(91\gamma; E1) = 0.2092$ and

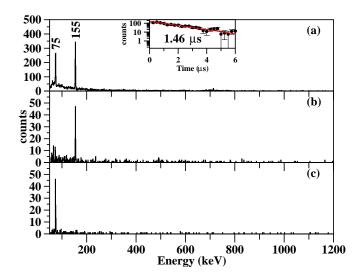


FIG. 12: (color on-line) Gamma-ray energy spectra observed in coincidence with ¹²⁴Ag ions. (a) total projection; (b) γ rays in coincidence with the 75-keV transition; (c) γ -rays in coincidence with the 155-keV transition; (inset) a summed time spectrum for the 75-keV and the 155-keV transitions.

 $\alpha(91\gamma; E2) = 2.02$ [30] are consistent with the hindrance factor systematics [31].

Similar low-lying μ s isomeric states were observed in the neutron-rich ^{126,128,130}In [19] and related to the decay of the 1⁻ and 3⁺ states. Also, an excited 1⁺ state is present in ^{126,128,130}In [19]. It is 1692 keV above the 3⁺ level in ¹³⁰In and decreases in energy to 688-keV above the 3⁺ ground state in ¹²⁶In. In ¹²²Ag, however, 3⁺ is assigned to the ground state [32] on the basis of the log $ft\approx 5.4$ and 5.9 to the daughter 2+ and (4+) levels, respectively, and (1⁻) is assigned to the 0.55-s isomer in [11]. Therefore, based on the analogy with ^{126,128,128}In, $J^{\pi} = (1^+)$ was tentatively assigned to the isomeric level observed in the present study. Given that the multipolarity of the 91 keV transition is E1 or E2, the final state can be the (1⁻) excited state or the (3⁺) ground state.

The level energy $E(1^-) \approx 22$ keV of the 0.55-s isomer is estimated from its half-life and the B(M2) transition strength in ^{126,128}In [19]. This enables the placement of the (1^-) state in between the (1^+) isomeric state and the ground state of ¹²²Ag.

2. ^{124}Aq

Prior to our study, two γ -rays with energies of 155 keV and 1132 keV were observed in mutual coincidence and associated with ¹²⁴Ag [24].

and 1192 keV were observed in Interact constraint associated with ¹²⁴Ag [24]. In the present work, ¹²⁴Ag was observed in the ¹²⁰Rh FRS settings from ²³⁸U fission and in the ¹²⁶Cd and ¹³⁰Cd FRS settings from fragmentation of the ¹³⁶Xe beam. Fig. 12 shows γ -ray spectra, observed in delayed coincidence with ¹²⁴Ag nuclei within a 5.75 μ s time win-

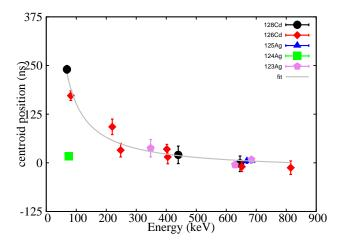


FIG. 13: (color on-line) Time-walk correction for the Ge detectors. Details about the $^{124}{\rm Ag}$ data point are presented in the text.

dow opened 450 ns after implantation. Two transitions with energies 75 keV and 155 keV were observed to be in coincidence. The two γ -rays are observed also in [26]. The 1132-keV line, reported previously in [24], is not confirmed by the present study. The inset of Fig. 12(a) shows the summed time spectrum for the 75-keV and 155-keV transitions and the half-life, obtained from the fit to the slope is 1.46(20) μ s, which is consistent with the 1.62⁺²⁹₋₂₄ μ s in [26].

The 155-keV γ -ray is delayed with respect to the 75keV γ -ray, which enables the ordering made in the level scheme in Fig. 10. However, the two transitions are of low energy and therefore a time-walk correction has to be made in order to properly determine the half-life of the intermediate state. The time-walk of the prompt distribution as a function of the energy was determined by using data for 126,128 Cd from [15, 33] and for 123,125 Ag from the present experiment. Time distributions, calculated as the difference $T = t_1 - t_2$ between the detection time of the feeding t_1 and de-exciting t_2 transitions, were analyzed. The centroids of the prompt distribution were obtained for several transitions in ^{126,128}Cd and ^{123,125}Ag where the level of interest is fed by a low-energy transition and de-excited by a high-energy transition. The centroid of the time distribution is plotted on Fig. 13 as a function of the low-energy feeding transition. The energy-time dependence was fitted with a function of the type $T(E_{\gamma}) = a/E_{\gamma} + b$, where T is the centroid of the time distribution, E_{γ} is the energy of the feeding transition in keV and a = 17228 ns keV, b = -20.6 ns are the parameters obtained from the fit. A mirror symmetric function [34] for the position of the prompt distribution can be obtained from a set of states fed by a high-energy transition and decaying via a low-energy transition. In the ¹²⁴Ag case, the two transitions have low energies. Therefore, the ¹²⁴Ag data point was plotted on Fig. 13 after time-walk correction was applied for the 75-keV feeding transition. Thus, a half-life of

TABLE III: Decay properties of the isomeric state in ¹²⁴Ag. Level energy (E_i) , half-life $(T_{1/2})$, γ -ray energy (E_{γ}) , relative intensity (I_{γ}) and the experimental total conversion γ -ray coefficient (α_{exp}) obtained for the 75-keV transition and compared to the theoretical total conversion coefficients (α_{th}) calculated for E1, M1, E2 and M2 multipolarities.

$\begin{array}{cc} E_i & T_{1/2} \\ (\text{keV}) & (\mu \text{s}) \end{array}$		I_{γ}	α_{exp}	 $\frac{\alpha_{th}}{M1}$	
	75	74(38)	0.4(8);0.8(9)	0.95	

0.14(5) μ s was obtained from the difference between the ¹²⁴Ag data point and the $T(E_{\gamma})$ value for $E_{\gamma}=155$ keV. The $B(E1) = 5.0(18) \times 10^{-7}$ W.u. and B(E2) = 0.9(4) W.u., values, calculated for the 155-keV transition with $\alpha(155\gamma; E1) = 0.0457$ and $\alpha(155\gamma; E2) = 0.303$ [30], are consistent with the systematics [31]. An M1/E2 multipolarity assignment for the 155-keV transition is also possible for $\delta \leq 0.1$.

Table III shows that the 75-keV transition has an intensity of 74(38)% of that of the 155-keV transition. The intensity balance for the 155-keV level leads to $\alpha(75\gamma) = 0.4(8)$ in case of pure *E*1 155-keV transition and to $\alpha(75\gamma) = 0.8(10)$ if 155-keV transition is a pure *E*2 transition. These conversion coefficients are consistent with an *E*1 nature of the 75-keV transition. Thus, $B(E1) = 3.2(5) \times 10^{-7}$ W.u. was obtained with $\alpha(75\gamma; E1) = 0.363$.

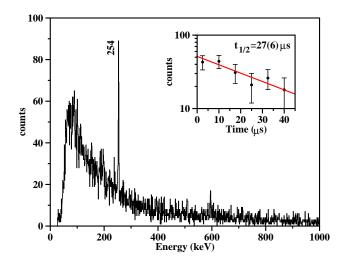


FIG. 14: (color on-line) Gamma-ray energy spectrum observed in delayed coincidence with the $^{126}\mathrm{Ag}$ ions. (inset) Time spectrum gated on the 254-keV transition.

Since $J^{\pi} \geq 2$ was assigned to the ground state of ¹²⁴Ag [35] and given no other experimental data is available, the spin/parity assignments to the levels in ¹²⁴Ag are based on analogy with ¹²²Ag and the systematics for the neutron-rich indium nuclei [19].

3. ^{126}Ag

¹²⁶Ag is the most neutron-rich nucleus in the silver isotopic chain studied in the present experiment. The ions were transmitted through the FRS in the ¹³⁰Cd setting during the ¹³⁶Xe beam fragmentation experiment. The energy spectrum, shown on Fig. 14, was incremented for delayed transitions in coincidence with the ¹²⁶Ag ions within a 48- μ s wide time window placed 0.58 μ s after the prompt- γ flash. A single γ ray at energy of 254 keV was detected by RISING. The inset of the figure presents the time distribution of the 254-keV line and a half-life of 27(6) μ s was obtained from the slope. The isomeric transition in ¹²⁶Ag is also reported in [26] and a lower limit of the half-life is given to be 20 μ s.

An M2 multipolarity assignment for the isomeric transition is based on comparison between the measured halflife with the Weisskopf estimates for the partial halflife of a 254-keV transition, and the hindrance factor systematics for low-lying transitions in the mass region 100 < A < 132 [31]. B(M2) = 0.037(9) W.u. is calculated with $\alpha(254\gamma; M2) = 0.1645$ [30]. The M2 nature of the isomeric transition is also consistent with the isomeric decay in the ${}^{128}_{49}$ In₇₉ isotone as shown in Fig. 10, where the $J^{\pi} = (1^-)$, $t_{1/2}=23 \ \mu$ s isomer decays via a 248-keV M2 transition to the (3⁺) ground state with B(M2) = 0.047(5) W.u. Therefore, (1⁻) and (3⁺) are assigned to the 254-keV and the ground state levels in 126 Ag.

IV. DISCUSSION

A. odd-A

The systematics, presented in Fig. 5, show that the level energies in the odd-mass silver nuclei evolve smoothly with the neutron number following the trend of the first 2^+ level of the Cd core. Often, such states are interpreted as core coupled states.

Based on the relative positioning of the $7/2^+$ level with respect to the $9/2^+$ level, two groups of nuclei can be distinguished. For $N \leq 54$ the $7/2^+$ level energy is higher than the $9/2^+$ level energy. For N > 54 the relative positioning of the two levels inverts. Extrapolating the trend towards N = 82, it can be expected that $9/2^+$ becomes the ground state again. While the group of nuclei with less then six valence particles or holes can be understood in the single-particle framework the anomalous position of the j-1 = 7/2 state hints at a more complex structure.

The origin of this anomaly was initially related to the three-proton cluster configuration [36]. Having 47 protons, the only available proton sub-shell for the silver valence proton holes is $1g_{9/2}$. Also, given that this is a unique-parity orbit, the low-lying positive parity states can arise only from the $\pi g_{9/2}^{-3}$ configuration. By using

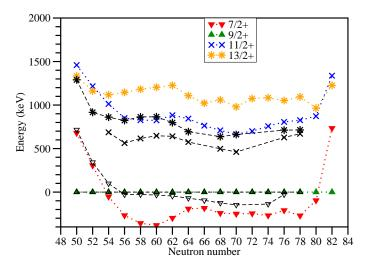


FIG. 15: (color on-line) Evolution of the $\pi g_{9/2}^{-3}$ cluster in odd-A Ag nuclei. The theoretical level energies are plotted with colored symbols and compared to the experimental level energies in black. The same symbols are used for theoretical and experimental levels of a given spin and parity.

the expansion coefficients of the three-particle matrix elements of a two-body interaction in terms of two-particle matrix elements for the $\{j^{-3}\}$ configuration of identical nucleons [37], energy spectra were calculated for the ${}^{97-129}_{47}$ Ag₅₀₋₈₂ isotopes. Fig. 15 shows the energy spectra, obtained from

$$< j^{3}\alpha; JM|H|j^{3}\alpha; JM> = 3\sum_{J'} [j^{2}(J')jJ|\}j^{3}J]^{2}A_{J'},$$
(1)

where $A_{J'}$ are the two-body matrix elements, parametrized with respect to the neighboring eveneven cadmium nuclei, and $[j^2(J')jJ|]j^3J$ are the coefficients of fractional parentage listed in [38]. With the exception of ${}^{101}Ag_{54}$ and ${}^{125}Ag_{78}$, this simple approach gives a good overall description of the experimental data and in particular it reproduces correctly the sequence of the levels, hinting at the importance of the $\pi g_{9/2}^{-3}$ cluster configuration in understanding the structure of the silver nuclei. However, the systematics in Fig. 15 show also that the theoretical $11/2^+$ and $13/2^+$ level energies are systematically overestimated and the description of the $7/2^+$ level energy in ${}^{103-109}_{47}$ Ag₅₆₋₆₂ and in ${}^{123}_{47}Ag_{76}$ is poor. Moreover, the negative-parity $13/2^-$ and $17/2^-$ levels in ${}^{123,125}Ag$, are outside the model space. A more realistic description of the excited states in the odd-mass silver isotopes, and in $^{123,125}Ag$ nuclei in particular, should include a larger space and a certain degree of collectivity. A small quadrupole deformation was suggested already at ¹⁰¹Ag₅₄ to account for the E3 isomeric transition strength between the $1/2^{-1}$ and $7/2^+$ states [39]. Further away from the N = 50magic number rotational bands based on the $\pi 7/2^+$ [413] Nilsson orbit appear [40]. As the N = 82 magic number is approached, a reduction of collectivity should take

place and the excited states are expected to have purer wave functions.

Given that the above approach does not take into account the proton-neutron and neutron-neutron interactions, which are important in the mid-shell and transitional regions, shell model calculations were performed for the $^{123-129}$ Åg odd-even nuclei using the NuShell code [41]. The full jj45pn space, involving $1f_{5/2}$, $2p_{3/2}$, $2p_{1/2}$, $1g_{9/2}$ proton and $1g_{7/2}$, $2d_{5/2}$, $2d_{3/2}$, $3s_{1/2}$, $1h_{11/2}$ neutron orbitals was used. The theoretical spectra, shown in Fig. 16 are obtained with the jj45pna interaction, parametrized with respect to the nuclei lying close to the doubly magic ¹³²Sn. The theoretical level energies evolve smoothly from 129 Ag to 123 Ag, predicting the $9/2^+$ state to be the lowest-lying positive-parity state. In ¹²⁹Ag, the wave function of the $J^{\pi} = 9/2^+$ ground state and the $J^{\pi} = 11/2^+ - 17/2^+$ yrast states consist of almost pure $\pi 1 g_{9/2}^{-3}$ configuration with an amplitude of 68% for the ground state. In the lighter 123,125 Ag the respective wave functions are more fragmented, because of the larger valence space. Even though, the positive parity states observed in ^{123,125}Ag are present in the calculated level schemes, their sequence is incorrect. In particular, the $7/2^+$ level energy in ¹²³Ag appears 635 keV above the $9/2^+$ state and the ordering of the $11/2^+, 13/2^+$ doublet is opposite to the experimental level scheme. Also, the energies of the isomeric $17/2^{-}$ and $13/2^{-}$ levels in ^{123,125}Ag are overestimated by NuShell by 300 to 500 keV. Similar deviations from the experimental data were observed also in the neutron-rich indium isotopes [19]. The Shell model with the jj45pna interaction and $e_p = 1.35$ and $e_n = 0.78$ effective charges gives an overestimated $B(E2; 17/2^- \rightarrow 13/2^-)=18.5$ W.u. value for the isomeric 48-keV transition in ¹²³Ag with respect to the experimentally observed 6.8(8) W.u. given in sect.III.A.1.

A different theoretical approach was given many years ago by a model where a cluster of three valence protons was coupled to quadrupole vibrations [42]. In these calculations, the particles are allowed to move in the $\pi g_{9/2}, \; \pi p_{1/2}$ and $\pi p_{3/2}$ sub-shells and are coupled to a Sn vibrational core. Even though, there are no specific calculations for the neutron-rich silver isotopes, a qualitative analysis can be made given that the even-even medium-mass cadmium nuclei have a smooth behavior with their first phonon being at approximately 500-600 keV. A good overall description of the medium-mass silver nuclei, where the j-1 anomaly takes place, can be obtained with a coupling parameter strength $a \ge 0.7$. The energy levels were calculated in [42] for the negative parity states up to $19/2_1^-$ and for the positive-parity states up to $13/2_1^+$. The $7/2_1^+$ level has a seniority v = 3 zerophonon and one-phonon component, as well as a v = 1one-phonon contribution, each with an amplitude of approximately 20%. The $9/2^+_1$ level has a dominant contribution of the v = 1 zero-phonon component with an amplitude of 30% and a v = 3 one-phonon component with a contribution of 17%. The $11/2^+$ state is more

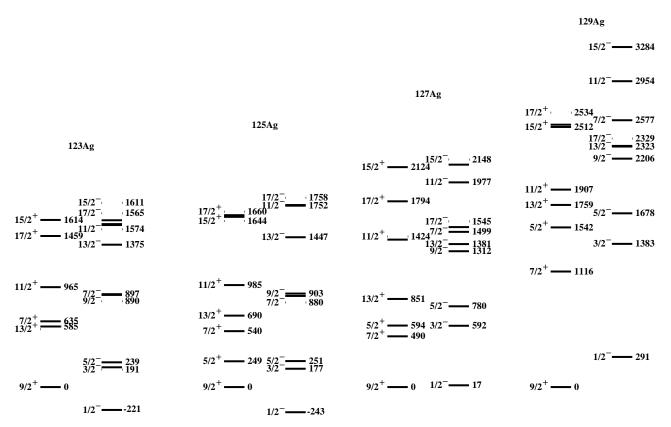


FIG. 16: The results of Shell-model calculations for ^{123,125,127,129} Ag, obtained with the jj45pna interaction.

fragmented with v = 3 zero-phonon, v = 1 one-phonon and v = 2 two-phonon components with amplitudes of 16%, 21% and 12%, respectively. For the $13/2^+$ state, the components with amplitudes higher than 10% are the v = 3 zero-phonon and the v = 1 one-phonon.

The model calculations give $B(E2; 17/2_1^- \rightarrow 13/2_1^-) =$ 18.4 W.u. or 16.0 W.u. values for the 48-keV isomeric transition in ¹²³Ag, obtained with two sets of effective charges $e_{eff}^{s.p.} = 2$ and $e_{eff}^{vib} = 2$ and 2.5. Both values overestimate the experimental one. Nevertheless, the model gives a good qualitative description of the level sequence and the multiplet structure in particular, hinting at the importance of zero- and one- phonon excitations in understanding the structure of the lowest-lying positive-parity yrast states.

In the low spin regime, the cluster-vibration and the shell model predict different transition strengths. The shell model calculations give $B(E2, 9/2_1^+ \rightarrow 7/2_1^+) = 4.8$ W.u. for the 27-keV transition in ¹²³Ag, while the cluster-vibration model predicts a more enhanced trans

sition with $B(E2, 9/2_1^+ \rightarrow 7/2_1^+) = 27.5$ W.u. Even though, the present experiment does not allow the measurement of the half-life and the mixing ratio of the 27keV transition in ¹²³Ag, the models have clear predictions which can be tested in future experiments.

B. even-A

The low-lying excited states in the odd-odd neutronrich silver nuclei can be described by using the clustervibration model, where the proton-neutron residual interaction is a result of quadrupole and spin vibration phonon exchange between the odd particles and the nuclear core [10]. As a result, split multiplets with level energies $E[(j_p, j_n)J]$ as a function of the nuclear spin Jarise. The level energies obey the parabolic rule

$$E[(j_p, j_n)J] = E_{j_p} + E_{j_n} + \delta E_2 + \delta E_1, \qquad (2)$$

where the quadrupole δE_2 and spin-vibrational δE_1 contributions to the splitting of the multiplet are given by

$$\delta E_2 = -\alpha_2 \mathscr{V} \frac{[J(J+1) - j_p(j_p+1) - j_n(j_n+1)]^2 + J(J+1) - j_p(j_p+1) - j_n(j_n+1)}{2j_p(2j_p+2)2j_n(2j_n+2)} + \mathscr{V} \frac{\alpha_2}{12}$$

$$\delta E_1 = -\alpha_1 \xi \frac{J(J+1) - j_p(j_p+1) - j_n(j_n+1)}{(2j_p+2)(2j_n+2)} .$$
(3)

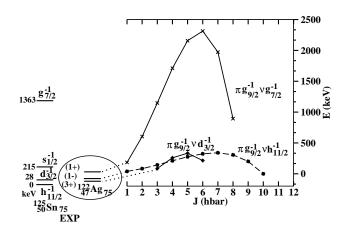


FIG. 17: Proton-neutron quasi-particle multiplets in ¹²²Ag. Neutron single-particle states in ¹²⁵Sn are taken from [44].

Here, E_{j_p} and E_{j_n} denote the quasi-proton $|j_p\rangle$ and the quasi-neutron $|j_n\rangle$ energies, and are deduced from the experimental data. j_p and j_n are the proton and neutron total angular momenta, and $J = |j_p - j_n|, ..., (j_p + j_n)$ is the nuclear total angular momentum. If $|j_p\rangle$ and $|j_n\rangle$ are both particle-like or both hole-like the parameter $\mathcal{V} = 1$, otherwise $\mathcal{V} = -1$. The parameter ξ is defined as $\xi = 1$ if the Nordheim number $\mathcal{N} = j_p - l_p + j_n - l_n = -1$ and $\xi = (2j_p + 2)(2j_n + 2)/(2j_p2j_n)$ if $\mathcal{N} = 1$. Otherwise, $\xi = -(2j_p + 2)/2j_p$ for $\mathcal{N} = 0^-$ and $\xi = -(2j_n + 2)/2j_n$ for $\mathcal{N} = 0^+$, where the symbols $\mathcal{N} = 0^-$ and $\mathcal{N} = 0^+$ distinguish the cases $j_n - l_n = -1/2$, $j_p - l_p = 1/2$ and $j_n - l_n = 1/2$, $j_p - l_p = -1/2$. The quadrupole and spin vibration coupling strengths are defined as

$$\begin{aligned} \alpha_2(j_p, j_n) &= \alpha_2^{(0)} |(U_{j_p}^2 - V^2 j_p) (U_{j_n}^2 - V_{j_n}^2)| , \\ \alpha_1(j_p, j_n) &= \alpha_1^{(0)} , \end{aligned}$$
(4)

where V_j^2 is the occupation probability for the level j and $U_j^2 = 1 - V_j^2$. This approach was used extensively in the mid-shell in-

This approach was used extensively in the mid-shell indium isotopes [43], where a good overall agreement with the experimental data was achieved. The level energies of ¹²²Ag were calculated by using the single-particle neutron energies taken from the ¹²⁵Sn₇₅ level scheme [44], which is presented in Fig. 17. The neutron occupation probabilities, listed in Table IV, were calculated from the spectroscopic factors S, obtained in the ¹²⁴Sn(d,p)¹²⁵Sn₇₅ reaction [45]. The coupling strengths $a_1^{(0)} \approx 15/A = 0.12$ MeV and $a_2^{(0)} = 382\beta_2^2(\hbar\omega_2)^{-1} = 16.23$ MeV were deduced from the β_2 and the E_{2+} energy of the first phonon excitation in ¹²⁴Cd. The proton occupation probability $V(\pi 1g_{7/2})^2 = 0.80$ is deduced from [46].

Fig. 17 shows the calculated parabolas for the $\pi g_{9/2}^{-1} \otimes \nu g_{7/2}^{-1}$, $\pi g_{9/2}^{-1} \otimes \nu d_{3/2}^{-1}$ and $\pi g_{9/2}^{-1} \otimes \nu h_{11/2}^{-1}$ multiplets in ¹²²Ag. Within each of the multiplets, the excited states decay via fast M1 transitions, and hence the observed isomeric states can arise only from transitions connecting

	J^{π}	E (keV)	conf.	S	V_k^2	
	$11/2^{-}$	0	$\nu 1h_{11/2}$	0.42	0.58	
	$3/2^+$ $1/2^+$	28	$\nu 2d_{3/2}$	0.44	0.56	
	$1/2^+$	215	$\nu 3s_{1/2}$	0.33		
	$7/2^+$	1363	$\nu 1g_{7/2}$	0.038	0.96	
				1		-548
				1		.240
		1+		1 ⁺		405
				1 -		403
		3+—	231			
1+-		134				
3+-						
1 12 4	⁴ ₇ Ag ₇₇	1^{-}_{126}	0 Ag ₇₉	$3^{+}_{128}_{47}$	Ag ₈₁	·0

FIG. 18: Partial theoretical level schemes for $^{122-128}$ Ag obtained with the jj45pna interaction.

states of different multiplets. The lowest-lying states, belonging to each of the multiplets, are the 1^- , 3^+ and 1^+ states, which is consistent with the experimental data.

Shell model calculations were also performed for $^{122-128}$ Ag with the full jj45pn space. Results are presented in Fig. 18. In 128 Ag, the main component of the 1^+ wave function (w.f.) is $\pi g_{9/2}^{-1} \otimes \nu g_{7/2}^{-1}$ with an amplitude of 30%, followed by $\pi p_{1/2}^{-2} \otimes \nu g_{7/2}^{-1}$ with 10%. The w.f. of the 3^+ state has a leading $\pi g_{7/2}^{-1} \otimes \nu d_{3/2}^{-1}$ component with an amplitude of 39%. Weaker components are $\pi p_{1/2}^{-2} \otimes \nu d_{3/2}^{-1}$ and $\pi p_{3/2}^{-2} \otimes \nu d_{3/2}^{-1}$ with 13% and 11%, respectively. The 1^- state consists of $\pi g_{9/2}^{-1} \otimes \nu h_{11/2}^{-1}$, contributing 34% of the w.f., and $\pi p_{1/2}^{-2} \otimes \nu h_{11/2}^{-1}$ which has an amplitude of 24% of the w.f. All other components contribute with smaller amplitudes. In the lighter nuclei, these configurations become diluted and the wave functions are much more fragmented. The relative position of the theoretical 1^+ and 3^+ is the same as the ordering of the experimental levels. However, in com-

trast to the spin/parity assignments made in the present work, the theoretical 1⁻ is pushed below the 3⁺ states in ^{124,126}Ag. The behavior of the 1⁻ level in the neutronrich even-even Ag nuclei is not surprising, since in the neutron-rich even-A indium nuclei a strong variation of the 1⁻ state with respect to the 3⁺ state is also observed and attributed to a weakening of the effects of the p - ninteraction when moving from ¹²⁹In₈₂ to ¹²⁶In₇₈ [19]. It was suggested also that the underestimation of the p - ninteraction in the region of nuclei with N < 82 may limit the predictive power of the Shell model.

V. CONCLUSIONS

This work presents results on two previously known sub-microsecond isomers and on two new isomeric states in ^{123,125}Ag. Because of the high efficiency and granularity of RISING, coincidences were established enabling the construction of the level schemes. A new microsecond isomer was observed in ¹²²Ag. The isomeric state in ¹²⁴Ag is observed to decay via a 75-keV transition and a half-life of the intermediate state was deduced. An isomeric state with a half-life of 27(6) μ s is observed in ¹²⁶Ag. The spin/parity assignments are based on the systematics and the observed decay pattern.

The positive-parity states of the odd-mass nuclei were analyzed within a $\pi g_{9/2}^{-3}$ coupling scheme, based on a simple angular momentum re-coupling algebra, and the results compared to shell model calculations, performed in a larger space. A reasonable description of the isomeric $17/2^-$ and the $13/2^-$ level energies is achieved. The biggest discrepancy between the theoretical calculations

- M. Goeppert-Mayer, Phys. Rev. 74, 235 (1948); Phys. Rev. 78, 16 (1949)
- [2] J. Dobaczewski, I. Hamamoto, W. Nazarewicz and J.A. Sheikh, Phys. Rev. Lett. 72, 981 (1994)
- [3] M. M. Sharma and A. R. Farhan, Phys. Rev. C65, 044301 (2002)
- [4] W.-T. Chou, R.F. Casten, and N. V. Zamfir, Phys. Rev. C51, 2444 (1995)
- [5] B. Pfeiffer, K.-L. Kratz and F.-K. Thielemann, Z. Phys. A357, 235 (1997)
- [6] I. Dillmann et al., Phys. Rev. Lett. 91, 162503 (2003)
- [7] A. Jungclaus et al., Phys. Rev. Lett. 99, 132501 (2007)
- [8] S. Lalkovski and P. Van Isacker, Phys. Rev. C79, 044307 (2009)
- [9] T. Sumikama et al., Phys. Rev. Lett. 106, 202501 (2011)
- [10] V. Paar, Nucl. Phys. A**331**, 16 (1979)
- [11] K.-L. Kratz, B. Pfeiffer, F.-K. Thielemann and W. B. Walters, Hyp. Int. **129**, 185 (2000)
- [12] J. A. Pinston, C. Foin, J. Genevey, R. Béraud, E. Chabanat, H. Faust, S. Oberstedt and B. Weiss, Phys. Rev. C61, 024312 (2000)
- [13] R. Lozeva et al., Phys. Rev. C77, 064313 (2008)
- [14] S. Pietri et al., Phys. Rev. C83, 044328 (2011)

and the ¹²³Ag data is in the $7/2^+$ level energy, which appears 635 keV above the ground state. In ^{123,125}Ag, the theoretical level energy for the $11/2^+$ is also overestimated by approximately 300 keV. Further qualitative analysis was made in the framework of the clustervibration model.

The excited states in the even-mass silver nuclei were analyzed with the shell model and within a phenomenological approach based on a quadrupole and spinvibrational proton-neutron interaction.

Even though the phenomenological approaches used in the present work give a satisfactory description of particular levels, more realistic calculations using a larger valence space fail in reproducing the level energy sequence in several cases. This may be explained by an inapplicability of the p-n interaction parametrized with respect to the nuclei placed close to ¹³²Sn and by a certain degree of collectivity presented in the nuclei with few valence holes to the N = 82 and Z = 50 magic numbers. Nevertheless, the intruder $\pi g_{9/2}$ and $\nu h_{11/2}$ orbits seem to play an important role in understanding the structure of the neutron-rich silver nuclei and the isomerism in ¹²²⁻¹²⁶Ag in particular.

Acknowledgments

This work is supported by the Bulgarian National Science Fund under contract No: DMU02/1, UK STFC, Royal Society, the Spanish Ministerio de Ciencia e Innovación under contracts FPA2009-13377-C02-02 and FPA2011-29854-C04-01 and the Spanish Consolider-Ingenio 2010 Programme CPAN (CSD2007-00042), the Swedish Science Council and OTKA contract number K100835.

- [15] L. Cáceres et al., Phys. Rev. C79, 011301 (2009)
- [16] F. Naqvi et al., Phys. Rev. C82, 034323 (2010)
- [17] M. Górska et al., Phys. Lett. B672, 313 (2009)
- [18] P. H. Regan, Int. J. Mod. Phys. E17, 8 (2008)
- [19] A. Scherillo et al., Phys. Rev. C70, 054318 (2004)
- [20] A. M. Bruce et al., Phys. Rev. C82, 044312 (2010)
- [21] H. Geissel, Nucl. Instr. Methods Phys. Res. B70, 286 (1992)
- [22] S. Pietri et al., Nucl. Isntr. Meth. B261, 1079 (2007)
- [23] I. Stefanescu et al., Eur. Phys. J. A42, 407 (2009)
- [24] B. E. Tomlin, PhD Thesis, Michigan State University (2006)
- [25] S. Lalkovski et al., Rutherford Centennial Conference, Manchester, UK (2011)
- [26] D. Kameda et al., Phys. Rev. C86, 054319 (2012)
- [27] W. Andrejtscheff *et al.*, Nucl. Instr. Meth. **204**, 123 (1982)
- [28] D. De Frenne, Nucl. Data Sheets 110, 2081 (2009)
- [29] S. Ohya, Nucl. Data Sheets **102**, 547 (2004)
- [30] T. Kibédi, T. W. Burrows, M. B. Trzhaskovskaya, P. M. Davidson, C. W. Nestor Jr., Nucl. Intr. Meth., A589, 202 (2008)
- [31] S. Lalkovski et al., J. Phys.: Conf. Ser. 366, 012029

(2012)

- [32] T. Tamura, Nucl. Data Sheets 108, 455 (2007)
- [33] N. Hoteling et al., Phys. Rev. C76, 044324 (2007)
- [34] J. M.Régis, G. Pascovici, J. Jolie, M. Rudigier, Nucl. Instr. Meth. in Phys. Res. A622, 83 (2010)
- [35] J. Katakura, Z. D. Wu, Nucl. Data Sheets 109, 1655 (2008)
- [36] L.S. Kisslinger, Nucl. Phys. 78, 341 (1966)
- [37] K. Heyde, *The Nuclear Shell model*, Springer-Verlag 1994
 [38] I. M. Band and Yu. I. Kharitonov, Nucl. Data Tables 10, 107 (1971)
- [39] V. R. Casella, J. .G. Knight and R. A. Nauman, Nucl.

Phys. A239, 83 (1975)

- [40] J. K. Hwang, et al., Phys. Rev. C65, 054314 (2002)
- [41] B. A. Brown et al., MSU NSCL Report, No1289 (2004)
- [42] V. Paar, Nucl. Phys. A**211**, 29 (1973)
- [43] T. Kibédi et al., Phys. Rev. C37, 2391 (1988)
- [44] J. Katakura, Nucl. Data Sheets **112**, 495 (2011)
- [45] C. R. Bingham and D. L. Hillis, Phys. Rev. C8, 729 (1973)
- [46] S. Y. Van Der Werf, B. Fryszczyn, L. W. Put, and R. H. Siemssen, Nucl. Phys. A273, 15 (1976)