arXiv:1212.4377v2 [nucl-th] 5 Mar 2013

Giant Quadrupole Resonances in ²⁰⁸Pb, the nuclear symmetry energy and the neutron skin thickness

X. Roca-Maza^{1,2}, M. Brenna^{1,2}, B. K. Agrawal³, P. F.

Bortignon^{1,2}, G. Colò^{1,2}, Li-Gang Cao⁴, N. Paar⁵, and D. Vretenar⁵

¹ Dipartimento di Fisica, Università degli Studi di Milano, via Celoria 16, I-20133 Milano, Italy

² INFN, sezione di Milano, via Celoria 16, I-20133 Milano, Italy

⁴ Institute of Modern Physics, Chinese Academy of Sciences, Lanzhou 730000, China

⁵ Physics Department, Faculty of Science, University of Zagreb, Zagreb, Croatia

(Dated: October 29, 2018)

Recent improvements in the experimental determination of properties of the Isovector Giant Quadrupole Resonance (IVGQR), as demonstrated in the A = 208 mass region, may be instrumental for characterizing the isovector channel of the effective nuclear interaction. We analyze properties of the IVGQR in ²⁰⁸Pb, using both macroscopic and microscopic approaches. The microscopic method is based on families of non-relativistic and covariant Energy Density Functionals (EDF), characterized by a systematic variation of isoscalar and isovector properties of the corresponding nuclear matter equations of state. The macroscopic approach yields an explicit dependence of the nuclear symmetry energy at some subsaturation density, for instance $S(\rho = 0.1 \text{ fm}^{-3})$, or the neutron skin thickness Δr_{np} of a heavy nucleus, on the excitation energies of isoscalar and isovector GQRs. Using available data it is found that $S(\rho = 0.1 \text{ fm}^{-3}) = 23.3 \pm 0.6$ MeV. Results obtained with the microscopic framework confirm the correlation of the Δr_{np} to the isoscalar and isovector GQR energies, as predicted by the macroscopic model. By exploiting this correlation together with the experimental values for the isoscalar and isovector GQR energies, we estimate $\Delta r_{np} = 0.14 \pm 0.03$ fm for ²⁰⁸Pb, and the slope parameter of the symmetry energy: $L = 37 \pm 18$ MeV.

PACS numbers: 21.60.Jz, 21.65.Ef, 24.30.Cz

I. INTRODUCTION

The Isoscalar Giant Quadrupole Resonance (ISGQR) was discovered in the 70s in inelastic electron and proton scattering experiments [1-3]. For an experimental review we refer to [4]. Whereas the features of the low-lying quadrupole excitations depend on the number of particles outside closed shells [5] – similarly to what occurs for the low-energy peak appearing in the isoscalar dipole response of neutron-rich nuclei [6] – the high-energy modes are expected to vary smoothly with the mass number A. In the case of the ISGQR, the excitation energy $E_r^{\rm IS}$ can be estimated – considering the nucleus a quantal harmonic oscillator (QHO) – to be proportional to the shell energy-gap $\hbar\omega_0$ and, if the nuclear effective interaction is also velocity-dependent, to the nucleon effective mass, namely $\sqrt{m/m^*}$ (cf. Ref. [7]). Because of this proportionality, the comparison of microscopic self-consistent calculations with experiments on the ISGQR has provided valuable information on the value of m^* [8], one of the most important quantities that characterize nucleons embedded in the nuclear medium [9].

At variance with the ISGQR, its isovector counterpart has remained elusive for quite a long time because of lack of selective experimental probes that can excite this resonance. The accuracy in the experimental determination of the Isovector Giant Quadrupole Resonance (IVGQR) has been considerably improved only recently [10]. This important achievement will enable future measurements in different mass regions. The excitation energy of the IVGQR, E_x^{IV} , is expected to vary smoothly with A. Opposite to the ISGQR case, in the IVGQR neutrons and protons oscillate out of phase. Within the QHO assumption, the excitation energy of the high energy isovector mode should be correlated both with the shell gap $(\hbar\omega_0)$ and with the symmetry energy, as discussed below. Even though the symmetry energy $S(\rho)$ is a basic component of the nuclear matter equation of state, it is still significantly undetermined [11–14]. At saturation density the symmetry energy is usually expressed in terms of its value, $J = S(\rho_{\infty})$, and density slope, $L = 3\rho_{\infty}\partial_{\rho}S(\rho)|_{\rho_{\infty}}$. Also in the IVGQR case, for velocity dependent potentials parameterized in terms of an effective mass, the shell gap is modified as follows $\hbar\omega_0 \to \sqrt{m/m^*}\hbar\omega_0$.

In Section II the theoretical basis of the nonrelativistic Skyrme and covariant Energy Density functionals (EDFs) is briefly presented. The formalism used in the present calculations is also outlined: mainly the Random Phase Approximation (RPA), and to some extent the features of the Particle Vibration Coupling (PVC) approach. Section III is divided into two parts. In Subsection III A we analyze the strength functions and transition densities of the ISGQR and IVGQR in ²⁰⁸Pb. In addition, the width of the IVGQR is evaluated using the PVC method. In Subsection III B we derive a macroscopic model for the dynamics of the IVGQR. A detailed analysis of excitation energies of the ISGQR and IVGQR is performed employing two families of EDFs. Section IV summarizes the results and conclusions.

³ Saha Institute of Nuclear Physics, Kolkata 700064, India

II. FORMALISM

A. Mean-Field

Self-consistent mean-field (SCMF) approaches to nuclear structure have become increasingly complex and accurate. They represent an approximate realization of density functional theory (DFT) for atomic nuclei. This theory has been extensively applied to electronic systems, based on the self-consistent Kohn-Sham scheme [15–17]. In nuclear physics different kinds of functionals are used, either local or non-local, based on a nonrelativistic (Skyrme, Gogny) or covariant representation. A review of modern SCMF models can be found in Ref. [18]. A common feature of these methods is their relatively simple structure. They are usually parameterized with about 10 constants adjusted to reproduce a selected set of ground state data. SCMF models yield accurate results for basic nuclear properties such as masses, radii and deformations, extending over the the entire chart of nuclides.

Among the non-relativistic functionals, we employ here a set based on the Skyrme interaction [19, 20]. This interaction is of zero-range and density-dependent. One of the advantages of Skyrme functionals lies in the fact that the exchange terms (Fock terms) are simply proportional to the direct terms.

Covariant SCMF, or relativistic mean-field (RMF) models, have become another useful tool for the study of nuclear matter and finite nuclei [21–24]. Nucleons are considered as Dirac particles coupled to effective mesons. The theory is Lorentz invariant and therefore preserves causality and provides a self-consistent description of the spin-orbit term of the nuclear effective force. Three effective mesons comprise the minimal set necessary for a quantitative description of nuclear properties: σ, ω , and ρ – in some cases the δ meson has also been included (e.g. see Ref. [25]). Different types of effective Lagrangians have been considered. Well known examples are the Walecka-type models with linear and non-linear σ -meson self-interactions [21], such as the NL3 model [26] and, more recently, models based on density dependent finite-range meson-nucleon vertices [27, 28], or zero-range (point-coupling) interactions [29].

B. Random Phase Approximations

The introduction of a dynamical content into DFTbased models, leading to a time-dependent theory, is formally straightforward. In the realm of electronic density functionals, this scheme is called time-dependent densityfunctional theory [30]. Nuclear physics implementations exist, such as the time-dependent Hartree-Fock or timedependent RMF. The linearization of the corresponding equations leads to the random phase approximation (RPA), in which collective nuclear excitations correspond to coherent superpositions of one particle-one hole (1p1h) configurations. In particular, RPA is one of the most successful methods for the description of nuclear excitations in the energy region of giant resonances (GRs).

We briefly outline the basics of the discrete RPA formalism [31, 32]. The RPA ground state is denoted $|\tilde{0}\rangle$, and $|\nu\rangle$ stands for a generic RPA excited state. For a given multipole operator \hat{F}_{JM} , the reduced transition probability is defined as

$$B(EJ:\tilde{0}\to\nu) = \left|\langle\nu\|\hat{F}_{J}\|\tilde{0}\rangle\right|^{2}$$
$$= \left|\sum_{\rm ph} \left(X_{\rm ph}^{\nu} + Y_{\rm ph}^{\nu}\right)\langle p\|\hat{F}_{J}\|h\rangle\right|^{2}, \quad (1)$$

where $\langle p \| \hat{F}_J \| h \rangle$ is the reduced matrix element of the operator \hat{F}_{JM} , and $X_{\rm ph}^{\nu}$ and $Y_{\rm ph}^{\nu}$ are the RPA amplitudes. The strength function is defined by the relation

$$S(E) = \sum_{\nu} \left| \langle \nu \| \hat{F}_J \| \tilde{0} \rangle \right|^2 \delta(E - E_{\nu}), \qquad (2)$$

where E_{ν} is the eigenenergy associated to the RPA eigenstate $|\nu\rangle$. The *k*-moment of the strength function can be evaluated as follows:

$$m_k = \int dE E^k S(E) = \sum_{\nu} \left| \langle \nu \| \hat{F}_J \| \tilde{0} \rangle \right|^2 E_{\nu}^k.$$
(3)

A useful quantity that provides information on the spatial features of the excited state is the transition density. Its integral with the radial part of a multipole operator yields the corresponding reduced transition amplitude for the given operator. For an RPA state $|\nu\rangle$ the radial part of the transition density, defined by $\delta \rho_{\nu}(\mathbf{r}) \equiv \langle \nu | \hat{\rho}(\mathbf{r}) | \tilde{0} \rangle = \delta \rho_{\nu}(r) Y_{JM}^{*}(\hat{r})$, is calculated using the expression:

$$\delta\rho_{\nu}(r) = \frac{1}{\sqrt{2J+1}} \sum_{\rm ph} \left(X_{\rm ph}^{\nu} + Y_{\rm ph}^{\nu} \right) \langle p \| Y_J \| h \rangle \frac{u_p u_h}{r^2}, \quad (4)$$

where $u_{\alpha}(r)$ is the HF reduced radial wavefunction for the single-particle state α . The summation can run over proton and neutron states separately, thus defining the isoscalar (IS) and isovector (IV) transition densities:

$$\delta \rho_{\nu}^{\rm IS}(r) = \delta \rho_{\nu}^{n}(r) + \delta \rho_{\nu}^{p}(r)$$

$$\delta \rho_{\nu}^{\rm IV}(r) = \delta \rho_{\nu}^{n}(r) - \delta \rho_{\nu}^{p}(r).$$
(5)

More details on our implementation of the non-relativistic and relativistic RPA models can be found in Refs. [33, 34].

The isoscalar and isovector quadrupole operators are defined by the following relations:

$$\hat{F}_{2M}^{\rm IS} = \sum_{i=1}^{A} r_i^2 Y_{2M}(\hat{r}_i) \tag{6}$$

$$\hat{F}_{2M}^{\rm IV} = \sum_{i=1}^{A} r_i^2 Y_{2M}(\hat{r}_i) \tau_z(i).$$
(7)

C. Particle-vibration coupling

The SCMF approach to nuclear structure presents well-known limitations. For instance, it tends to underestimate the density of states around the Fermi energy. Moreover, SCMF models cannot account for spectroscopic factors of single-particle states, GR widths and decay properties. The nuclear field theory [35, 36], based on the particle-vibration coupling (PVC), and introduced already in Ref. [7], provides a consistent framework for the treatment of *beyond mean-field* correlations. This framework allows for correlations between the static (singleparticles) and the dynamic (phonons) parts of the meanfield.

Recently, a completely self-consistent approach to the PVC has been developed within the Skyrme framework [37]. In this work, we analyze within the same approach the strength functions of the IVGQR. The coupling to low-lying vibrations is the principal source of the GR width (the so-called spreading width) [38–40]. More information on the formalism that is used for the calculation of strength functions can be found in Refs. [41, 42]. Here we just note the two main contributions to the spreading width: the self-energy of the particle (hole) that forms the resonance, i.e. the process in which a particle (hole) excites and reabsorbs a vibration, and the vertex correction that results from the exchange of a phonon between a particle and a hole (see below).

Finally, it is important to note that the effective mass in the SCMF approach does not depend on the energy, and represents an average value for the whole nucleus as a function of the baryon density. It has been shown [9, 43] that taking into account the dynamical aspects of the nuclear mean-field is crucial for explaining the enhancement of the effective mass near the Fermi energy.

III. RESULTS

A. GQRs: strength functions and transition densities

In this subsection we analyze the main features of the strength functions associated with the isoscalar and isovector quadrupole response. Three Skyrme-type functionals, namely SAMi [44], KDE [45], SkI3 [46] and two relativistic functionals, NL3 [26] and DD-ME2 [27] are considered. The Skyrme interactions have different effective masses m^*/m (0.68, 0.76, 0.58, respectively) and yield different values for the neutron skin thickness Δr_{np} in 208 Pb (0.147 fm, 0.155 fm, 0.227 fm, respectively). The two covariant functionals are based on (i) finite-range meson exchange with non-linear self-interaction terms (NL3), and (ii) density-dependent meson-nucleon vertex functions (DD-ME2). Relativistic mean-field models are known to yield rather low values for the nonrelativistic equivalent, or Schrödinger effective mass, typically around 0.6m at saturation density [28, 47]. The

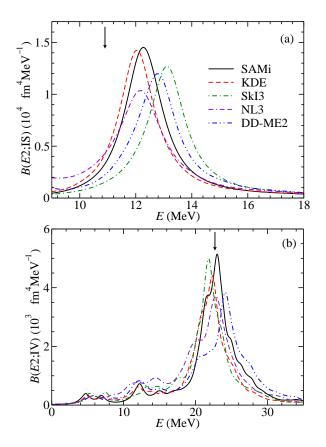


FIG. 1. (Color online) Isoscalar (a) and isovector (b) quadrupole strength functions. The strengths are calculated within the RPA for SAMi, KDE, SkI3, NL3 and DD-ME2. The experimental energies for the ISGQR (10.9 ± 0.1 MeV), and the IVGQR (22.7 ± 0.2 MeV) (weighted averages) listed in Table I are indicated by arrows.

NL3 functional predicts values of the neutron skin that are considerably larger compared to non-relativistic functionals, e.g., 0.279 fm for 208 Pb. The DD-ME2 functional yields the neutron skin thickness of 208 Pb: 0.193 fm.

Figure 1 displays the isoscalar and isovector quadrupole transition strength functions, obtained by convoluting the RPA results with Lorentzian functions. The widths are taken in such a way that the total experimental ISGQR and IVGQR widths are reproduced in the corresponding medium and high energy regions, respectively (see Table I).

We start by analyzing the isoscalar quadrupole channel in Fig. 1(a). All models considered in the present study yield the ISGQR peak at excitation energies that are higher than the experimental value indicated by the arrow. It is well known [8] that the energy of the isoscalar quadrupole resonance is closely related to the effective nucleon mass m^*/m . Empirical ISGQR energies in heavy nuclei favor an effective mass close to 1. The effect of beyond mean-field correlations on the isoscalar quadrupole strength functions were recently investigated in Ref. [42] where, by using the SLy5 interaction [48], a spreading width of the order of 2 MeV and a centroid energy of 10.9 MeV were found, in very good agreement with data.

The isovector spectrum shown in Fig. 1(b) consists of three distinct structures. The first one is the well known low-energy 2^+ state at about 5 MeV, that we do not analyze in the present study. The second is the ISGQR that appears in the energy range between 10 and 15 MeV and, finally, the IVGQR located in the region above 20 MeV. The two lower structures arise because of isospin mixing in the RPA states and, therefore, these could be excited both by isoscalar and isovector probes. In the high-energy region all interactions predict the existence of a collective IVGQR peak. Our results are in good agreement with experimental findings, both for the excitation energy of the IVGQR and the percentage of the energy-weighted sum rule (EWSR). The measured fraction for the latter is 56% [10], whereas theoretical predictions range from 50% to 65%. Note that the EWSR fraction reported in Ref. [10] refers to the classical version of the sum rule, that is, without the multiplicative factor $(1 + \kappa_Q)$, where κ_Q is the isovector quadrupole enhancement factor [33].

More details about the structure of the IVGQR are provided by transition densities associated with the main peak of the isovector response. Fig. 2(a) displays the neutron and proton transition densities, and in Fig. 2(b) we plot the corresponding isoscalar and isovector transition densities calculated with the functionals SAMi and DD-ME2. The other functionals considered in this work vield similar transition densities and we do not show their results. The positions of the proton (r_p) and neutron (r_n) root mean square (rms) radii correspond to the edges of the shaded region that, in this way, denotes the neutron skin thickness calculated with a given functional. For all functionals and, in particular for those used in Fig. 2, one notices that protons and neutrons yield similar contributions but with opposite signs to the transition densities in the surface region. This shows that the excitation is predominantly isovector. In the bulk of the nucleus one finds a non negligible isoscalar component, even when the state is mainly isovector. This is, in particular, the case for the relativistic DD-ME2 functional.

Although the aim of this work is the study of global properties, and in particular the energy of the IVGOR using relativistic and non-relativistic EDFs, we complete the theoretical analysis by calculating the width of this important resonance. The model is described in Section IIC and takes into account beyond mean-field correlations. In Fig. 3(a), we display in a diagrammatic way the processes in which a particle (hole) excites and reabsorbs a vibration (left), and the vertex correction in which a particle and a hole exchange a phonon (right). In Fig. 3(b) the probability of finding the isovector quadrupole resonance state per unit energy is plotted, calculated with the SAMi functional. Phonons with multipolarity L = 0, 1, 2, 3 and natural parity are included in the model space. The RPA model space in this calculations is taken as in Ref. [42]. With this choice, the EWSRs are satisfied up to about the 99%. As in Ref. [42],

we impose a lower cutoff on the collectivity of the intermediate RPA states for two reasons: firstly the RPA does not provide a good description of non-collective states and, secondly, phonons with low collectivity would necessitate taking into account corrections that arise from the Pauli principle. For these reasons only phonons with energy lower than 30 MeV and a fraction of EWSR larger than 5% are included as intermediate states. The single RPA state splits into two components: the peak at higher energy is barely affected by increasing the number of intermediate phonons, whereas the one at lower energy broadens and is shifted downwards as the number of phonons increases. The energy centroid is shifted by 1 MeV, from 22 MeV for the RPA to 21 MeV for the PVC model. The spreading width is 3.8 MeV. Both results are in reasonable agreement with the experimental results listed in Table I.

B. Sensitivity of the GQRs to the symmetry energy and the nucleon effective mass

Based on the QHO approach [7], in the Introduction we have discussed the main characteristics of excitation energies of isoscalar and isovector GQRs. In the ISGQR case the excitation energy can be estimated from the QHO formula,

$$E_x^{\rm IS} = \sqrt{2m/m^*}\hbar\omega_0,\tag{8}$$

where the last factor is the shell gap $\sim 41A^{-1/3}$. Such a semi-empirical approach reproduces the average trend and predicts the correlation between the ISGQR excitation energy and the nucleon effective mass that is also confirmed by microscopic calculations [8]. For the IVGQR the QHO is expected to provide a direct relation between the excitation energy and the isovector properties of a nuclear effective interaction.

To show this relation we derive a macroscopic formula for the excitation energy of the IVGQR that explicitly exhibits the connection to both the effective mass and the symmetry energy at some subsaturation density $S(\rho = 0.1 \text{ fm}^{-3})$. In a first step we bypass the dependence on the effective mass and replace it with the IS-GQR energy. In this way the value for $S(\rho = 0.1 \text{ fm}^{-3})$ will be determined from experimental results only. Subsequently a quantitative investigation of this correlation is performed for the case of ²⁰⁸Pb by employing families of EDFs.

We use available data on ISGQR and IVGQR in the A = 208 mass region (Table I) to estimate the value of the symmetry energy at 0.1 fm⁻¹. Although the IVGQR in Ref. [10] was measured in ²⁰⁹Bi, calculations are carried out for ²⁰⁸Pb. The difference in energy of the nuclear response of ²⁰⁹Bi and ²⁰⁸Pb should scale with $A^{-1/3}$ [7], that is, it should be smaller than a few ‰. Another important reason for limiting the study to ²⁰⁸Pb is that it is a spherical double magic nucleus, and thus the depen-

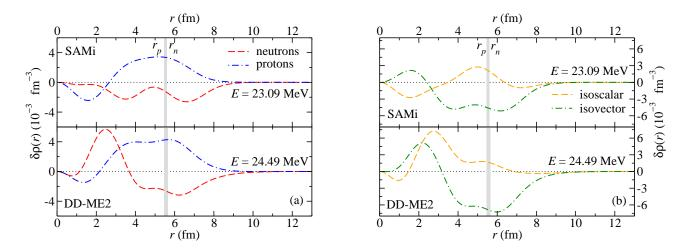


FIG. 2. (Color online) Neutron and proton (a) and isoscalar and isovector (b) transition densities for the main peak of the isovector response, as a function of the radial distance. The predictions, calculated within the RPA, for the SAMi and DD-ME2 functionals are shown. The proton (r_p) and neutron (r_n) rms radii are indicated by the edges of the shaded region.

TABLE I.	Data	for	the	IVGQR	and	ISGQR	in	²⁰⁸ Pb.
----------	------	-----	-----	-------	-----	-------	----	--------------------

	E_x	Г	EWSR	Reference
	(MeV)	(MeV)	(%)	
IVGQR	24.3 ± 0.4	$4.5 {\pm} 0.5$	140	[49]
	22.5	9	100	[50]
	20.2 ± 0.5	$5.5{\pm}0.5$	$140{\pm}30$	[51]
	$23.0 {\pm} 0.2$	$3.9{\pm}0.9$	56 ± 6	$[10]^{a}$
Weighted				
Average ^b	$22.7{\pm}0.2$	$4.8{\pm}0.3$		
ISGQR	$10.60 {\pm} 0.25$	$2.8{\pm}0.25$	100	[52]
	$11\ \pm 0.2$	$2.7{\pm}0.3$	105 ± 25	[53]
	10.9 ± 0.3	$3.1{\pm}0.3$	120 - 170	[54]
	11.0 ± 0.3	$3.3 {\pm} 0.3$	100 - 150	[54]
	10.9 ± 0.3	$3.0{\pm}0.3$	$100{\pm}13$	[55]
Weighted				
Average	$10.9\ \pm 0.1$	$3.0{\pm}0.1$		

^a These experimental values are for ²⁰⁹Bi, and the EWSR corresponds to the classical value (see text)

^b Weighted average of \mathcal{O} is defined in the standard way as $\bar{\mathcal{O}} = \frac{\sum_{i=1}^{n} \omega_i \mathcal{O}_i}{\sum_{i=1}^{n} \omega_i}$ where ω_i is defined as the inverse of the one standard deviation corresponding to the data point \mathcal{O}_i . The standard deviation associated to $\bar{\mathcal{O}}$ is calculated as $\sigma_{\bar{\mathcal{O}}} = \left(\sum_{i=1}^{n} \omega_i^2\right)^{-1/2}$.

dence on the effective mass or the symmetry energy will not be screened by deformation or paring effects.

The EDFs we employ in this study are based on different theoretical frameworks. One is the non-relativistic Skyrme-Hartree-Fock approach (SAMi [44]), and the other is the relativistic mean-field with density dependent meson-nucleon vertices (DD-ME [56]). We have considered families of functionals with systematically varied properties in the isoscalar and isovector channels. For SAMi, using the fitting protocol described in the original reference [44], we have first fixed the values of the nuclear incompressibility ($K_{\infty} = 245$ MeV) and the effective mass $(m^*/m = 0.675)$, whereas the values of the symmetry energy at saturation (J) have been varied from 27 MeV (SAMi-J27) to 31 MeV (SAMi-J31) in steps of 1 MeV. Then, by fixing the values of $K_{\infty} = 245$ MeV, J = 28 MeV and L = 44 MeV, we have varied the effective mass from $m^*/m = 0.65$ (SAMi-m65) to 0.85 (SAMim85) in steps of 0.05. In the case of the relativistic functionals DD-ME, we have adopted the set of interactions introduced in Ref. [56], in which J was systematically varied from 30 MeV to 38 MeV in steps of 2 MeV (sets from DD-MEa to DD-MEe). This kind of analysis allows to identify possible correlations.

1. Macroscopic model for the excitation energy of the Isovector Giant Quadrupole Resonance

In the QHO model (see Eqs. (6-379) and (6-381) in Ref. [7]) the excitation energy of the isovector giant quadrupole excitation mode can be written in the following form

$$E_x^{\rm IV} = 2\hbar\omega_0 \sqrt{1 + \frac{5}{4} \frac{\hbar^2}{2m} \frac{V_{\rm sym} \langle r^2 \rangle}{(\hbar\omega_0)^2 \langle r^4 \rangle}},\tag{9}$$

where $V_{\rm sym}$ is the symmetry potential proportional to the liquid drop model (LDM) parameter $b_{\rm sym}^{\rm pot}$: $V_{\rm sym} = 4b_{\rm sym}^{\rm pot}$ [see Eq. (2-28) in Ref. [7]]. $b_{\rm sym}^{\rm pot}$ can be written as $b_{\rm sym}^{\rm pot} =$ $b_{\rm sym} - b_{\rm sym}^{\rm kin} \approx b_{\rm sym} - 2S^{\rm kin}(\rho_{\infty})$. In the non-relativistic approximation the kinetic contribution to the symmetry energy at nuclear saturation is $S^{\rm kin}(\rho_{\infty}) \approx \varepsilon_{\rm F_{\infty}}/3$ [see Eq. (2-13) in Ref. [7]], where $\varepsilon_{\rm F_{\infty}} = \hbar^2 k_{\rm F_{\infty}}^2/2m \sim 37$ MeV is the Fermi energy for symmetric nuclear matter at saturation density. The relation that connects $b_{\rm sym}$ with the "standard" liquid drop parameter $a_{\rm sym}^{\rm LDM}$ reads $b_{\rm sym} \approx 2a_{\rm sym}^{\rm LDM}$ (see Eq. (2-12) from Ref. [7]). Since giant resonances in finite nuclei are not pure volume modes,

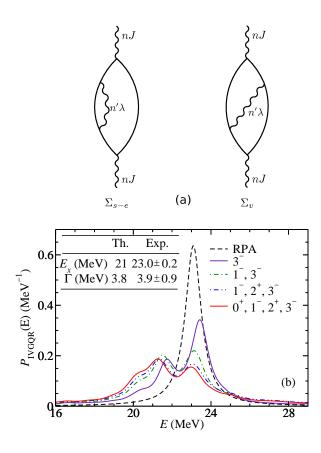


FIG. 3. (Color online) Diagrams contributing to the strength function of the GR [panel (a)]. Probability P to find the IVGQR state at an energy E [panel (b)]. Different curves are obtained when the phonons listed in the legend are used as intermediate states. The label RPA [black-dashed line in panel (b)] refers to the curve calculated in the RPA with a Lorentzian width of 1 MeV.

it is important to take into account surface corrections and, therefore, one may identify $a_{\rm sym}^{\rm LDM}$ with the Droplet Model (DM) parameter that contains surface corrections $a_{\rm sym}^{\rm DM}(A)$ [57, 58]. The connection of the latter quantity with the parameters characterizing the nuclear symmetry energy $S(\rho)$ can be found, within the SCMF approach, by using the empirical law of Ref. [12], where it has been demonstrated that the symmetry energy of a finite nucleus $a_{\rm sym}^{\rm DM}(A)$ equals the symmetry energy $S(\rho)$ of the infinite system at some sub-saturation density ρ_A – approximately 0.1 fm⁻³ for the case of heavy nuclei such as ²⁰⁸Pb. Hence, one can rewrite Eq. (9) as

$$E_x^{\rm IV} \approx 2 \left\{ (\hbar\omega_0)^2 + 6 \frac{\varepsilon_{\rm F_{\infty}}}{A^{2/3}} \left[S(\rho_A) - S^{\rm kin}(\rho_{\infty}) \right] \right\}^{1/2} \\ \approx 2 \left\{ (\hbar\omega_0)^2 + 6 \frac{\varepsilon_{\rm F_{\infty}}}{A^{2/3}} \left[S(\rho_A) - \frac{\varepsilon_{\rm F_{\infty}}}{3} \right] \right\}^{1/2}$$
(10)

where we have approximated the factor $\frac{14}{3} \left(\frac{8}{9\pi}\right)^{2/3} = 2.0113$ by 2 on the r.h.s., and considered $\langle r^n \rangle = 3r_0^n A^{n/3}/(n+3)$ where $r_0 = [3/(4\pi\rho_\infty)]^{1/3}$. As in the

case of the ISGQR, for velocity dependent potentials parameterized in terms of an effective mass, the shell gap is modified as follows

$$E_x^{\rm IV} \approx 2 \left[\frac{m}{m^*} \left(\hbar \omega_0 \right)^2 + 2 \frac{\varepsilon_{\rm F_{\infty}}^2}{A^{2/3}} \left(\frac{3S(\rho_A)}{\varepsilon_{\rm F_{\infty}}} - 1 \right) \right]^{1/2}$$
(11)

or, equivalently, by using Eq. (8)

$$E_x^{\rm IV} \approx 2 \left[\frac{\left(E_x^{\rm IS}\right)^2}{2} + 2 \frac{\varepsilon_{\rm F_{\infty}}^2}{A^{2/3}} \left(\frac{3S(\rho_A)}{\varepsilon_{\rm F_{\infty}}} - 1 \right) \right]^{1/2}.$$
 (12)

From Eq. (11) and approximating $\hbar\omega_0 \approx 41 A^{-1/3}$, we note some interesting features:

- E_x^{IV} depends, as its isoscalar counterpart, on the effective mass at saturation and, in addition, on the symmetry energy at some sub-saturation density ρ_A (the Fermi energy at saturation can be considered as constant compared with the variation of other quantities). E_x^{IV} increases for decreasing values of m^* , and increasing values of $S(\rho_A)$.
- The larger the neutron skin thickness in a heavy nucleus such as ²⁰⁸Pb, the lower the excitation energy of the IVGQR. This characteristic can be understood as follows. If one expands $S(\rho)$ around the nuclear saturation density as $S(\rho) \approx J L\epsilon$, where $\epsilon \equiv (\rho_{\infty} \rho)/\rho$, it can explicitly be shown that at the sub-saturation density ρ_A , fixing E_x^{IS} to the experimental value and for small variations of J, E_x^{IV} decreases for increasing values of L. The latter is linearly correlated with the neutron skin thickness [11–14], which increases with L (see below).

One of the most important consequences of our approach is that from Eq. (12) one can find a relation that expresses $S(\rho_A)$ in terms of E_x^{IV} , E_x^{IS} , and the Fermi energy at nuclear saturation $\varepsilon_{\text{F}_{\infty}}$, that is,

$$\tilde{S}(\rho_A) = \frac{A^{2/3}}{24\varepsilon_{\mathrm{F}_{\infty}}} \left[\left(E_x^{\mathrm{IV}} \right)^2 - 2 \left(E_x^{\mathrm{IS}} \right)^2 \right] + S^{\mathrm{kin}}(\rho_{\infty}) \quad (13a)$$
$$= \frac{\varepsilon_{\mathrm{F}_{\infty}}}{3} \left\{ \frac{A^{2/3}}{8\varepsilon_{\mathrm{F}_{\infty}}^2} \left[\left(E_x^{\mathrm{IV}} \right)^2 - 2 \left(E_x^{\mathrm{IS}} \right)^2 \right] + 1 \right\} \quad (13b)$$

By inserting the weighted averages of the experimental values for $E_x^{\text{IV}} = 22.7 \pm 0.2 \text{ MeV}$ and $E_x^{\text{IS}} = 10.9 \pm 0.1 \text{ MeV}$ (see Table I), and by using $\rho_{A=208} = 0.1 \text{ fm}^{-3}$, we find $\tilde{S}(0.1 \text{ fm}^{-3}) = 23.3 \pm 0.6 \text{ MeV}$, in very good agreement with the estimate reported in Ref. [59]: 23.3 MeV $\leq S(0.1 \text{ fm}^{-3}) \leq 24.9 \text{ MeV}$. Note that the quoted error does not include an estimate of the theoretical uncertainty.

Since we are also interested in determining correlations between observable quantities, we elaborate on Eq. (13) in order to explicitly relate the excitation energies of the isoscalar and isovector GQRs with the neutron skin thickness of a heavy nucleus. For that, we use the DM expression for the neutron skin thickness that can be written as follows [12]

$$\frac{\Delta r_{np} - \Delta r_{np}^{\text{surf}}}{\langle r^2 \rangle^{1/2}} = \frac{2}{3} \left[1 - \frac{S(\rho_A)}{J} \right] (I - I_C) - \frac{2}{7} I_C, \quad (14)$$

where I = (N - Z)/A is the relative neutron excess, $I_C = e^2 Z/(20JR)$ and $\Delta r_{np}^{\rm surf}$ is the surface contribution to the neutron skin thickness¹. The latter, for the case of ²⁰⁸Pb, has a value of ≈ 0.09 fm [60], if calculated with a large set of EDFs. Combining Eqs. (13) and (14) one finds,

$$\frac{\Delta r_{np} - \Delta r_{np}^{\text{surf}}}{\langle r^2 \rangle^{1/2}} = \frac{2}{3} \left(I - I_C \right) \left\{ 1 - \frac{\varepsilon_{F_{\infty}}}{3J} - \frac{3}{7} \frac{I_C}{I - I_C} - \frac{A^{2/3}}{24\varepsilon_{F_{\infty}}} \left[\frac{\left(E_x^{\text{IV}}\right)^2 - 2\left(E_x^{\text{IS}}\right)^2}{J} \right] \right\}.(15)$$

This expression explicitly relates the neutron skin thickness of a heavy nucleus with the corresponding GQRs energies, and these can directly be determined in experiment. Within our approach, only the parameter J and $\Delta r_{np}^{\rm surf}$ contain a non-negligible uncertainty. The appropriate value of J to be used in the expression above can be deduced from the systematic analysis carried out in Refs. [14, 61]. The weighted average of the constraints considered in [14] yields $J = 32.4 \pm 0.4$ MeV, but in the following we adopt a somewhat larger uncertainty J = 32 ± 1 MeV. For the case of ²⁰⁸Pb, $\Delta r_{np}^{\text{surf}} = 0.09 \pm 0.01$ fm is consistent with the microscopic calculations of Ref. [60]. Using Eq. (15) and the data for the GQRs energies, we find $\Delta r_{np} = 0.22 \pm 0.02$ fm. This value is close to the upper limit derived from available estimates $\Delta r_{np} = 0.18 \pm 0.03$ fm [14].

2. The SAMi and DD-ME families of functionals

In Fig. 4 we display the excitation energy of the ISGQR in ²⁰⁸Pb as a function of $\sqrt{m/m^*}$, calculated with the SAMi-m and SAMi-J families of functionals. The plot nicely illustrates the well known correlation between E_x^{IS} and $\sqrt{m/m^*}$. It also shows that the variation of E_x^{IS} for the SAMi-J family – for which J ranges from 27 to 31 MeV, with a fixed value of m^* , is small².

Fig. 5 displays the predictions of the SAMi-m and SAMi-J families of functionals for the excitation energy of the IVGQR in 208 Pb as a function of the effective mass (Fig. 5(a)) and neutron skin thickness (Fig. 5(b)), and those of the DD-ME family for the excitation energy of the IVGQR as a function of the neutron skin thickness

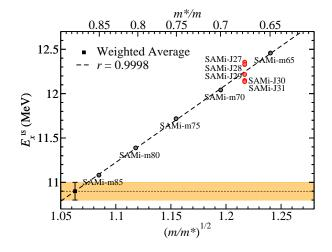


FIG. 4. (Color online) Excitation energy of the ISGQR in 208 Pb as a function of $\sqrt{m/m^*}$, calculated with the SAMi-m and SAMi-J family of functionals. On the horizontal upper axis we display the corresponding values for m^*/m . The data from Table I are also included (square and shaded band).

(Fig. 5(c)). Based on the discussion above, we expect a linear correlation between $(E_x^{\text{IV}})^2$ and either m/m^* or Δr_{np} . These two correlations are clearly displayed by the linear fits in Figs. 5(a) and 5(b) for the SAMi functionals. In Fig. 5(c), consistent with the macroscopic model of Subsection III B 1 and with the non-relativistic results, a linear correlation is found between the square of the excitation energy of the IVGQR in ²⁰⁸Pb and the neutron skin thickness predicted by the DD-ME family of functionals.

These results, as well as the macroscopic model of Subsection III B 1, show that a measurement of the excitation energy of the IVGQR in ²⁰⁸Pb determines only a combination of the excitation energy of the ISGQR, [see Eqs. (11) and (12)] and Δr_{np} (or the value of the slope of the symmetry energy at saturation L, see Sec. III B 1 and cf. Refs. [11–14]), but not their individual values.

In Table II we also compare the values for the symmetry energy at 0.1 fm⁻³ $S(\rho_A)$ obtained in asymmetric nuclear matter with the SAMi-J and DD-ME families of EDFs, to the corresponding values $\tilde{S}(\rho_A)$ calculated using Eq. (13a). As explained in subsection III B 1, the expression for $\tilde{S}(\rho_A)$ is based on a non-relativistic QHO approximation and depends on the excitation energies of the GQRs and the kinetic contribution to the nuclear symmetry energy at saturation. We find that the difference – calculated as the *rms* deviation – between $S(\rho_A)$ and $\tilde{S}(\rho_A)$ is less than 1 MeV for the SAMi-J family, whereas it is around 3 MeV for the DD-ME functionals.

Eq. (15) shows that $[(E_x^{\text{IV}})^2 - 2(E_x^{\text{IS}})^2]/J$ is linearly correlated with Δr_{np} . This correlation is illustrated in Fig. 6 where we plot the Δr_{np} calculated with the SAMi-J and DD-ME functionals, as functions of $[(E_x^{\text{IV}})^2 - 2(E_x^{\text{IS}})^2]/J$. Both families show a high linear correlation (r = 0.98) between these two quantities, but predict

¹ $\Delta r_{np}^{\text{surf}} = \sqrt{3/5} \left[5 \left(b_n^2 - b_p^2 \right) / (2R) \right]$, where b_n and b_p are the surface widths of the neutron and proton density profiles, respectively.

 $^{^{2}}$ The neutron radius increases with J [62], and a larger size of the nucleus implies a lower ISGQR excitation energy.

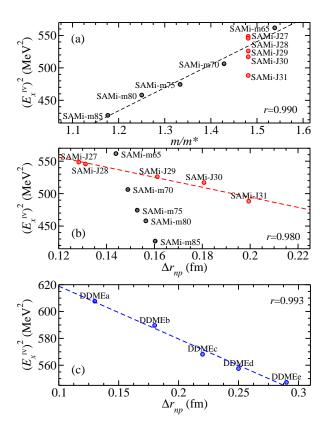


FIG. 5. (Color online) Square of the excitation energy of the IVGQR in 208 Pb as a function of the effective mass (a), and the neutron skin thickness (b,c), predicted by the SAMi-m and SAMi-J (panels (a) and (b)), and DD-ME (c) families of energy density functionals.

different slopes. The slope obtained in the macroscopic model is: $\langle r^2 \rangle^{1/2} (I - I_C) A^{2/3} / (36 \varepsilon_{\rm F_{\infty}})$ [cf. Eq. (15)], independent of $S^{\rm kin}(\rho_{\infty})$. For ²⁰⁸Pb this yields 0.025 MeV⁻¹ fm, in very good agreement with the value 0.027 MeV⁻¹ fm found for the SAMi family. The macroscopic formula obviously does not apply to the relativistic case since the slope for the DD-ME family of functionals is 0.057 MeV⁻¹ fm.

Using the linear correlations shown in Fig. 6, the experimental values for $E_x^{\rm IV} = 22.7 \pm 0.2$ MeV and $E_x^{\rm IS} =$ 10.9 ± 0.1 MeV from Table I, and the value $J=32\pm1$ MeV that yields $[(E_x^{IV})^2 - 2(E_x^{IS})^2]/J = 8.7 \pm 0.4$ MeV, one finds $\Delta r_{np} = 0.14 \pm 0.03$ fm for the DDME family of functionals, and from the analysis of the SAMi-J functionals $\Delta r_{np} = 0.14 \pm 0.02$ fm. The total range of allowed values 0.11 fm $\leq \Delta r_{np} \leq 0.17$ fm is rather broad but in reasonable agreement with previous studies: $\Delta r_{np} = 0.18 \pm 0.03$ fm [14], and $\Delta r_{np} = 0.188 \pm 0.014$ fm [63]. Finally, this result for the neutron skin thickness of 208 Pb allows us to estimate the value of the slope of the symmetry energy at saturation for the DDME and SAMi-J families. Fig. 7 shows that this value is in the interval: 19 MeV $\leq L \leq 55$ MeV. We note that the correlation coefficient is rather high and in agreement with those obtained in Refs. [11-14]. Our constraint on L is

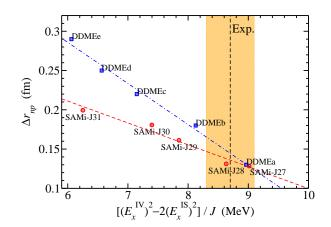


FIG. 6. (Color online) Values of Δr_{np} in ²⁰⁸Pb as functions of $[(E_x^{IV})^2 - 2(E_x^{IS})^2]/J$, calculated with the SAMi-J and DD-ME functionals. The dashed line and shaded band indicate the experimental value and corresponding uncertainty (see text).

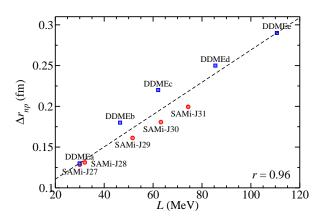


FIG. 7. (Color online) Neutron skin thickness Δr_{np} of ²⁰⁸Pb as a function of the slope parameter of the symmetry energy at saturation density, for the two families of functionals: SAMi-J and DDME.

also in agreement with previous estimates (see Fig.1 in Refs. [14, 61, 64]).

IV. SUMMARY AND CONCLUSIONS

Motivated by recent experimental developments [10], in the first part of this work we have investigated the excitation energy of the IVGQR in ²⁰⁸Pb using a set of non-relativistic and covariant EDFs. The theoretical results are in good agreement with the experimental findings for the excitation energy and the EWSR. We have also analyzed the transition densities associated to the principal RPA states that correspond to this resonance. It has been found that the isovector character is dominant in the surface region of the nucleus, whereas the interior part displays a non-negligible isoscalar component. The spreading width of the resonance has been calculated us-

TABLE II. Theoretical values for the neutron skin thickness Δr_{np} of ²⁰⁸Pb, the symmetry energy $S(\rho)$ at $\rho = 0.1 \text{ fm}^{-3}$ and at ρ_{∞} (J), the kinetic contribution to the symmetry energy, $S^{\text{kin}}(\rho_{\infty})^{a}$, and the Isoscalar and Isovector GQR excitation energies E_{x}^{IS} and E_{x}^{IV} , respectively. We also display $S(0.1 \text{ fm}^{-3})$ as predicted by Eq. (13a) $[\tilde{S}(0.1 \text{ fm}^{-3})]$. The values of Δr_{np} are in units of fm and all other quantities are in units of MeV.

force	Δr_{np}	$S(0.1 \text{ fm}^{-3})$	$\tilde{S}(0.1 \text{ fm}^{-3})$	J	L	$S^{\rm kin}(\rho_{\infty})$	E_x^{IS}	E_x^{IV}
SAMi-m65	0.144	21.74	22.24	28.13	43.56	12.23	12.46	23.70
SAMi-m70	0.149	21.69	20.85	28.13	43.56	12.22	12.04	22.50
SAMi-m75	0.153	21.68	20.16	28.13	43.56	12.14	11.72	21.78
SAMi-m80	0.156	21.69	20.10	28.13	43.56	12.10	11.39	21.40
SAMi-m85	0.160	21.73	19.38	28.13	43.56	12.04	11.08	20.66
SAMi-J27	0.128	21.86	21.94	27.00	30.00	12.26	12.35	23.42
SAMi-J28	0.131	22.62	21.86	28.00	32.06	12.23	12.33	23.36
SAMi-J29	0.161	21.82	21.29	29.00	51.61	12.17	12.22	22.94
SAMi-J30	0.181	21.76	21.05	30.00	63.18	12.13	12.15	22.74
SAMi-J31	0.199	21.74	19.92	31.00	74.36	12.09	12.13	22.10
DDMEa	0.132	26.10	29.73	30.00	29.94	18.64	13.01	24.65
DDMEb	0.181	25.90	29.35	32.00	46.50	18.53	12.84	24.28
DDMEc	0.217	26.07	28.67	34.00	62.07	18.55	12.75	23.84
DDMEd	0.255	25.74	28.39	36.00	85.47	18.55	12.67	23.61
DDMEe	0.286	25.62	28.87	38.00	110.6	18.45	12.59	23.39

^a For the relativistic functionals $S^{\text{kin}}(\rho_{\infty}) = k_{F_{\infty}}^2 / \left(6 \sqrt{k_{F_{\infty}}^2 + m_D^* ^2} \right)$ [25], where m_D^* is the Dirac effective mass at saturation.

ing the Particle Vibration Coupling approach, and the resulting value is in good agreement with the data.

In the second part we have focused on the relation between the excitation energy of the GQRs and the isovector properties of effective nuclear interactions. For this purpose a macroscopic formula has been derived, based on the quantal harmonic oscillator model [7] and the approach of Ref. [12]. Despite its simplicity, this formula provides a connection between the macroscopic picture of the IVGQR and microscopic calculations based on accurately calibrated families of EDFs.

Using the analytic expression we have been able to deduce, from the measured excitation energies of the IS-GQR and IVGQR, the symmetry energy at a subsaturation density 0.1 fm^{-3} (or the neutron skin thickness Δr_{np} of the considered nucleus). The estimated value $S(0.1~{\rm fm^{-3}})=23.3\pm0.6$ MeV, is in very good agreement with previous findings [59]. A strong correlation between $\left[\left(E_x^{\text{IV}}\right)^2 - 2\left(E_x^{\text{IS}}\right)^2\right]/J$ and Δr_{np} has been found

for the two families of EDFs considered in this work. This means that data on the excitation energy of the ISGQR and the IVGQR can be used to determine the neutron skin thickness of a heavy nucleus and the slope of the symmetry energy at saturation. With this approach we have obtained for the neutron skin thickness of ²⁰⁸Pb: $\Delta r_{np} = 0.14 \pm 0.03$ fm, and the slope parameter of the symmetry energy $L = 37 \pm 18$ MeV. These values are compatible with previous estimates.

ACKNOWLEDGMENTS

The authors would like to thank M. Centelles for useful discussions. We acknowledge support of the Italian Research Project "Many-body theory of nuclear systems and implications on the physics of neutron stars" (PRIN 2008); MZOS - project 1191005-1010 and the Croatian Science Foundation: Grants Nos 10875150 and 11175216 of the National Natural Science Foundation of China and the Project of Knowledge Innovation Program (PKIP) of Chinese Academy of Sciences, Grant No. KJCX2-EW-N01.

[1] R. Pitthan Т. Walcher, and Phys. Lett. B 36, 563 (1971).

Physics Letters B 695, 174 (2011). [6] X. Roca-Maza, G. Pozzi, M. Brenna, K. Mizuyama, and

- [2] S. Fukuda Υ. Torizuka, and Phys. Rev. Lett. 29, 1109 (1972).
- [3] M. Lewis and F. Bertrand. Nucl. Phys. A 196, 337 (1972).
- G. Colò, Phys. Rev. C 85, 1 (2012). A. Bohr and B. R. Mottelson, Nuclear Stucture, Vol. I & [7]
- II (W. A.Benjamin Inc., 1975). J.-P. Blaizot, Phys. Rep. 64, 171 (1980).
- [4] M. Harakeh and Α. van der Woude. Giant Resonances. Fundamental High-Frequency Modes of Nucleana Section 3. (1985). (Clarendon Press, Oxford, 2011). G. Feld-[10] S. S. Henshaw, M. W. Ahmed,
- [5] N. Tsoneva and Η.
- [9] C. Mahaux, P. F. Bortignon, R. A. Broglia, and C. H.
- Lenske, man, A. M. Nathan, and H. R. Weller,

Phys. Rev. Lett. 107, 222501 (2011).

- [11] B. Alex Brown, Phys. Rev. Lett. 85, 5296 (2000).
- [12] M. Centelles, X. Roca-Maza, X. Viñas, and M. Warda, Phys. Rev. Lett. **102**, 122502 (2009).
- [13] X. Roca-Maza, M. Centelles, X. Viñas, and M. Warda, Phys. Rev. Lett. **106**, 252501 (2011).
- [14] M. B. Tsang, J. R. Stone, F. Camera, P. Danielewicz, S. Gandolfi, K. Hebeler, C. J. Horowitz, J. Lee, W. G. Lynch, Z. Kohley, R. Lemmon, P. Möller, T. Murakami, S. Riordan, X. Roca-Maza, F. Sammarruca, A. W. Steiner, I. Vidaña, and S. J. Yennello, Phys. Rev. C 86, 015803 (2012).
- [15] M. Brack, Helv. Phys. Acta 58, 715 (1985).
- [16] R. N. Schmid, E. Engel, and R. M. Dreizler, Phys. Rev. C 52, 164 (1995).
- [17] R. N. Schmid, E. Engel, and R. M. Dreizler, Phys. Rev. C 52, 2804 (1995).
- [18] M. Bender, P.-H. Heenen, and P.-G. Reinhard, Rev. Mod. Phys. 75, 121 (2003).
- [19] D. Vautherin and D. M. Brink, Phys. Rev. C 5, 626 (1972).
- [20] M. Beiner, H. Flocard, N. V. Giai, and P. Quentin, Nucl. Phys. A 238, 29 (1975).
- [21] B. D. Serot and J. D. Walecka, Adv. Nucl. Phys. 16, 1 (1986).
- [22] P.-G. Reinhard, Rep. Progr. Phys. 52, 439 (1989).
- [23] B. D. Serot, Rep. Progr. Phys. 55, 1855 (1992).
- [24] D. Vretenar, A. V. Afanasjev, G. A. Lalazissis, and P. Ring, Phys. Rep. 409, 101 (2005).
- [25] X. Roca-Maza, X. Viñas, M. Centelles, P. Ring, and P. Schuck, Phys. Rev. C 84, 054309 (2011).
- [26] G. A. Lalazissis, J. König, and P. Ring, Phys. Rev. C 55, 540 (1997).
- [27] G. A. Lalazissis, T. Nikšić, D. Vretenar, and P. Ring, Phys. Rev. C 71, 024312 (2005).
- [28] W.-H. Long, N. V. Giai, and J. Meng, Physics Letters B 640, 150 (2006).
- [29] T. Nikšić, D. Vretenar, and P. Ring, Phys. Rev. C 78, 034318 (2008).
- [30] E. Runge and E. K. U. Gross, Phys. Rev. Lett. 52, 997 (1984).
- [31] D. J. Rowe, <u>Nuclear Collective Motion</u> (Methuen and Co. Ltd., 1970).
- [32] P. Ring and P. Shuck, <u>The Nuclear Many-Body Problem</u> (Springer, 2004).
- [33] G. Colò, L. Cao, N. V. Giai, and L. Capelli, Computer Physics Communications **184**, 142 (2013).
- [34] N. Paar, D. Vretenar, E. Khan, and G. Colò, Rep. Prog. Phys. 70, 691 (2007).
- [35] D. R. Bes, G. G. Dussel, R. A. Broglia, R. Liotta, and B. R. Mottelson, Physics Letters B 52, 253 (1974).
- [36] P. F. Bortignon, R. A. Broglia, D. R. Bes, and R. Liotta, Phys. Rep. 30, 305 (1977).
- [37] G. Colò, H. Sagawa, and P. F. Bortignon, Phys. Rev. C 82, 064307 (2010).
- [38] P. F. Bortignon and R. A. Broglia, Nucl. Phys. A 371, 405 (1981).
- [39] P. F. Bortignon, A. Bracco, and R. A. Broglia,

Giant Resonances: Nuclear structure at finite temperature, Contemporary Concepts in Physics (Harwood Academic publisher, 1998).

- [40] G. F. Bertsch, P. F. Bortignon, and R. A. Broglia, Reviews of Modern Physics 55, 287 (1983).
- [41] G. Colò, N. Van Giai, and P. F. Bortignon, Physical Review C 50, 1496 (1994).
- [42] M. Brenna, G. Colò, and P. F. Bortignon, Phys. Rev. C 85, 014305 (2012).
- [43] N. V. Giai and P. V. Thieu, Physics Letters B **126**, 421 (1983).
- [44] X. Roca-Maza, G. Colò, and H. Sagawa, Phys. Rev. C 86, 031306(R) (2012).
- [45] B. K. Agrawal, S. Shlomo, and V. K. Au, Phys. Rev. C 72, 014310 (2005).
- [46] P.-G. Reinhard and H. Flocard, Nucl. Phys. A 584, 467 (1995).
- [47] M. Jaminon and C. Mahaux, Phys. Rev. C 40, 354 (1989).
- [48] E. Chabanat, P. Bonche, P. Haensel, J. Meyer, and R. Schaeffer, Nucl. Phys. A 635, 231 (1998).
- [49] R. Leicht, M. Hammen, K. Schelhaas, and B. Ziegler, Nucl. Phys. A 362, 111 (1981).
- [50] K. Schelhaas, J. Henneberg, M. Sanzone-Arenhvel, N. Wieloch-Laufenberg, U. Zurmhl, B. Ziegler, M. Schumacher, and F. Wolf, Nucl. Phys. A 489, 189 (1988).
- [51] D. Dale, R. Laszewski, and R. Alarcon, Phys. Rev. Lett. 68, 3507 (1992).
- [52] M. Buenerd, in <u>Journal de Physique Colloque</u>, Vol. 45 (France, 1984) pp. 115–34, international Symposium on Highly Excited States and Nuclear Structure, 5-8 Sept. 1983, Orsay, France.
- [53] D. H. Youngblood, P. Bogucki, J. D. Bronson, U. Garg, Y. W. Lui, and C. M. Rozsa, Phys. Rev. C 23, 1997 (1981).
- [54] S. Brandenburg, Ph.D. thesis, University of Groningen (1985).
- Y.-W. [55] D. Η. Youngblood, Lui, Η. L. Clark, B. John, Υ. Tokimoto, and Х. Chen, Phys. Rev. C 69, 034315 (2004).
- [56] D. Vretenar, T. Nikšić, and P. Ring, Phys. Rev. C 68, 024310 (2003).
- [57] W. D. Myers and W. Swiatecki, Ann. Phys. 55, 395 (1969).
- [58] W. Myers and W. Swiatecki, Ann. Phys. 84, 186 (1974).
- [59] L. Trippa, G. Colò, and E. Vigezzi, Phys. Rev. C 77, 061304 (2008).
- [60] M. Centelles, X. Roca-Maza, X. Viñas, and M. Warda, Phys. Rev. C 82, 054314 (2010).
- [61] J. M. Lattimer and Y. Lim, "Constraining the symmetry parameters of the nuclear interaction," (2012), arXiv:nucl-th/1203.4286.
- [62] R. Furnstahl, Nuclear Physics A **706**, 85 (2002).
- [63] B. K. Agrawal, J. N. De, and S. K. Samaddar, Phys. Rev. Lett. in press (2012).
- [64] X. Viñas, M. Centelles, X. Roca-Maza, and M. Warda, AIP Conf. Proc. pp. -104; doi:http://dx.doi.org/ 1491, 101 (2012).