Protected boundary states in gapless topological phases

Shunji Matsuura¹, Po-Yao Chang², Andreas P. Schnyder³, Shinsei Ryu²

¹Departments of Physics and Mathematics, McGill University, Montréal, Québec, Canada

 $^2 \rm Department$ of Physics, University of Illinois at Urbana-Champaign, 1110 West Green St, Urbana, IL 61801, USA

³Max-Planck-Institut für Festkörperforschung, Heisenbergstrasse 1, D-70569 Stuttgart, Germany

E-mail: a.schnyder@fkf.mpg.de chang153@illinois.edu

Abstract. We systematically study gapless topological phases of (semi-)metals and nodal superconductors described by Bloch and Bogoliubov-de Gennes Hamiltonians. Using K-theory, a classification of topologically stable Fermi surfaces in (semi-)metals and nodal lines in superconductors is derived. We discuss a generalized bulkboundary correspondence that relates the topological features of the Fermi surfaces and superconducting nodal lines to the presence of protected zero-energy states at the boundary of the system. Depending on the case, the boundary states are either linearly dispersing (i.e., Dirac or Majorana states) or are dispersionless, forming two-dimensional surface flat bands or one-dimensional arc surface states. We study examples of gapless topological phases in symmetry class AIII and DIII, focusing in particular on nodal superconductors, such as nodal noncentrosymmetric superconductors. For some cases we explicitly compute the surface spectrum and examine the signatures of the topological boundary states in the surface density of states. We also discuss the robustness of the surface states against disorder.

PACS numbers: 73.43.-f, 73.20.At, 74.25.Fy, 73.20.Fz, 03.65.Vf

Submitted to: New J. Phys.

1. Introduction

The recent discovery of topological electronic phases in insulating materials with strong spin-orbit coupling [1, 2, 3, 4, 5, 6] has given new impetus to the investigation of topological phases of matter. Topological materials, such as the integer quantum Hall state and the spin-orbit induced topological insulators, are characterized by a nontrivial band topology, which gives rise to protected exotic edge (or surface) states. Many interesting phenomena, including magneto-electric effects [7] and the emergence of localized Majorana states [8], have been predicted to occur in these systems. These phenomena could potentially lead to a variety of new technical applications, including novel devices for spintronics and quantum computation.

Besides the topological insulators and the integer quantum Hall state, which have a full bulk gap, there are also gapless phases that belong to the broad class of topological materials, such as, e.g., (semi-)metals with topologically protected Fermi points and nodal superconductors with topologically stable nodal lines. These gapless topological phases also exhibit exotic zero-energy edge (or surface) states with many interesting properties. These boundary states may be linearly dispersing (i.e., of Dirac or Majorana type), or dispersionless, in which case they form either two-dimensional surface flat bands or one-dimensional arc surface states. Notable examples of gapless topological materials include, among others [9, 10, 11], graphene [12, 13, 14, 15, 16, 17], $d_{x^2-y^2}$ -wave superconductors [18, 19, 20, 21, 22, 23], the A phase of superfluid ³He [24, 25], and nodal noncentrosymmetric superconductors [26, 27, 28, 29, 30, 31, 32, 33, 34, 35].

The topologically stable Fermi points and superconducting nodal structures in the aforementioned materials can be viewed, in a sense, as momentum-space defects, that is, as momentum-space analogues of real-space topological defects. In other words, the nodal points in $d_{x^2-y^2}$ -wave superconductors, the Fermi points in graphene, and the nodal points in ³He A can be interpreted as momentum-space point defects, i.e., as vortices and hedgehogs, respectively. The nodal lines in noncentrosymmetric superconductors, on the other hand, correspond to momentum-space line defects, i.e., vortex lines. Similar to real-space defects, the stability of these Fermi points, nodal points, and nodal lines is guaranteed by the conservation of some topological invariant, i.e., e.g., a Chern or winding number.

In this paper, building on previous works [24, 27, 28, 36, 37, 38, 39, 40, 41, 42, 43, 44, 45, 46], we derive a classification of topologically stable Fermi surfaces in (semi-)metals and nodal lines in superconductors using K-theory arguments (Table 3 in Sec. 2) ‡ §. As

[‡] By definition, a Fermi surface is a set of gapless points in the Brillouin zone. To simplify terminology, we will refer to Fermi points/lines in metals and nodal points/lines in superconductors, etc., simply as "Fermi surfaces".

[§] Hořava [36] pointed out an interesting connection between the classification of stable Fermi surfaces and the classification of stable D-branes. Making an analogy with string theory, we observe that the result by Hořava corresponds to Dp-branes in Type IIA string theory. Hence, one might wonder what are the gapless topological objects in condensed matter physics that correspond to Dp-branes in Type IIB string theory. Furthermore, in Type I or Type I' string theory it is customary to consider besides

it turns out, the presence of discrete symmetries, such as time-reversal symmetry (TRS) or particle-hole symmetry (PHS), plays a crucial role in the classification of gapless topological phases, a fact that has not been emphasized previously. The appearance of protected zero-energy states at the boundary of gapless topological phases is discussed, and it is shown that the existence of these boundary states is directly linked to the topological stability of the Fermi surfaces (superconducting nodal lines) in the bulk via a generalized bulk-boundary correspondence (Sec. 2.4). In particular, we demonstrate that gapless topological phases in symmetry class A or AIII with stable Fermi surfaces of codimension $p = d_k + 1 > 1$ necessarily support zero-energy surface flat bands. Finally, in Sec. 3, we present a few examples of gapless topological phases and discuss their topological surface states.

2. Local stability of Fermi surfaces

The classification of topologically stable Fermi surfaces in terms of K-theory is closely related to the classification of topologically stable zero modes localized on real-space defects. In Sec. 2.1, we will therefore first review the stability of localized gapless modes on topological defects, before discussing the classification of topologically stable Fermi surfaces in Sec. 2.2. To denote the dimensionality of the Brillouin zone (BZ), the Fermi surfaces, and the real space defects we use the notation:

$$\begin{aligned} d_{\mathrm{BZ}} &= (\mathrm{total \ spatial \ dimension}) \\ &= (\mathrm{total \ dimension \ of \ the \ BZ}), \\ d_k &= (\mathrm{codimension \ of \ a \ Fermi \ surface}) - 1 \\ &= \left(\begin{array}{c} \# \ of \ parameters \ characterizing \ a \ surface \ surrounding \ a \ Fermi \ surface \ in \ the \ BZ \end{array} \right), \\ d_r &= (\mathrm{codimension \ of \ a \ real \ space \ defect}) - 1 \\ &= \left(\begin{array}{c} \# \ of \ parameters \ characterizing \ a \ surface \ surrounding \ a \ real \ space \ defect \end{array} \right). \end{aligned}$$

In other words, the dimension of a Fermi surface and a real space defect are $d_{\rm BZ} - d_k - 1$ and $d_{\rm BZ} - d_r - 1$, respectively.

Dp-branes also orientifold hyperplanes. (Note that every space-time point on an orientifold hyperplane is identified with its mirror image.) It is known that Dp-branes in Type I string theory are classified in terms of real K-theory [47]. Hence, one might again wonder what are the gapless topological objects in condensed matter physics that correspond to orientifold hyperplanes or Dp-branes in Type I or Type I' string theory. In fact, for topological insulators and superconductors, it was found that there is a oneto-one correspondence between the K-theory classification of topological insulators/superconductors and the K-theory charges of D-branes in Type IIA and Type IIB string theory, or the K-theory charges of non-BPS D-branes in Type I and I' string theory [48, 49].

compl	lex o	case ($\mathbb{F} =$	\mathbb{C})	:
-------	-------	--------	----------------	----------------	---

Syr	nmetries			,	$\delta =$	d_2	$-d_{1}$			
s	class	0	1	2	3	4	5	6	7	•••
0	А	\mathbb{Z}	0	\mathbb{Z}	0	\mathbb{Z}	0	\mathbb{Z}	0	•••
1	AIII	0	\mathbb{Z}	0	\mathbb{Z}	0	\mathbb{Z}	0	\mathbb{Z}	•••

real case $(\mathbb{F} = \mathbb{R})$:

Syr	nmetries	$\delta = d_2 - d_1$								
8	class	0	1	2	3	4	5	6	7	•••
0	AI	\mathbb{Z}	0	0	0	\mathbb{Z}	0	\mathbb{Z}_2	\mathbb{Z}_2	•••
1	BDI	\mathbb{Z}_2	\mathbb{Z}	0	0	0	\mathbb{Z}	0	\mathbb{Z}_2	•••
2	D	\mathbb{Z}_2	\mathbb{Z}_2	\mathbb{Z}	0	0	0	\mathbb{Z}	0	•••
3	DIII	0	\mathbb{Z}_2	\mathbb{Z}_2	\mathbb{Z}	0	0	0	\mathbb{Z}	•••
4	AII	\mathbb{Z}	0	\mathbb{Z}_2	\mathbb{Z}_2	\mathbb{Z}	0	0	0	•••
5	CII	0	\mathbb{Z}	0	\mathbb{Z}_2	\mathbb{Z}_2	\mathbb{Z}	0	0	•••
6	\mathbf{C}	0	0	\mathbb{Z}	0	\mathbb{Z}_2	\mathbb{Z}_2	\mathbb{Z}	0	•••
7	CI	0	0	0	\mathbb{Z}	0	\mathbb{Z}_2	\mathbb{Z}_2	\mathbb{Z}	•••

Table 1. K-group $K_{\mathbb{F}}(s; d_1, d_2) = K_{\mathbb{F}}(s; \delta = d_2 - d_1)$ from Ref. [45].

2.1. Real-space defects

In this subsection, we review the classification of localized gapless modes on topological defects from the K-theory point of view [45, 50]. To that end, let us consider the topology associated with gapped Hamiltonians $\mathcal{H}(r, k)$, where $k = (k_1, k_2, \dots, k_{d_{BZ}})$ denotes the d_{BZ} -dimensional momentum coordinate, and $r = (r_1, r_2, \dots, r_{d_r})$ the position-space parameters characterizing the defect. That is, r are the coordinates parametrizing the surface that encloses the defect in question. For instance, a line defect in a three-dimensional system is described by the Hamiltonian $\mathcal{H}(r,k) = k_1\gamma_1 + k_2\gamma_2 + k_3\gamma_3 + m_1(x,y)\gamma_4 + m_2(x,y)\gamma_5$, where $m_1(x,y) = x/\sqrt{x^2 + y^2}$, $m_2(x,y) = y/\sqrt{x^2 + y^2}$, and γ_i are five 4×4 anticommuting matrices. In this case, $k_{1,2,3} \in k$ and $m_{1,2} \in r$.

For condensed matter systems defined on a lattice, the BZ is a d_2 -dimensional torus, $k \in T^{d_{\text{BZ}}=d_2}$, and $r \in S^{d_r=d_1}$, where S^{d_1} is a d_1 -dimensional sphere surrounding the defect in real space. If we are interested in "strong" but not in "weak" topological insulators and superconductors, we can take $k \in S^{d_2}$. Furthermore, it turns out it is enough to consider $(r, k) \in S^{d_1+d_2}$ [45]. To determine the topology of the family of Hamiltonians $\mathcal{H}(r, k)$, one needs to examine the adiabatic evolution of the wavefunctions of $\mathcal{H}(r, k)$ along a closed real-space path surrounding the defect \parallel . From this consideration, one can define a K-theory charge for $\mathcal{H}(r, k)$ and describe the stable equivalent classes of

^{||} It is assumed that the path is sufficiently far away form the singularity of the defect.

Hamiltonians $\mathcal{H}(r,k)$ in terms of the K-group

$$K_{\mathbb{F}}(s; d_1, d_2),\tag{1}$$

where s represents one of the Altland-Zirnbauer symmetry classes [41, 42, 43] given in Table 1, $\mathbb{F} = \mathbb{C}$ (\mathbb{R}) stands for the complex (real) Altland-Zirnbauer symmetry classes, and d_1 and d_2 represent the dimensions of r and k, respectively. An important relation used in the analysis of Ref. [45, 50] is that K-groups of different symmetry classes are related by

$$K_{\mathbb{F}}(s; d_1, d_2 + 1) = K_{\mathbb{F}}(s - 1; d_1, d_2), \tag{2}$$

and

$$K_{\mathbb{F}}(s; d_1 + 1, d_2) = K_{\mathbb{F}}(s + 1; d_1, d_2).$$
(3)

Relations (2) and (3) can be derived by considering smooth interpolations/deformations between two Hamiltonians belonging to different symmetry classes and different position-momentum dimensions (d_1, d_2) , thereby demonstrating that the two Hamiltonians are topologically equivalent [45, 50]. Combining Eqs. (2) and (3), one finds

$$K_{\mathbb{F}}(s; d_1 + 1, d_2 + 1) = K_{\mathbb{F}}(s; d_1, d_2), \tag{4}$$

which shows that the topological classifications only depend on the difference

$$\delta = d_2 - d_1. \tag{5}$$

From this, it was shown in Refs. [45, 50] that the classification of zero-energy modes localized on real-space topological defects is given by the K-groups $K_{\mathbb{F}}(s; d_1, d_2)$ (see Table 1) with

$$d_1 = d_r, \quad d_2 = d_{\rm BZ}, \quad \delta = d_{\rm BZ} - d_r.$$
 (6)

In other words, whenever the K-group is nontrivial (i.e., $K_{\mathbb{F}}(s; d_r, d_{\text{BZ}}) = \mathbb{Z}$ or \mathbb{Z}_2) the K-theory charge can take on nontrivial values, which in turn indicates the presence of one or several zero-energy modes localized on the topological defect. As a special case, the periodic table of topological insulators and superconductors [40, 44, 51, 6] is obtained from the K-groups by taking (cf. Table 2)

$$d_1 = 0, \quad d_2 = d_{\mathrm{BZ}}, \quad \delta = d_{\mathrm{BZ}}.\tag{7}$$

Representative Hamiltonians of the stable equivalent classes of $\mathcal{H}(r,k)$ can be constructed in terms of linear combinations of anticommuting Dirac matrices [45] (see also [6]). For instance, consider

$$\mathcal{H}(r,k) = R^{\mu}(r,k)\gamma_{\mu} + K^{i}(r,k)\gamma_{i}, \qquad (8)$$

with "position-type" Dirac matrices γ_{μ} and "momentum-type" Dirac matrices γ_i , where $\{\gamma_{\mu}, \gamma_{\nu}\} = 2\delta_{\mu\nu}, \{\gamma_i, \gamma_j\} = 2\delta_{ij}$, and $\{\gamma_{\mu}, \gamma_i\} = 0$. If the Hamiltonian satisfies time-reversal symmetry T, we require

$$[\gamma_{\mu}, T] = \{\gamma_i, T\} = 0, \tag{9}$$

	d_1	d_2	δ
insulators (fully gapped SCs)	0	$d_{\rm BZ}$	$d_{\rm BZ}$
zero modes localized on real-space	d	dpa	$d_{\rm BZ} - d_r$
defects in insulators (fully gapped SCs)	u_r	$a_{\rm BZ}$	a_{BZ} a_r
Fermi surfaces	0	d_k	d_k

Table 2. Assignment of dimensions (d_1, d_2) for different classification schemes: (i) classification of insulators (fully gapped superconductors), (ii) classification of zero modes localized on real-space defects in insulators (fully gapped superconductors), and (iii) classification of Fermi surfaces.

while for particle-hole symmetry P, we have

$$\{\gamma_{\mu}, P\} = [\gamma_i, P] = 0. \tag{10}$$

Under the antiunitary symmetries T and P the coefficients $R^{\mu}(r,k)$ and $K^{i}(r,k)$ transform in the same way as position and momentum, respectively, i.e., $R^{\mu}(r,-k) = R^{\mu}(r,k)$ and $K^{i}(r,-k) = -K^{i}(r,k)$. As shown in Ref. [45], a representative Hamiltonian of the real symmetry class s can be constructed in terms of a linear combination of b+1position-type matrices γ_{μ} and a momentum-type matrices γ_{i} , with $a - b = s \mod 8$.

2.2. Fermi surfaces (momentum-space defects)

The analysis of Refs. [45, 50], which we have reviewed above, can be extended to study the topological stability of Fermi surfaces. For a given Hamiltonian $\mathcal{H}(k)$, we define the Fermi surface as the momentum-space manifold where $\mathcal{H}(k) = 0$ ¶. The key observation is that topologically stable Fermi surfaces can be viewed as defects in the momentum-space structure of the wavefunctions of $\mathcal{H}(k)$. Hence, in order to determine the topology of a $(q = d_{\text{BZ}} - d_k - 1)$ -dimensional Fermi surface, we need to examine the adiabatic evolution of the wavefunctions of $\mathcal{H}(k)$ along a closed momentum-space path surrounding the Fermi surface. This closed path in momentum space is parametrized by d_k variables, i.e., it defines a d_k -dimensional hypersphere $S^{d_k} = S^{d_{\text{BZ}}-q-1} \in S^{d_{\text{BZ}}} = \text{BZ}$ surrounding the Fermi surface. Hence, the topological stability of a q-dimensional Fermi surface in a d_{BZ} -dimensional BZ is describe by the K-group $K_{\mathbb{F}}(s; d_1, d_2)$, with

$$d_1 = 0, \quad d_2 = d_k, \quad \delta = d_k, \tag{11}$$

i.e., by $K_{\mathbb{F}}(s; \delta = d_k)$, where $d_k = d_{\mathrm{BZ}} - q - 1$. That is, the classification (or "periodic table") of topologically stable Fermi surfaces in symmetry class *s* can be inferred from Table 1 together with Table 2. For two- and three-dimensional systems, the classification of *q*-dimensional Fermi surfaces is explicitly given in Table 3 ⁺.

 $[\]P$ Alternatively, the Fermi surface can be defined in terms of the poles of the single particle Green's function.

⁺ Focusing on noninteracting systems, we study the topological stability of Fermi surfaces in terms of Bloch or Bogoliubov-de Gennes Hamiltonians. However, it is straightforward to extend our analysis

_	complex case $(d_{BZ} = 2)$:							complex case $(d_{BZ} = 3)$:				
	class	T	P	\mathbf{S}	$d_k = 0$	$d_k = 1$		class	$d_k = 0$	$d_k = 1$	$d_k = 2$	
		1	1	D	line	point	_		surface	line	point	
_	А	0	0	0	\mathbb{Z}	0		А	\mathbb{Z}	0	\mathbb{Z}	
_	AIII	0	0	1	0	\mathbb{Z}	-	AIII	0	\mathbb{Z}	0	

real o	case	$(d_{\rm BZ}$ =	= 2)	:	_	real case $(d_{BZ} = 3)$:				
class	T	P	S	$d_k = 0$ line	$d_k = 1$ point	-	class	$d_k = 0$ surface	$d_k = 1$ line	$d_k = 2$ point
				1	-	:				P
AI	+1	0	0	\mathbb{Z}	0		AI	\mathbb{Z}	0	0
BDI	+1	+1	1	\mathbb{Z}_2	\mathbb{Z}	-	BDI	\mathbb{Z}_2	\mathbb{Z}	0
D	0	+1	0	\mathbb{Z}_2	\mathbb{Z}_2	-	D	\mathbb{Z}_2	\mathbb{Z}_2	\mathbb{Z}
DIII	-1	+1	1	0	\mathbb{Z}_2	-	DIII	0	\mathbb{Z}_2	\mathbb{Z}_2
AII	-1	0	0	\mathbb{Z}	0		AII	\mathbb{Z}	0	\mathbb{Z}_2
CII	-1	-1	1	0	\mathbb{Z}	_	CII	0	\mathbb{Z}	0
\mathbf{C}	0	-1	0	0	0	_	С	0	0	\mathbb{Z}
CI	+1	-1	1	0	0	_	CI	0	0	0

(Symmetry of $\mathcal{H}(k)$ restricted to S^{d_k}) Classification of topologically Table 3. stable Fermi surfaces in two- and three-dimensional systems ($d_{BZ} = 2$ and $d_{BZ} = 3$, respectively) as a function of Fermi-surface dimension $q = d_{BZ} - d_k - 1$ and symmetry class of $\mathcal{H}(k)$ restricted to a hypersphere S^{d_k} surrounding an individual Fermi surface. Ten symmetry classes are distinguished, depending on the presence or absence of time-reversal symmetry (T), particle-hole symmetry (P), and chiral (or sublattice) symmetry (S). The labels T, P, and S indicate the presence or absence of timereversal, particle-hole, and chiral symmetries, respectively, as well as the types of these symmetries.

Let us construct a few simple examples of topologically stable (and unstable) Fermi surfaces in terms of Dirac Hamiltonians defined in the continuum. Examples of topological Fermi surfaces defined in terms of lattice Hamiltonians will be discussed in Sec. 3.

Class A. We first consider single-particle Hamiltonians $\mathcal{H}(k)$ with Fermi surfaces in symmetry class A, i.e., Fermi surfaces that are not invariant under time-reversal (T), particle-hole (P), and chiral symmetry (S). Below we list examples of Hamiltonians in

to the Green's function formalism describing weakly (or moderately weakly) interacting systems (see Refs. [52, 36, 45] and compare with Ref. [53]).

 $d_{\rm BZ}$ spatial dimensions with Fermi surfaces in symmetry class A

Hamiltonian	Fermi surface dimension q	
$\mathcal{H}(k) = k_1$	$d_{BZ} - 1$	
$\mathcal{H}(k) = k_1 \sigma_1 + k_2 \sigma_2$	$d_{BZ} - 2$	(10)
$\mathcal{H}(k) = k_1 \sigma_1 + k_2 \sigma_2 + k_3 \sigma_3$	$d_{BZ} - 3$	(12)
$\mathcal{H}(k) = k_1\alpha_1 + k_2\alpha_2 + k_3\alpha_3 + k_4\beta$	$d_{BZ} - 4$	
÷	:	

Here, $\sigma_{1,2,3}$ denote the three Pauli matrices, while $\alpha_{1,2,3}$ and β represent the four Dirac matrices (gamma matrices). For each example, the Fermi surface is given by the manifold {k; with $k_i = 0$ for $i = 1, 2, \dots, d_{BZ} - q$ }, where q is the dimension of the Fermi surface. In the above examples, Fermi surfaces with $d_{BZ} - q$ odd (i.e., $d_k + 1$ odd) are perturbatively stable against any deformation of the Hamiltonian. Fermi surfaces with $d_{BZ} - q$ even, on the other hand, are topologically unstable (see Hořava [36]). Due to the absence of a spectral symmetry (i.e., no chiral symmetry) in class A, we can add a nonzero chemical potential term μ 1 to the Hamiltonians in Eq. (12). Thus, for example, the ($d_{BZ} - 3$)-dimensional stable Fermi surface of $\mathcal{H}(k) = k_1\sigma_1 + k_2\sigma_2 + k_3\sigma_3$ can be turned into a stable Fermi surface of dimension $d_{BZ}-1$ upon inclusion of a finite chemical potential. Note that the third row in the above list, i.e., $\mathcal{H}(k) = k_1\sigma_1 + k_2\sigma_2 + k_3\sigma_3$, corresponds to a Weyl semi-metal [54, 55, 46, 56, 57, 58].

Class AIII. Second, we consider Hamiltonians with Fermi surfaces in symmetry class AIII. Recall that due to the presence of chiral symmetry in class AIII (i.e., $\{\mathcal{H}(k), U_S\} = 0$, where U_S is an arbitrary unitary matrix), the chemical potential is pinned at $\mu = 0$. Below we list a few examples of topologically stable (and unstable) Fermi surfaces in symmetry class AIII

Hamiltonian	Fermi surface dimension q	
$\mathcal{H}(k) = k_1 \sigma_1$	$d_{BZ} - 1$	
$\mathcal{H}(k) = k_1 \sigma_1 + k_2 \sigma_2$	$d_{BZ} - 2$	(10)
$\mathcal{H}(k) = k_1 \alpha_1 + k_2 \alpha_2 + k_3 \alpha_3$	$d_{BZ} - 3$	(13)
$\mathcal{H}(k) = k_1\alpha_1 + k_2\alpha_2 + k_3\alpha_3 + k_4\beta$	$d_{BZ} - 4$	
÷	<u>.</u>	

Here, we find that Fermi surfaces with dimension $d_{\rm BZ} - q$ even are topologically stable, where those with $d_{\rm BZ} - q$ odd are topologically unstable.

In passing, we remark that the above analysis can also be applied to gapless Hamiltonians defined in an extended parameter space, i.e., Hamiltonians that are parametrized by momentum coordinates *and* some external control parameters, such as, e.g., mass terms m_i . The topological arguments can then be used to predict the existence of extended regions of gapless phases in the topological phase diagram (see, e.g., Refs. [59, 60, 61]).

2.3. Comments on the stability of multiple Fermi surfaces

It should be stressed that the above topological stability criterion (i.e., Table 3) applies only to *individual* Fermi surfaces. That is, in the above analysis we considered the wavefunction evolution along a hypersphere S^{d_k} that encloses a *single* Fermi surface. However, many lattice Hamiltonians exhibit multiple Fermi surfaces that are located in different regions in the BZ. In that situation, one can either consider the wavefunction evolution along hyperspheres S^{d_k} that surround more than one Fermi surface, or study the topological stability of each Fermi surface separately. Depending on this choice of S^{d_k} one generally finds different stability characteristics. In the following, we make a few remarks on the topological stability of these multiple Fermi surfaces.

Fermion doubling. Due to the Fermion doubling theorem [62], certain topologically stable Fermi surfaces, which in the continuum limit are described in terms of Dirac Hamiltonians, (e.g., the Weyl semi-metal) cannot be realized as *single* Fermi surfaces in lattice systems. That is, on a lattice these Fermi surfaces always appear in pairs with opposite K-theory charges. In that case the Fermi surfaces are not protected against commensurate perturbations, such as charge-density-wave, spin-density-wave, or other nesting-type perturbations that connect Fermi surfaces with opposite K-theory charges. However, these Fermi surfaces are *individually* stable, i.e., stable against deformations that do not lead to nesting instabilities.

Effective symmetry classes. In the presence of multiple Fermi surfaces, anti-unitary symmetries (i.e., TRS and PHS) can act in two different ways on the system: (i) the symmetry maps different Fermi surfaces onto each other, or (ii) each individual Fermi surface is (as a set) invariant under the symmetry transformation. In case (i) the symmetry class of the entire system is distinct from the symmetry class of each individual Fermi surface. Hence, the topological number describing the stability of an individual Fermi surface differs from the topological invariant characterizing the entire system.

Classification of gapless topological phases from higher-dimensional topological insulators and superconductors. Here we derive an alternative classification of gapless topological phases in terms of symmetries of the entire system (as opposed to the symmetries of $\mathcal{H}(k)$ restricted to a hypersphere S^{d_k} surrounding an individual Fermi surface as in Sec. 2.2). To that end, we apply a dimensional reduction procedure to obtain d_{BZ} -dimensional gapless topological phases from the zero-energy boundary modes of $(d_{\text{BZ}} + 1)$ -dimensional topological insulators (fully gapped superconductors). Namely, we observe that the surface states of $(d_{\text{BZ}} + 1)$ -dimensional topological insulators can be interpreted as topologically stable Fermi surfaces in d_{BZ} dimensions. In fact, as was shown in Ref. [63], the bulk topological invariant of a $(d_{\text{BZ}} + 1)$ -dimensional topological insulator is directly related to the K-theory topological charge of the boundary Fermi

comp	complex case $(d_{BZ} = 2)$:							complex case $(d_{BZ} = 3)$:				
class T	T	р	S	$d_k = 0$	$d_k = 1$		class	$d_k = 0$ surface	$d_k = 1$	$d_k = 2$		
	1	Г		line	point		class	surface	line	point		
Α	0	0	0	Z	0		А	\mathbb{Z}	0	\mathbb{Z}		
AIII	0	0	1	0	\mathbb{Z}		AIII	0	\mathbb{Z}	0		

real o	real case $(d_{BZ} = 2)$:							real case $(d_{BZ} = 3)$:			
class	T	Р	S	$d_k = 0$	$d_k = 1$	-	class	$d_k = 0$	$d_k = 1$	$d_k = 2$	
	1	1	0	line	point	_	class	surface	line	point	
AI	+1	0	0	0	0	-	AI	0	0	\mathbb{Z}	
BDI	+1	+1	1	0	0	-	BDI	0	0	0	
D	0	+1	0	\mathbb{Z}	0	-	D	\mathbb{Z}	0	0	
DIII	-1	+1	1	\mathbb{Z}_2	\mathbb{Z}	-	DIII	\mathbb{Z}_2	\mathbb{Z}	0	
AII	-1	0	0	\mathbb{Z}_2	\mathbb{Z}_2	-	AII	\mathbb{Z}_2	\mathbb{Z}_2	\mathbb{Z}	
CII	-1	-1	1	0	\mathbb{Z}_2	-	CII	0	\mathbb{Z}_2	\mathbb{Z}_2	
С	0	-1	0	Z	0	-	С	Z	0	\mathbb{Z}_2	
CI	+1	-1	1	0	\mathbb{Z}	-	CI	0	\mathbb{Z}	0	

Table 4. (Symmetry of *total* system) Alternative classification of topologically stable Fermi surfaces in two- and three-dimensional systems ($d_{\rm BZ} = 2$ and $d_{\rm BZ} = 3$, respectively) as a function of Fermi surface dimension $q = d_{\rm BZ} - d_k - 1$ and symmetry class of the *total* system.

surface. Hence, we argue that the two Fermi surfaces that appear on either side of a $(d_{\rm BZ} + 1)$ -dimensional topological insulator can be embedded in a $d_{\rm BZ}$ -dimensional BZ. Moreover, we recall from Sec. 2.2 that the classification of stable Fermi surfaces only depends on the codimension $(d_k + 1)$ of the Fermi surface, since a q-dimensional stable Fermi surface in $d_{\rm BZ}$ dimensions can always be converted into a (q+1)-dimensional stable Fermi surface in $d_{\rm BZ} + 1$ dimensions by including an extra momentum-space coordinate. Based on these arguments we find that the classification of $(q = d_{\rm BZ} - d_k - 1)$ -dimensional Fermi surfaces in terms of symmetries of the total system is obtained from Table 1 with $\delta = d_k + 2$, see Table 4.

Note that in the above construction of gapless topological phases the stable Fermi surfaces always appear in pairs (one from each of the two surfaces of the topological insulator) due to the Fermion doubling theorem. Therefore, these gapless topological phases are unstable against commensurate nesting-type deformations that connect Fermi surfaces with opposite K-theory charges.

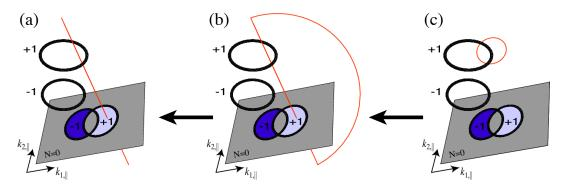


Figure 1. Illustration of integration path deformation in the three-dimensional BZ. The gray planes represent the two-dimensional surface BZ parametrized by the two surface momenta $k_{1,\parallel}$ and $k_{2,\parallel}$. The light and dark blue areas indicate regions in the surface BZ where there appear zero-energy states.

2.4. Bulk-boundary correspondence

Topological characteristics of stable Fermi surfaces can lead to the appearance of zeroenergy surface states via a bulk-boundary correspondence. We discuss this phenomenon in terms of a few specific examples defined in the continuum (similar considerations can also be applied to lattice systems, cf. Sec. 3).

Fermi rings in three-dimensional systems. Consider first the case of two topologically stable Fermi rings in a three-dimensional system described by the Hamiltonian $\mathcal{H}(k)$ (see Fig. 1). These rings of gapless points occur, for example, in nodal topological superconductors (e.g., class DIII, AIII, or CI, see Sec. 3), or in topological semi-metals with sublattice symmetry (class AIII) [64]. The topological characteristics of these Fermi rings are determined by the topology of the wavefunctions along a circle $S^{d_k=1}$ enclosing the Fermi ring (red circle in Fig. 1(c)). That is, the stability of the Fermi ring is guaranteed by the conservation of a topological charge, which is given in terms of the homotopy number of the map of $S^{d_k=1}$ onto the space of Hamiltonians.

Let us now discuss the appearance of zero-energy states at a two-dimensional surface of this system. To that end, we define a two-dimensional surface BZ (gray planes in Fig. 1) parametrized by the two surface momenta $k_{1,\parallel}$ and $k_{2,\parallel}$. The third momentum component, which is perpendicular to the surface BZ, is denoted by k_{\perp} . The appearance of a zero-energy state at a given surface momentum $k_{\parallel}^0 = (k_{1,\parallel}^0, k_{2,\parallel}^0)$ can be understood by considering a continuous deformation of the closed path S^1 in Fig. 1(c) into a infinite semi-circle (Fig. 1(a)), such that the diameter of the semi-circle is parallel to k_{\perp} and passes through $k_{\parallel}^0 = (k_{1,\parallel}^0, k_{2,\parallel}^0)$. This path deformation does not alter the value of the topological number (i.e., the K-theory topological charge), as long as no Fermi ring is crossed during the deformation process. Furthermore, one can show that in the limit of an infinitely large semi-circle, the topological charge of the Fermi ring is identical to the topological number of the one-dimensional system $\mathcal{H}(k_{\perp}, k_{\parallel}^0)$. Hence, there

dimension of BZ $(d_{\rm BZ})$	dimension of FS (q)	dim. of sphere surrounding FS (d_k)	dimension of surface flat band		
2	0	1	1		
3	0	2	1		
3	1	1	2		
4	0	3	1		
4	1	2	2		
4	2	1	3		

Table 5. Dimensionality of zero-energy flat bands appearing at the boundary of a $d_{\rm BZ}$ -dimensional system with a q-dimensional stable Fermi surface in symmetry class A or AIII.

appear zero-energy surface states at those momenta k_{\parallel}^{0} , where the corresponding onedimensional gapped Hamiltonian $\mathcal{H}(k_{\perp}, k_{\parallel}^{0})$ has nontrivial topological characteristics, i.e., at momenta that lie inside the projections of the Fermi rings of the bulk system. For the complex symmetry classes (i.e., class AIII for the present case) it follows that the zero-energy surface states occur in two-dimensional regions in the surface BZ that are bounded by the projections of the Fermi rings (light and dark blue areas in Fig. 1) [29, 30, 31]. In other words, the zero-energy states form two-dimensional surface flat bands. For the real symmetry classes (i.e., for symmetries that relate +k to -kin momentum space), it follows that zero-energy states appear at certain symmetryinvariant surface momenta that lie inside the projections of the Fermi rings [29, 31].

Fermi points in three-dimensional systems. As a second example, let us consider a three-dimensional system $\mathcal{H}(k)$ with two topologically stable Fermi points. Topologically stable Fermi points can be found, for example, in Weyl semi-metals (class A) [54, 55, 46, 56, 57, 58]. The stability of these Fermi points is ensured by the conservation of the homotopy number of the map of $S^{d_k=2}$ onto the space of Hamiltonians, where $S^{d_k=2}$ surrounds one of the two Fermi points. To derive the existence of surface states on a given line, say, $\mathcal{L}(k_{2,\parallel}^0) = \left\{ (k_{1,\parallel}, k_{2,\parallel}^0); \text{ with } k_{1,\parallel} \in \mathbb{R} \text{ and } k_{2,\parallel}^0 \text{ fixed} \right\}, \text{ within the surface}$ BZ, we consider a continuous deformation of the sphere S^2 into a half-sphere, such that the diameter of the half-sphere is perpendicular to the surface BZ and passes through $\mathcal{L}(k_{2\parallel}^0)$. As before, one can show that in the limit of an infinitely large half-sphere, the topological charge of the Fermi point enclosed by the half-sphere is identical to the topological invariant of the two-dimensional system $\mathcal{H}(k_{\perp}, k_{1,\parallel}; k_{2,\parallel}^0)$. Thus, there appears a linearly dispersing surface state within $\mathcal{L}(k_{2,\parallel}^0)$, whenever the fully gapped two-dimensional Hamiltonian $\mathcal{H}(k_{\perp}, k_{1,\parallel}; k_{2,\parallel}^0)$ has a nontrivial topological character. For symmetry class A, we can repeat this argument for arbitrary $k_{2,\parallel}^0$. Therefore there exists a line of zero-energy modes in the surface BZ (i.e., an arc surface state) connecting the

two projected Fermi points.

It is straightforward to generalize the above considerations to Fermi surfaces with arbitrary codimensions, provided that $d_k > 1$. The result is summarized in Table. 5. We find that for a q-dimensional topologically stable Fermi surface in symmetry classes A or AIII, there appears a (q + 1)-dimensional zero-energy flat band at the boundary of the system. For $d_k = 0$, however, which corresponds to stable Fermi surfaces of codimension 1 (i.e., e.g., a two-dimensional Fermi surface in a three-dimensional BZ), there is no topological state appearing at the boundary of the system. The reason for this is that a Fermi surface of codimension 1 cannot be surrounded by a hypersphere in momentum space, since the Fermi surface separates the BZ into two distinct regions.

3. Protected surface states in nodal topological superconductors

To demonstrate the usefulness of the classification scheme of Sec. 2, we study in this section a few examples of topologically stable Fermi surfaces. Specifically, we examine topologically stable nodal lines in three-dimensional time-reversal invariant superconductors with and without spin- S^z conservation. Using the generalized bulkboundary correspondence of Sec. 2.4, the appearance of different types of topological surface states is discussed. Before introducing the specific Bogoliubov-de Gennes (BdG) model Hamiltonians in Secs. 3.2 and 3.3, we present in Sec. 3.1 a general derivation of topological invariants that characterize the stability of nodal lines in these systems [6, 7, 29, 40, 61, 65, 66, 67]. The robustness of the nodal lines and the associated topological surfaces states against disorder is discussed in Sec. 3.4.

3.1. Topological invariants

We start from a general lattice Hamiltonian $H = \sum_k \Psi_k^{\dagger} \mathcal{H}(k) \Psi_k$ describing time-reversal invariant superconductors with N bands and two spin degrees of freedom. The following derivation of Z topological invariants (Sec. 3.1.1) is applicable to any Hamiltonian $\mathcal{H}(k)$ with chiral symmetry, i.e., any $\mathcal{H}(k)$ that anticommutes with a unitary matrix U_S . This includes, in particular, BdG Hamiltonians in symmetry class AIII, DIII, and CI, where chiral symmetry is realized as a combination of time-reversal and particle-hole symmetry. The presence of chiral symmetry implies that $\mathcal{H}(k)$ can be brought into block off-diagonal from

$$\tilde{\mathcal{H}}(k) = V\mathcal{H}(k)V^{\dagger} = \begin{pmatrix} 0 & D(k) \\ D^{\dagger}(k) & 0 \end{pmatrix},$$
(14)

where V is a unitary transformation that brings U_S into diagonal form. In order to derive the topological invariants, it is convenient to adiabatically deform $\tilde{\mathcal{H}}(k)$ into a flat-band Hamiltonian Q(k) with eigenvalues ± 1 . This adiabatic transformation does not alter the topological characteristics of $\tilde{\mathcal{H}}(k)$. The flat-band Hamiltonian Q(k) can be defined in terms of the spectral projector P(k)

$$Q(k) = \mathbb{1}_{4N} - 2P(k) = \mathbb{1}_{4N} - 2\sum_{a=1}^{2N} \left(\begin{array}{c} \chi_a^-(k) \\ \eta_a^-(k) \end{array} \right) \left(\begin{array}{c} [\chi_a^-(k)]^\dagger & [\eta_a^-(k)]^\dagger \end{array} \right),$$
(15)

where $(\chi_a^-(k) \eta_a^-(k))^T$ are the negative-energy eigenfunctions of $\tilde{\mathcal{H}}(k)$, which are obtained from the eigenequation

$$\begin{pmatrix} 0 & D(k) \\ D^{\dagger}(k) & 0 \end{pmatrix} \begin{pmatrix} \chi_a^{\pm}(k) \\ \eta_a^{\pm}(k) \end{pmatrix} = \pm \lambda_a(k) \begin{pmatrix} \chi_a^{\pm}(k) \\ \eta_a^{\pm}(k) \end{pmatrix}.$$
 (16)

Here, a = 1, ..., 2N denotes the combined band and spin index. In Eq. (15), it is implicitly assumed that for the considered k values there is a spectral gap around zero energy with $|\lambda_a(k)| > 0$, for all a. By multiplying Eq. (16) from the left by $\tilde{\mathcal{H}}(k)$ one can show that the eigenfunctions of $\tilde{\mathcal{H}}(k)$ can be expressed in terms of the eigenvectors $u_a(k)$ and $v_a(k)$ of $D(k)D^{\dagger}(k)$ and $D^{\dagger}(k)D(k)$, respectively,

$$D(k)D^{\dagger}(k)u_{a}(k) = \lambda_{a}^{2}(k)u_{a}(k), \quad D^{\dagger}(k)D(k)v_{a}(k) = \lambda_{a}^{2}(k)v_{a}(k), \quad (17)$$

where $u_a(k)$ and $v_a(k)$ are taken to be normalized to one, i.e., $u_a^{\dagger}(k)u_a(k) = v_a^{\dagger}(k)v_a(k) = 1$, for all a. That is, we have [29]

$$\begin{pmatrix} \chi_a^{\pm}(k) \\ \eta_a^{\pm}(k) \end{pmatrix} = \frac{1}{\sqrt{2}} \begin{pmatrix} u_a(k) \\ \pm v_a(k) \end{pmatrix}.$$
(18)

We observe that the eigenvectors of $D^{\dagger}(k)D(k)$ follow from $u_a(k)$ via

$$v_a(k) = \mathcal{N}_a(k) D^{\dagger}(k) u_a(k), \tag{19}$$

with the normalization factor $\mathcal{N}_a(k) = 1/\lambda_a(k)$. Combining Eqs. (15), (18), and (19) yields [29]

$$Q(k) = \sum_{a=1}^{2N} \left(\begin{array}{cc} 0 & u_a(k)u_a^{\dagger}(k)\frac{D(k)}{\lambda_a(k)} \\ \frac{D^{\dagger}(k)}{\lambda_a(k)}u_a(k)u_a^{\dagger}(k) & 0 \end{array} \right).$$
(20)

In other words, the off diagonal-block of Q(k) is obtained as

$$q(k) = \sum_{a=1}^{2N} u_a(k) u_a^{\dagger}(k) \frac{D(k)}{\lambda_a(k)}, \quad \text{where} \quad Q(k) = \begin{pmatrix} 0 & q(k) \\ q^{\dagger}(k) & 0 \end{pmatrix}.$$
(21)

As shown below, both \mathbb{Z} and \mathbb{Z}_2 topological invariants can be conveniently expressed in terms of the unitary matrix q(k).

3.1.1. Z topological invariant (winding number) Topologically stable Fermi surfaces (or nodal lines) in symmetry class AIII exist for even codimension $p = d_k + 1 = 2n + 2$ (see Table 3). The stability of these nodal lines is guaranteed by the conservation of an integer-valued topological number, namely the winding number $\nu_{d_k=2n+1}[q]$ of q(k)

$$\nu_{2n+1}[q] = C_n \int_{S^{2n+1}} d^{2n+1} k \, \epsilon^{\mu_1 \mu_2 \cdots \mu_{2n+1}} \mathrm{Tr} \left[q^{-1} \partial_{\mu_1} q \cdot q^{-1} \partial_{\mu_2} q \cdots q^{-1} \partial_{\mu_{2n+1}} q \right],$$
(22)

with $\epsilon^{\mu_1\mu_2\cdots\mu_{2n+1}}$ the totally antisymmetric tensor and

$$C_n = \frac{(-1)^n n!}{(2n+1)!} \left(\frac{i}{2\pi}\right)^{n+1}.$$
(23)

Here, S^{2n+1} denotes a hypersphere in momentum space surrounding the Fermi surface (nodal line). The winding number ν_{2n+1} characterizes the topology of the occupied wavefunctions of $\mathcal{H}(k)$ restricted to S^{2n+1} , i.e., it describes the topology of q(k)on S^{2n+1} . In other words, $\nu_{2n+1}[q]$ represents the homotopy number of the map $S^{2n+1} \mapsto q(k) \in U(2N)$. For $d_k = 1$ (i.e., n = 0), Eq. (22) simplifies to

$$\nu_1[q] = \frac{i}{2\pi} \int_{S^1} dk \operatorname{Tr}\left[q^{-1}\partial_k q\right] = -\frac{1}{2\pi} \operatorname{Im} \int_{S^1} dk \operatorname{Tr}\left[\partial_k \ln D(k)\right], \quad (24)$$

which describes the topological stability of Fermi surfaces (nodal lines) of codimension q = 2. In particular, $\nu_1[q]$ defines the topological charge of stable nodal lines in threedimensional time-reversal invariant superconductors [27, 28, 29] (see Secs. 3.2 and 3.3).

3.1.2. \mathbb{Z}_2 topological invariant For time-reversal invariant superconductors in class DIII we can define, besides the winding number (22), also \mathbb{Z}_2 topological numbers, provided the consider hypersphere S^{d_k} surrounding the nodal line/point is left invariant under the transformations $k \to -k$ (see Table 3). In the following, we derive these \mathbb{Z}_2 numbers for the cases $d_k = 1$ and $d_k = 2$, and assume that the centrosymmetric hyperspheres $S^{d_k=1}$ and $S^{d_k=2}$ contain two and four time-reversal invariant points K, respectively. With these assumptions, the \mathbb{Z}_2 topological numbers $W_{d_k}[q]$ can be defined in terms of the Paffian Pf of the sewing matrix $w_{ab}(k)^*$, i.e. [6, 68, 69, 70, 71, 72],

$$W_{d_k}[q] = \prod_{\boldsymbol{K}} \frac{\operatorname{Pf} [w(\boldsymbol{K})]}{\sqrt{\det [w(\boldsymbol{K})]}}, \quad \text{with} \quad d_k = 1, 2,$$
(25)

where the product is over the two (four) time-reversal invariant momenta K in $S^{d_k=1}$ $(S^{d_k=2})$ and

$$w_{ab}(k) = \langle u_a^+(-k) | \mathcal{T} u_b^+(k) \rangle, \qquad (26)$$

with a, b = 1, ..., 2N. Here, $u_a^{\pm}(k)$ denotes the *a*-th eigenvector of Q(k) with eigenvalue ± 1 , $\mathcal{T} = \mathcal{K} i \sigma_2 \otimes \mathbb{1}_{2N}$ is the time-reversal symmetry operator, and \mathcal{K} represents the complex conjugation operator. $W_{d_k}[q] = +1(-1)$ indicates a topologically trivial (nontrivial) character of the enclosed Fermi surface/nodal line. Due to the block off-diagonal structure of the flat-band Hamiltonian (20), a set of eigenvectors of Q(k), with $k \in S^{d_k}$, can be constructed as

$$|u_a^{\pm}(k)\rangle_{\rm N} = \frac{1}{\sqrt{2}} \left(\begin{array}{c} n_a \\ \pm q^{\dagger}(k)n_a \end{array}\right),\tag{27}$$

* The Pfaffian is an analogue of the determinant. It is defined for $2n \times 2n$ antisymmetric matrices A and can be expressed in terms of a sum over all elements of the permutation group S_{2n}

$$\operatorname{Pf}(A) = \frac{1}{2^n n!} \sum_{\sigma \in S_{2n}} \operatorname{sgn}(\sigma) \prod_{i=1}^n A_{\sigma(2i-1), \sigma(2i)}$$

or, alternatively, as

$$|u_a^{\pm}(k)\rangle_{\rm S} = \frac{1}{\sqrt{2}} \left(\begin{array}{c} \pm q(k)n_a \\ n_a \end{array}\right),\tag{28}$$

where n_a are 2N momentum-independent orthonormal vectors. For simplicity we choose $(n_a)_b = \delta_{ab}$. Observe that both $|u_a^{\pm}(k)\rangle_{\rm N}$ and $|u_a^{\pm}(k)\rangle_{\rm S}$, with $k \in S^{d_k}$, are well-defined globally over the entire hypersphere S^{d_k} . In the following we work with the basis $|u_a^{\pm}(k)\rangle_{\rm N}$. Eq. (26) together with Eq. (27) gives

$$w_{ab}(k) = \frac{1}{2} \begin{pmatrix} n_a^{\dagger}, & n_a^{\dagger}q(-k) \end{pmatrix} \begin{pmatrix} q^T(k)n_b \\ -n_b \end{pmatrix}$$
$$= \frac{1}{2} \begin{pmatrix} n_a^{\dagger}q^T(k)n_b - n_a^{\dagger}q(-k)n_b \end{pmatrix}$$
$$= q_{ab}^T(k).$$
(29)

In going from the second to the third line in Eq. (29), we used the fact that due to time-reversal symmetry $q(-k) = -q^T(k)$. Thus, the \mathbb{Z}_2 topological number $W_{d_k}[q]$ for $d_k = 1$ and $d_k = 2$ is

$$W_{d_k}[q] = \prod_{\boldsymbol{K}} \frac{\Pr\left[q^T(\boldsymbol{K})\right]}{\sqrt{\det\left[q(\boldsymbol{K})\right]}},\tag{30}$$

with \boldsymbol{K} the two (four) time-reversal invariant momenta of $S^{d_k=1}$ ($S^{d_k=2}$).

3.2. Nodal topological superconductors with spin- S^z conservation

As a first example, we study a three-dimensional time-reversal invariant superconductor with spin- S^z conservation described by the BdG Hamiltonian $H = \frac{1}{2} \sum_k \psi_k^{\dagger} \mathcal{H}_4(k) \psi_k$, with $\psi_k = (c_{k\uparrow}, c_{k\downarrow}, c_{-k\uparrow}^{\dagger}, c_{-k\downarrow}^{\dagger})^{\mathrm{T}}$. Rotational symmetry about the z-axis in spin space is implemented by $[\mathcal{H}_4(k), J_z] = 0$, with $J_z = \operatorname{diag}(\sigma_3, -\sigma_3^{\mathrm{T}})$. Hence, the 4×4 Hamiltonian H can be brought into block diagonal form, $\tilde{H} = \frac{1}{2} \sum_k \tilde{\psi}_k^{\dagger} \tilde{\mathcal{H}}_4(k) \tilde{\psi}_k$, where $\tilde{\mathcal{H}}_4(k) = \operatorname{diag}[\mathcal{H}_2(k), -\mathcal{H}_2(-k)]$ and $\tilde{\psi}_k = (c_{k\uparrow}, c_{-k\downarrow}^{\dagger}, c_{-k\uparrow}^{\dagger}, c_{k\downarrow})^{\mathrm{T}}$. It follows that the topology of $\mathcal{H}_4(k)$ is fully determined by the topology of $\mathcal{H}_2(k)$. For concreteness, we consider \sharp

$$\mathcal{H}_2(k) = \begin{pmatrix} \varepsilon_k + \alpha l_k^z & \Delta_s + \Delta_t l_k^z \\ \Delta_s + \Delta_t l_k^z & -\varepsilon_k - \alpha l_k^z \end{pmatrix}.$$
(31)

The normal part of this Hamiltonian, $\varepsilon_k + \alpha l_k^z = 2t (\cos k_x + \cos k_y + \cos k_z) - \mu + \alpha \sin k_z$, describes electrons hopping between nearest-neighbor sites of a cubic lattice with hopping integral t, chemical potential μ , and spin-orbit coupling strength α . The superconducting order parameter contains both even-parity spin-singlet and odd-parity spin-triplet components, denoted by Δ_s and $\Delta_t l_k^z = \Delta_t \sin k_z$, respectively. Due to the presence of time-reversal symmetry the gap functions are purely real, and hence $\mathcal{H}_2(k)$

 $[\]ddagger$ This model is equivalent to the polar state of ³He [73]. A two-layer version of this model might be realized in the pnictide superconductor SrPtAs [74, 75, 76].

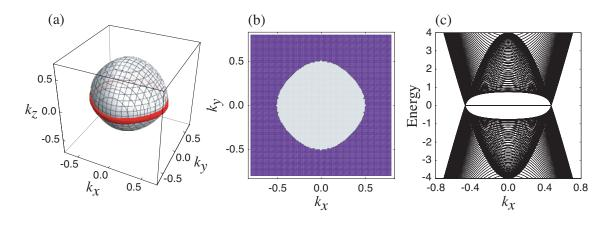


Figure 2. (a) Nodal structure of the energy spectrum of Hamiltonian (31). Here, we used the following parameters t = 2, $\alpha = 0$, $\mu = 8$, $\Delta_s = 0$, and $\Delta_t = 2$. (b) Winding number ν_1 , Eq. (33), as a function of surface momentum for the (001) face. The color scale is such that purple corresponds to $\nu_1 = 0$, whereas light gray corresponds to $\nu_1 = -1$. (c) Surface band structure for the (111) face as a function of k_x with $k_y = 0$.

anticommutes with σ_2 , i.e., $\{\mathcal{H}_2(k), \sigma_2\} = 0$. Therefore, $\mathcal{H}_2(k)$ belongs to symmetry class AIII and we find that this system can exhibit stable nodal lines (see Table 3). Indeed, the energy spectrum of Eq. (31), $\lambda_k^{\pm} = \pm \sqrt{(\varepsilon_k + \alpha l_k^z)^2 + (\Delta_s + \Delta_t l_k^z)^2}$, shows a nodal ring, which is located within the (k_x, k_y) -plane and centered around the k_z axis (Fig. 2(a)). The nodal line is described by the manifold

$$\{k \in BZ; \text{ with } k_z = 0 \text{ and } k_x = \pm \arccos\left[\mu/t - 1 - \cos k_y\right]\}.$$
(32)

The topological stability of this nodal ring is characterized by the winding number ν_1 , Eq. (24). Evaluating ν_1 for Hamiltonian (31) gives

$$\nu_1 = \frac{1}{2\pi} \operatorname{Im} \int_{S^1} dk \operatorname{Tr} \left\{ \partial_k \ln \left[\varepsilon_k - i\Delta_s + (\alpha - i\Delta_t) \, l_k^z \right] \right\},\tag{33}$$

where S^1 represents a circle in momentum space. We find that $\nu = \pm 1$, whenever S^1 interlinks with the nodal ring (32). As discussed in Sec. 2.4, topologically nontrivial nodal lines of codimension $d_k + 1 = 2$ in symmetry class AIII lead to the appearance of zero-energy surface flat bands. This is demonstrated in Figs. 2(b) and 2(c), which show that zero-energy surface states appear in a two-dimensional region of the surface BZ that is bounded by the projection of the nodal ring.

3.3. Nodal noncentrosymmetric superconductors

As a second example, we consider nodal noncentrosymmetric superconductors. The absence of bulk inversion symmetry in these materials leads to a spin splitting of the electronic bands by spin-orbit coupling. This in turn allows for the existence of mixed-parity superconducting states with both spin-singlet and spin-triplet pairing components. Over the past few years a number of (nodal) noncentrosymmetric superconductors have been discovered [77, 78, 79, 80, 81, 82], most notably Li₂Pt₃B [83, 84], BiPd [85, 86], and the heavy-fermion compounds CePt₃Si [87, 88], CeIrSi₃ [89], and CeRhSi₃ [90]. Recently, nontrivial topology characteristics of nodal noncentrosymmetric superconductors have been studied both theoretically and experimentally [29, 30, 31, 32, 33, 85, 86, 91, 92, 93, 94]. Specifically, it was found that noncentrosymmetric superconductors belong to symmetry class DIII, which, according to Table 3, implies that three-dimensional noncentrosymmetric superconductors can support topologically stable nodal lines. To exemplify the topological features of these nodal superconductors we study in this subsection a simple BdG model Hamiltonian describing a single-band nodal noncentrosymmetric superconductor with monoclinic crystal symmetry C_2 (relevant for BiPd). Implications of some of our findings for experiments on BiPd will be discussed at the end of this subsection.

Model definition. We start from the BdG Hamiltonian $H = \frac{1}{2} \sum_{k} \psi_{k}^{\dagger} \mathcal{H}(k) \psi_{k}$, where $\psi_{k} = (c_{k\uparrow}, c_{k\downarrow}, c_{-k\uparrow}^{\dagger}, c_{-k\downarrow}^{\dagger})^{\mathrm{T}}$ and

$$\mathcal{H}(k) = \begin{pmatrix} h(k) & \Delta(k) \\ \Delta^{\dagger}(k) & -h^{T}(-k) \end{pmatrix}.$$
(34)

The normal state Hamiltonian

$$h(k) = \epsilon_k \mathbb{1}_{2 \times 2} + \alpha \, \vec{l}_k \cdot \vec{\sigma} + \vec{B} \cdot \vec{\sigma},\tag{35}$$

describes electrons hopping on a cubic lattice with dispersion $\epsilon_k = 2t(\cos k_x + \cos k_y + \cos k_z) - \mu$ and Rashba-type antisymmetric spin-orbit coupling $\alpha \vec{l}_k \cdot \vec{\sigma}$. Here, t denotes the hopping amplitude, μ the chemical potential, α the spin-orbit coupling strength, and $\vec{l}_k = -\vec{l}_{-k}$ the antisymmetric spin-orbit coupling potential. $\vec{\sigma} = (\sigma_1, \sigma_2, \sigma_3)^{\mathrm{T}}$ represents the vector of Pauli matrices. We have included in Eq. (35) a Zeeman term $\vec{B} \cdot \vec{\sigma}$, which allows us to study the stability of the topological surface states against time-reversal symmetry breaking perturbations. The superconducting order parameter $\Delta(k)$ is in general an admixture of even-parity spin-singlet Δ_s and odd-parity spin-triplet $\Delta_t \vec{d}_k$ components

$$\Delta(k) = \left(\Delta_s \mathbb{1}_{2 \times 2} + \Delta_t \, \vec{d_k} \cdot \vec{\sigma}\right) (i\sigma_y) \,. \tag{36}$$

In the following we assume that the spin-triplet pairing vector $\vec{d_k}$ is aligned with the spin-orbit coupling vector $\vec{l_k}$, i.e., we set $\vec{d_k} = \vec{l_k}$. For the numerical computations we will set $(t, \mu, \alpha, \Delta_t) = (-0.5, -2.0, 1.0, 1.0)$. The particular form of $\vec{l_k}$ is constrained by the lattice symmetries of the noncentrosymmetric crystal [95]. Within a tight-binding expansion, we obtain for the monoclinic crystal point group C_2 to lowest order

$$\vec{l}_k = \begin{pmatrix} a_1 \sin k_x + a_5 \sin k_y \\ a_2 \sin k_y + a_4 \sin k_x \\ a_3 \sin k_z \end{pmatrix},$$
(37)

where a_i (i = 1, ..., 5) are five real parameters.

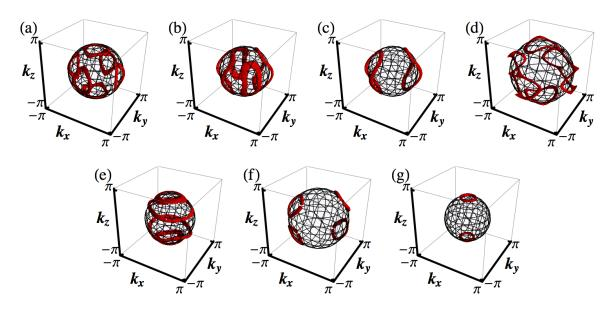


Figure 3. Nodal structure of $\lambda_k^- = \sqrt{(\xi_k^-)^2 + (\Delta_k^-)^2}$ for different parameter choices $(\Delta_s, a_1 = a_2, a_3, a_4 = a_5)$: (a) (1.0, 1.0, 0.5, 0.0), (b) (1.0, 0.9, 0.0, 0.1), (c) (1.0, 0.5, 0.0, 0.5), (d) (1.5, 0.7, 1.8, -0.7), (e) (1.0, 0.2, 1.1, -0.2), (f) (1.8, 0.6, 1.3, 0.6), and (g) (0.6, 1.0, 0.0, 0.0). The transparent surface represents the negative helicity Fermi surface given by $\xi_k^- = 0$.

With the above parametrization, Hamiltonian (34) in the absence of a Zeeman magnetic field, i.e. $\vec{B} = 0$, generically exhibits stable nodal lines in the three-dimensional BZ. These nodal lines are in symmetry class DIII (or class AIII if the hypersphere S^{d_k} surrounding the nodal lines is not centrosymmetric), since Hamiltonian (34) is invariant under both time-reversal symmetry $\mathcal{T} = U_T \mathcal{K}$, with $\mathcal{T}^2 = -1$, and particle-hole symmetry $\mathcal{P} = U_P \mathcal{K}$, with $\mathcal{P}^2 = +1$. Time-reversal symmetry \mathcal{T} acts on the BdG Hamiltonian as

$$U_T^{-1}\mathcal{H}(k)U_T = \mathcal{H}^*(-k), \tag{38}$$

where $U_T = \mathbb{1}_{2 \times 2} \otimes i\sigma_2$. Particle-hole symmetry \mathcal{P} is implemented as

$$U_P^{-1}\mathcal{H}(k)U_P = -\mathcal{H}^*(-k),\tag{39}$$

where $U_P = \sigma_1 \otimes \mathbb{1}_{2\times 2}$. Observe that upon inclusion of a finite Zeeman magnetic field, $\vec{B} \neq 0$, time-reversal symmetry is broken, whereas particle-hole symmetry remains satisfied. I.e., Hamiltonian (34) restricted to S^{d_k} with $\vec{B} \neq 0$ belongs to symmetry class D (or class A if S^{d_k} is not centrosymmetric) and can therefore no longer support stable nodal lines (see Table 3).

Nodal structures. The energy spectrum of Eq. (34) with $\vec{B} = 0$ is given by $\{-\lambda_{1,k}^-, -\lambda_{2,k}^+, +\lambda_{1,k}^-, +\lambda_{2,k}^+\}$ with $\lambda_k^- = \sqrt{(\xi_k^-)^2 + (\Delta_k^-)^2}$ and $\lambda_k^+ = \sqrt{(\xi_k^+)^2 + (\Delta_k^+)^2}$. Here, we have introduced the shorthand notation $\xi_k^{\pm} = \varepsilon_k \pm \alpha |\vec{l}_k|$ and $\Delta_k^{\pm} = \Delta_s \pm \Delta_t |\vec{l}_k|$. Without loss of generality we can take Δ_s , $\Delta_t > 0$, in which case the positive helicity

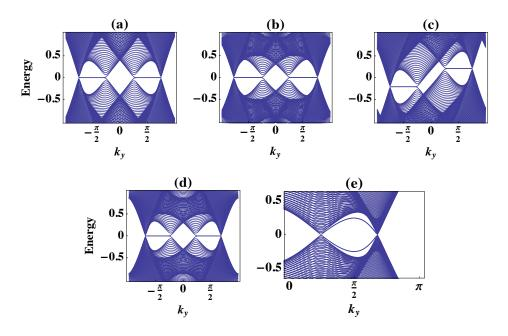


Figure 4. Surface band structure of the noncentrosymmetric superconductor (34). (a)-(c): Band structure for the parameter choice Case-1 on the (100) face as a function of surface momentum k_y with $k_z = 0$ and (a) $\vec{B} = (0, 0, 0)$, (b) $\vec{B} = (0, 0, 0.5)$, and (c) $\vec{B} = (0.3, 0, 0)$. (d) and (e): Band structure for parameter choice Case-2 in the absence of a Zeeman magnetic field on (d) the (100) face with $k_z = \pi/2$, and (e) the (001) face with $k_x = \pi/2$.

band λ_k^+ is always fully gapped, whereas the negative helicity band λ_k^- exhibits nodal lines. In Fig. 3 we study the nodal structure of the negative helicity band as a function of Δ_s , $a_1 = a_2$, a_3 , and $a_4 = a_5$. The topological stability of these nodal rings is guaranteed by the winding number ν_1 , Eq. (24). Using Eqs. (34), (35), and (36) we find that \dagger^{\dagger}

$$\nu_1 = \frac{1}{2\pi} \operatorname{Im} \int_{S^1} dk \operatorname{Tr} \left\{ \partial_k \ln \left[\left(\varepsilon_k + i\Delta_s \right) \mathbb{1}_{2 \times 2} + \left(\alpha + i\Delta_t \right) \vec{l}_k \cdot \vec{\sigma} \right] \right\},$$
(40)

where S^1 is a circle in momentum space. For brevity, we discuss only two parameter choices, namely $(\Delta_s, a_1, a_3, a_4) = (1.0, 0.5, 0.0, 0.5)$ (Fig. 3(c)) and (1.8, 0.6, 1.3, 0.6)(Fig. 3(f)), which we refer to as "Case-1" and "Case-2", respectively. To determine the topological charges ν_1 of the nodal rings for these two cases we consider a noncontractible circle S^1 along the (100) direction of the BZ torus T^3 . We find that for Case-1 the nodal ring located within the half-space $k_y > 0$ ($k_y < 0$) of Fig. 3(c) carries topological charge $\nu_1 = +1$ (-1). For Case-2 the nodal ring in the first and fifth octants of the BZ with (sgn k_x , sgn k_y , sgn k_z) = (+, +, +) and (+, +, -), respectively, have $\nu_1 = +1$, whereas the rings in the third and seventh octants with (sgn k_x , sgn k_y , sgn k_z) = (-, -, +) and (-, -, -), respectively, have $\nu_1 = -1$.

^{††}In certain cases, provided that S^1 is centrosymmetric, the stability of the nodal lines is also protected by the \mathbb{Z}_2 number W_1 , Eq. (30), see Refs. [29, 31].

Surface band structure. Due to the bulk-boundary correspondence of Sec. 2.4, the topologically nontrivial nodal lines of Hamiltonian (34) give rise to zero-energy surface flat bands. That is, zero-energy states appear within two-dimensional regions of the surface BZ that are bounded by the projected bulk nodal lines. This is illustrated in Fig. 4, which shows the surface band structure of Hamiltonian (34) on the (100) and (001) faces. On the (100) face, the projected nodal rings for both Case-1 and Case-2 do not overlap leading to several zero-energy surface flat bands (see Figs. 4(a) and 4(d)). Similar considerations also hold for the (010) surface, since for the considered parameter choices the absolute value of the spin-orbit coupling vector $|\vec{l}_k|$ is symmetric under the interchange of k_x with k_y . On the (001) face for Case-2, on the other hand, two projected nodal rings with opposite topological charge overlap, and hence the two topological charges cancel. Consequently, there are no flat-band states appearing on the (001) face for Case-2 (see Fig. 4(e)) [†]. This is in fact a generic property of model (34). Since $|\vec{l_k}|$ is symmetric under $k_z \to -k_z$, the topological charges of the projected nodal rings in the surface BZ of the (001) face always add up to zero. Hence, there are no zero-energy flat bands appearing on the (001) surface, irrespective of the parameter choice for l_k , Eq. (37).

In Figs. 4(b) and 4(c), we study how the surface band structure on the (100) face for Case-1 is modified in the presence of a time-reversal symmetry breaking Zeeman field $\vec{B} \neq 0$. Interestingly, we find that a field along the z-axis leaves the flat bands unaffected (Fig. 4(b)), whereas a field within the x - y plane gives rise to an energy shift of the flat-band states (Figs. 4(c)). This behavior can be explained in terms of the strong spin polarization of the flat-band states. It turns out that the surface flat bands of Fig. 4(a) are spin polarized within the x - y plane, and consequently a field along the z-axis does not couple to them.

Surface density of states. Surface flat bands manifest themselves as a zero-energy divergence in the surface density of states, and hence give rise to a zero-bias peak in the tunneling conductance [30, 31]. This zero-bias conductance peak depends strongly on the surface orientation, due to the changing projection of the bulk nodal rings onto the surface BZ. To illustrate this dependence, let us compute the surface density of states of the noncentrosymmetric superconductor (34). The density of states in the x-th layer from, e.g., the (100) surface is given by

$$D(x, E) = \frac{1}{N_y N_z} \sum_{n, k_{\parallel}} \left[(|v_{n\uparrow}(x, k_{\parallel})|^2 + |v_{n\downarrow}(x, k_{\parallel})|^2) \delta(E - E_n(k_{\parallel})) + (|u_{n\uparrow}(x, k_{\parallel})|^2 + |u_{n\downarrow}(x, k_{\parallel})|^2) \delta(E + E_n(k_{\parallel})) \right],$$
(41)

where $k_{\parallel} = (k_y, k_z)$ represents the surface momenta, N_y and N_z are the number of k_y and k_z points, respectively, in the surface BZ, and $\phi_n(x, k_{\parallel}) =$

[†] Recall that the topological charge of a given nodal ring depends on the chosen integration path S^1 in Eq. (40). Consequently, the topological charge of a *projected* nodal ring in the surface BZ depends on the surface orientation.

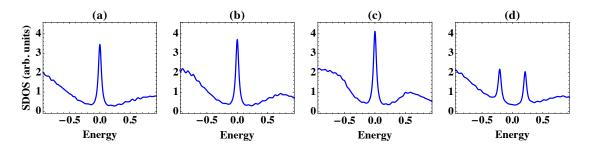


Figure 5. Surface density of states D(x = 1, E), Eq. (41), at the (100) face of the noncentrosymmetric superconductor (34) with parameter choice Case-1 (a) in the absence of a Zeeman magnetic field, (b) for $\vec{B} = (0, 0, 0.3)$, (c) for $\vec{B} = (0, 0, 0.5)$, and (d) for $\vec{B} = (0.3, 0, 0)$.

 $(u_{n\uparrow}(x,k_{\parallel}), u_{n\downarrow}(x,k_{\parallel}), v_{n\uparrow}(x,k_{\parallel}), v_{n\downarrow}(k_{\parallel}))$ denotes the eigenvector of $\mathcal{H}(x,x',k_{\parallel}) = \frac{1}{2\pi} \int dk_x \, e^{ik_x(x-x')} \mathcal{H}(k)$ with eigenenergy $E_n(k_{\parallel})$, i.e., $\mathcal{H}(x,x',k_{\parallel})\phi_n(x',k_{\parallel}) = E_n(k_{\parallel})\phi_n(x,k_{\parallel})$. Fig. 5 displays the surface density of states D(x = 1, E) at the (100) face of $\mathcal{H}(k)$ for the parameter choice Case-1, both in the presence and in the absence of an external magnetic field \vec{B} . While a field along the z-axis does not split the zero-energy peak (Figs. 5(b) and (c)), we find that a field with a finite component in the x - y plane leads to a splitting which is roughly proportional to the field strength $|\vec{B}|$ (Fig. 5(d), cf. also Figs. 4(c)).

Implications for experiments on BiPd. BiPd is a noncentrosymmetric superconductor with transition temperature $T_C = 3.8$ K [85]. Recently, a zero-bias conductance peak in point contact measurements of BiPd single crystals has been reported [86]. Due to the large number of atoms in its unit cell, BiPd has low crystal symmetry, with monoclinic point group C_2 and no center of inversion. Moreover, bismuth has a high atomic number, which gives rise to strong spin-orbit coupling. These two properties together likely lead to multiple spin-split Fermi surfaces and, correspondingly, to a superconducting state with multigap character. It is not unlikely that at least one of these multiple gaps has nontrivial topological properties.

Even though the simple single-band Hamiltonian (34) shares the same point group symmetry C_2 with BiPd, it only provides a very crude model for this noncentrosymmetric superconductor. An accurate phenomenological description of BiPd would require detailed knowledge of the band structure, the pairing symmetry, and the pairing mechanism of this superconductor. In the absence of this information, we can only speculate about possible origins of the zero-bias conductance peak observed in BiPd. According to Ref. [86], one plausible explanation is that BiPd is a nodal topological superconductor with zero-energy surface flat bands. A pronounced zerobias conductance peak has been observed for contacts both on the (010) face and on the (001) face, although in the latter case the intensity is somewhat weaker [86]. While the zero-bias peak for the (010) surface is in agreement with Hamiltonian (34), the conductance peak for the (001) face cannot be explained within this simple model description (see discussion on page 20). The source of this discrepancy probably lies in the oversimplified assumptions made for the band structure and gap functions entering in model (34). Impurity scattering and interface roughness are further complications that need to be taken into account when interpreting the interesting point contact conductance measurements of Ref. [86].

3.4. Robustness of surface flat bands against disorder

Determining the robustness of gapless topological phases and their topological surface states against disorder requires a careful analysis of different types of scattering processes involving both quasiparticle bulk and surface states. How susceptible any topological Fermi surface is to impurity effects crucially depends on symmetry properties and on their codimension $p = d_k + 1$. The latter follows, for instance, from a simple renormalization group argument which shows that uncorrelated (or short-range) correlated on-site disorder is marginal by power counting for Fermi surfaces with p = 2and irrelevant for Fermi surfaces with p > 2. Since a detailed analysis of disorder effects in gapless topological phases is beyond the scope of this paper, we focus here mostly on impurity effects in nodal noncentrosymmetric superconductors (cf. Sec. 3.3), and only briefly discuss some general arguments suggesting that the surface flat bands of these systems are partly protected against disorder.

(i) First, we observe that similar to other topological systems with strong spinorbit interactions [3, 4, 5, 6], the surface states of noncentrosymmetric superconductors possess a helical spin texture [92, 93]. That is, the surface flat bands are strongly spin polarized, with states with opposite momenta exhibiting opposite spin polarization. This nontrivial spin texture leads to the absence (or suppression) of nonmagnetic scattering processes connecting states with opposite (or nearly opposite) spin polarization. Moreover, impurity scattering processes coupling zero-energy surface states to bulk nodal quasiparticles are suppressed, due to the vanishing bulk density of states at zero energy.

(*ii*) Second, we note that the topological charge (e.g., Eq. (22)) can be defined also for gapless topological states with dilute impurities, for example, by periodically repeating a finite-size disordered system. Such an approach shows that the topological number of a disordered nodal noncentrosymmetric superconductor remains nonzero for a large set of quasi-momenta. In passing, we mention that this method has recently been applied to study zero-energy edge states in graphene in the presence of edge disorder [96, 97].

(*iii*) Third, we discuss the role played by symmetries which restrict the form of the impurity potential. In particular, chiral symmetry (sublattice symmetry) usually prohibits a large number of scattering channels. For example, for two-dimensional nodal topological superconductors in symmetry class BDI [98] (and also for graphene [99, 100]) it was shown that on a given edge all localized zero-energy states have the same chirality number, i.e., all zero-energy edge states are simultaneous eigenstates of the chiral symmetry operator S with the same eigenvalue +1 (or -1). Since on-site impurities do not break chiral symmetry, the total chirality number of a given edge remains unchanged in the presence of impurities, and hence the total number of zero-energy edge states is not altered by disorder. For noncentrosymmetric superconductors (Sec. 3.3), on the other hand, chiral symmetry is less restrictive, since on a given surface there are zero-energy states with both chirality numbers, +1 and -1.

In summary, the above arguments suggest that the zero-energy surface states of gapless topological phases are at least partially robust against disorder. A more detailed investigation of the influence of disorder on the topological surface states is left for future work.

4. Summary and discussion

In this paper we have developed a general and unified classification of topologically stable Fermi surfaces in (semi-)metals and nodal lines in superconductors in terms of discrete symmetries and spatial dimension. Using K-theory arguments, we have shown that stable Fermi surfaces can be classified in a similar manner as fully gapped topological states (see Table 3). The remarkable topological properties of these stable Fermi surfaces and nodal lines manifest themselves in the appearance of protected zero-energy states at the boundary of the system. In fact, the presence of topological boundary modes is directly linked to the topological structure of the bulk wavefunctions via a bulkboundary correspondence. Depending on the case, these topological surface states form either one- or two-dimensional flat bands, or linearly dispersing Dirac or Majorana states (see Sec. 2.4). It should be possible to detect these different surface states using various experimental probes, such as angle-resolved photoemission measurements, scanning tunneling spectroscopy, or angle-resolved thermal transport measurements [101].

To illustrate the general principles of the classification scheme, we have examined a few concrete examples, specifically of stable nodal lines in threedimensional noncentrosymmetric superconductors. These nodal superconductors exhibit dispersionless zero-energy surface states (i.e., surface flat bands) of topological origin. An important experimental fingerprint of these zero-energy flat bands is a zero-bias peak in the surface density of states, which depends strongly on the surface orientation. This dependence can be used as a probe of the pairing symmetry and the bulk nodal structure of the superconductor. We have also studied the stability of the surface flat bands against disorder and time-reversal symmetry breaking perturbations.

For some of the gapless topological states listed in Table 3 (and Table 4), physical realizations are known and their surface states have been studied extensively. E.g., zero-energy boundary modes have been experimentally observed in graphene [15, 16, 17] and in $d_{x^2-y^2}$ -wave high-temperature superconductors [21, 22, 23]. For other entries in Table 3, candidate materials have been proposed, but the topological surface state have not yet been conclusively observed. This includes nodal noncentrosymmetric superconductors (class DIII or AIII, $d_k = 1$), with the candidate materials CePt₃Si [87], Li₂Pt₃B [83], and BiPd [86], and Weyl semi-metals (class A, $d_k = 2$), which might be realized in Y₂Ir₂O₇ [46, 56] or in HgCr₂Se₄ [57]. Finally, there are also other entries in Table 3 for which no physical realization is as yet known. We hope that the results of this paper will spur further experimental investigates of these interesting gapless topological states.

Note added. Upon completion of the manuscript, we became aware of Ref. [102], where a similar classification of nodal systems is discussed. The result of Ref. [102] agrees with the classification given in Table 3.

Acknowledgments

APS is grateful to the Kavli Institute for Theoretical Physics for hospitality during the preparation of this work. The authors thank M. Sigrist for discussions. SR thanks the organizers of ICTP Workshop School (July 2011) "Workshop and School on Topological Aspects of Condensed Matter Physics", where he presented the results of this manuscript.

References

- König M, Wiedmann S, Brüne C, Roth A, Buhmann H, Molenkamp L W, Qi X L and Zhang S C 2007 Science 318 766
- [2] Hsieh D, Qian D, Wray L, Xia Y, Hor Y S, Cava R J and Hasan M Z 2008 Nature 452 970
- [3] Hasan M Z and Kane C L 2010 Rev. Mod. Phys. 82 3045
- [4] Qi X L and Zhang S C 2011 Rev. Mod. Phys. 83 1057
- [5] Hasan M Z and Moore J E 2011 Annu. Rev. Condens. Matter Phys. 2 55
- [6] Ryu S, Schnyder A P, Furusaki A and Ludwig A W W 2010 New J. Phys. 12 065010
- [7] Qi X L, Hughes T L and Zhang S C 2008 Phys. Rev. B 78 195424
- [8] Fu L and Kane C L 2008 Phys. Rev. Lett. 100 096407
- [9] Heikkilä T T and Volovik G E 2011 JETP Letters 93 59
- [10] Heikkilä T T, Kopnin N B and Volovik G E 2011 JETP Letters 94 233
- [11] Volovik G E 2011 arXiv:1111.4627
- [12] Nakada K, Fujita M, Dresselhaus G and Dresselhaus M S 1996 Phys. Rev. B 54 17954
- [13] Fujita M, Wakabayashi K, Nakada K and Kusakabe K 1996 J. Phys. Soc. Jpn. 65 1920
- [14] Castro Neto A H, Guinea F, Peres N M R, Novoselov K S and Geim A K 2009 Rev. Mod. Phys. 81 109
- [15] Niimi Y, Matsui T, Kambara H, Tagami K, Tsukada M and Fukuyama H 2005 Appl. Surf. Sci. 241 43
- [16] Kobayashi Y, Fukui K i, Enoki T, Kusakabe K and Kaburagi Y 2005 Phys. Rev. B 71 193406
- [17] Niimi Y, Matsui T, Kambara H, Tagami K, Tsukada M and Fukuyama H 2006 Phys. Rev. B 73 085421
- [18] Hu C R 1994 Phys. Rev. Lett. **72** 1526
- [19] Ryu S and Hatsugai Y 2002 Phys. Rev. Lett. 89 077002
- [20] Kashiwaya S and Tanaka Y 2000 Rep. Prog. Phys. 63 1641
- [21] Kashiwaya S, Tanaka Y, Koyanagi M, Takashima H and Kajimura K 1995 Phys. Rev. B 51 1350
- [22] Alff L, Takashima H, Kashiwaya S, Terada N, Ihara H, Tanaka Y, Koyanagi M and Kajimura K 1997 Phys. Rev. B 55 R14757

- [23] Wei J Y T, Yeh N C, Garrigus D F and Strasik M 1998 Phys. Rev. Lett. 81 2542–2545
- [24] Volovik G E 2011 JETP Letters 93 66
- [25] Tsutsumi Y, Ichioka M and Machida K 2011 Phys. Rev. B 83 094510
- [26] Wang F and Lee D H 2012 Phys. Rev. B 86 094512
- [27] Sato M 2006 Phys. Rev. B 73 214502
- [28] Béri B 2010 Phys. Rev. B 81 134515
- [29] Schnyder A P and Ryu S 2011 Phys. Rev. B 84 060504
- [30] Brydon P M R, Schnyder A P and Timm C 2011 Phys. Rev. B 84 020501
- [31] Schnyder A P, Brydon P M R and Timm C 2012 Phys. Rev. B 85 024522
- [32] Sato M, Tanaka Y, Yada K and Yokoyama T 2011 Phys. Rev. B 83 224511
- [33] Yada K, Sato M, Tanaka Y and Yokoyama T 2011 Phys. Rev. B 83 064505
- [34] Tanaka Y, Mizuno Y, Yokoyama T, Yada K and Sato M 2010 Phys. Rev. Lett. 105 097002
- [35] Sato M and Fujimoto S 2010 Phys. Rev. Lett. 105 217001
- [36] Hořava P 2005 Phys. Rev. Lett. 95 016405
- [37] Volovik G E 2007 Lect. Notes Phys. **718** 31
- [38] Bernard D, Kim E A and LeClair A 2012 Phys. Rev. B 86 205116
- [39] Buceta R C and Hansmann D 2012 J. Phys. A: Math. Theor. 45 435202
- [40] Schnyder A P, Ryu S, Furusaki A and Ludwig A W W 2008 Phys. Rev. B 78 195125
- [41] Zirnbauer M R 1996 J. Math. Phys. 37 4986
- [42] Altland A and Zirnbauer M R 1997 Phys. Rev. B 55 1142
- [43] Heinzner P, Huckleberry A and Zirnbauer M R 2005 Commun. Math. Phys. 257 725
- [44] Kitaev A 2009 AIP Conf. Proc. 1134 22
- [45] Teo J C Y and Kane C L 2010 Phys. Rev. B 82 115120
- [46] Wan X, Turner A M, Vishwanath A and Savrasov S Y 2011 Phys. Rev. B 83 205101
- [47] Witten E 1998 JHEP 9812 019
- [48] Ryu S and Takayanagi T 2010 Phys. Lett. B 693 175
- [49] Ryu S and Takayanagi T 2010 Phys. Rev. D 82 086014
- [50] Freedman M, Hastings M B, Nayak C, Qi X L, Walker K and Wang Z 2011 Phys. Rev. B 83 115132
- [51] Schnyder A P, Ryu S, Furusaki A and Ludwig A W W 2009 AIP Conf. Proc. 1134 10–21
- [52] Grinevich P and Volovik G 1988 J. Low Temp. Phys. 72 371
- [53] Wang Z and Zhang S C 2012 Phys. Rev. X 2 031008
- [54] Burkov A A and Balents L 2011 Phys. Rev. Lett. 107 127205
- [55] Burkov A A, Hook M D and Balents L 2011 Phys. Rev. B 84 235126
- [56] Witczak-Krempa W and Kim Y B 2012 Phys. Rev. B 85 045124
- [57] Xu G, Weng H, Wang Z, Dai X and Fang Z 2011 Phys. Rev. Lett. 107 186806
- [58] Singh B, Sharma A, Lin H, Hasan M Z, Prasad R and Bansil A 2012 Phys. Rev. B 86 115208
- [59] Murakami S 2007 New J. Phys. 9 356
- [60] Murakami S and Kuga S i 2008 Phys. Rev. B 78 165313
- [61] Schnyder A P, Brydon P M R, Manske D and Timm C 2010 Phys. Rev. B 82 184508
- [62] Nielsen H and Ninomiya M 1981 Nuclear Physics B 185 20
- [63] Essin A M and Gurarie V 2011 Phys. Rev. B 84 125132
- [64] Paananen T and Dahm T 2012 arXiv:1210.4422
- [65] Volovik G E 2003 The Universe in a Helium Droplet (Clarendon Press; Oxford University Press)
- [66] Roy R 2008 arXiv: 0803.2868
- [67] Schnyder A P, Ryu S and Ludwig A W W 2009 Phys. Rev. Lett. 102 196804
- [68] Kane C L and Mele E J 2005 Phys. Rev. Lett. 95 226801
- [69] Kane C L and Mele E J 2005 Phys. Rev. Lett. 95 146802
- [70] Fu L and Kane C L 2007 Phys. Rev. B 76 045302
- [71] Moore J E and Balents L 2007 Phys. Rev. B 75 121306
- [72] Roy R 2009 Phys. Rev. B 79 195321

- [73] Vollhardt D and Woelfle P 1990 The Superfluid Phases Of Helium 3 (Taylor & Francis)
- [74] Nishikubo Y, Kudo K and Nohara M 2011 J. Phys. Soc. Jpn. 80 055002
- [75] Goryo J, Fischer M H and Sigrist M 2012 Phys. Rev. B 86 100507
- [76] Biswas P K, Luetkens H, Neupert T, Stuerzer T, Baines C, Pascua G, Schnyder A P, Fischer M H, Goryo J, Lees M R, Maeter H, Brueckner F, Klauss H H, Nicklas M, Baker P J, Hillier A D, Sigrist M, Amato A and Johrendt D 2012 arXiv: 1212.2441
- [77] Bauer E and Sigrist M 2012 Non-Centrosymmetric Superconductors: Introduction and Overview (Lecture Notes in Physics vol 847) (Springer Berlin)
- [78] Huang Y, Yan J, Wang Y, Shan L, Luo Q, Wang W and Wen H H 2008 Supercond. Sci. Technol. 21 075011
- [79] Klimczuk T, Ronning F, Sidorov V, Cava R J and Thompson J D 2007 Phys. Rev. Lett. 99 257004
- [80] Bonalde I, Kim H, Prozorov R, Rojas C, Rogl P and Bauer E 2011 Phys. Rev. B 84 134506
- [81] Lue C S, Su T H, Liu H F and Young B L 2011 Phys. Rev. B 84 052509
- [82] Akazawa T, Hidaka H, Kotegawa H, Kobayashi T C, Fujiwara T, Yamamoto E, Haga Y, Settai R and Ōnuki Y 2004 J. Phys. Soc. Jpn. 73 3129
- [83] Yuan H Q, Agterberg D F, Hayashi N, Badica P, Vandervelde D, Togano K, Sigrist M and Salamon M B 2006 Phys. Rev. Lett. 97 017006
- [84] Nishiyama M, Inada Y and Zheng G q 2007 Phys. Rev. Lett. 98 047002
- [85] Joshi B, Thamizhavel A and Ramakrishnan S 2011 Phys. Rev. B 84 064518
- [86] Mondal M, Joshi B, Kumar S, Kamlapure A, Ganguli S C, Thamizhavel A, Mandal S S, Ramakrishnan S and Raychaudhuri P 2012 Phys. Rev. B 86 094520
- [87] Bauer E, Hilscher G, Michor H, Paul C, Scheidt E W, Gribanov A, Seropegin Y, Noël H, Sigrist M and Rogl P 2004 Phys. Rev. Lett. 92 027003
- [88] Onuki R, Sumiyama A, Oda Y, Yasuda T, Settai R and Ōnuki Y 2009 J. Phys.: Condens. Matter 21 075703
- [89] Sugitani I, Okuda Y, Shishido H, Yamada T, Thamizhavel A, Yamamoto E, Matsuda T D, Haga Y, Takeuchi T, Settai R and Ōnuki Y 2006 J. Phys. Soc. Jpn. 75 043703
- [90] Kimura N, Ito K, Saitoh K, Umeda Y, Aoki H and Terashima T 2005 Phys. Rev. Lett. 95 247004
- [91] Dahlhaus J P, Gibertini M and Beenakker C W J 2012 Phys. Rev. B 86 174520
- [92] Schnyder A P, Timm C and Brydon P M R 2013 arXiv: 1302.3461
- [93] Brydon P M R, Timm C and Schnyder A P 2013 New J. Phys. 15 045019
- [94] Tafti F F, Fujii T, Juneau-Fecteau A, de Cotret S R, Doiron-Leyraud N, Asamitsu A and Taillefer L 2013 arXiv: 1302.1943
- [95] Samokhin K 2009 Ann. Phys. 324 2385
- [96] Wakabayashi K, Takane Y, Yamamoto M and Sigrist M 2009 Carbon 47 124
- [97] Dahal H P, Hu Z X, Sinitsyn N A, Yang K and Balatsky A V 2010 Phys. Rev. B 81 155406
- [98] Wong C L M, Liu J, Law K T and Lee P A 2012 arXiv: 1206.5601
- [99] Akhmerov A R and Beenakker C W J 2008 Phys. Rev. B 77 085423
- [100] Wimmer M, Akhmerov A R and Guinea F 2010 Phys. Rev. B 82 045409
- [101] Matsuda Y, Izawa K and Vekhter I 2006 J. Phys.: Condens. Matter 18 R705
- [102] Zhao Y X and Wang Z D 2012 arXiv: 1211.7241