Percolation on interacting, antagonistic networks

Kun Zhao

Department of Physics, Northeastern University, Boston, Massachusetts 02115, USA

Ginestra Bianconi

School of Mathematical Sciences, Queen Mary University of London, London E1 4NS, United Kingdom

E-mail: ginestra.bianconi@gmail.com

Abstract. Recently, new results on percolation of interdependent networks have shown that the percolation transition can be first order. In this paper we show that, when considering antagonistic interactions between interacting networks, the percolation process might present a bistability of the equilibrium solution. To this end, we introduce antagonistic interactions for which the functionality, or activity, of a node in a network is incompatible with the functionality, of the linked nodes in the other interacting networks. In particular, we study the percolation transition in two interacting networks with purely antagonistic interaction and different topology.

1. Introduction

Over the last ten years percolation processes, and more in general, dynamical processes in complex networks [1, 2], have gathered great attention. In this context it has been shown that complex topologies strongly affect the dynamics occurring in networks. However, many complex systems involve interdependencies between different networks, and accounting for these interactions is crucial in economic markets, interrelated technological and infrastructure systems, social networks, diseases dynamics, and human physiology. Recently, important new advances have been made in the characterization of percolation [3, 4, 5, 6, 7, 9, 8, 10] and other dynamical processes [11, 12, 13, 14, 15, 16]on interacting and interdependent networks. In these systems, one network function depends on the operational level of other networks. A failure in one network could trigger failure avalanches in the other interdependent network, resulting in the increased fragility of the interdependent system. In fact, it has been shown [3, 4, 5, 6, 7] that two interdependent networks are more fragile than a single network and that the percolation transitions in interdependent networks can be first order. These results have subsequently been extended to multiple interdependent networks [9, 8] and to networks in which only a fraction of the nodes are interdependent [10].

Here, we want to investigate the role of antagonistic interactions in the percolation transition between interacting networks. For antagonistic interactions the functionality, or activity, of a node in a network is incompatible with the functionality, of the linked nodes in the other interacting networks. As it is happening in spin systems, where antiferromagnetic interactions can result in the frustration of the system, also in interacting network, the presence of antagonistic interactions between the nodes introduce further complexity in the percolation problem. As a first step in investigating this complexity in this paper we will consider two interacting networks with purely antagonistic interactions. Moreover we assume, that a node is active in a network only if it belongs to the giant component of active nodes in the network. We will show that for two Poisson networks with exclusively antagonistic interactions the percolating configuration corresponds to the percolation of one of the two networks. Nevertheless, the solution of the model is surprising because there is a wide region of the phase space in which there is a bistability of the percolation process: either one of the two networks might end up to be percolating. Therefore, in this new percolation problem, not only the percolation transitions might be first order, but we found that there is a real hysteresis in the system as we modify the average degrees of the two networks. Furthermore, we extend the analysis to networks with other topologies, studying the percolation transition in two antagonistic scale-free networks, and in two networks one of which is a Poisson network, and the other one is a scale-free network. We characterize the rich phase digram of the percolation transition in these networks. Interestingly, in the percolation phase diagram of these interacting networks there is a region in which both networks percolate, demonstrating a strong interplay between the percolation process and the topology of the network. Finally, these results shed new light on the complexity

that the percolation process acquires, when considering percolation on interdependent, antagonistic networks.

2. Percolation on antagonistic networks

In this paper we introduce antagonistic interactions in percolation on interdependent networks. As it has been done for the studied case of interdependent networks [3, 10, 5] we will assume that a node is active in a network only if it belongs to the giant component of active nodes in that network. The difference with respect to the case of interdependent networks is that if a node *i* is active on one network it cannot be active in the other one. We consider two networks of *N* nodes. We call the networks, network A and network B with degree distribution $p^A(k), p^B(k)$ respectively. Each node *i* is represented in both networks. In particular, each node has a set of neighbor nodes *j* in network A, i.e. $j \in N^A(i)$ and a set of neighbor nodes *j* in network B, i.e. $j \in N^B(i)$.

A node *i* belongs to the percolation cluster of network A, if it has at least one neighbor $j \in N^A(i)$ in the percolating cluster of network A, and has no neighbors $j \in N^B(i)$ in network B that belong to the percolating cluster of network B. Similarly, A node *i* belongs to the percolation cluster of network B, if it has at least one neighbor $j \in N^B(i)$ in the percolating cluster of network B, and has no neighbors $j \in N^A(i)$ in network A that belong to the percolating cluster of network A. The percolation steady state can be found by a message passing algorithm [17, 5] (called by Son et al. epidemic spreading). Each node *i* sends a message to each of his neigboring nodes *j*. We call each message $y_{i \to j}^{A(B)}$ if the message is sent from a node *i* to a node *j* in the network A(B). The message $y_{i \to j}^{A(B)}$ indicates the probability that following a link (i, j) in network A(B) from *j* to *i* we reach a node *i* which is active in the network A(B). The probability $S_i^{A(B)}$ that a node *i* is active in network A (network B) depends on the messages $y_{k \to i}^{A(B)}$ that the neighbors *k* on network A and network B send to node *i*, i.e.

$$S_{i}^{A} = \left[1 - \prod_{k \in N_{A}(i)} (1 - y_{k \to i}^{A})\right] \prod_{k \in N_{B}(i)} (1 - y_{k \to i}^{B})$$
$$S_{i}^{B} = \left[1 - \prod_{k \in N_{B}(i)} (1 - y_{k \to i}^{B})\right] \prod_{k \in N_{A}(i)} (1 - y_{k \to i}^{A}).$$
(1)

Moreover the messages $y_{i \to j}^{A(B)}$ on a locally tree-like network are the fixed point solution $n \to \infty$ of the following iterative equations for $y_{i \to j}^{A(B),n}$

$$y_{i \to j}^{A,n} = \left[1 - \prod_{k \in N_A(i) \setminus j} (1 - y_{k \to i}^{A,n-1})\right] \prod_{k \in N_B(i)} (1 - y_{k \to i}^{B,n-1})$$
$$y_{i \to j}^{B,n} = \left[1 - \prod_{k \in N_B(i) \setminus j} (1 - y_{k \to i}^{B,n-1})\right] \prod_{k \in N_A(i)} (1 - y_{k \to i}^{A,n-1})$$
(2)

In order to find the messages, usually the variables $y_{i \to j}^{A(B),n}$ are updated starting from given initial conditions until a fixed point of the iteration if found. At the fixed point

Percolation on interacting, antagonistic networks

the messages $y_{i \to j}^{A(B)} = \lim_{n \to \infty} y_{i \to j}^{A(B),n}$ satisfy the following relation

$$y_{i \to j}^{A} = \left[1 - \prod_{k \in N_{A}(i) \setminus j} (1 - y_{k \to i}^{A})\right] \prod_{k \in N_{B}(i)} (1 - y_{k \to i}^{B})$$
$$y_{i \to j}^{B} = \left[1 - \prod_{k \in N_{B}(i) \setminus j} (1 - y_{k \to i}^{B})\right] \prod_{k \in N_{A}(i)} (1 - y_{k \to i}^{A})$$
(3)

If we average the Eqs (1) and (3) over an ensemble of networks with degree distribution $p^A(k), p^B(k)$ we get the equation for $S_{A(B)} = \langle S_i^{A(B)} \rangle$ and $S'_{A,B} = \langle y_{k \to i}^{A(B)} \rangle$, where $S_{A(B)}$ is the probability to find a node in the percolation cluster of network A(network B), and $S'_{A(B)}$ is the probability that following a link we reach a node in the percolation cluster of network A (network B). In particular, we have

$$S_A = [1 - G_0^A (1 - S'_A)] G_0^B (1 - S'_B)$$

$$S_B = [1 - G_0^B (1 - S'_B)] G_0^A (1 - S'_A).$$
(4)

In Eq. (4) we have used $G_0^{A(B)}(z)$ and $G_1^{A(B)}(z)$ to indicate the generating functions of network A and B defined according to the definition

$$G_1(z) = \sum_k \frac{k p_k}{\langle k \rangle} z^{k-1}$$

$$G_0(z) = \sum_k p_k z^k,$$
(5)

where we use the degree distributions $p^{A}(k)$, $p^{B}(k)$, respectively, for network A and network B. Moreover $S'_{A(B)}$ on a locally tree like network, satisfy the following recursive equations

$$S'_{A} = (1 - G_{1}^{A}(1 - S'_{A}))G_{0}^{B}(1 - S'_{B}) = f_{A}(S'_{A}, S'_{B}),$$

$$S'_{B} = (1 - G_{1}^{B}(1 - S'_{B}))G_{0}^{A}(1 - S'_{A}) = f_{B}(S'_{A}, S'_{B}).$$
(6)

The solutions to the recursive Eqs. (6) can be classified into three categories:

(i) The trivial solution in which neither of the network is percolating $S'_A = S'_B = 0$.

(*ii*) The solutions in which just one network is percolating. In this case we have either $S'_A > 0, S'_B = 0$ or $S'_B > 0, S'_A = 0$. From Eqs. (6) we find that the solution $S'_A > 0, S'_B = 0$ emerges at a critical line of second order phase transition, characterized by the condition

$$\left. \frac{dG_1^A(z)}{dz} \right|_{z=1} \equiv \frac{\langle k(k-1) \rangle_A}{\langle k \rangle_A} = 1.$$
(7)

Similarly the solution $S'_B > 0, S'_A = 0$ emerges at a second order phase transition when we have $\frac{\langle k(k-1)\rangle_B}{\langle k\rangle_B} = 1$. This condition is equivalent to the critical condition for percolation in single networks, as it should, because one of the two networks is not percolating.

(*iii*) The solutions for which both networks are percolating. In this case we have $S'_A > 0, S'_B > 0$. This solution can either emerge (a) when the curves $S'_A = f_A(S'_A, S'_B)$ and $S'_B = f_B(S'_A, S'_B)$ cross at $S_A = 0$ or at $S_B = 0$ (b) when the curves $S'_A = f_A(S'_A, S'_B)$

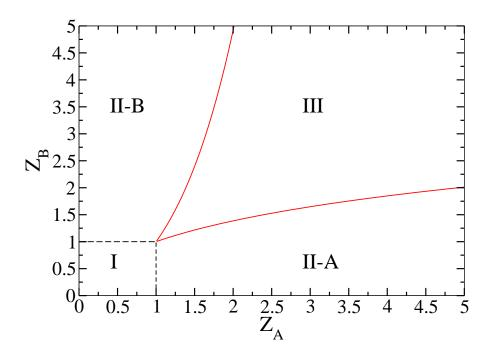


Figure 1. Phase diagram of the percolation process on two antagonistic Poisson networks of average degree $\langle k \rangle_A = z_A$ and $\langle k \rangle_B = z_B$ respectively.

 $\begin{array}{ll} \mbox{Region I} & S'_A = S'_B = 0 \\ \mbox{Region II-A} & S'_A > 0, S'_B = 0 \\ \mbox{Region II-B} & S'_B > 0, S'_A = 0 \\ \mbox{Region III} & \mbox{either } S'_A > 0, S'_B = 0 \mbox{ or } S'_B > 0, S'_A = 0 \end{array}$

Table 1. Stable phases in the different regions of the phase diagram of the percolation problem on two antagonistic Poisson networks (Figure 1).

and $S'_B = f_B(S'_A, S'_B)$ cross at a point $S_A \neq 0$ and $S_B \neq 0$ in which they are tangent to each other. For situation (a) the critical line can be determined by imposing, for example, $S'_A \rightarrow 0$ in Eqs. (6), which yields

$$S'_{B} = 1 - G_{1}^{B} (1 - S'_{B}),$$

$$1 = \frac{\langle k(k-1) \rangle_{A}}{\langle k \rangle_{A}} G_{0}^{B} (1 - S'_{B}).$$
(8)

A similar system of equation can be found by using Eqs. (6) and imposing $S'_B \to 0$. For situation (b) the critical line can be determined imposing that the curves $S'_A = f_A(S'_A, S'_B)$ and $S'_B = f_B(S'_A, S'_B)$, are tangent to each other at the point where they intercept. This condition can be written as

$$\left(\frac{\partial f_A}{\partial S'_A} - 1\right) \left(\frac{\partial f_B}{\partial S'_B} - 1\right) - \frac{\partial f_A}{\partial S'_B} \frac{\partial f_B}{\partial S'_A} = 0,\tag{9}$$

where S'_A, S'_B must satisfy the Eqs. (6).

2.1. The stability of the solutions

Not every solution of the recursive Eqs. (6) is stable. Therefore here we check the stability of the fixed points solutions of Eqs. (6) by linearizing the equations around each solution. The Jacobian matrix J of the system of Eqs. (6) is given by

$$J = \begin{vmatrix} \frac{\partial f_A}{\partial S'_A} & \frac{\partial f_A}{\partial S'_B} \\ \frac{\partial f_B}{\partial S'_A} & \frac{\partial f_B}{\partial S'_B} \end{vmatrix}.$$
(10)

The eigenvalues $\lambda_{1,2}$ of the Jacobian can be found by solving the characteristic equation $|J - \lambda I| = 0$, which reads for our specific problem,

$$\left(\frac{\partial f_A}{\partial S'_A} - \lambda\right) \left(\frac{\partial f_B}{\partial S'_B} - \lambda\right) - \frac{\partial f_A}{\partial S'_B} \frac{\partial f_B}{\partial S'_A} = 0.$$
(11)

The change of stability of each solution will occur when $\max(\lambda_1, \lambda_2) = 1$. In the following we will discuss the stability of the solutions of type (i)-(iii).

• (i) Stability of the trivial solution $S'_A = S'_B = 0$. The solution is stable as long as the following two conditions are satisfied:

$$\lambda_{1,2} = \frac{\langle k(k-1) \rangle_{A/B}}{\langle k \rangle_{A/B}} < 1.$$
(12)

Therefore the stability of this solution change on the critical lines $\frac{\langle k(k-1)\rangle_A}{\langle k\rangle_A} = 1$ and $\frac{\langle k(k-1)\rangle_B}{\langle k\rangle_B} = 1$.

• (ii) Stability of the solutions in which only one network is percolating. For the case of $S'_A = 0 S_B' > 0$ the stability condition reads

$$\lambda_1 = \left. \frac{G_1(z)}{dz} \right|_{z=1-S'_B} < 1$$

$$\lambda_2 = \frac{\langle k(k-1) \rangle_A}{\langle k \rangle_A} G_0^B (1-S'_B) < 1.$$
(13)

We note here that if $\lambda_2 > \lambda_1$ we expect to observe a change in the stability of the solution on the critical line given by Eqs. (8). A similar condition holds for the stability of the solution $S'_A > 0, S'_B = 0$.

• (iii) Stability of the solution in which both networks are percolating $S'_A > 0, S'_B > 0$ For characterizing the stability of the solutions of type III we have to solve Eq.(11) and impose that the eigenvalues $\lambda_{1,2}$ are less then 1, i.e. $\lambda_{1,2} < 1$. We observe here that for $\lambda = 1$ Eq.(11) reduces to Eq.(9). Therefore we expect to have a stability change of these solutions on the critical line given by Eq. (9).

2.2. Two Poisson networks.

In order to consider a specific example of antagonistic networks we consider two antagonistic Poisson networks with average degree $\langle k \rangle_A = z_A$ and $\langle k \rangle_B = z_B$ respectively. In the case of a Poisson network we have $G_0(z) = G_1(z) = e^{\langle k \rangle (1-z)}$.

Therefore we have $S_A = S'_A$ and $S_B = S'_B$. The recursive equations Eqs.(6) read in this case

$$S_A = (1 - e^{-z_A S_A}) e^{-z_B S_B}$$

$$S_B = (1 - e^{-z_B S_B}) e^{-z_A S_A}.$$
(14)

In Table 1 we characterize the phase diagram percolation on two antagonistic Poisson networks shown in Fig. 1. The critical lines are given by $z_A = 1$, $z_B = 1$ and by $z_B = \frac{\log z_A}{1-1/z_A}$ or $z_A = \frac{\log(z_B)}{1-1/z_B}$. In particular we observe a first order phase transition along the line $z_A > 1$, and $z_B = \log(z_A)/(1-1/z_A)$ and along the line $z_B > 1$ $z_A = \log(z_B)/(1-1/z_B)$ indicated as a solid red lines in Figure 1. The other lines indicated as black dashed lines in Figure 1 are critical lines of a second order transition.

One should note that the solution $S'_A > 0, S'_B > 0$ in which both networks are percolating is always unstable in this case. This implies that for each realization of the percolation process, only one of the two networks is percolating.

In order to demonstrate the bistability of the percolation solution in region III of the phase diagram we solved recursively the Eqs. (6) for $z_B = 1.5$ and variable values of z_A (see Figure 2). We start from values of $z_A = 4$, and we solve recursively the Eqs. (6). We find the solutions $S'_A = S'_A(z_A = 4) > 0$, $S'_B = S'_B(z_A = 4) = 0$. Then we lower slightly z_A and we solve again the Eqs. (6) recursively, starting from the initial condition $S'_A = S'_A(z_A = 4) + \epsilon$, $S'_B = S'_B(z_A = 4) + \epsilon$, and plot the result. (The small perturbation $\epsilon > 0$ is necessary in order not to end up with the trivial solution $S'_A = 0, S'_B = 0$.) Using this procedure we show that if we first lower the value of z_A and then again we raise it, spanning the region III of the phase diagram as shown in Figure 2 Panel (a) and (b), the solution present an hysteresis loop. This means that in the region III either network A or network B might end up to be percolating.

2.3. Two scale-free networks

Here, we characterize the phase digram of two antagonistic scale-free networks with power-law exponents γ_A, γ_B , as shown in Figure 3. The two networks have minimal connectivity m = 1 and varying value of the maximal degree K.

The critical lines of the phase diagram depend on the value of the maximal degree K of the networks. The critical lines of the phase diagram are dependent on the value of the cutoff K of the scale-free degree distribution and therefore for finite value of K we observe an effective phase diagram converging in the $K \to \infty$ limit to the phase diagram of an infinite network. In the infinite network limit the recursive equations Eqs. (6) can be written as

$$S'_{A} = \left(1 - \frac{\text{Li}_{\gamma_{A}-1}(1 - S'_{A})}{(1 - S'_{A})\zeta(\gamma_{A} - 1)}\right) \frac{\text{Li}_{\gamma_{B}}(1 - S'_{B})}{\zeta(\gamma_{B})}$$
$$S'_{B} = \left(1 - \frac{\text{Li}_{\gamma_{B}-1}(1 - S'_{B})}{(1 - S'_{B})\zeta(\gamma_{B} - 1)}\right) \frac{\text{Li}_{\gamma_{A}}(1 - S'_{A})}{\zeta(\gamma_{A})},$$
(15)

where $\zeta(s)$ is the Riemann zeta function and $\operatorname{Li}_n(z)$ is the polylogarithm function.

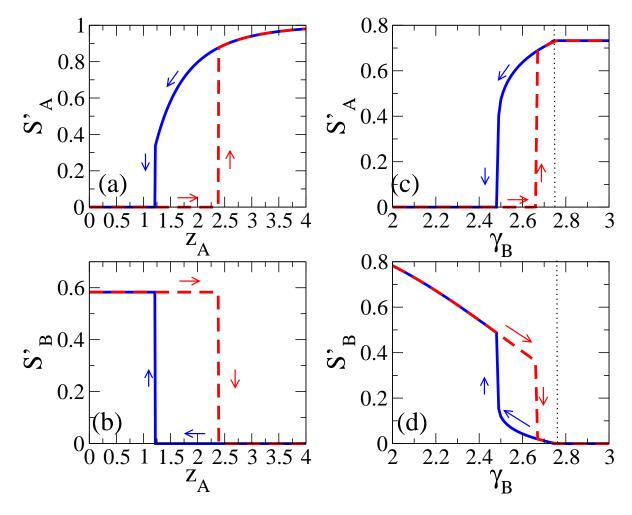


Figure 2. (Color online) Panels (a) and (b) show the hysteresis loop for the percolation problem on two antagonistic Poisson networks with $z_B = 1.5$. Panels (c) and (d) show the hysteresis loop for the percolation problem on two antagonistic networks of different topology: a Poisson network of average degree $z_A = 1.8$ and a scale-free networks with power-law exponent γ_B , minimal degree m = 1 and maximal degree K = 100. The hysteresis loop is performed using the method explained in the main text. The value of the parameter ϵ used in this figure is $\epsilon = 10^{-3}$.

Solving these equations, and studying their stability as described in the previous paragraphs we can draw the phase diagram of the model. The phase diagram is rich, showing a region (Region III) in the figure where both networks are percolating demonstrating an interesting interplay between the percolation and the topology of the network. The hub nodes of a network are the nodes which are more likely to be active in that network.Therefore hub nodes play as a sort of "pinning centres" for the percolating cluster. Since the two antagonistic networks in our model have uncorrelated degrees, a node that is a hub in a network is unlikely to be a hub also in the other network offering the chance of having two percolating clusters in the two antagonist networks. This observation offers a qualitative understanding of why in two antagonist uncorrelated networks we can observe the coexistence of two percolating clusters while in the case of

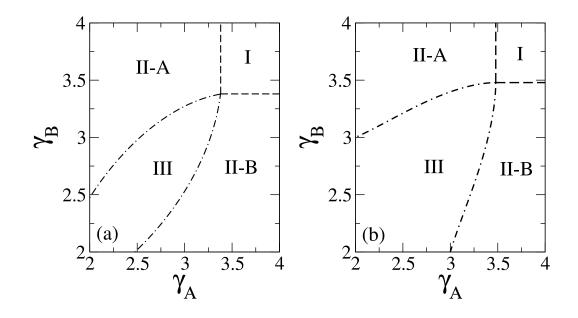


Figure 3. The phase diagram of the percolation process in two antagonistic scale-free networks with power-law exponents γ_A, γ_B . The minimal degree of the two networks is m = 1 and the maximal degree K. Panel (a) show the effective phase diagram with K = 100, the panel (b) show the phase diagram in the limit of an infinite network $K = \infty$.

| Region I | $S'_A = S'_B = 0$ |
|-------------|----------------------------------|
| Region II-A | $S_A^\prime > 0, S_B^\prime = 0$ |
| Region II-B | $S_B^\prime > 0, S_A^\prime = 0$ |
| Region III | $S_A^\prime>0, S_B^\prime>0$ |

Table 2. Stable phases in the different regions of the phase diagram of the percolation on two antagonistic scale-free networks (Figure 3).

two Poisson networks where the degrees of the nodes are more homogeneous this phase is not observed. The importance of the hub nodes in pinning the percolation cluster on one network can also help understand qualitatively the strong effects that a finite upper cutoff K in the degree has in the phase diagram. A description of the stable phases in the different regions of the phase diagram is provided by Table 2. In this case all the transitions are second order.

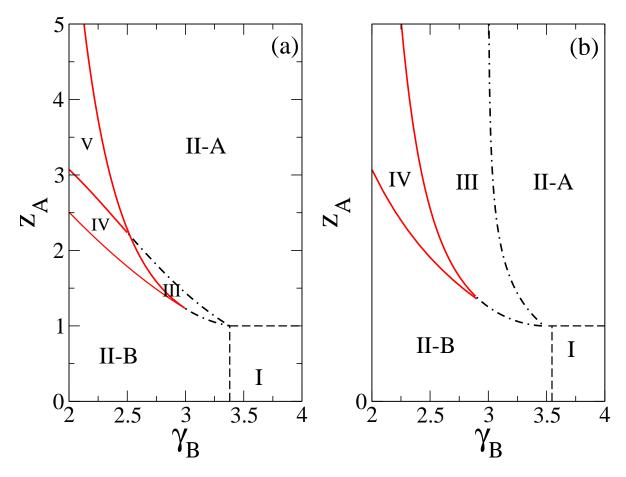


Figure 4. (Color online) Phase diagram of the percolation process on a Poisson network with average degree $\langle k \rangle_A = z_A$ interacting with a scale-free network of powerlaw exponent γ_B , minimal degree m = 1. Panel (a) show the effective phase diagram for maximal degree K = 100, panel (b) show phase diagram in the limit of an infinite network, i.e. $K = \infty$.

| Region I | $S'_A = S'_B = 0$ |
|-------------|-----------------------------------------------------|
| Region II-A | $S'_{A} > 0, S'_{B} = 0$ |
| Region II-B | $S'_B > 0, S'_A = 0$ |
| Region III | $S'_{A} > 0, S'_{B} > 0$ |
| Region IV | either $S'_B > 0, S'_A = 0$ or $S'_A > 0, S'_B > 0$ |
| Region V | either $S'_A > 0, S'_B = 0$ or $S'_B > 0, S'_A = 0$ |

Table 3. Stable phases in the phase diagram for the percolation on two antagonistic networks: a Poisson network (network A) and a scale-free network (network B). (Figure 4)

2.4. A Poisson network and a scale-free network

Finally we consider the case of a Poisson network (network A) with average connectivity $\langle k \rangle_A = z_A$, and a network B with scale-free degree distribution and power-law exponent of the degree distribution γ_B . The scale-free network has minimal connectivity m = 1 and maximal degree given by K. In Figure 4 we show the phase diagram of the model

11

in the plane (γ_B, z_A) . The critical lines of the phase diagram are dependent on the value of the cutoff K of the scale-degree distribution and therefore for finite value of K we observe an effective phase diagram converging in the $K \to \infty$ limit to the phase diagram of an infinite network. In the infinite network limit the recursive equations Eqs. (6) can be written as

$$S'_{A} = \left(1 - e^{-z_{A}S_{A}}\right) \frac{\text{Li}_{\gamma_{B}}(1 - S'_{B})}{\zeta(\gamma_{B})}$$
$$S'_{B} = \left(1 - \frac{\text{Li}_{\gamma_{B}-1}(1 - S'_{B})}{(1 - S'_{B})\zeta(\gamma_{B} - 1)}\right) e^{-z_{A}S_{A}}$$
(16)

where $\zeta(s)$ is the Riemann zeta function and $\operatorname{Li}_n(z)$ is the polylogarithm function. Solving these equations and studying their stability as described in the previous paragraphs we could draw the phase diagram of the model. The phase diagram includes two regions, (region III and region V) with bistability of the solutions and two regions (region III, and region IV) in which the solution in which both networks are percolating is stable. We have indicated with red solid lines the lines where a first order phase transition can be observed in correspondence of a change of the stability of the solutions and we have indicated with black dashed lines the lines of a second order phase transition. Also in this case the importance of hubs as centres for the pinning of a percolating phase is apparent. In fact we observe strong effects of a finite cutoff K in the degrees of the nodes leading to the disappearance of region V when the cutoff K goes to infinity. In fact the reason why region V is only observed in the finite size network can be explained with the effect that highly connected hubs have in the stabilization of a percolation phase in network B. The region V in fact contains a phase in which network B is not percolating, this phase is allowed only if the hubs are below a certain connectivity. Therefore this phase disappears in the limit of an infinite network. In Table 3 we describe the percolation stable solutions in the different regions of the phase diagram shown in Figure 4.

In order to demonstrate the bistability of the percolation problem we solved recursively the Eqs. (6) for $z_B = 1.8$ (see Figure 2). We start from values of $\gamma_B = 3$, and we solve the Eqs. (6) using the same method explained for the two antagonistic Poisson networks. Using this procedure we show in Figure 2 Panels (c) and (d) that the solution present a second order phase transition to a phase in which both networks are percolating and also an hysteresis loop in correspondence of region IV. This demonstrates the bistability of the solutions in region IV and the existence of a phase in which both network percolate in region III.

3. Conclusions

In conclusion, we have investigated how much antagonistic interactions modify the phase diagram of the percolation transition. The percolation process on two antagonistic networks shows important new physics of the percolation problem. In fact, the percolation process in this case shows a bistability of the solutions. This implies that the steady state of the system is not unique. In particular, we have demonstrated the bistability of the percolation solution for the percolation problem on two antagonistic Poisson networks, or two antagonistic networks with different topology: a Poisson network and a scale-free network. Moreover, in the percolation transition between two scale-free antagonistic networks and in the percolation transition between two antagonistic networks with a Poisson network and a scale-free networks, we found a region in the phase diagram in which both networks are percolating, despite the presence of antagonistic interactions. We believe that this paper opens new perspectives in the percolation problem on interdependent networks, which might include both interdependencies and antagonistic interactions eventually combined in a boolean rule. In an increasingly interconnected world, understanding how much these different types of interactions affect percolation transition is becoming key to answering fundamental questions about the robustness of interdependent networks.

References

- [1] S. N. Dorogovtsev, A. Goltsev and J. F. F. Mendes, Rev. Mod. Phys. 80, 1275 (2008).
- [2] A. Barrat, M. Barthélemy, A. Vespignani Dynamical Processes on complex Networks (Cambridge University Press, Cambridge, 2008).
- [3] S. V. Buldyrev, R. Parshani, G. Paul, H. E. Stanley and S. Havlin, Nature 464 1025 (2010).
- [4] A. Vespignani, Nature **464**, 984 (2010).
- [5] S.-W. Son, G. Bizhani, C. Christensen, P. Grassberger and M. Paczuski, EPL 97 16006 (2012).
- [6] G. J. Baxter, S. N. Dorogovtsev, A. V. Goltsev and J. F. F. Mendes, Physical Review Letters 109, 248701 (2012)
- [7] R. Parshani, S. V. Buldyrev, and S.Havlin, Physical Review Letters 105 048701 (2010).
- [8] J. Gao, S.V. Buldyrev, H.E. Stanley and S. Havlin, Nature Physics 8, 40 (2012).
- [9] J. Gao, S. V. Buldyrev, S. Havlin, and H. E. Stanley, Physical Review Letters 107 195701 (2011).
- [10] R. Parshani, S. V. Buldyrev and S. Havlin, PNAS, 108 1007 (2011).
- [11] S. Gomez, A. Diaz-Guilera, J. Gomez-Gardeñes, C. J. Perez-Vicente, Y. Moreno, A. Arenas, Phys. Rev. Lett. 110 028701 (2013)
- [12] E. Cozzo, A. Arenas, Y. Moreno, Phys. Rev. E 86, 036115 (2012).
- [13] J. Gómez-Gardeñes, I. Reinares, A. Arenas and L.M. Floría Scientific Reports 2 620 (2012)
- [14] A. Bashan, R. P. Bartsch, J. W. Kantelhardt, S. Havlin, P. Ch. Ivanov Nature Communications 3 702 (2012).
- [15] Kyu-Min Lee, K. -I. Goh and I. -M. Kim Jour.Kor. Phys. Soc. 60, 641 (2012).
- [16] K.-M. Lee, J. Y. Kim, W.-k. Cho, K.-I. Goh and I.-M. Kim, New J. Phys. 14, 033027 (2012).
- [17] M. Mezard and A. Monatanari, Information, physics, and computation(Oxford University Press,2009)