Heavy Flavor Results at RHIC - A Comparative Overview*

XIN DONG

Nuclear Science Division, Lawrence Berkeley National Lab, MS70R0319, One Cyclotron Road, Berkeley, CA 94720, USA

I review the latest heavy flavor measurements at RHIC experiments. Measurements from RHIC together with preliminary results from LHC offer us an opportunity to systematically study the sQGP medium properties. In the end, I will outlook a prospective future on precision heavy flavor measurements with detector upgrades at RHIC.

PACS numbers: 25.75.-q

1. Introduction

Heavy quarks are expected to be a clean and penetrating probe to study the sQGP matter created in heavy ion collisions because of its intrinsic large mass property. By studying interactions between heavy quarks and medium, one can learn in detail the flavor dependence of parton energy loss mechanism, and also the medium's degree of thermalization by looking at the medium response to heavy quarks. Precision measurements on heavy flavor hadrons in a wide kinematic region will be unique to understand these details. Full reconstruction of charm hadrons has significant advantages over semi-leptonic decay leptons because of complete kinematics and clean interpretations.

Quarkonium suppression due to color screening has been originally proposed as a smoking gun for QGP formation. But various cold and hot medium effects complex this story and there hasn't been a direct evidence of color screening so far. Bottomonium (or Υ) production at RHIC may offer us a unique opportunity to directly observe this signature because many cold and hot medium effects (cold nuclear absorption, regeneration etc.) are expected to negligible at RHIC. While at LHC, these become complicated,

^{*} Presented at Strangeness at Quark Matter 2011 conference. Send any remarks to XDong@lbl.gov

2

particularly the regeneration process for bottomonium production can be significant, which introduces difficulties in the interpretation.

2. Latest RHIC Results

In this proceedings, I would like to focus on latest RHIC results on charm hadron and quarkonium $(J/\psi, \Upsilon)$ measurements.

2.1. Charm hadron measurements

Figure 1 shows the recent STAR measurements on the charm hadron production cross sections in p + p and minimum bias Au+Au collisions [1]. Charm hadrons were reconstructed via hadronic decays. Although it was not possible to reconstruct secondary decay vertices for charm hadrons in these measurements, STAR managed to overcome the large combinatorial background with large amount of statistics. The left plot shows the midrapidity production cross sections for D^0 and D^{*+} scaled to $c\bar{c}$ pairs vs. p_T and the result is compared to a pQCD FONLL calculation [2]. One can see over a wide p_T region, the measurement is consistent with the upper bound of this FONLL calculation. An interesting finding is that the charm hadron cross sections measured by CDF [3] and ALICE [4] at higher energies up to 7 TeV are also closer to the upper limits of FONLL calculations. Similarly, the cross section of non-photonic electrons is also consistent with the upper bound of FONLL calculations at $p_T(e) > 1 \text{ GeV}/c$ [5, 6]. The STAR D meson measurement covers about 70% of total p_T acceptance, leading to a reasonable constrain to the total charm cross section. Fig. 1 right plot shows the total charm cross section per nucleon-nucleon collisions at midrapidity from p + p to central Au+Au collisions. Latest STAR Au+Au results were extracted from the D^0 spectrum measurements covering p_T from 0.4 up to ~ 5 GeV/c. The $c\bar{c}$ cross sections were obtained assuming the $c \to D^0$ fragmentation ratio still holds in Au+Au collisions which need to be tested in future measurements. The results exhibit an approximate N_{bin} scaling indicating charm quarks are predominantly produced from initial hard scatterings.

The D^0 spectrum in Au+Au collisions can be compared to the reference p + p data to calculate the nuclear modification factor R_{AA} . Figure 2 left panel shows the recent results from the STAR measurements. The R_{AA} covers p_T up to ~ 5 GeV/c. Although the values are consistent with unity given current uncertainties, there seems to be a hint of modification for D^0 production in this p_T region. The blue dashed line depicts the R_{AA} calculated based on the Blast-Wave fit to the Au+Au spectrum. If one uses the Blast-Wave model with light hadron freeze-out parameters and calculates the R_{AA} , the result is shown as shaded area in the plot. The data points

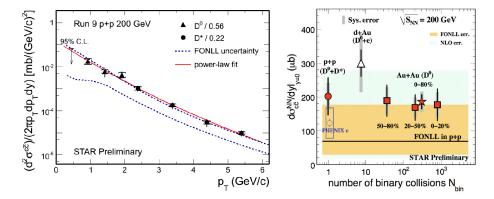


Fig. 1. Left: Charm hadron $(D^0 \text{ and } D^{*+})$ production cross section in p+p collisions at $\sqrt{s} = 200$ GeV from STAR. Measurements are consistent with the upper bound of the FONLL pQCD calculation. Right:Total charm production at mid-rapidity per nucleon-nucleon collisions from p + p to central Au+Au collisions from STAR. The measurements demonstrate approximate number of binary scaling for the total charm production cross section.

are significantly different from this predication indicating the charm hadrons freeze-out differently from the system compared to light hadrons. When going towards higher p_T , the data points tends to show a slight suppression, however, the uncertainties are large. The right panel of Fig. 2 plots the $D^0 R_{AA}$ from STAR together with the high p_T measurement from central (0-20%) Pb+Pb collisions by ALICE [4]. One should note the difference in the centrality for these two sets of data points. After considering this, there seems to be a consistent trend of $D^0 R_{AA}$ between RHIC and LHC although the uncertainties need to be shrink for detailed investigation. One should be aware that $D^0 R_{AA}$ less than unity doesn't necessarily mean the suppression of charm quark production in heavy ion collisions. The sQGP medium in heavy ion collision may modify the distributions of charm quarks into different charm hadrons compared to p + p collisions because hadronization scheme other than fragmentation (e.g. coalescence) can be significant as already been observed for light flavor hadrons. A complete understanding of charm quark energy loss requires measurements of all ground state charm hadrons in heavy ion collisions.

2.2. J/ψ measurements

 J/ψ production has been reported by the PHENIX collaboration, focusing on the low p_T suppression observation [7]. With a couple of subsystem upgrades, STAR has been able to measure J/ψ production with improved

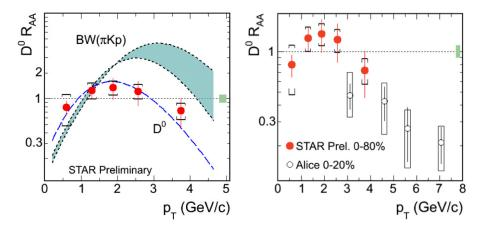


Fig. 2. Left: D^0 meson R_{AA} in 0-80% minimum bias Au+Au collisions at RHIC from STAR. The blue dashed line depicts the R_{AA} with the Au+Au D^0 spectrum fit to the Blast-Wave model. The shaded area depicts the R_{AA} with Au+Au spectrum calculated in the Blast-Wave model with light hadron freeze-out parameters. Right: D^0 meson R_{AA} in 0-80% Au+Au collisions at $\sqrt{s_{NN}} = 200$ GeV from STAR and D meson R_{AA} in 0-20% Pb+Pb collisions at $\sqrt{s_{NN}} = 2.76$ TeV from ALICE.

statistics, particularly with significant capability covering high p_T up to $\sim 10 \text{ GeV}/c$. A combination of both PHENIX and STAR measurements covers significant large acceptance in 4π [8, 9, 10], offering us a great opportunity to constrain the quarkonium production mechanism as well as to learn the cold and hot medium properties. Most newly developed models can produce the cross section data points within accessible kinematic region. Precision cross section measurements provide constrains on model calculations. In the meantime, more differential measurements (e.g. polarization) and/or with more extended kinematic coverage can allow us to disentangle different models and pin down the quarkonium production mechanism.

With significantly improved statistics at high p_T , RHIC experiments are now able to study the p_T dependent $J/\psi R_{AA}$ [7, 10, 11]. Figure 3 shows the $J/\psi R_{AA}$ results vs. centrality (left) and p_T (right). On the left plot, the latest STAR Au+Au results were divided into two p_T bins. The low p_T (2-5 GeV/c) data show consistency with the PHENIX published data points. High p_T (> 5 GeV/c) data show systematically higher R_{AA} compared to low p_T . In peripheral Au+Au collisions, the high p_T data are consistent with no suppression, while in central collisions, J/ψ 's are still significantly suppressed, which may be due to the color-screening effect. On the right, the R_{AA} values are plotted vs. p_T for two centrality bins and one can see the p_T dependent structure more clearly. Also plotted on these

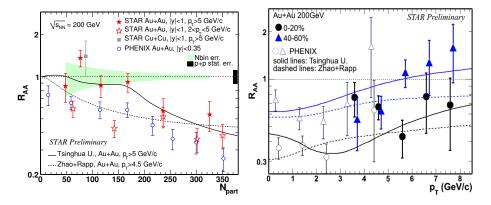


Fig. 3. Left: Nuclear modification factor R_{AA} of J/ψ vs. centrality. Measurements include PHENIX and STAR low p_T results in Au+Au collisions, STAR high p_T results in Cu+Cu and Au+Au collisions. Curves shown in the plot are two model calculations which include both J/ψ dissociation and recombination processes. Right: R_{AA} of J/ψ vs. p_T in Au+Au collisions from RHIC measurements compared to model calculations.

two plots are theoretical model calculations which both include the J/ψ dissociation in the QGP phase as well as the regeneration process [12, 13]. Both model calculations generally describe the data well. The system size and p_T dependence of J/ψ R_{AA} can be attributed to the formation time and/or leakage effects.

There have been many interesting results from LHC experiments recently. ATLAS and CMS also observed large suppression of high $p_T J/\psi$ in central Pb+Pb collisions [14, 15], and the suppression seems to be stronger than that of RHIC high $p_T J/\psi$'s, consistent with more suppression in a larger size system. ALICE reported low $p_T J/\psi R_{AA}$ at forward rapidity [16]. Comparing to the PHENIX result, the higher R_{AA} values observed is consistent with more regeneration at LHC than at RHIC. Although current observations seem to qualitatively agree with expectations, but quantitatively, we need further systematic studies on both RHIC and LHC to understand the quarkonium production mechanism as well as the medium properties. This also requires precision measurements in p(d)+A collisions to control the shadowing and the cold nuclear absorption effects.

Another striking result reported by STAR is the J/ψ elliptic flow (v_2) measurement [17]. It has a significant improvement in term of precision compared the previous PHENIX measurement [18]. Figure 4 shows the $J/\psi v_2$ results from both PHENIX and STAR in 20-60% Au+Au collisions and they are compared to various model predictions. Data show at $p_T > 2$ GeV/c, there is no sizable v_2 for J/ψ , which disfavors coalescence production

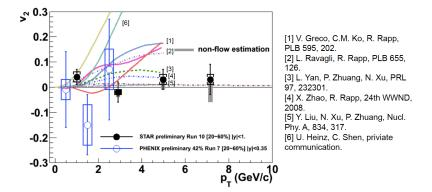


Fig. 4. J/ψ elliptic flow (v_2) measurements from RHIC experiments in 20-60% Au+Au collisions compared with various model predictions.

from thermalized charm quarks.

One should note the valid centrality and p_T regions for this statement. Based on model calculations [12] which generally reproduce the $J/\psi R_{AA}$ and v_2 , the coalescence contribution in 20-60% Au+Au collision at RHIC is not dominant, and it mostly contributes in low p_T (< 3 GeV/c) region. High p_T region is still dominated by the initial J/ψ production plus possible dissociation in the medium. To get insight of the clean charm quark v_2 from the measurement of J/ψ at RHIC energy, one need to focus on the p_T region below ~ 3 GeV/c and central collisions. This requires further improvement in the experimental precision. Another alternate way to learn the charm quark v_2 will be to measure the charm hadron v_2 as experimentally, and it will be achievable with great precision with help of the future silicon vertex detector.

2.3. Υ measurements

Study of bottomonium production at RHIC is a unique way to get insight of the originally proposed QGP color screen signature. The challenge for RHIC experiments is the statistics which makes this measurement likely to be a multi-year program. Both PHENIX and STAR have reported Υ (1S+2S+3S states if not specified) signals from p + p and Au+Au collisions since QM2009. The STAR published and PHENIX preliminary Υ cross sections in p + p collisions are consistent with pQCD model calculations and lie on the trend of energy dependence curve [19, 20]. Recently, with significantly improved statistics in Au+Au collisions, STAR was able to measure the centrality dependence of ΥR_{AA} [21].

Figure 5 shows the ΥR_{AA} vs. centrality. It shows a trend of Υ suppression in central Au+Au collisions. Taking into account all current uncertain-

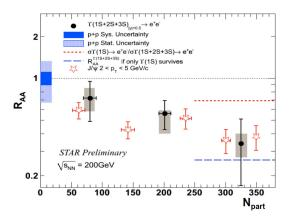


Fig. 5. $\Upsilon(1S+2S+3S)$ R_{AA} vs. centrality from STAR compared to expectations from two naive Υ melting scenarios.

ties from Au+Au and p + p reference, the measured value is ~ 3σ below unity. The red dotted line depicts a naive expectation assuming 2S and 3S states completely melt based on pQCD cross sections and PDG branching ratios. The blue dashed line depicts the expect value when all excited bottomonium states (including χ_b) all melt and only $\Upsilon(1S)$ survies [22]. The data now seem to favor the scenario that only $\Upsilon(1S)$ survies, but to learn quantitatively suppression levels of different bottomonium states requires significantly improved statistics in the future.

With great mass resolution, CMS collaboration was managed to separate (2S+3S) states from 1S state and they reported the separate R_{AA} values in minbias Pb+Pb collisions at 2.76 TeV [23]. When combining them together to compare with RHIC results, the expected R_{AA} for central collisions should be less than 0.42, which is generally in line with the STAR result. However, one should note that the cold and hot medium effects may be significantly different between RHIC and LHC.

3. Summary and Outlook

In a short summary, RHIC heavy flavor program has achieved many significant results particularly in the past couple of years. It will remain as one of the focuses of RHIC heavy ion program in the upcoming RHIC II era. Both PHENIX and STAR are building significant detector subsystem upgrades now or in the coming years, e.g. PHENIX VTX and FVTX, STAR HFT and MTD upgrades etc. These are all aiming for precision measurements of both open heavy flavor and quarkonium production at RHIC II. With the LHC experiments ongoing, RHIC heavy flavor program will be 8

complementary and remain competitive in many aspects. Some of the measurements will be unique at RHIC, including: a) high precision open charm hadron measurements at low p_T to address charm-medium interactions, b) bottomonium production measurements as bottomonia are expected to be clean at RHIC because of negligible contribution from regeneration, c) heavy quark correlation measurements as heavy quarks are expected to be backto-back correlated in p + p collisions which allows clean interpretations for results in heavy ion collisions. These systematic study of heavy flavor measurements at RHIC and LHC will significantly improve our understanding of the sQGP matter by quantifying its physical properties with controlled accuracy.

REFERENCES

- [1] Y. Zhang (for STAR Collaboration), QM 2011 proceedings, arXiv: 1106.6078.
- [2] M. Cacciari, P. Nason and R. Vogt, Phys. Rev. Lett. 95, 122001 (2005).
- [3] D. Acosta, et al. [CDF Collaboration], Phys. Rev. Lett. 91, 241804 (2003).
- [4] A. Dainese *et al.* [ALICE Collaboration], arXiv:1012.3257.
- [5] B.I. Abelev et al. [STAR Collaboration], Phys. Rev. D 83, 052006 (2011).
- [6] A. Adare et al. [PHENIX Collaboration], Phys. Rev. Lett. 97, 252002 (2006).
- [7] A. Adare et al. [PHENIX Collaboration], Phys. Rev. Lett. 98, 232301 (2007).
- [8] B.I. Abelev et al. [STAR Collaboration], Phys. Rev. C 80, 041902(R) (2009).
- [9] A. Adare et al. [PHENIX Collaboration], Phys. Rev. D 82, 012001 (2010).
- [10] Z. Tang (for STAR Collaboration), QM 2011 proceedings, arXiv: 1107.0532.
- [11] C. Powell (for STAR Collaboration), EPS 2011 proceedings, arXiv: 1111.6944.
- [12] Y. Liu et al., Phys. Lett. B 678, 72 (2009).
- [13] X. Zhao and R. Rapp, Phys. Rev. C 82, 064905 (2010).
- [14] G. Aad *et al.* [ATLAS Collaboration], Phys. Lett. B **697**, 294 (2011).
- [15] C. Silverstre (for CMS Collaboration), QM 2011 proceedings, arXiv: 1108.5077.
- [16] P. Pillot (for ALICE Collaboration), QM 2011 proceedings, arXiv: 1108.3795.
- [17] H. Qiu (for STAR Collaboration), these proceedings.
- [18] A. Franz (for PHENIX Collaboration), J. Phys. G 35, 104002 (2008).
- [19] B.I. Abelev et al. [STAR Collaboration], Phys. Rev. D 82, 012004 (2010).
- [20] M. Leitch (for PHENIX Collaboration), Nucl. Phys. A 830, 27c (2009).
- [21] R. Reed (for STAR Collaboration), QM 2011 proceedings, arXiv: 1109.3891.
- [22] T. Kollegger, Ph.D. Thesis, Univ. of Frankfurt, 2005.
- [23] S. Chatrchyan *et al.* [CMS Collaboration], Phys. Rev. Lett. **107**, 052302 (2011).