Direct Imaging Confirmation and Characterization of a Dust-Enshrouded Candidate Exoplanet Orbiting Fomalhaut

Thayne Currie^{1,2}, John Debes³, Timothy J. Rodigas⁴, Adam Burrows⁵, Yoichi Itoh⁶, Misato Fukagawa⁷, Scott J. Kenyon⁸, Marc Kuchner², Soko Matsumura⁹

currie@astro.utoronto.ca

ABSTRACT

We present Subaru/IRCS J band data for Fomalhaut and a (re)reduction of archival 2004–2006 HST/ACS data first presented by Kalas et al. (2008). We confirm the existence of a candidate exoplanet, Fomalhaut b, in both the 2004 and 2006 F606W data sets at a high signal-to-noise. Additionally, we confirm the detection at F814W and present a new detection in F435W. Fomalhaut b's space motion may be consistent with it being in an apsidally-aligned, non debris ring-crossing orbit, although new astrometry is required for firmer conclusions. We cannot confirm that Fomalhaut b exhibits 0.7-0.8 mag variability cited as evidence for planet accretion or a semi-transient dust cloud. The new, combined optical SED and IR upper limits confirm that emission identifying Fomalhaut b originates from starlight scattered by small dust, but this dust is most likely associated with a massive body. The Subaru and IRAC/4.5 μm upper limits imply $M < 2 M_J$, still consistent with the range of Fomalhaut b masses needed to sculpt the disk. Fomalhaut b is very plausibly "a planet identified from direct imaging" even if current images of it do not, strictly speaking, show thermal emission from a directly imaged planet.

¹University of Toronto

²NASA-Goddard Space Flight Center

³Space Telescope Science Institute

⁴Steward Observatory, University of Arizona

⁵Department of Astrophysical Sciences, Princeton University

⁶Nishi-Harima Observatory, University of Hyogo

⁷Osaka University

⁸Smithsonian Astrophysical Observatory

⁹Department of Astronomy, University of Maryland-College Park

Subject headings: planetary systems, stars: individual: Fomalhaut

1. Introduction

In November 2008, two teams announced what were described as the first directly imaged extrasolar planets around the nearby young stars HR 8799 and Fomalhaut (Marois et al. 2008; Kalas et al. 2008). Numerous studies recovered the three HR 8799 planets in archival data (Lafrenière et al. 2009; Fukagawa et al. 2009; Metchev et al. 2009; Currie et al. 2012); recent ones identify a fourth planet (HR 8799e, Marois et al. 2010; Currie et al. 2011a) with a similar spectrum (Skemer et al. 2012; Esposito et al. 2012). Detailed dynamical and atmospheric modeling confirms that HR 8799 bcde are bona fide planets, not brown dwarfs $(M_{bcde} \leq 9 M_J)$, Marois et al. 2010a; Currie et al. 2011a; Sudol and Haghighipour 2012).

In contrast, refereed follow-up studies have yet to confirm Fomalhaut b, casting serious doubt on its status. As noted by Kalas et al., Fomalhaut b's spectrum looks little like that expected for a substellar object, as it is detected in the optical but not in the infrared. Deeper IR data do not recover Fomalhaut b (Marengo et al. 2009; Janson et al. 2012). Kalas et al. describe Fomalhaut b's emission as being dominated by scattered dust emission surrounding a planet, with a thermal component at 0.8 μm and accretion-driven variability at 0.6 μm . However, Janson et al. (2012) argue, based on their detection limits, that essentially 'none' of the optical emission originates from a planet, the 0.6 μm variability instead identifies a semi-transient dust cloud and thus Fomalhaut b is not a directly imaged planet. While Fomalhaut b seems to be a natural explanation for the well-confined debris ring (Kalas et al. 2005), shepherding planets unassociated with Fomalhaut b may provide an alternate explanation (Boley et al. 2012).

These doubts about Fomalhaut b's status call for new data to further constrain its IR emission and a reanalysis of the HST data from which Fomalhaut b was originally identified. Thus, in this Letter, we present new Subaru/IRCS J band imaging of Fomalhaut and a rereduction of Kalas et al.'s HST/ACS data. We use these data to constrain the near-IR emission from any planet corresponding to Fomalhaut b and revisit key results of Kalas et al. (2008): 1) Fomalhaut b's existence, 2) its spectrum, 3) $0.6 \mu m$ variability, and 4) its orbit.

2. Observations and Data Reduction

Subaru/IRCS Data – We imaged Fomalhaut on 2009 Aug 16 in the Mauna Kea J band filter behind the 0''.8 coronographic spot with the Infrared Camera and Spectrograph (IRCS, Tokunaga et al. 1998) and the AO-188 adaptive optics system (full-width half-maximum (FWHM) = 0'.06; 20.53 mas pixel⁻¹) in observing blocks bracketing HR 8799 observations (Currie et al. 2011a) in angular differential imaging (ADI) mode (Marois et al. 2006). Between the two observing blocks, we rotated the instrument by $\sim 70^{\circ}$ to keep the region covering Fomalhaut b visible on the detector (δ PA $\sim 94^{\circ}$). Basic image processing follows steps listed in Currie et al. (2010, 2011a,b).

HST/ACS Data and Basic Processing – We downloaded HST/ACS data for Fomalhaut taken in the F435W, F606W, and F814W filters taken in 2004 and 2006 (Program IDs 10390 and 10598) from the MAST archive and processed with the OPUS pipeline.

The distortion-corrected ACS data are pocketed by cosmic-ray hits. We flag most of these cosmic rays in individual subimages by identifying $10-\sigma$ outliers in concentric annuli roughly centered on the star in a median-filtered image with a moving-box length of 10 pixels. We register images by subtracting the first image in the sequence by a 180° rotation of itself, identifying the centroid position that minimizes the residuals, and then cross-correlating this image with the others to derive relative offsets. We reform the subimages together into datacubes, mean-combining them with $n-\sigma$ outlier clipping to mitigate other cosmic-rays and hot pixels, iteratively choosing the exact settings to maximize the signal-to-noise of background objects (derived at the end of our image processing: next subject heading).

PSF Subtraction – We explored a range of methods to subtract the stellar point-spread function (PSF), including reference PSF subtraction, roll subtraction/ADI-based PSF subtraction, LOCI ("Locally Optimized Combination of Images" Lafrenière et al. 2007), and adaptive LOCI or A-LOCI (Currie et al. 2012, T. Currie, 2012 in prep.). For the Subaru data, we obtain the best sensitivity using LOCI (A-LOCI yielded no improvement). For the F435W and F814W data, the small number of images or random noise sources reduce (A)LOCI's effectiveness. We obtain the smallest subtraction residuals by performing roll subtraction separately for each integration time and averaging the results.

For the F606W data, A-LOCI provides the best results. The Currie et al. version filters images by their degree of speckle correlation and determines the combination of algorithm parameters that maximize the SNR of point sources. Here, we add two components. First, we add a "moving pixel mask", where the algorithm is prevented from using, in the PSF construction, pixels lying within the annular region we want to subtract (the 'subtraction zone', see Marois et al. 2010b; Soummer et al. 2011). Second, we also include frames from the reference star Vega in our A-LOCI PSF construction (a "PSF reference libary"; Soummer et al. 2011).

3. Results

3.1. Detections, Astrometry and Photometry

As shown in Figure 1, we easily recover Fomalhaut b in all F606W data sets. With the noise defined in concentric annuli, the signal-to-noise ratios (SNR) are SNR = 16 for the 3".0 2006 data (top-left panel), 9 for the 1".8 2004 data (top-right panel), and \sim 8 for the 2006 1".8 data (not shown); the corresponding A-LOCI parameters are $\delta = [1,1,1]$, $N_A = [125, 150, 125]$, g = [1,1,1], dr = [10,5,5], and $r_{corr} = [0.9,0.5,0.7]$. Defining the significance of our detection within a 5–10 pixel annulus surrounding Fomalhaut b, we get SNR \sim 10.2, 14.1, and 16.4 for the 2006 1".8 data, 3".0 data, and the combined data (bottom panel) and SNR \sim 12.7 for the 2004 data. These estimates are about a factor of 2 higher than the best SNR estimates from Kalas et al. (SNR \sim 8; P. Kalas, pvt. comm.). The images include a background star (r, PA (2006) = 14".2, 203°) and two background galaxies (r, PA (2006) = 10".8, 135°; r, PA (2006) = 18".7, 234°). We do not conclusively identify any other candidate companions at 5- σ , including at the location of Janson et al. (2012)'s candidate nor within the debris ring.

We also recover the F814W detection reported by Kalas et al. and report a new F435W detection of Fomalhaut b (SNR \sim 6) (Figure 2). However, we do not detect Fomalhaut b in the Subaru/J band data (Figure 2).

To measure Fomalhaut b's brightness in the HST data and to quantify Subaru upper limits, we use aperture photometry and determine/correct for throughput losses as in Lafrenière et al. (2007). Fomalhaut b is nearly unattenuated in A-LOCI reductions, a fact confirmed by comparing the F606W brightness of Fomalhaut b with photometry using reference PSF subtraction. For the 2006 F606W data, we derive a brightness of $m = 24.97 \pm 0.09$. In the 2004 F606W data, we derive $m = 24.92 \pm 0.10$. Fomalhaut b has not measurably varied in brightness between the two epochs, a result that appears insensitive to our choice of reduction method. Photometry at F435W and F814W imply that Fomalhaut b is near zero color ($m_{F435W} = 25.22 \pm 0.18$, $m_{F814W} = 24.91 \pm 0.20$). Our 5- σ Subaru/J band limits are m > 22.22.

We determine Fomalhaut b's position from the highest SNR data at each epoch (F606W), fitting a Gaussian profile (FWHM = 2.7 pixels). The astrometric uncertainties consider the intrinsic SNR, our precision in deriving absolute astrometric calibration, and differences in positions derived from the full range of PSF subtraction methods (reference PSF subtraction, LOCI, A-LOCI). Fomalhaut b's position changes in the 2006 (2004) data by $\sigma[E,N] \sim [10, 10]$ mas ([15, 5] mas) depending on exactly how we do the PSF subtraction. The SNR for Fomalhaut b and background objects is insensitive (δ SNR < 5–10%) to centroid offsets

< 13 mas (0.5 pixels) from the position that minimizes the subtraction residuals (see $\S 2$, paragraph 3).

Our analyses yield a 2006 position of $[E,N]'' = [-8.615, 9.352]'' \pm [0.016, 0.016]''$ and 2004 position of $[-8.598, 9.209]'' \pm [0.020, 0.014]$. Kalas et al.'s astrometry shows good agreement with ours in the 2004 *North* coordinate but otherwise differs by ~ 0.5 –1 pixels. Their astrometry also implies a larger space motion of $\approx 0''.18$ vs. our $\approx 0''.14$.

3.2. Photometric and Astrometric Modeling

3.2.1. SED Modeling: Planet Mass Upper Limits

To interpret the infrared non-detections, we use the planet atmosphere models in Spiegel and Burrows (2012) for 1–10 M_J companions and Baraffe et al. (2003) for 0.5–1 M_J companions. Our comparisons help to determine whether any planet masses are consistent with the combined upper limits and with the range of masses needed for Fomalhaut to sculpt the debris ring. Here, we consider an age range of 100–500 Myr, encompassing age estimates from individual indicators in Mamajek (2012), where the best-estimated age is ~ 450 Myr.

Figure 3 compares several classes of models to the optical detections and the IR upper limits. The optical SED matches the spectrum of light from Fomalhaut (blue-green line) scattered by small dust. Optical photospheric predictions for the planet models are more than 5 magnitudes fainter than the 0.4–0.6 μm emission. Although the optical detections lie well above model predictions for gas giant planets, Janson et al. (2012)'s the 5- σ IRAC upper limit restricts Fomalhaut b's mass to less than 2 M_J for even the oldest ages. The J-band data also restrict Fomalhaut b's mass to be $< 2 M_J$ for younger ages, though useful limits at 400–500 Myr are entirely due to the IRAC data.

However, the ground-based/Spitzer IR limits are still bright enough to be consistent with Fomalhaut b being a gas giant planet that sculpts the debris ring. The 5- σ IRAC upper limits are comparable to the predicted brightness of a 400 Myr-old, 1 M_J planet from both the Spiegel and Burrows (2012) and Baraffe et al. (2003) models. The Janson et al. (2012) upper limits are still ~ 3 (30) times brighter than a 0.5 M_J planet at (120) 500 Myr, which is massive enough to sculpt the debris ring: in fact, this low mass is favored by detailed dynamical simulations (Chiang et al. 2009).

3.2.2. Nature of the Fomalhaut b Optical Emission

Following Kalas et al. (2008), a dust cloud producing Fomalhaut b's optical emission $(m_{F606W,avg.}=24.95)$ at 119 AU requires a minimum cross-sectional area of $\sigma_p\approx 1.3\times 10^{18}/Q_s\approx 1.3\times 10^{18}~m^2$. For spherically distributed dust, this implies a dust cloud radius of $r_c\gtrsim 0.0043$ AU. Because Fomalhaut b is unresolved, the projected emitting radius of the cloud at F606W must be $a\lesssim 0.5$ FWHM or ≈ 0.26 AU. The timescale for orbital shear to broaden a dust cloud of initial radius r_c into a region of radius a with orbital period P is $t_m\approx (a/r_c)P$ (Kenyon and Bromley 2005).

From this Keplerian shear alone, an unbound dust cloud at the separation of Fomalhaut b would then smooth out into a resolvable (a > 0.26 AU) clump in 56,000 yr and a circumstellar ring in ≈ 25 Myr ($\approx 1/18$ th of Fomalhaut's age). Other dust grain removal mechanisms (radiation pressure, Poynting-Robertson drag) operate on similar/shorter timescales. *Unless we are fortuitously (and implausibly) identifying a very recent collision* in a region with $> 10 \times$ lower optical depth (and thus far lower collision frequencies) than the debris ring (cf Kalas et al. 2005, 2008; Boley et al. 2012), *Fomalhaut b is not an unbound dust cloud*.

3.2.3. Constraints on the Orbit of Fomalhaut b Derived from ACS Data

Comparing the 2004 and 2006 ACS astrometry implies a deprojected space velocity of $v \approx 3.7 \pm 1.4 \ km \ s^{-1}$ or 33% slower than that derived by Kalas et al.. If Fomalhaut b is a planet sculpting the debris disk, it should be nearly apsidally aligned with the disk and have a space velocity of $\sim 3.9 \ km \ s^{-1}$ (Chiang et al. 2009). While Kalas et al.'s velocity is ~ 2 - σ deviant from apsidal alignment $(5.5^{+1.1}_{-0.7} \ km \ s^{-1})$, ours is consistent with that of an apsidally-aligned object within errors.

Next, we compare Fomalhaut b's motion with the debris ring geometry, calculating the minimum distance between the companion and the disk midpoint (in angular separation). We explored a range of PSF subtraction methods for F606W 2004-2006 data sets to identify the combination that yields a high SNR image of the disk with minimal levels of self-subtraction. Based on these criteria, we use the a PSF subtracted image of the 2006 F606W data obtained under the 3″.0 spot with Vega as the reference star.

To model the disk and compute the planet-disk separation, we explored two methods to assess the robustness of our results. **Method 1** – We first select a wide annulus enclosing the disk emission, mask pixels with intensities roughly less than the 1- σ noise floor (0.005 cts/s) and determine a least-squares ellipse fit to the data. We perform these steps for

the raw image and a 10-pixel gaussian smoothed image, average the results, and report the differences in the results as the fit uncertainties. **Method 2** – We divided the disk into 0.5° annular sections and fit the disk center at each section four different ways:

- 1 A high-order polynomial fit to the surface brightness (SB) as a function of distance, taking the maximum value as the disk spine.
- 2 A gaussian fit to the SB with the maximum of the gaussian as the disk spine.
- 3 The peak pixel value
- 4 The mean distance from all points > 90% the value of the peak pixel as identifying the disk spine.

We then averaged the separately-determined disk radii, calculated x,y positions of the disk spine and uncertainties, and derived a least-squares ellipse fit. As with Method 1, we performed these steps on the raw image (5-pixel binning) and a gaussian smoothed image (3-pixel binning).

Figure 3 (right panel) depicts our ellipse fitting from Method 1. Compared to Kalas et al. (2005), we obtain similar values for the disk properties. From Method 1, we obtain 137.6 \pm 0.5 AU, 61.6 \pm 0.1 AU, and 156.7 \pm 0.2° for the disk major axis, minor axis, and position angle. From Method 2, we obtain 140.9 \pm 1.7 AU, 58.0 \pm 0.3 AU, and 156.6 \pm 0.2°. From Method 1, Fomalhaut b appears to move closer to the disk by 0".026 (1".715 to 1".689), whereas Method 2 yields an even smaller deviation of 0".002 (1".712 to 1".710). This change is less than or equal to our quadrature-added astrometric errors for either the coordinate ($\sigma_{2006+2004} = [0.026, 0.021]$) and is not statistically significant. Thus, ACS astrometry is consistent with Fomalhaut b being in a ring-nested orbit and near apsidal alignment. However, uncertainties in the astrometry and disk fitting and the small number of data points do not yet rule out a ring-crossing orbit ¹.

4. Discussion

Kalas et al. (2008) argue that scattered starlight in a circumplanetary ring system contributes significantly to the F606W emission and planet thermal radiation dominates the F814W emission. They find the 0.6 μm emission variable by 0.7–0.8 mag, explainable by accretion-driven H_{α} emission, not dust emission. In contrast, Janson et al. (2012) argue that planet thermal emission cannot measurably contribute to the 0.6–0.8 μm emission else Fomalhaut b (if a planet) should have been detected at 4.5 μm . Based on the IR nondetections, the large implied space velocity from the ACS data, the F606W variability, and the difficulty in a circumplanetary ring scattering enough starlight, Janson et al. instead argue that Fomalhaut b is a (semi-)transient dust cloud physically unassociated with any planet.

We recover Kalas et al.'s detections at F606W and F814W and add a F435W detection, confirming that Fomalhaut b is a real object orbiting the primary. We cannot confirm that Fomalhaut b's F606W emission is variable at a level larger than our combined photometric errors (≈ 0.15 mag), let alone by 0.7–0.8 mags, and thus do not find any evidence for accretion-driven emission *nor* for a *semi-transient* dust cloud.

Based on the IRAC and (to a lesser extent) J-band upper limits, we agree that Fomalhaut b's optical emission contains no measurable contribution from a planetary photosphere. Thus, in the strictest sense of the word, Fomalhaut b is not yet a directly imaged planet. However, a $0.5 M_J$ planet – favored by Chiang et al.'s simulations – is too faint to be detectable in any existing IR data set. Thus, the IR non-detections provide no compelling evidence against Fomalhaut b being the planet sculpting Fomalhaut's debris ring.

Fomalhaut b's ACS positions appear to be consistent with those expected for a ringnested orbit. Moreover, Fomalhaut b's implied space motion is significantly slower and much more consistent with that expected for an apsidally aligned object. Our astrometry then weakens the other argument in Janson et al. (2012)'s against Fomalhaut b being a planet sculpting the debris ring.

Finally, Fomalhaut b is unlikely to be an unbound dust cloud since such a cloud would shear out into a resolvable clump on very short timescales and eventually into a circumstellar ring (see also Kuchner and Stark 2010). Alternatively, a dust cloud gravitationally bound to a planet *can* in principle explain the optical SED and persist for much longer timescales. Though dust confined to an optically-thick circumplanetary ring (Kalas et al. 2008) may not scatter enough starlight (Janson et al. 2012), a spherical cloud of circumplanetary dust originating from ongoing planetesimal collisions (Kennedy and Wyatt 2011) is still plausible.

Fomalhaut b is a rare, possibly unique object in the primary's circumstellar environment.

Although the emission identifying it originates from dust, not a planet atmosphere, it just happens to be where a massive planet should be in order to sculpt the debris ring. If a planet, it is (as yet) an indirect detection, but this is a feature shared by the protoplanet LkCa 15 b (Kraus and Ireland 2012) and radial-velocity/transit/microlensing-detected planets. Thus, Fomalhaut b is very plausibly (even 'likely') "a planet identified from direct imaging" even if images of it, strictly speaking, do not show thermal emission from a directly imaged planet.

We thank Ray Jayawardhana, Paul Kalas, Mark Wyatt, Christian Thalmann, David Golimowski, Glenn Schneider and the anonymous referee for valuable comments. The STScI help desk staff graciously answered detailed queries regarding the HST/ACS data products and flux calibration.

REFERENCES

Baraffe, I., et al., 2003, A&A, 402, 701

Boley, A., et al., 2012, ApJ, 750, 21L

Chiang, E., et al., 2009, ApJ, 693, 734

Currie, T., Bailey, V., et al., ApJ, 2010, 721, 177L

Currie, T., Burrows, A., et al., 2011, ApJ, 729, 128

Currie, T., Thalmann, C., et al., 2011, ApJ, 736, 33L

Currie, T., Fukagawa, M., et al., 2012, ApJ, 755, 34L

Esposito, S., et al., 2012, A&A submitted, arXiv:1203.2735

Fukagawa, M., et al., 2009, ApJ, 696, 1L

Janson, M., et al., 2012, ApJ, 747, 116

Kalas, P., et al., 2005, Nature, 435, 1067

Kalas, P., et al., 2008, Science, 322, 1345

Kalas, P., 2010, Lyot Conference

Kenyon, S., Bromley, B., 2005, AJ, 130, 269

Kennedy, G., Wyatt, M. C., 2011, MNRAS, 412, 2137

Kraus, A., Ireland, M., 2012, ApJ, 745, 5

Kuchner, M., Stark, C., 2010, AJ, 140, 1007

Lafrenière, D., et al., 2007, ApJ, 660, 770

Lafrenière, D., et al., 2009, ApJ, 694, 148L

Mamajek, E., 2012, ApJ, 754, 20L

Marengo, M., et al., 2009, ApJ, 700, 1647

Marois, C., et al., 2006, ApJ, 641, 556

Marois, C., et al., 2008, Science, 322, 1348

Marois, C., et al., 2010a, Nature, 468, 1080

Marois, C., et al., 2010b, SPIE, 7736, 52

Metchev, S., Marois, C., Zuckerman, B., 2009, ApJ, 705, 204L

Skemer, A., et al., 2012, ApJ, 753, 14

Soummer, R., et al., 2011, ApJ, 741, 55

Spiegel, D., Burrows, A., 2012, ApJ, 745, 174

Sudol, J., Haghighipour, N., 2012, ApJ, 755, 38

Tokunaga, A., et al., 1998, Proc. SPIE 3354, 512

This preprint was prepared with the AAS LATEX macros v5.2.

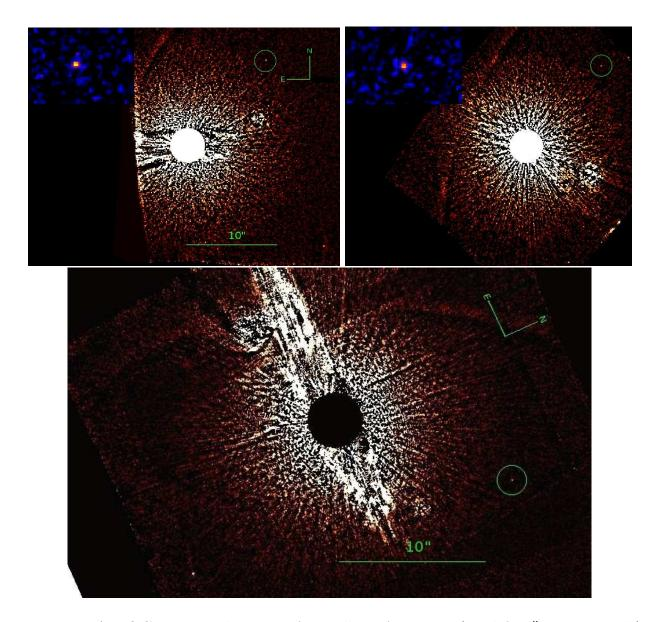


Fig. 1.— A-LOCI processed images of Fomalhaut from 2006 (top-left; 3″.0 coronagraph) and 2004 (top-right; 1″.8 coronagraph) F606W data. The insets in the upper lefthand corner are centered on Fomalhaut b and have a box length of \sim 0″.75 by 0″.5. Image combining the 1″.8 and 3″.0 2006 data rotated by 66° and enlarged with the inner r < 1″.75 region masked.


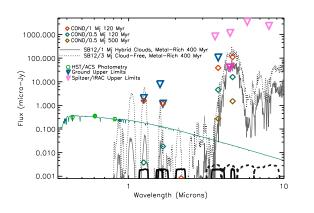


Fig. 2.— **Roll-subtracted** images of Fomalhaut in the F814W (top-left) and F435W (top-right) filters from 2006 HST data and **LOCI-processed** J band/1.25 μm from 2009 Sub-aru/IRCS data (bottom). The image scale for the F814 and F435 data is the same as in Figure 1; the IRCS image focuses on a small, $\sim 1''.0$ by 0''.75 region centered on the measured and predicted positions for Fomalhaut b, with the 2009 (2004, 2006) circle size equal to the image FWHM (HST astrometric errors).

Table 1. Fomalhaut b Photometry

UT Date Filter Processing MethodPhotometry (Vega)		
20090816 20060714-2	J 1 0F435W3	$> 22.22 (5-\sigma)$ 25.22 ± 0.18 -
"	F606W2,4	24.97 ± 0.09
"	F814W3	24.91 ± 0.20
20040926	F606W4	24.92 ± 0.10

Note. — Processing Methods: 1) LOCI, 2) Reference PSF Subtraction, 3) Roll Subtraction, 4) and A-LOCI.



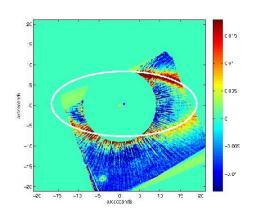


Fig. 3.— (Left) Fomalhaut b photometry compared to model spectra from Spiegel and Burrows (2012) and photometry predictions from Baraffe et al. (2003) for 0.5–1 M_J planets at 120-500 Myr and fit with a scaled mid-A star photosphere (blue-green spectrum). The thick black lines and dotted black lines depict the transmission functions for the ground-based and Spitzer passbands, respectively. (Right) Ellipse fit to the debris ring from reference PSF-subtracted 3″.0 F606W Fomalhaut data from Method 1 (units of counts/s). The yellow (blue) dot identifies the star (disk center). Like Figure 1 (bottom panel), the image is rotated by 66°.