Systematic study for particle transverse momentum asymmetry in minimum bias pp collisions at LHC energies

Yu-Liang Yan^{1,2,3} *, Dai-Mei Zhou⁴, Ayut Limphirat^{1,3}, Bao-Guo Dong², Yu-Peng Yan^{1,3}, and Ben-Hao Sa^{1,2,4} †

¹ School of Physics, Institute of Science, Suranaree University of Technology, Nakhon Ratchasima 30000, Thailand.

² China Institute of Atomic Energy, P. O. Box 275 (10), Beijing, 102413 China.

³ Thailand Center of Excellence in Physics (ThEP),

Commission on Higher Education, Bangkok 10400, Thailand.

⁴ Institute of Particle Physics, Central China Normal University, 430082 Wuhan, China

and Key Laboratory of Quark and Lepton Physics (CCNU), Ministry of Education, China.

(Dated: June 24, 2018)

A method of randomly rearranging the p_x and p_y components of the produced particle on the circumference of an ellipse with the half major and minor axes being $p_T(1 + \delta_p)$ and $p_T(1 - \delta_p)$ is introduced. The ALICE data on the transverse sphericity as a function of charged multiplicity in the minimum bias pp collisions at $\sqrt{s}=0.9$ and 7 TeV are well reproduced by this method based on the particles generated in the PYTHIA6.4 simulations. The correspondingly predicted charged particle v_2 upper limit is a measurable value of ~0.2-0.3. We suggest a systematic measurements for the particle transverse momentum sphericity and the elliptic flow parameter.

PACS numbers: 25.75.Dw, 24.85.+p

I. INTRODUCTION

The event shapes are relevant to the properties of hadronic final state. One has employed the hadronic event shape measurements to test asymptotic freedom and to extract the strong coupling constant, etc. in the e^+e^- annihilation and lepton deep inelastic scattering, respectively, for a long time [1, 2]. Recently, the final hadronic event shapes in pp collisions at the LHC energies have been measured by CMS [3], ALICE [4, 5], and ATLAS [6, 7].

In order to avoid bias from the boost along beam axis [8], this study is restricted to the transverse momentum plane. We start from the transverse momentum matrix of the produced charged particles [5]

$$\mathbf{S}_{\mathbf{x}\mathbf{y}} = \begin{pmatrix} a_{11} & a_{12} \\ a_{21} & a_{22} \end{pmatrix},$$

$$a_{11} = \frac{1}{\sum_{i} p_{T_i}} \sum_{i} \frac{p_{x_i}^2}{p_{T_i}},$$

$$a_{22} = \frac{1}{\sum_{i} p_{T_i}} \sum_{i} \frac{p_{y_i}^2}{p_{T_i}},$$

$$a_{12} = a_{21} = \frac{1}{\sum_{i} p_{T_i}} \sum_{i} \frac{p_{x_i} p_{y_i}}{p_{T_i}},$$
(1)

where p_{T_i} is the transverse momentum of particle *i*, p_{x_i} and p_{y_i} are the corresponding transverse momentum

components, and the sum runs over the charged particles in a single event. The two eigenvalues of this transverse momentum matrix satisfy

$$\lambda_1 + \lambda_2 = a_{11} + a_{22} = 1. \tag{2}$$

If they are ordered in $\lambda_1 > \lambda_2$, the transverse momentum sphericity is then defined as [5]

$$S_T = 2\lambda_2. \tag{3}$$

By intuitive construction one knows that S_T possesses limits of

$$S_T = \begin{cases} 0, \text{ pencil} - \text{like limit,} \\ 1, \text{ isotropic limit,} \end{cases}$$
(4)

and hence S_T is a measure of the degree of transverse momentum azimuthal symmetry. The event averaged transverse momentum sphericity is then denoted as $\langle S_T \rangle$, where $\langle \dots \rangle$ indicates an average over events.

As mentioned in [9] that the transverse momentum azimuthal asymmetry is measured by the dimensionless observable

$$A_T = \frac{\lambda_1 - \lambda_2}{\lambda_1 + \lambda_2} = [(a_{11} - a_{22})^2 + 4a_{12}^2]^{1/2}.$$
 (5)

It is easy to prove

$$S_T + A_T = 1. \tag{6}$$

Corresponding to the S_T limits in Eq. (4) A_T possesses the limits of

$$A_T = \begin{cases} 1, \text{ pencil} - \text{like limit,} \\ 0, \text{ isotropic limit,} \end{cases}$$
(7)

and therefore A_T is also a measure of the degree of transverse momentum azimuthal asymmetry. The event averaged transverse momentum asymmetry is denoted as $\langle A_T \rangle$.

^{*}yanyl@ciae.ac.cn

[†]sabh@ciae.ac.cn

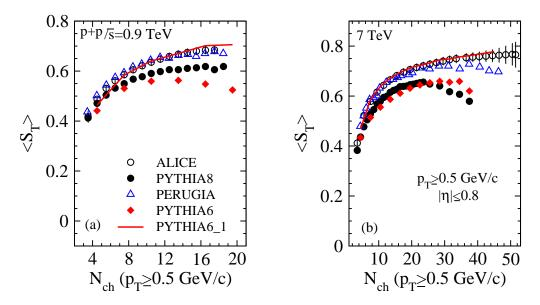


FIG. 1: (Color online) Charged particle event averaged transverse sphericity as a function of charged multiplicity in the pp collisions at (a) $\sqrt{s}=0.9$ TeV and (b) $\sqrt{s}=7$ TeV. The ALICE data are taken from [5] and the PYTHIA8 as well as PERUGIA results are copied from [5].

II. MODELS AND SIMULATIONS

A. Sphericity from PYTHIA6.4

PYTHIA6.4 [10] is used to calculate the charged particle transverse momentum sphericity as a function of charge multiplicity, $\langle S_T \rangle (N_{ch})$, in $p_T \geq 0.5$ GeV/c and $|\eta| \leq 0.8$, for the minimum bias pp collisions at $\sqrt{s}=0.9$ and 7 Tev. These results (red solid diamonds, indicated as PYTHIA6) are compared with the corresponding AL-ICE data of "all" events (black open circles, indicated as ALICE) [5] in Fig. 1 (a) and (b) for 0.9 and 7 TeV, respectively. The black solid circles indicated as PYTHIA8 in this figure are the results of PYTHIA8 copied from [5]. One sees here that the results of PYTHIA6, like PYTHIA8, are not consistent with the ALICE data.

One way out is to invoke the various PYTHIA6 tunes. They are based on PYTHIA6.4 but with a couple of extra model parameters, relevant to the soft- and/or hardprocesses as well as the parton distribution function etc., fitting to the experimental data. For example, in the PERUGIA-2011 tune [11] "the data sets used to constrain the models include hadronic Z^0 decay at LEP, Tavatron min-bias data at 630, 1800, and 1960 GeV, Tevatron Drell-Yan data at 1800 and 1960 GeV, and SPS min-bias data at 200, 546, and 900 GeV". As mentioned in [5], the above ALICE data were best reproduced by the PERUGIA-2011 tune (cf. the blue open triangles indicated as PERUGIA in Fig. 1) among the PYTHIA6 tunes.

B. Rearrangement method

We prefer to have a more simplified modification for the PYTHIA6.4 model. A rearrangement method is proposed, in which the p_x and p_y components of produced particle from the PYTHIA6.4 simulations are randomly rearranged on the circumference of an ellipse with the half major and minor axes of

$$a = p_T(1+\delta_p) \quad b = p_T(1-\delta_p), \tag{8}$$

where p_T is the transverse momentum of the produced particle and $0 < \delta_p < 1$ is an extra introduced deformation parameter. This is equivalent to randomly resample p_x and p_y of the produced particle according to

$$p_x = p_T (1 + \delta_p) \cos \phi, \quad p_y = p_T (1 - \delta_p) \sin \phi, \qquad (9)$$

as the equation of ellipse

$$\frac{p_x^2}{a^2} + \frac{p_y^2}{b^2} = 1 \tag{10}$$

is held, where the half major and minor axes are given by Eq. (8). In the Eq. (9) ϕ is randomly distributed in [0, 2π]. Then we may fit the deformation parameter δ_p to the (ALICE) sphericity data and make prediction for other observables such as the elliptic flow parameter v_2 , or vice versa.

As the particle transverse momentum may be change in the rearrangement, one has to re-calculate the transverse momentum by $p_T^2 = p_x^2 + p_y^2$ after the rearrangement. However we will see later that provided δ_p is far less than unity (small perturbation) the change in particle transverse momentum distribution caused by the rearrangement is not visual.

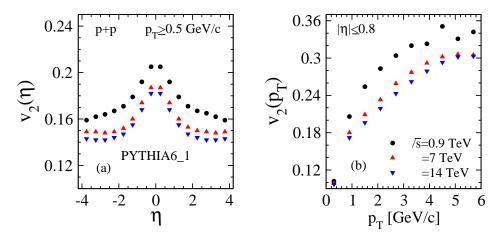


FIG. 2: (Color online) Charged particle $v_2(\eta)$ (a) and $v_2(p_T)$ (b) in the minimum bias pp collisions at LHC energies resulted from PYTHIA6_1 simulations.

C. Fitting process

The fitting process could be started from the small δ_p side, $\delta_p = 0.01$ for instance. If the calculated $\langle S_T \rangle (N_{ch})$ is larger than the ALICE data we increase the δ_p value and repeat the calculation, vice versa otherwise. At last, we obtain the results (red curves indicated PYTHIA6_1 in Fig. 1) calculated with $\delta_p=0.092$ and 0.091, consistent well with the ALICE data of $\langle S_T \rangle (N_{ch})$ in the minimum bias pp collisions at $\sqrt{s}=0.9$ and 7 TeV, respectively.

III. PREDICTIONS FOR THE ELLIPTIC FLOW PARAMETER

The Fourier expansion is another method investigating the particle transverse momentum azimuthal asymmetry [13, 14]. In [14] the Fourier expansion of the particle number (multiplicity) distribution is expressed as

$$E\frac{d^{3}N}{d^{3}p} = \frac{1}{2\pi} \frac{d^{2}N}{p_{T} dy dp_{T}} \left[1 + \sum_{n=1,2,\dots} 2v_{n} cos[n(\phi - \Psi_{r})]\right],$$
(11)

where ϕ refers to the azimuthal angle of particle transverse momentum, Ψ_r stands for the azimuthal angle of reaction plane. In the theoretical study, if the beam direction and impact parameter vector are fixed, respectively, on the p_z and p_x axes in the laboratory (Lab.) frame, then the reaction plane is just the $p_x - p_z$ plane [13]. Therefore the reaction plane angle, Ψ_r , between the reaction plane and p_x axis [13] introduced for the extracting elliptic flow experimentally [14] is zero. The equation (11) and the harmonic coefficients there reduce to

$$E\frac{d^{3}N}{d^{3}p} = \frac{1}{2\pi} \frac{d^{2}N}{p_{T}dydp_{T}} \left[1 + \sum_{n=1,2,\dots} 2v_{n}cos(n\phi)\right],$$

$$\langle v_{n}\rangle_{p} = \langle cos(n\phi)\rangle_{p},$$

$$\langle v_{1}\rangle_{p} = \langle \frac{p_{x}}{p_{T}}\rangle_{p},$$

$$\langle v_{2}\rangle_{p} = \langle \frac{p_{x}^{2} - p_{y}^{2}}{p_{T}^{2}}\rangle_{p},$$

$$\dots \qquad (12)$$

where $\langle ... \rangle_p$ denotes the particle-wise average, i.e. averaged over all particles in all events [14].

The second harmonic coefficient (elliptic flow parameter v_2) is specially important because the large v_2 of emitted particles is a characteristic feature of the hot and dense medium created in the ultra-relativistic nuclear collisions. It has contributed to the suggestion of a strongly coupled quark-gluon plasma (sQGP) observed in the nucleus-nucleus collisions at RHIC energies [15– 18].

There are a number of predictions for the elliptic flow parameter v_2 in high energy (multiplicity) pp collisions [19–22]. We pursue having a prediction based on the experiments, the sphericity measurements [3–6].

The predictions of the above PYTHIA6_1 simulations are given in Fig. 2 (a) and (b) for the charged particle $v_2(\eta)$ and $v_2(p_T)$ in the minimum bias pp collisions at $\sqrt{s}=0.9$, 7 and 14 TeV (which is calculated with $\delta_p=0.091$ in addition), respectively. Table I gives the upper limit of the charged particle elliptic flow parameter v_2 obtained by averaging $v_2(p_T)$ over p_T . It is found in the table that the v_2 upper limits are estimated as

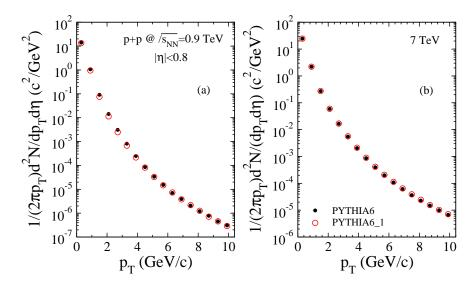


FIG. 3: (Color online) Charged particle transverse momentum distributions in the minimum bias pp collisions at $\sqrt{s}=0.9$ (a) and 7 TeV (b).

TABLE I: v_2 upper limit obtained by averaging the $v_2(p_T)$ over p_T in the minimum bias pp collisions at $\sqrt{s}=0.9, 7$ and 14 TeV.

	$\sqrt{s} =$	$0.9 { m TeV}$	$\sqrt{s}=$	\sqrt{s} =7 TeV	
	PYTHIA6 PYTHIA6_1		PYTHIA6	PYTHIA6 PYTHIA6_1	
$partial^{\dagger}$	~ 0	0.297	~ 0	0.275	0.267
full^{\ddagger}	~ 0	0.291	~ 0	0.243	0.237

[†] calculated in partial phase space of $p_T \ge 0.5 \text{ GeV/c}$ and $|\eta| \le 0.8$

[‡] calculated in full p_T and η phase space

0.2-0.3 for minimum bias pp collisions at the LHC energies, which is consistent with the existing results of 0.04 - 0.2 in [19–22]. We also see in the table that the v_2 upper limit decreases with increasing the reaction energy. This is consistent with the ALICE results that the charged particle event averaged transverse sphericity increases from 0.613 at 0.9 TeV to 0.700 at 7 TeV.

To check how the momentum rearrangement defined in Eq. (8) change the transverse momentum distribution, we calculate the charged particle transverse momentum distributions. Shown in Fig. 3 are the results of PYTHIA6 (black solid circles) and PYTHIA6_1 (red open circles) simulations for the minimum bias pp collisions at $\sqrt{s}=0.9$ (a) and 7 TeV (b). It is found that the results of PYTHIA6 and PYTHIA6_1 are so close that one may conclude that provided the deformation parameter δ_p is far less than unity (small perturbation) the change in transverse momentum distribution caused by the rearrangement is trivial.

IV. DISCUSSION AND CONCLUSION

In summary, we have proposed a method of randomly rearranging the p_x and p_y components of produced parti-

cle from the PYTHIA6.4 simulation on the circumference of an ellipse with the half major and minor axes being $p_T(1+\delta_p)$ and $p_T(1-\delta_p)$. The charged particle transverse momentum sphericity and the elliptic flow parameter in the minimum bias pp collisions at $\sqrt{s}=0.9$ and 7 TeV are then calculated systematically. The ALICE data of event averaged charged particle transverse sphericity as a function of charged multiplicity in the above pp collisions are well reproduced. The elliptic flow parameter as a function of η ($v_2(\eta)$) and p_T ($v_2(p_T)$) as well as the v_2 upper limits of ~ 0.2-0.3 obtained by averaging $v_2(p_T)$ over p_T are predicted for the minimum bias pp collisions at the LHC energies.

As mentioned in [6] that the charged particle transverse momentum sphericity is measured (defined) "using jets to represent the final state four-momentum." This measurement is only influenced by the jet reconstruction. However, the measurement of v_2 , whatever the event plane method [14] or the Lee-Yang zero point method [23] or the cumulant method [24], is much more model dependence, such as the dependence on the model selected for the nonflow decomposition [25]. The cumulant method is even distinguished by two-, four-, and sixparticle cumulants. So the discrepancy among the measured v_2 values with the different methods may reach 10100% [26, 27]. Recently, one even argued that the event plane method is obsolete [28]. Therefore, we strongly suggest that the transverse momentum sphericity and the elliptic flow parameter should be measured simultaneously for the benefit of cross checking and the reliable measurements.

Acknowledgements: This work was supported by the National Natural Science Foundation of China under

- grant Nos.:11075217, 11105227, 11175070, 11477130 and by the 111 project of the foreign expert bureau of China. AL and YPY acknowledge the financial support from TRF-CHE-SUT under contract No. MRG5480186. YLY acknowledges the financial support from SUT-NRU project under contract No. 17/2555. BHS would like to thank Prof. T. Sjöstrand for the helps continuously.
- [1] OPAL Collaboration, Eur. Phys. J. C 40, 287 (2005).
- [2] ZEUS Collaboration, Nucl. Phys. B **767**, 1 (2007).
- [3] CMS Collaboration, Phys. Lett. B **699**, 48 (2011).
- [4] ALICE Collaboration, arXiv:1110.2278v1 [hep-ex].
- [5] ALICE Collaboration, Eur. Phys. J. C 72, 2124 (2012); arXiv:1205.3963v1 [hep-ex].
- [6] ATLAS Collaboration, Eur. Phys. J. C 72, 2211 (2012); arXiv:1206.2135v1 [hep-ex].
- [7] ATLAS Collaboration, arXiv:1207.6915v1 [hep-ex].
- [8] A. Banfi, et. al., JHEP **08**, 062 (2004).
- [9] J-Y. Ollitrault, Phys. Rev. D 46, 229 (1992).
- [10] T. Sjöstrand, S. Mrenna, and P. Skands, JHEP 05, 026 (2006).
- [11] P. Z. Skands, Phys. Rev. D 82, 074018 (2010).
- [12] B. Alver, et al., Phys. Rev. C 77, 014906 (2008).
- [13] S. A. Voloshin and Y. Zhang, Z. Phys. C 70, 665 (1996).
- [14] A. M. Poskanzer and S. A. Voloshin, Phys. Rev. C 58, 1671 (1998).
- [15] I. Arsene, et al., BRAHMS Collaboration, Nucl. Phys. A 757, 1 (2005).
- [16] B. B. Back, et al., PHOBOS Collaboration, Nucl. Phys. A 757, 28 (2005).
- [17] J. Admas, et al., STAR Collaboration, Nucl. Phys. A

757, 102 (2005).

- [18] K. Adcox, et al., PHENIX Collaboration, Nucl. Phys. A 757, 184 (2005).
- [19] J. Casalderrey-Solanna and U. A. Wiedemann, Phys. Rev. Lett. **104**, 102301 (2010).
- [20] A. K. Chaudhuri, Phys. Lett. B 692, 15 (2010).
- [21] P. Bozek, Acta Phys. Polon, B **41**, 837 (2010).
- [22] Dai-Mei Zhou, Yu-Liang Yan, Bao-Guo Dong, Xiao-Mei Li, Du-Juan Wang, Xu Cai, and Ben-Hao Sa, Nucl. Phys. A 860, 68 (2011).
- [23] R. S. Bhalerao, N. Borghini, and J.-Y. Ollitrault, Nucl. Phys. A 727, 373 (2003).
- [24] N. Borghini, P. M. Dinh, and J.-Y. Ollitrault, Phys. Rev. C 63, 054906 (2001).
- [25] Linshan Xu, Li Yi, D. Kikola, J. Konzes, Fuqiang Wang, and Xie Xu, Phys. Rev. C 86, 024910 (2012).
- [26] B. I. Abelev, et al., STAR Collaboration, Phys. Rev. C 77, 054901 (2008).
- [27] CMS Collaboration, Phys. Rev. C 87, 014902 (2013); arXiv:1204.1409v1 [nucl-ex].
- [28] M. Luzum and J.-Y. Ollitrault, arXiv:1209.2323v2 [nuclex].