Observing scale-invariance in non-critical dynamical systems

Claudius Gros and Dimitrije Marković

Institute for Theoretical Physics, Goethe University Frankfurt, 60438 Frankfurt a.M., Germany

Abstract. Recent observation for scale invariant neural avalanches in the brain have been discussed in details in the scientific literature. We point out, that these results do not necessarily imply that the properties of the underlying neural dynamics are also scale invariant. The reason for this discrepancy lies in the fact that the sampling statistics of observations and experiments is generically biased by the size of the basins of attraction of the processes to be studied. One has hence to precisely define what one means with statements like 'the brain is critical'.

We recapitulate the notion of criticality, as originally introduced in statistical physics for second order phase transitions, turning then to the discussion of critical dynamical systems. We elucidate in detail the difference between a 'critical system', viz a system on the verge of a phase transition, and a 'critical state', viz state with scale-invariant correlations, stressing the fact that the notion of universality is linked to critical states.

We then discuss rigorous results for two classes of critical dynamical systems, the Kauffman net and a vertex routing model, which both have non-critical states. However, an external observer that samples randomly the phase space of these two critical models, would find scale invariance. We denote this phenomenon as 'observational criticality' and discuss its relevance for the response properties of critical dynamical systems.

Keywords: criticality, critical states, scale invariance, observational criticality, dynamical systems **PACS:** 64.60.av, 64.60.aq, 64.60.De, 05.45.-a, 05.65.+b, 05.70.Jk

INTRODUCTION

The notion of criticality stems from statistical mechanics and is fundamentally related to the deeply routed concept of universality [1, 2]. As critical equilibrium systems show scale invariance it is natural to assume that the same would hold for critical non-equilibrium systems [3, 4]. The situation is however substantially more complex for classical dynamical systems far from equilibrium and the subject of our deliberations. The discussion will revolve around three central concepts.

- CRITICAL SYSTEM A system is denoted critical when being located right on the transition point of a second order phase transition [5, 6].
- CRITICAL STATE The state of a thermodynamic or dynamical system is denoted critical when exhibiting scale invariance [5, 7]. Critical thermodynamic systems dispose always of a critical state, critical dynamical systems not necessarily.
- OBSERVATIONAL CRITICALITY The experimental observation of a dynamical system generically involves a stochastic sampling of its phase space. Scale invariance may be observed for a critical dynamical system which does not dispose of a critical state [8, 9, 10].

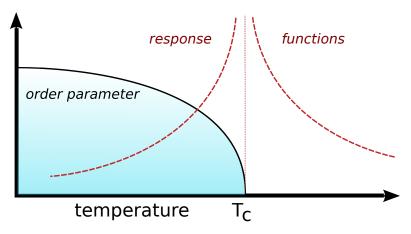


FIGURE 1. Illustration of a second order phase transition. The low-temperature phase is characterized by an order parameter which drops continuously to zero at the critical temperature T_c . The system becomes increasingly susceptible to perturbations coupling to the order parameter close to the transition point, the respective response functions diverge algebraically.

This dichotomy is caused by the difference between mean and typical properties. It turns out that for critical dynamical systems the scaling behavior of the typical attractor may differ qualitatively from the scaling of the mean attractor, as defined by randomly sampling a phase space.

We will start by recapitulating the central notions of the theory of critical thermodynamic systems, stressing the fact that the scale invariance, which is observed in this case, is deeply intertwined with the concept of universality. We will then discuss two examples of critical dynamical systems for which the scaling behavior at criticality is, at least in parts, exactly known.

CRITICALITY IN STATISTICAL PHYSICS

In statistical physics a phase transition is termed a second order phase transition when the ordering process starts continuously at the critical temperature T_c , when lowering the temperature T of the system, compare Fig. 1. Otherwise, when the low-temperature state discontinuously appears, one speaks of a transition of first order. The theory of critical phenomena deals with second order phase transitions [11].

Scaling towards criticality. For a second order phase transition there are precursors of the impending transitions, which can be measured experimentally using appropriate probes. For example, applying an external magnetic field to a ferromagnetic system will lead to a strong response, in terms of the induced magnetization, close to the transition. In general this response will diverge as

$$\sim \frac{1}{|T - T_c|^{\gamma}},$$
 (1)

where $\gamma > 0$ is the critical exponent ¹. Power-laws like Eq. (1) are denoted scale invariant, as they do not change their functional form when rescaling the argument via $|T - T_c| \rightarrow c|T - T_c|$, where c > 0 is an arbitrary scaling factor.

Critical state. At criticality, $T = T_c$, the thermodynamic state is very special, its correlation function being scale invariant both in the spatial and the temporal domain. For a magnetic system, with moments $S(\mathbf{x})$ at \mathbf{x} , the equal time correlation function

$$D(\mathbf{r}) \equiv D(\mathbf{x}-\mathbf{y}) = \langle S(\mathbf{x})S(\mathbf{y}) \rangle - \langle S \rangle^2$$

obeys the scaling relations

$$D(\mathbf{r}) \propto \begin{cases} e^{-r/\xi} & T \neq T_c \\ r^{-\alpha} & T = T_c \end{cases}, \qquad \xi \propto \frac{1}{|T - T_c|^z}, \qquad (2)$$

with ξ being termed the correlation length and z the critical dynamical exponent [12, 13].

Absence of microscopic length scales. The scaling of the correlation function (2) is very intriguing, since it implies that all microscopic scales (length, time, energy, *etc.*) become irrelevant at criticality. As an example consider the Schrödinger equation

$$i\hbar \frac{\partial \Psi(t,\mathbf{r})}{\partial t} = -E_R \left(a_0^2 \Delta + \frac{2a_0}{|\mathbf{r}|} \right) \Psi(t,\mathbf{r}) \qquad E_R = \frac{me^4}{2\hbar^2}, \qquad a_0 = \frac{\hbar^2}{me^2}$$

which determines the properties of most matter we know. The Schrödinger equation contains two scales, the Rydberg energy $E_R = 13.6 \text{eV}$, which determines the energy level spacing, and the Bohr radius $a_0 = 0.53\text{\AA}$, which determines the extension of the atoms. Any Hamiltonian known is characterized by corresponding scales, but these become irrelevant at criticality and do not determine the magnitude of the critical exponents.

Universality. The symmetry of the high-temperature phase is broken at a second order phase transition. For example, in a magnetic systems with classical moments, these magnetic moments point in any direction for $T > T_c$, the symmetry of the high temperature phase is O(3), the symmetry group of the sphere. In the low-temperature phase the magnetic moments point however predominantly into a specific direction, breaking spontaneously the O(3) symmetry of the order parameter.

A central result of the modern theory of phase transitions is now that the critical exponents are determined solely by two factors: the dimensionality of the system and the symmetry of the order parameter. This relation is termed 'universality' as it allows to classify second order phase transitions into a relatively small number of distinct classes [5, 1, 2]. Results obtained using a given microscopic model are valid for all models within the same universality class. Universality is the core to our understanding of second-order phase transition, the scale invariance of the critical state being a manifestation of it.

¹ Critical exponents may differ for $T < T_c$ and $T > T_c$

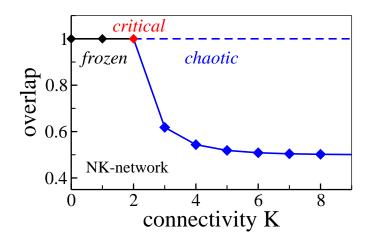


FIGURE 2. The evolution of the order parameter of the NK-network. Shown is the overlap, as given by Eq. (4), in the long-time limit, of two initially close trajectories. In the frozen state the overlap becomes maximal, since the two trajectories flow into the same attractor. In the chaotic state two initially close states diverge, the Lyapunov exponent is positive.

BOOLEAN NETWORKS

In equilibrium thermodynamics one studies systems in the thermodynamic limit where the number of components N becomes infinitely large, $N \rightarrow \infty$. Phase transitions hence take place, in statistical physics, in systems made-up of many similar units. We consider here an equivalent setting for non-equilibrium phase transitions. A dynamical system can be described as a set of N differential equations,

$$\frac{d}{dt}x_i(t) = f_i(x_1,..,x_N;\eta), \qquad i = 1,..,N,$$
(3)

where f_i determines the time evolution of the dynamical variables $x_i(t)$ which are related to each of the system's elements. Here η denotes a generic control parameter. Random Boolean networks are defined by three specifications [14].

- BOOLEAN VARIABLES The variables $x_i \in \{0,1\}$ are Boolean and the time t = 0, 1, 2, ... discrete.
- RANDOM COUPLING FUNCTIONS The coupling functions are Boolean, $f_i \in \{0, 1\}$, and selected randomly.
- CONNECTIVITY The coupling functions are determined by only a subset of K randomly selected controlling elements and not by all N Boolean variables. Hence the term 'Boolean network'. The control parameter K is denoted connectivity.

Random Boolean networks are also termed *NK*- or Kauffman nets [15]. They show a phase transition for connectivity K = 2, being regular for Z < 2 and chaotic for Z > 2 [16].

K < 2K = 2K > 2frozencriticalchaotic

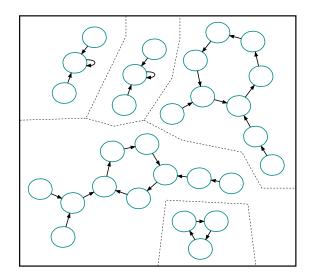


FIGURE 3. There are many cyclic attractors in the phase space of boolean networks and routing models. Each attractor comes with its distinct basin of attraction, which is made up of the cycle itself together with all points of phase space flowing into the attractor.

The order parameter is given by the overlap

$$\lim_{t \to \infty} \left(1 - ||\mathbf{y} - \mathbf{x}|| \right) \tag{4}$$

of two initially close trajectories $\mathbf{x}(t)$ and $\mathbf{y}(t)$, where ||..|| denotes the Manhattan distance, that is, the sum of the absolute differences of coordinates of \mathbf{x} and \mathbf{y} . In the frozen phase the overlap is maximal, since close-by trajectories will end up in the same attractor, see Fig. 2. The dynamics becomes chaotic however for Z > 2, and two trajectories diverge, with their mutual overlap decreasing.

Attractors and cycles. The time evolution of any dynamical network with finite phase space, which is $\Omega = 2^N$ for the *NK* net, is determined by the number and the size of its cyclic attractors. The Kauffman net is critical for Z = 2 and one may ask the question to which extend this criticality is reflected in the statistics of its attractors.

Any attractor comes with a respective basin of attraction, as illustrated in Fig. 3, defined as the set of all points in phase space flowing into the attractor. In the ordered phase a small number of attractors with large basins of attraction dominates phase space and the dynamics is hence very stable, nearby trajectories converge. In the chaotic phase, for Z > 2, the number of attractors is however very large and the size of their respective basins of attraction correspondingly smaller. Nearby trajectories tend to diverge, being attracted by different cycles.

Finite-size scaling. To calculate the properties of a dynamical or thermodynamic system directly in the thermodynamic limit is most of the time difficult or impossible. Alternatively one can evaluate the quantity of interest for finite systems size N and then extrapolate to large system size, a procedure denoted finite-size scaling. For scale

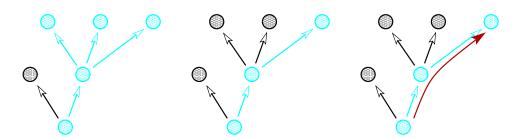


FIGURE 4. Illustration of information spreading on networks. When information spreads diffusively (left), it may be passed on to any number of subsequent vertices. When information is conserved (center), the information can be considered as a package which can be passed on only to a single downstream site. Alternatively one can consider information routing (right), where an incoming package is routed to an outgoing link.

invariant states, like the critical thermodynamic state, finite size scaling involves powerlaws. The reason is that there are no length scales at criticality in statistical physics and power-laws are the only scale invariant relations. Conversely we expect finite-size scaling to be algebraic whenever the underlying state is critical, viz scale invariant.

Initial numerical calculation for the Z = 2 Kauffman net did indeed find that the number of attractors, scales polynomial, like \sqrt{N} [15]. The same scaling relation was also found for the mean cycle length. However it has recently been show rigorously, that the number of attractors actually increases faster than any power of N, viz superpolynomial [16, 17]. The intrinsic state of the critical Z = 2 Kauffman net is hence not scale invariant.

Observational scale invariance. The phase space $\Omega = 2^N$ of the NK network increases exponentially with system size N. Numerical studies have hence to resort to appropriate statistical sampling of phase space. Actually, this is also what an experimental observer would do when examining a dynamical system at a random starting time. It may now be the case that a relatively small number of attractors dominate phase space and the results of a statistical sampling procedure, see Fig. 3.

In order to illustrate this scenario we discuss now a fictional example. Let's assume that there are big attractors of the order of \sqrt{N} , each having on the average a basin of attraction of the size

$$\sim \; rac{\Omega}{\sqrt{N}} \; = \; rac{2^N}{\sqrt{N}} \; .$$

There could be in addition a very large number of point attractors, each having a basin of attraction of size one. For example the number of point attractors could scale superpolynomial like

$$\sim 2^{\sqrt{N}}$$

In this case their combined relative contribution

$$\sim rac{2^{\sqrt{N}}}{\Omega} = rac{2^{\sqrt{N}}}{2^N} = rac{1}{2^{\sqrt{N}}}$$

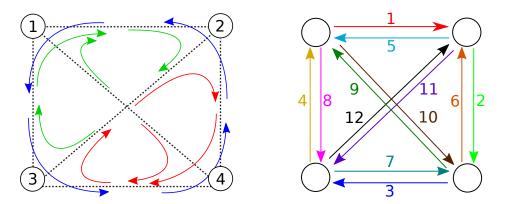


FIGURE 5. Illustration of of a N = 4 sites vertex routing model which has (left) three cyclic attractors. Note that more than one cycle can pass through any given vertex, as the phase space (right) is made up by the collection of the N(N-1) = 12 directed links.

to phase space would still vanish in the thermodynamic limit $N \to \infty$. This is what happens for the Z = 2 Kauffman net. The typical attractor is very small and not seen by a stochastic sampling procedure. A relatively small number of big attractors with large basins of attraction dominate phase space and determine the statistics as sampled by an external observer.

VERTEX ROUTING MODELS

Criticality and conservation laws are intrinsically related. A branching process is critical, to give an example, when the average number of offspring is equal to the number of parents, that is, when average activity remains constant. It is hence possible to construct critical dynamical systems when incorporating a conservation of activity levels. An example for this procedure are vertex routing models [18].

Information can spread diffusively or via routing processes, see Fig. 4. For the later case one considers information packages transmitted at every vertex via randomly selected routing tables. The phase space is hence given by the collection of directed links, the phase space volume $\Omega = N(N-1)$ scales algebraically. More than one cycle can hence pass through a given vertex. The number of cycles passing through a given model can be viewed as a measure for information centrality which has a non-trivial distribution in the thermodynamic limit [18].

Exact solution. The routing dynamics can be mapped to a random walk in configuration space, the collection of directed links, and solved exactly [19, 14]. The number $\langle C_L \rangle (N)$ of cycles of length L is given by

$$\langle C_L \rangle(N) = \frac{N((N-1)^2)!}{L(N-1)^{2L-1}((N-1)^2+1-L)!},$$
(5)

for fully connected graphs with N vertices. In addition to the exact expression (5) for the intrinsic cycle length distribution of the routing model, one can also derive the

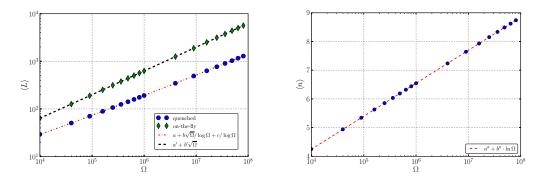


FIGURE 6. Exact results for the vertex routing model. The mean cycle length (left) for both quenched and on-the-fly dynamics and the the mean cycle number (right), which can be evaluated only for quenched dynamics.

distribution of cycle length an observer would find when randomly sampling phase space. In this case the probability to find a given cycle of length L is weighted by the size of its basin of attraction. The resulting cycle length distribution is

$$\langle C_L \rangle(N) \propto \sum_{t=L}^{L_{max}} \frac{((N-1)^2)!}{(N-1)^{2t}((N-1)^2+1-t)!}$$
 (6)

Algorithmically the difference between the expressions (5) and (6) is equivalent to quenched deterministic and on-the-fly stochastic dynamics. Quenched dynamics is present when the routing tables are selected once at the start and then kept fixed, whereas for on-the-fly dynamics one randomly generates an entrance to a routing table 'on the fly', viz only when needed.

Scaling of the vertex routing model. One can evaluate the exact expressions (5) and (6) for very large system size N, the results are shown in Fig. 6, respectively for the average cycle length $\langle L \rangle$ and the overall number of cycles. Only relative quantities can be evaluated with on-the-fly dynamics and hence $\langle L \rangle$ but not the total number of cycles present. The results are given in Table 1, where we have included also results for a modified vertex routing model, a Markovian variant. On-the-fly routing results in power-law scaling for the average cycle length, in contrast to the exact properties of the respective model, which contains logarithmic corrections.

DISCUSSION

When probing a dynamical or thermodynamical system, like the brain or a magnet, one needs to perturb the system and measure the resulting response. The probing protocol may be considered unbiased when the phase space is probed homogeneously. If the dynamical system being probed contains attractors, or attractor relics [20, 21], these will dominate the statistics of the response. It may now happen that properties of the attractors, like the cycle length for the case of cyclic attractors, have a highly non-trivial statistics in the sense, that the characterizing properties of the typical attractor differ

TABLE 1. The scaling behavior of the vertex routing model (first row) and of a modified routing model with nor routing memory (second row). Corrections $\sim \log(N)$ are present for quenched dynamics, viz for the intrinsic model behavior. An observer would however obey power-law scaling, as given by the on-the-fly dynamics, which can evaluate only relative quantities (and not the overall number of cycles).

		quenched	on the fly
vertex	number of cycles	$\log(N)$	-
routing	mean cycle length	$N/\log(N)$	N
markovian	number of cycles	$\log(N)$	
model	mean cycle length	$\sqrt{N}/\log(N)$	\sqrt{N}

qualitatively from the average behavior probed by random sampling phase space. In this the intrinsic or typical properties of the system differ from the one an observer would find when sampling phase space randomly.

We have argued in this study, that this situation does indeed occur for critical dynamical systems, at least for the classes of critical systems for which exact results are known, Boolean networks and vertex routing models. We believe that further investigation into this question is warranted for additional classes of critical dynamical systems, in order to examine the question whether power-law scaling is independent, or conditional, on universality in critical dynamical systems. This is an open issue. Here we found that the intrinsic state of two critical dynamical systems is not scale invariant, a property typically associated with universality in thermodynamics, but experimentally probing the system stochastically would result in power-law scaling.

ACKNOWLEDGMENTS

We thank the German Science Foundation (DFG) for financial support.

REFERENCES

- 1. L. Kadanoff, *Physica A: Statistical Mechanics and its Applications* **163**, 1–14 (1990).
- 2. H. Stanley, *Reviews of modern physics* **71**, 358–366 (1999).
- 3. H. Hinrichsen, Advances in physics 49, 815–958 (2000).
- 4. S. Lübeck, International Journal of Modern Physics B 18, 3977–4118 (2004).
- 5. D. Stauffer, M. Ferer, and M. Wortis, *Physical Review Letters* 29, 345–349 (1972).
- 6. R. Balescu, NASA STI/Recon Technical Report A 76, 32809 (1975).
- 7. L. Kadanoff, S. Nagel, L. Wu, and S. Zhou, Physical Review A 39, 6524 (1989).
- 8. D. Sornette, International Journal of Modern Physics C 13, 133–136 (2002).
- 9. M. Newman, *Contemporary physics* **46**, 323–351 (2005).
- 10. D. Sornette, arXiv preprint arXiv:0707.2194 (2007).
- 11. J. Yeomans, Statistical mechanics of phase transitions, Oxford University Press, USA, 1992.
- 12. F. Wang, and C. Hu, *Physical Review E* 56, 2310 (1997).
- 13. P. Hohenberg, and B. Halperin, Reviews of Modern Physics 49, 435 (1977).
- 14. C. Gros, Complex and adaptive dynamical systems: A primer, Springer Verlag, 2008.
- 15. S. Kauffman, Journal of theoretical biology 22, 437–467 (1969).
- 16. J. Socolar, and S. Kauffman, *Physical review letters* 90, 68702 (2003).

- T. Mihaljev, and B. Drossel, *Physical Review E* 74, 046101 (2006).
 D. Markovic, and C. Gros, *New Journal of Physics* 11, 073002 (2009).
- D. Marković, and C. Glos, *New Journal of Physics* **11**, 075002 (2007).
 M. Kruskal, *The American Mathematical Monthly* **61**, 392–397 (1954).
 C. Gros, *New Journal of Physics* **9**, 109 (2007).
 C. Gros, *Cognitive Computation* **1**, 77–90 (2009).